PAPER NAME

what and with whom_identifying topics i n twitter through both interactions and te xt.pdf

AUTHOR

Robertus Aji

WORD COUNT 11491 Words	CHARACTER COUNT 59862 Characters
PAGE COUNT 14 Pages	FILE SIZE 1.1MB
SUBMISSION DATE Oct 13, 2023 10:51 AM GMT+7	REPORT DATE Oct 13, 2023 10:52 AM GMT+7

• 19% Overall Similarity

The combined total of all matches, including overlapping sources, for each database.

- 14% Internet database
- Crossref database
- 10% Submitted Works database

Excluded from Similarity Report

- Bibliographic material
- Cited material
- Manually excluded sources

- 17% Publications database
- Crossref Posted Content database
- Quoted material
- Small Matches (Less then 10 words)

What and With Whom? Identifying Topics in Twitter Through Both Interactions and Text

Robertus Nugroho, Jian Yang, Weiliang Zhao, Cecile Paris and Surya Nepal

lbstract—Twitter has become one of the most popular sources of real-time information about events happening in the world. Because of the overwhelming amount of information continuously flowing through the Twitter environment, topic derivation is essential. It indeed plays a valuable role in a variety of Twitterbased applications, including content recommendations, news summarization, market analysis, etc. Topic derivation methods are typically based on semantic features of tweet contents. Because tweets are short by nature, such methods suffer from data sparsity. To alleviate this problem, this paper proposes a topic derivation method that incorporates tweet text similarity and interactions measures. Besides the tweet contents, the approach takes into account several types of interactions amongst tweets: tweets which mention the same people, replies and retweets. Topic derivation is done through a two-step matrix factorization process. We conducted a number of experiments on several Twitter datasets to reveal both the individual and integrated effects of the various features being considered. Our experimental results demonstrate that the proposed method outperforms other advanced topic derivation methods.

Index Terms—Twitter, Topic Derivation, Joint-NMF, Tweets Interactions

W Ith around 6 thousands messages (tweets) per second¹, Twitter has become a phenomenal platform for information dissemination, covering a wide range of topics. However, with this very large, unstructured and redundant big data, the information stream can easily verload users [1]. Thus, having effective methods to derive opics from Twitter is critical for a wide range of services, such as determining the hot issues, forecasting events, marketing, and recommending specific items. It is also important to enable the study of issues related to complex social networks.

Deriving topics from Twitter is a process of clustering tweets based on topic similarity by determining the main topic of every tweet, and, at the same time, retrieving a list of keywords to represent every topic [2]. Topic derivation on a document collection is typically done by identifying the latent thematic structures of the collection and choosing a set of representative words for every structure. Popular topic derivation methods include *Probabilistic Latent Semantic Analysis* (*PLSA*) [3], *Non-negative Matrix Factorization (NMF)* [4], and *Latent Dirichlet Allocation (LDA)* [5]. In these methods, each term in the documents is observed to find its semantic

R. Nugroho, J. Yang and W. Zhao are with the epartment of Computing, Macquarie University, Australia.

E-mail: robertus.nugroho@students.mq.edu.au, {jian.yang, weiliang.zhao}@mq.edu.au

¹http://www.internetlivestats.com/twitter-statistics/, accessed February 23, 2017

TABLE I: Motivating example

Id	User	Tweets
t_1	a	New senate, exciting times in #Canberra @b
t_2	b	@a true, and what a start with the census in
		Australia!
t_3	с	RT @a New senate, exciting times in #Canberra
		@b
t_4	d	#Floriade in #Canberra, biggest celebration of
		spring in Australia
t_5	e	@d any special event in particular worth coming
		for?
t_6	d	@e NightFest always has fantastic performers
		and great tasting pates from #Canberra and
		surrounding areas

relationships and similarities with terms in other documents. As these methods exploit only the text of a document, they tend to have their best performance when there is a high frequency of co-occurring terms, such as in a traditional document collection.

In Twitter, however, the frequency of co-occurring terms amongst tweets is normally very low, 9 a tweet is limited to only 140 characters². This leads to an extremely sparse relationship matrix between the collection of tweets and the unique terms available in these tweets. As a result, the quality of topic derivation decreases [6].

We illustrate this through the example shown in Table I. There, we have 6 tweets connected through various interactions³. Fig. 1a shows the relationships between the tweets and all the terms available in the collection. We can see that t_1 is related to t_3 since all the terms in t_1 are available in t_3 . Similarly, t_1 , t_3 and t_6 are related to t_4 due to the fact that they have "#Canberra" as a common hashtag. Also, t_4 and t_2 have a common term: "Australia". In contrast, t_5 does not have any relationship with other tweets as there are no common terms amongst them. As illustrated in Fig. 1a, we can see that there are not many terms overlapping across those tweets.

Fig. 1b shows the relationships amongst the tweets in this example, formed by the Twitter interaction features such as *mention, reply* and *retweet*. We see that t_1 and t_2 are part of a conversation about politics. User a mentions user b in her tweet t_1 , and user b then replies it in tweet t_2 . The relationships are indicated by the mention and reply features. We observe, however, that the tweets do not share any terms. t_1 is retweeted by user c in t_3 . The *retweet* shows an obvious relationship between t_1 and t_3 , as both tweets contain mostly similar terms.

R. Nugroho, C. Paris and S. Nepal are with CSIRO Data61 Australia. E-mail: {cecile.paris, surya.nepal}@data61.csiro.au

Manuscript received April 19, 2005; revised August 26, 2015.

²https://dev.twitter.com/overview/api/counting-characters, accessed February 23, 2017

³We made up this simple example for illustration purposes.

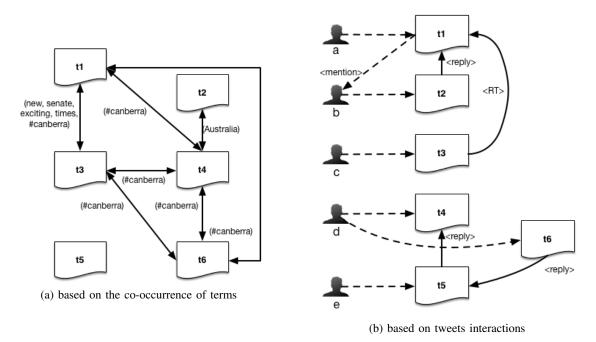


Fig. 1: Relationship between tweets illustrations for topic derivation

By looking at the interactions between the tweets, we also see that t_4, t_5 , and t_6 share a similar topic about Floriade event. t_5 by user e is a reply to t_4 , and user d then replies back to t_5 in her tweet t_6 .

Interaction features (*mention*, *reply* or *retweet* (*RT*)) amongst tweets are strong indications that those tweets are part of a discussion or a conversation about a particular topic. Thus, using these features should enable us to achieve a significant improvement on topic derivation quality. In this simple example, we see two main topics: one concerning politics, and one about the Floriade celebration that is being held in Canberra. However, if only the contents of the tweets are exploited, the topics that will be derived will most likely be: #Canberra and special event, since t_1, t_2, t_3, t_4, t_6 are in the same group due to shared terms, and t_5 is isolated.

Researchers have proposed various topic derivation methods in Twitter environment [7], [8], [9], [10], [11]. Most of the proposed methods are still focused on the exploitation of the tweets' content, which is extremely sparse. Recent works by [12] and [13] included Twitter's social features, but the involved social features were still limited to content based interactions such as *urls* and *hashtag*.

To deal with the extreme sparsity of a term relationship matrix in the Twitter environment, we propose a novel approach, which incorporates both the interaction features and content similarity to derive topics from a collection of tweets. Using two consecutive non-negative matrix factorization (NMF) processes to cluster the tweets based on topics and the cluster results to derive the keywords representations for each topic, the proposed approach has been able to outperform other advanced baseline methods. The inclusion of the interactions along with the content similarity in our method provides more ability to alleviate the sparsity problem compared with other existing methods by adding more information about topical connectivity between tweets.

This paper expands on [14] in the following ways: (1) it provides a detailed explanation of how the relationships amongst tweets are obtained and measured; (2) it describes the rationale for the extension of the matrix inter-joint factorization algorithm and presents its implementation; (3) we evaluated our method on a publicly available additional dataset; (4) we present a careful characterization of our two datasets in terms of the interaction features they contain, to better understand the impact of these features on the method; and, finally, (5) we describe a set of experiments designed to identify the impact of each feature. Our contributions can be summarized as follows:

- We model the tweet-to-tweet relationship as a combination of tweet-content similarity and social interactions between users through mentions, replies and retweets. Both content similarities and interaction relationships are taken into account in the topic derivation.
- We develop a topic derivation method for a collection of tweets based on the non-negative matrix factorization method *intJNMF*. The method takes account of the tweet-relationship matrix and directly uses its tweet-topic latent factors to infer the keywords representation for every topic.
- We carry out comprehensive experiments on two Twitter datasets to evaluate our proposed method using various metrics. The experimental results show that incorporating the relationships amongst tweets into the process can alleviate the sparsity problem and thus improve the quality of the derived topics. We also observe the impact of each feature and find that their combination achieves the best performance.

We organize the rest of the paper as follows. Section 2 describes our approach, including how we define relationships amongst tweets, how the tweets are clustered using these inter-

actions and how topic words are derived Section 3 presents our experiments to evaluate the method. Section 4 reviews the related work, and section 5 provides the conclusions and potential future work.

I. DERIVING TOPICS BY INCORPORATING INTERACTIONS

In this section, we present a detailed discussion about our new topic derivation approach, which will be referred to as *intJNMF*. Different from other methods that focus only on exploiting content, our approach also takes the conversational based Twitter social interactions into account. In the first subsection, we discuss our model of relationships between tweets that will form the tweet-relationship matrix. The topic derivation process is then discussed in the subsequent subsections. It includes two main steps: (1) obtaining the latent tweet-topic matrix as a cluster of tweets by performing matrix factorization over the tweet-relationship matrix; (2) inferring the keywords representation for every topic by utilizing the obtained tweet-topic matrix in the factorization process of the sparse tweet-term matrix.

A. Measuring Relationships between Tweets

A tweet is *self-contained* if it does not contain any reference to other tweets except through the same hashtag [15]. For example, in Table I, t_4 is self-contained. Alternatively, there can be several types of social interactions among tweets. For example, a tweet may include a *mention* (e.g., t_1 in Table I), a reply (e.g., t_2 , t_5 , t_6), or a retweet (e.g., t_3). A mention is an interaction to include other Twitter users in a discussion about particular topic (e.g., @b in t_1). It can also be used to initiate a conversation with other users. While a *reply* can be considered as a part of a conversation, a retweet (RT) is an action to share a tweet with one's friends (followers). Finally, a tweet can contain a hashtag. Hashtag is a specific word starting with the hash (#) symbol. In Table I, hashtags can be found in t_1 , t_3 , t_4 and t_6 (e.g., #Canberra, #Floriade). Hashtags are sometimes used as proxies for topics [16], but similar hashtags do not necessarily mean similar topics, and hashtags often cannot directly represent topics. For example, in t_1 , the hashtag #Canberra indicates a location, which is not the real topic of the tweet. We still consider the inclusion of hashtags as an important feature in content-based similarity as they indicate indirect relationships amongst tweets. All features mentioned above form important underlying networks in the Twitter environment.

The social interactions can be classified into two parts: interactions based on people and interactions based on actions. *Mention* is an example of an interaction based on people. If there are two or more tweets mentioning the same users, there is a higher possibility that they have a similar topic in comparison with tweets without any interactions. Interactions based on actions include *replies* and *retweets* features. When a tweet is a reply or a retweet of another specific tweet, it is very likely to share the same topic. Recently, a new feature was added in Twitter allowing users to add a comment when they want to retweet a tweet. This new feature makes retweet look like a reply with the original tweet as its quotation. Not all TABLE II: Number of connections between tweets in the *tweetMarch* dataset (for each interaction type)

# of tweets	people	actions	content	all
5000	43497	7874	2201094	2207719
10000	132735	17238	8711010	8728951
15000	225470	22447	20191171	20219567
20000	368151	27287	37003316	37046269
25000	564435	33070	57921730	57988129

tweets involve social interactions. To deal with self-contained tweets, we use the content similarity (including hashtag) to measure the relationship of these tweets to others.

To see how the social interactions between tweets and the content similarity are able to represent the topical connectivity, we observe two labeled Twitter datasets which have different characteristics in terms of the number of interactions involved, the number of topics and the relationships density. We evaluate the level of topical accuracy of a pair of tweets connected by either people based interactions or action based interactions, or content similarity.

1) Datasets: We use two datasets: tweetMarch and TREC2014 to analyze the topical relationships between tweets. tweetMarch is a corpus of tweets we collected for our research, and TREC2014 is available online at http://trec.nist.gov/data/microblog2014.html. These two datasets will also be used for the purpose of the evaluation presented in section II.

Each dataset has different characteristics, especially in relation to the availability of interaction features and the density of term co-occurrences. Our first step is to perform some preprocessing on the datasets. We remove all characters that are irrelevant for topic representation (punctuations, emoticons), stop-words and all terms with fewer than 3 characters. Then, all remaining terms are stemmed using the python NLTK package, followed by tokenization of all tweets and terms. As previously mentioned, all hashtags are kept unchanged. In our experiments, we only include English tweets by filtering the tweets through the language information in their metadata.

The *tweetMarch* dataset was collected between 03 March 2014 and 07 M rch 2014, using the *Twitter Streaming API*⁴. tweetMarch has 729,334 tweets from 599,713 different users. 12,221 are reply tweets and 101,272 retweets. In our tweet-March corpus, me tweets are kept in the order of the time they were posted. Two annotators were invited to label the first 10K tweets into 6 different topics: *food, day activities, life expressions, people communications, politics,* and *travel and transport*. Both annotators agreed in 83% of the tweets. The kappa value [17] is 0.77, which measures the qualitative inter-rater agreement. This value is categorized as *substantial agreement* based on the Landis and Koch interpretation [18].

Table II shows the number of connections between tweets for each type of feature. We see that the interactions based on people form around 1.31% of connection between tweets on average. Since the number of reply or retweets are very low, action based interactions only connect 0.16% of the tweets on

⁴https://dev.twitter.com/streaming/overview, accessed February 23, 2017

TABLE III: Density comparison of the tweet-relationship matrix (A), tweet-term matrix (V), and term-term matrix (T) from the *tweetMarch* dataset.

# of tweets	# of terms	A	V	T
5000	5417	17.662%	0.125%	0.379%
10000	8031	17.458%	0.084%	0.298%
15000	10489	17.973%	0.065%	0.255%
20000	12491	18.523%	0.055%	0.229%
25000	14067	18.556%	0.049%	0.214%

average. The highest number of connections between tweets is presented by the similarity of tweet-content. This is due to the high number of self-contained tweets. While there are few interactions based on people and action, taking them into account in the topic derivation process still has a high impact on the quality of the topic derived, as will be seen below based on our experimental results. The discussion of the impact of each interaction feature can be found later in section II-C1.

Table III shows the comparison of the density between our tweet-relationship matrix (A), the commonly used tweet-term matrix (V), and the term-term matrix (T) [9] for this dataset. The tweet-term matrix is computed with the *tf-idf* function [19], and, for the term-term matrix, we use the *positive point mutual information (PPMI)* function [9]. As shown in Table III, the tweet-relationship matrix (A) has the highest density with 18.03% of non-zero element on average for different number of tweets in the subset of dataset. The tweet-term relationship is the most sparse with only 0.08% non-zero element, followed by the term-term matrix with 0.28% density on average. This analysis suggests that our definition of tweet interactions is able to significantly improve the density of the matrix over other regular types of relationships. The *TREC2014* dataset is provided by *The Text REtrieval*

The *TREC2014* dataset is provided by *The Text REtrieval Conference* (TREC)⁵, a community co-sponsored by the National Institute of Standards and Technology (NIST) and U.S. Department of Defense. TREC2014 consists of more than 50,000 tweet IDs, with each of the tweets belonging to one of 55 available topics⁶. To download the tweets based on a given ID, we use *Twitter REST API*⁷. From the list of IDs available in the *TREC2014* dataset, only 46572 tweets can be downloaded. This could be due to different reasons: for example, the tweet has been deleted or the status of tweet has been changed to 'protected'. These downloaded tweets were authored by a total of 35670 users.

Table IV shows the density of several type of relationships within the *TREC2014* dataset. Here we can see that the tweet-relationship matrix (A) has the highest density over the other type of relationships. It is interesting to note that, from the total tweets available in TREC2014, there are only 3463 reply tweets and no retweets. Yet, the density of the tweet-relationship matrix is still far higher than the density of the tweet-term and term-term matrices.

⁵http://trec.nist.gov/

TABLE IV: Density comparison of the tweet-relationship matrix (A), tweet-term matrix (V), and term-term matrix (T) from *TREC2014* dataset.

# of tweets	# of terms	A	V	T
5000	6793	2.698%	0.090%	0.317%
10000	10019	2.699%	0.061%	0.267%
15000	12647	2.680%	0.049%	0.237%
20000	14870	2.696%	0.0415%	0.218%
25000	16848	2.703%	0.0367%	0.205%

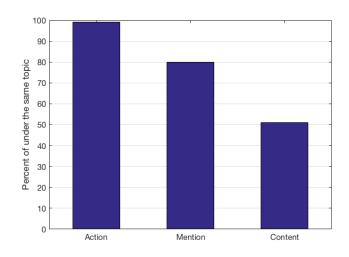


Fig. 2: Percentage of pair of tweets to be under the same topic when connected by action based interaction, mention based interaction, and content similarity for both datasets

2) Topical Relationship: To investigate the prevalence of topical relationships if pair of tweets are connected by interactions and content similarity, we conducted a topical connectivity analysis on both the tweetMarch and TREC2014 labeled datasets. Figure 2 shows the percentage of pairs of tweets under the same topic when connected by action based interactions (reply and retweet), mention based interactions, and content similarity.

99% of pairs of tweets that are connected by the action based interaction (reply and retweet) are under the same topic. 80% of pairs of tweets that are connected by the mention based interaction are under the same topic. 51% of pairs of tweets that are connected by the content similarity are under the same topic. Further analysis also shows that the chance of being under the same topics when connected by content similarity is much higher if two tweets have two or more terms in common. Unfortunately, more than 90% of tweets that are paired by content similarity have only one term in common.

In both datasets, tweets with interactions are only around 20%. Content similarity is still the most important feature to build up the relationship matrix. Due to the fact that pair of tweets connected by action based interactions (reply-retweet) and mention based interactions are more likely to be under the same topic, we can predict that the incorporation of interaction features in the relationship matrix will improve the quality of the topic derivation compared to only considering the content

⁶List of topics are available at http://trec.nist.gov/data/microblog 2014.html, accessed February 23, 2017

⁷https://dev.twitter.com/rest/public, accessed Feburary 23, 2017

This article has been accepted for publication in a future issue of this journal, but has not been fully edited. Content may change prior to final publication. Citation information: DOI 10.1109/TSC.2017.269653. Citation on Services Computing

JOURNAL OF LATEX CLASS FILES, VOL. 14, NO. 8, AUGUST 2015

similarity.

3) Relationship Formulation: A Tweet is defined as a tuple $t = \langle P_t, rtp_t, C_t \rangle$, where P_t is all users mentioned in the tweet including its original author, rtp_t is an ereply and retweet information, and C_t is the set of terms from the tweet including hashtags. The relationship between two tweets t_i and t_j is then denoted as $R(t_i, t_j)$. It is a combination of three interactions: people $(po(P_{t_i}, P_{t_j}))$, actions $(act(rtp_{t_i}, rtp_{t_j}))$ and content similarity $(sim(C_{t_i}, C_{t_j}))$. The value of the relationship between tweets range from 0 to 1, where 0 means no relationship, and a higher value of $R(t_i, t_j)$ is defined as follows:

$$R(t_i, t_j) = po(P_{t_i}, P_{t_j}) + act(rtp_{t_i}, rtp_{t_j}) + sim(C_{t_i}, C_{t_j}) .$$
(1)

The component of the relationship from the interactions based on people $po(P_{t_i}, P_{t_j})$ is defined as the intersection of P_{t_i} and P_{t_j} (i.e., people mentioned in both tweets including the authors) divided by the total number of all users involved in both tweets.

$$po(P_{t_i}, P_{t_j}) = \frac{|P_{t_i} \cap P_{t_j}|}{|P_{t_i} \cup P_{t_j}|} .$$
(2)

In the motivating example (see Table I), $P_{t_4} = \{d\}$ and $P_{t_5} = \{d, e\}$. *d* is the common user mentioned in both tweets, so $po(P_{t_4}, P_{t_5})$ will be 0.5.

The relationship from the actions based interactions includes the activity of *retweet* and *reply* between tweets t_i and t_j . We denote this component as $act(rtp_{t_i}, rtp_{t_j})$. This type of interactions is the most apparent feature that indicates the existence of a relationship between tweets. If tweet t_i is a *retweet* or *reply* of tweet t_j or vice versa, or if both tweets are *replying* to or *retweeting* the same tweet, the value of $act(rtp_{t_i}, rtp_{t_j})$ will be 1, otherwise it is 0. When $act(rtp_{t_i}, rtp_{t_j})$ equals to 1, it indicates that those two tweets are on the same topic. rtp_t is the ID of a retweeted or replied tweet in tweet t.

$$act(rtp_{t_i}, rtp_{t_j}) = \begin{cases} 1, (rtp_{t_i} = j) \text{ or } (i = rtp_{t_j}) \\ \text{ or } (rtp_{t_i} = rtp_{t_j}) \\ 0, \text{ otherwise} \end{cases}$$
(3)

The value of $act(t_1, t_2)$ in Table I will be 1 since t_2 is a reply of t_1 . $act(t_2, t_3)$ is also 1 as both t_2 and t_3 refer to the same tweet t_1 .

The relationship from the tweet-content is based on content similarity. $sim(C_{t_i}, C_{t_j})$ denotes the similarity of the tweet-content between tweet t_i and t_j , measured using the *cosine similarity* formula [19]. In the preprocessing steps, all terms/characters that potentially degrade the performance of topic identification processes (i.e., emoticons, punctuations and terms with fewer than 3 characters) are removed. We also remove stop words, and are thus left only with the content-full words. Hashtags are included and kept unchanged.

$$sim(C_{t_i}, C_{t_j}) = \frac{C_{t_i} \cdot C_{t_j}}{\|C_{t_i}\| \|C_{t_j}\|}$$

$$= \frac{\sum_{x=1}^{n} (C_{t_i})_x \times (C_{t_j})_x}{\sqrt{\sum_{x=1}^{n} ((C_{t_i})_x)^2} \times \sqrt{\sum_{x=1}^{n} ((C_{t_j})_x)^2}}$$
(4)

Having all of the three components, we can calculate the relationship among the tweet $(R(t_i, t_j))$ as shown in equation 1. All values of $(R(t_i, t_j))$ form a tweet-relationship matrix $A \in \mathbb{R}^{m \times m}$, where $a_{ij} = f(R(t_i, t_j))$. f(x) is a sigmoid function [20] to normalize the value of each element in matrix A for a better relationship distribution.

$$f(x) = \begin{cases} \frac{1}{1+e^{-x}}, x > 0\\ 0, \text{ otherwise} \end{cases}$$
(5)

B. Clustering Tweets

In our proposed approach, deriving topics from Twitter is done through two consecutive steps: (1) cluster the tweets by deriving the latent tweet-topic matrix from the tweetrelationship matrix, and (2) learn the keywords representation for every topic by using the derived latent tweet-topic from previous step. Both steps utilize the NMF technique, so we call our topic derivation method *intJNMF*. This subsection discusses the first step of this approach. The clusters of tweets are derived by factorizing the tweet-

The clusters of tweets are derived by factorizing the tweetrelationship matrix A into a lower dimensional representations of the latent tweet-topic matrix using NMF. NMF is a popular dimensional reduction technique, and one of its main application domains is unsupervised clustering [21], [22], [23], [24], [25]. NMF is guaranteed to converge to the local optima between the data matrix and its lower rank representations matrix [4] when minimizing their distance. There are quite a few methods that can be employed to achieve this objective, such as generalized Kullback-Leibler divergence [26], multiplicative update rule [4], Itakuro-Saito distance [27] and Alternating Least Squares (ALS) [28].

The tweet-relationship is modeled as the combination of various interactions and content similarity, and the plationships between tweets express their topical connectivity. The derived tweet-topic matrix represents the latent thematic structure of the relationships between tweets. It can be directly used to generate the topical clusters of the tweets. In our approach, matrix $A \in \mathbb{R}^{m \times m}$ is factorized into its lower dimensional tweet-topic matrix $W \in \mathbb{R}^{m \times k}$ and $Y \in \mathbb{R}^{k \times m}$ where k is the given number of clusters/topics. Since A is a symmetric matrix, either W and Y is able to show the potential cluster for every tweet. The objective of this factorization process is to minimize the divergence of A and WY so that $A \approx WY$. We employ the Kullback-Leibler divergence [26] to measure the divergence D(A ||WY) [4]:

$$D(A||WY) = \sum_{ij} (a_{ij} \log \frac{a_{ij}}{(wy)_{ij}}) - a_{ij} + (wy)_{ij} .$$
 (6)

The multiplicative update rules in each iteration for matrix W and Y are as follows:

											-						
	<i>t</i> 1	t2	t3	t4	<i>t</i> 5	t6			k1	k2			t1	t2	ß	t4	<i>t</i> 5
t1	1	0.7	0.9	0.5	0	0.5		t1	0.2	0.9		k1	0.05	0.02	0.01	0.8	0.
t2	0.7	1	0.6	0	0	0		t2	0.2	0.7		k2	0.9	0.8	0.8	0.2	0.0
t3	0.9	0.6	1	0.5	0	0.5		<i>t</i> 3	0.2	0.8							
t4	0.5	0	0.5	1	0.7	0.5		t4	0.6	0.01							
<i>t5</i>	0	0	0	0.7	1	0.8		<i>t</i> 5	0.8	0.05							
<i>t</i> 6	0.5	0	0.5	0.5	0.8	1		<i>t</i> 6	0.9	0.1							
			A				່≈		W						Y		

Fig. 3: Factorization of tweet-relationship matrix A into the latent matrix W and Y. The dark areas indicate the potential topical clusters of the tweets.

1939-1374 (c) 2010-2.EE. Personal use is permitted, but republication/redistribution requires IEEE permission. See http://www.ieee.org/publications_standards/publications/rights/index.html for more information

Fig. 3 shows the results of the factorization process of the tweet-relationship matrix A from the example of tweets available in Table I. In this figure, W and Y are the latent tweet-topic matrices derived from A with the number of topics k = 2. These two matrices are the lower dimensional representations of the matrix A. We can see that, in matrix A, the strong connection between tweets are marked in the dark areas, and it also shows how the tweets are grouped. In both matrices W and Y, the representation of the relationships in k number of topics is consistent, for example, if, for every row in matrix W, we take the highest value to define the cluster membership. t_1 , t_2 and t_3 are in cluster k_2 , and t_4 , t_5 , and t_6 are in cluster k_1 . In the next step, the tweet-topic matrix $W \in \mathbb{R}^{m \times k}$ is used as an additional information when learning the keywords representation to deal with the sparsity of the tweet-term matrix V.

C. Inferring Keywords Representation for Each Topic

The second step of our proposed approach is to infer the best keywords to represent every topic. In a general NMF, the expresentative keywords are captured by factorizing the tweet-term matrix directly into the tweet-topic matrix and the topic-term matrix. Each element in the tweet-term matrix is computed using the *term frequency-inverse document frequency* (tf-idf) metric [19]. This metric calculates the weight of every unique term in a tweet. The higher value of the tf-idf of a term in a tweet, the more important this term to the tweet. It is defined as follows:

where tf(s,t) is the frequency of term s in the tweet t and the inverse document frequency idf(s,T) is the level of rarity of the term s in the whole collection of tweets T. Our intJNMF method makes use of the tweet-term matrix to infer the representative keywords. In particular, we compute the tweet-term matrix V using the *tf-idf* value for every tweet and all unique terms in each of them. Furthermore, the tweetterm matrix $V \in \mathbb{R}^{m \times n}$ is then factorized into tweet-topic matrix $W \in \mathbb{R}^{m \times k}$ and the topic-term matrix $\widetilde{H} \in \mathbb{R}^{k \times n}$. m is the number of tweets in a collection, n is the number of unique terms, and k is the number of potential topics defined by user. The objective function of the second factorization process min $D(V || W \widetilde{H})$ [4] is defined as follows:

6

t6 0.9 0.03

.01

$$minD(V||W\widetilde{H}) = \sum_{ij} (v_{ij} \log \frac{v_{ij}}{(w\widetilde{h})_{ij}}) - v_{ij} + (w\widetilde{h})_{ij} , \quad (9)$$
$$\widetilde{H} = H \frac{(V/(WH))W^T}{IW^T} . \quad (10)$$

The tweet-term matrix V will be very sparse. As shown in Tables III and IV of section II, the average density of tweetterm matrix (the non-zero element in the tweet-term matrix which shows the availability of relationship between tweet and term) is less than 0.2%. Thus, to reduce the negative impact of this extreme sparsity, we modify the NMF approach when factorizing the matrix. Firstly, we use the tweet-topic matrix derived from the previous step to initialize the matrix W. Secondly, during the iteration to minimize the divergence between matrix V and WH, we only update the matrix Hand retain matrix W in its original value. Matrix W was derived from the tweet-relationship matrix A, which is much less sparse if compared to the tweet-term matrix V. Our investigation shows that each cluster from the derived matrix W in the first step of the algorithm provides the most accurate topic. The experiment will be reported in section II below. The biased update rule for W in the second step will provide additional information for the process inferring the topic-term matrix H, and, in the same time, reduce the penalty of the extreme sparsity of the tweet-term matrix V. In every iteration, the update rule for matrix H is shown in equation 10.

The complete two-step process is illustrated in Fig. 4. From this figure, we can see the connection between the

TABLE V: topic-term matrix (H) from Joint-NMF on $V \approx WH$

	new	senate	exciting	#canberra	census	#floriade	celebration	spring	event	nightfest
k_1	4.47e-10	4.15e-13	3.54e-15	0.17	2.31e-10	0.59	0.35	0.57	0.55	0.43
k_2	0.55	0.51	0.54	0.21	0.43	1.15e29	9.45e-30	7.82e-30	1.12e-12	2.32e-24

first factorization and the subsequent process. The second factorization process takes the matrix W from the previous step to infer matrix H without updating the matrix W. We call these consecutive steps as *Joint-NMF*. This model can also be expressed as follows:

$$A \approx WY \mapsto V \approx W\widetilde{H},\tag{11}$$

In summary, these joint factorization methods can be speficied as two independent processes sharing a latent matrix (W). In each step, the factorization aims to find the local optima with the corresponding cost function \mathcal{T}_{Joint} :

$$\mathscr{T}_{Joint-1st-process} = D(A \| WY) . \tag{12}$$

$$\mathcal{T}_{Joint-2nd-process} = D(V \| WH) . \tag{13}$$

After inferring the topic-term matrix \hat{H} , a set of top N terms are selected to represent the corresponding topic index. Note that a specific word might occur in several such sets, that is, it might be amongst the representative words for several topics.

Table V shows the topic-term matrix H after performing Joint-NMF on V. The matrix V is built using the motivating example from Table I. For easy reading, words with a very low value on both rows/topics are removed from the table. Thus, the keywords representation for topic k_1 can be inferred as *#floriade, celebration, spring, event, nightfest*. For cluster k_2 , the best topic representation will be: *new, senate, exciting*. In topic derivation, a keyword can be listed in several topics. In this case, '#canberra' can be included to represent both k_1 and k_2 as it has a high and almost similar value for both clusters.

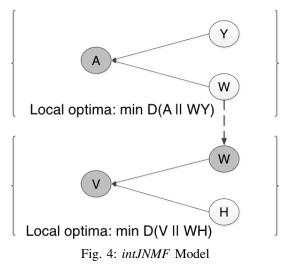
The whole topic derivation process of intJNMP $\frac{6}{3}$ described in the following *Algorithm 1*.

Algorithm 1 Topic derivation using *intJNMF*

NPUT: number of topics K, tweet-term matrix $V \in \mathbb{R}^{m \times n}$ **OUTPUT:** tweet-topic matrix $W \in \mathbb{R}^{m \times k}$ and topic-term matrix $H \in \mathbb{R}^{n \times k}$ 1: pet tweet-relationship matrix $A \in \mathbb{R}^{m \times m}$ 2: mitialize W, Y and H3: NMF on $A \approx W.Y$ 4: repeat 5: $H \leftarrow f(V, W, H)$ 6: until $V \approx W.H$ 7: return W, H

II. EXPERIMENTS

In this section, we present our evaluation. We first discuss the evaluation metrics we employed, the baseline methods we considered and, finally, the results. In the last subsection we also discuss various setups used to test the impact of the interactions on the quality of topic derivation.



7

A. Baseline Methods

We use the following baseline methods to compare the performance of our proposed *intJNMF* approach:

- *intLDA* [2]: this is our previous work which is based on LDA. In this approach, related tweets are used directly in the process of sampling the tweet-topic distribution.
- *TNMF* [9]: extension of NMF which incorporates the correlation between terms (term-term) matrix to derive the topics.
- *NMF* [4]: this is the most cited NMF algorithm. In this case, this method airectly factorizes the tweet-term matrix V into the tweet-topic matrix V and the topic-term matrix H.
- LDA [5]: the most popular topic derivation method with the "bag of words" assumption and with each document drawn from a mixture of several topics.

B Evaluation Metrics

²⁶to evaluate the quality of derived topics, we measure the level of accuracy of the cluster results by comparing them with the labeled datasets. *Purity, Normalized Mutual Information* (*XMI*), and *F-Measure* metrics are used to measure the quality of the clusters.

Purity [29] evaluates the extent to which tweets are assigned the correct topics based on our labeled datasets. The value of purity will be in the range of 0 and 1, where 1 is a perfect cluster. Perfect clustering means all tweets are correctly assigned to a topic based on the evaluated set. In this metric, every cluster derived from W (tweet-topic matrix) are assigned to a cluster from the evaluation dataset C which has the maximum similarity. For every cluster, all correctly assigned tweets are counted, and the result is then divided by the total number of tweets involved in the evaluation.

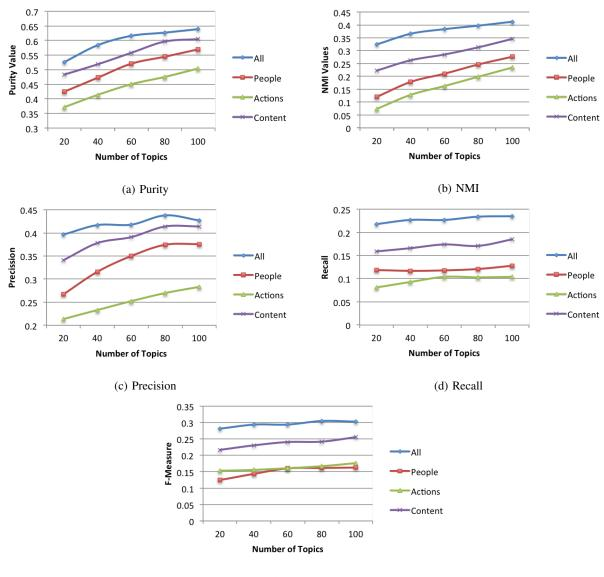




Fig. 5: Evaluation of the impact of each relationship feature in the tweetMarch dataset

2 EE. Personal use is permitted, but republication/redistribution requires IEEE permission. See http://www.ieee.org/publications_standards/publications/rights/index.html for more information.

$$purity(W,C) = \frac{1}{N} \sum_{i} \max_{j} |w_i \cap c_j| .$$
 (14)

NMI [29] measures the accuracy of the cluster by computing the mutual information I(W; C) divided by the average entropy of both clusters W and classes C. Similar to purity, this metric has values in the range of 0 to 1. Since it includes the normalization with entropy, this metric can also measure the trade-off of the quality of clusters on different setups (i.e., the number of clusters).

$$NMI(W,C) = \frac{I(W;C)}{[H(W) + H(C)]/2} .$$
(15)

Mutual information I(W, C) is a measure to quantify the statistical information shared by a pair of clusters W and C [30], which is defined in equation 16 below.

1939 - 1374(c) 201

$$I(W_{2}^{(2)}) = \sum_{k} \sum_{j} P(w_{k} \cap c_{j}) \log \frac{P(w_{k} \cap c_{j})}{P(w_{k})P(c_{j})}$$
(16)

8

where $\frac{13}{n}$ and j are the number of clusters in W and C, respectively; w_k is the specific cluster at index k from the set of result clusters W, and c_j is the specific cluster at index k from the set of evaluation clusters C. $P(w_k)$ is the probability of a tweet being in cluster w_k , $P(c_j)$ is the probability of a tweet being in cluster c_j , and $P(w_k \cap c_j)$ is the probability of a tweet being in both cluster result w_k and in the cluster from evaluation set c_j . The calculation of the entropy of clusters H(W) and classes H(C) are shown in equation below.

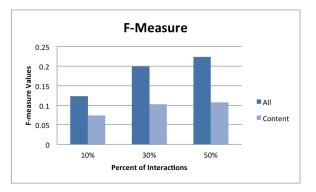


Fig. 6: impact of interactions availability on three different subsets of *tweetMarch* evaluation set

$$H(W) = -\sum_{k} P(w_k) \log P(w_k),$$

$$H(C) = -\sum_{j} P(c_j) \log P(c_j)$$
(17)

For the evaluation, we also include the pairwise F-Measure metric [29] which computes the harmonic mean of both precision p and recall r.

$$F = 2 \times \frac{p \times r}{p+r} \ . \tag{18}$$

where

$$p = \frac{TP}{TP + FP}, \quad r = \frac{TP}{TP + FN} \tag{19}$$

TP (*True Positive*) is the number of pairs of tweets from a cluster in the evaluation set which are assigned to the same cluster in the output. TN (*True Negative*) is the number of pairs of tweets from different clusters in the evaluation set that are assigned to different clusters. *False Positive* (*FP*) is the number of pairs of tweets that should not be in the same cluster, but are assigned to the same cluster. *False Negative* (*FN*) is the number of pairs of tweets that should be in the same cluster, but are assigned to different clusters.

C. Evaluation and Discussion

We analyze the impact of each feature on topic derivation by comparing our proposed approach against other baseline methods. In each experiment, we mecuted all methods with various numbers of expected topics. Each experiment executes 5 topic derivation methods for a particular number of expected topics. For both datasets, we set different numbers of topics to analyze the performance of the algorithms for different numbers of latent factors. For every k and every method, we ran the algorithms over both datasets 30 times, and take the average value of each evaluation metric for comparison.

1) Impact of interaction features: To see the impact on topic derivation of each individual feature of the relationship between tweets, we present their performance for various configurations and evaluation metrics over the *tweetMarch* dataset in Fig. 5. From each subfigure, we can see that the

combination of all features provides the best results for all evaluations. All metrics show a similar trend, with content based similarity as the second best, followed by the people and actions based interactions. This trend matches with the number of connections between tweets from each feature as shown in Table II. As there are very high percentages of content based relationship amongst the tweets, it is unquestionable that this feature will produce the highest tweet clusters accuracy in comparison with other individual features. However, when all those three features are combined, there are significant improvements in all evaluation metrics.

9

We use several subsets of the tweetMarch dataset to further see the impact of incorporating social interactions to improve the quality of derived topics. Each subset has different proportions of reply and retweet tweets. The first subset has 10%; the second subset has 30%; and the third has 50% reply and retweet tweets. In this specific experiment, we compare our proposed intJNMF method with the same one, but without the incorporation of interactions and use only the content similarity function to compute the tweet-relationship matrix. The results are shown in Fig. 6. In this figure, we see that, at all subsets, the method that incorporates both the social interactions and content similarity outperforms the method that only considers the content.

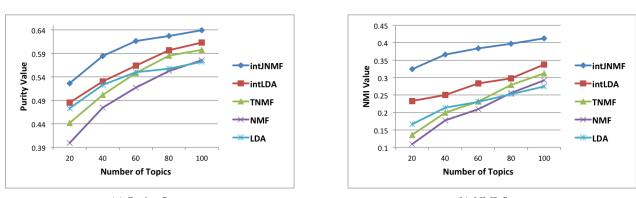
2) Comparison with baseline methods: The purity and NMI evaluation results against the baseline methods on the tweetMarch dataset are shown in Fig. 7a and 7b, respectively. We note that intJNMF significantly outperforms other methods with both metrics on all k numbers of topics. The intJNMF is able to provide 10-35% improvement on both Purity and NMI over the other baseline methods. In contrast, the original NMF method cannot achieve a good result. Directly factorizing method the extreme sparsity. The LDA method, has better results compared to the original NMF, but it is still inferior to our proposed method.

As shown in Table VI, the F-Measure results on the tweet-March dataset also show a similar trend with other metrics. intJNMF performs again better than other baseline methods. The F-Measure results on the tweetMarch dataset confirm that our intJNMF method is able to consistently outperform other baseline methods.

For the *TREC2014* dataset, we tested all tweets that belong to the first ten topics (*MB171* to *MB180*). Fig. 8 shows the results of the Purity and NMI evaluations on the *TREC2014* dataset for k = 10. In the purity test, the highest score is achieved by intJNMF with the value of 0.405, which improves dramatically over that of our previous work, intLDA, which is in the second position with the value of 0.262. Both of these methods incorporate the interactions between tweets, and they are able to outperform other baseline methods that focus only on content.

The NMI results for the *TREC2014* dataset are shown in Fig. 8b. They present a similar trend to the Purity result. The intJNMF is in the top position with 0.367. The improvement is more than 40% compared to other baseline methods (intLDA:0.197, LDA:0.172, TNMF:0.083, and NMF:0.058).

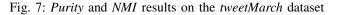
The performance of intJNMF on TREC2014 is confirmed

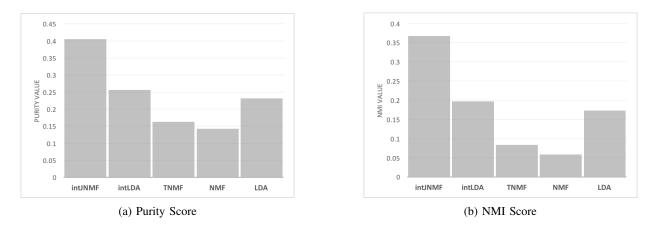


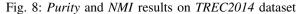


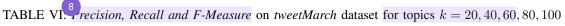


10









Method		k=20			k=40		17	k=60		_	k=80		_	k=100	
	р	r	F-m	р	r	F-m	Y	r	F-m	р	r	F-m	р	r	F-m
intJNMF	0.396	0.218	0.280	0.417	0.227	0.292	0.418	0.227	0.293	0.438	0.234	0.304	0.427	0.235	0.302
intLDA	0.274	0.193	0.222	0.277	0.179	0.212	0.269	0.169	0.203	0.279	0.153	0.192	0.267	0.153	0.188
TNMF	0.276	0.079	0.123	0.335	0.050	0.088	0.381	0.043	0.078	0.418	0.037	0.068	0.458	0.035	0.065
NMF	0.271	0.072	0.114	0.336	0.047	0.083	0.405	0.039	0.072	0.457	0.035	0.065	0.492	0.032	0.060
LDA	0.310	0.084	0.132	0.369	0.057	0.099	0.404	0.047	0.084	0.424	0.041	0.075	0.430	0.038	0.069

TABLE VII: Precision, Recall, and F-Measure on *TREC2014* dataset with k = 10

6 Jethod	nuclician	magall	F-Measure
	precision	recall	r-measure
intJNMF	<mark>0</mark> .179	<mark>0.677</mark>	0.283
intLDA	0.090	0.335	0.143
TNMF	0.048	0.179	0.076
NMF	0.040	0.148	0.063
LDA	0.080	0.294	0.126

with the precision, recall and f-measure results as shown in Table VII. We see that intJNMF again consistently achieves the best result using the F-Measure evaluation metric. The most significant improvement is the recall measure with more than 70% increase over the second best. The original NMF method has the worst performance.

Examples of word representations for several topics from the *tweetMarch* dataset are listed in Table VIII. Our proposed

1939-1374 (c) 201

method presents better keywords for each topic as it is able to provide more connected words, making the topic more readable [31]. The NMF method has the worst performance since it finds many unrelated words to represent almost all topics. Table IX shows the top-5 topic-term for some topics from the TREC2014 dataset. In this table, all methods seem to be able to list the keywords accurately in most topics. However, the objective is not only to list the keywords for each topic, but also to achieve high accuracy in the topic-based clustering. Labels for topics in table VIII are done manually based on our labeled tweetMarch dataset, and labels for topics in Table IX are provided by the TREC2014 dataset provider. Based on all evaluation results, our proposed method performs better in this aspect. The improvement in topic derivation quality has shown that incorporating relationships between tweets is important to deal with the sparsity problem when considering term overlaps in the Twitter environment.

TABLE VIII: Top-5 topic-term for some topics discovered on the *tweetMarch* dataset. Words in italic have high connectivity with the topics, stroked words has low connectivity with the topics

Topics	NMijF	intLDA	TNMF	NMF	LDA
Travel/transport	train	accident	#traffic	follow	train
-	#traffic	road	road	train	road
	accident	#traffic	time	#traffic	driver
	driver	train	driver	driver	closed
	road	closed	closed	gamer	time
Politics	liberal	liberal	policy	gain	high
	obama	obama	liberal	politic	liberal
	government	people	big	high	obama
	people	chance	government	government	big
	big	policy	cold	obama	process
Food/Beverages	tea	order	black	talk	table
	drink	tea	free	coffee	tea
	order	cold	coffee	drink	coffee
	sweet	talk	talk	smoking	stop
	coffee	brown	reading	sleep	closed

TABLE IX: Top-5 topic-term for some topics discovered on the TREC2014 dataset.

Cluster/Topic Number	Topics	NMijF	intLDA	TNMF	NMF	LDA
MB171	Ron Weasley birthday	ron	ron	ron	ron	ron
		weasley	book	harry	weasley	weasley
		love	weasley	potter	member	happy
		birthday	watch	effect	happy	name
		potter	new	birthday	birthday	winter
MB172	Merging of US Air and American	american	american	airways	american	american
		air	airways	american	airways	airways
		merger	world	high	airline	airline
		airways	air	airline	merger	merger
		airline	merger	deal	world	air
MB173	Muscle pain from statins	pain	pain	pain	eat	statins
		muscle	effect	therapy	pain	winter
		arms	care	bed	effect	arms
		fat	book	fat	cholesterol	muscle
		head	statins	head	date	book
MB174	Hubble oldest star	hubble	hubble	hubble	hubble	hubble
		oldest	telescope	star	new	star
		star	weather	telescope	today	oldest
		telescope	storm	open	weather	big
10155		weather	oldest	oldest	star	weather
MB175	Commentary on naming storm Nemo	storm	storm	nemo	storm	storm
		nemo	winter	winter	american	nemo
		#nemo	пето	storm	nemo	winter
		snow	name	world	winter	name
L		winter	world	bad	name	watch

III. RELATED WORK

In traditional media with lengthy content, most popular methods like PLSA [3], LDA [5] and NMF [4] focus only on content to derive the topics. However, because tweets are so short, mere is typically little term overlap, resulting in very low numbers of term co-occurrences. This heavily hurts the quality of the derived topics. Some extensions were proposed to work in Twitter [12], [7], [8], [9], [11]. However, as they still mainly exploit only the content and/or limited interaction features, the sparsity remains a problem.

Some studies tried to incorporate external sources for expanding the content to deal with sparsity issues. The study of [32] found that aggregating the sparse tweets into a single content to be processed by LDA could improve the quality of the topics. The study of [33] used Freebase on their knowledgeexpansion based method to augment the content. The study of [13] expands the content based on the web document referred by the URL from the tweet. However, involving external documents processing is possibly not scalable in a highly dynamic Twitter environment. Furthermore, the addition of content from external resources is also problematic as most of the tweet contents are informal and the added terms might not have any relation to the tweet topic [34].

The study of [9] extended the original NMF method to incorporate the term-correlation matrix. This matrix is built oy computing the positive mutual information value for each pair of unique terms available in the tweets collection. The term-correlation matrix is then jointly factorized with the tweet-term matrix to derive both the clusters for the tweets and the keywords representation. However, the method still only considers the content based semantic relationships. As discussed in the dataset characteristics, the term-correlation matrix built from tweet content is still very sparse.

The study of [35] evaluated the implementation of the Author-Topic (AT) model [36] and the Author-Recipient-Topic (ART) model [37] in microblogs environment. These two models are based on LDA. The AT method assumes that a document's topic distribution is influenced by the content and the set of authors. The ART model improves on the AT method by incorporating not only the author, but also the recipient of

the document. The experiments showed that LDA is still best in most cases. In a higher number of topics, AT and ART were only able to present very limited improvement over the original LDA method. Ramage in [12] reported the implementation of the *labeled LDA* method to derive topics from the Twitter environment. The labels are learned through limited content based interactions such as hashtags and other signals of social interactions, like emoticons and other specific terms.

Different from other approaches, the study of [38] tried to take the context of Twitter users (e.g., following/followers, mentions) into account, but ignores the content of the tweets. The study of [39] incorporated the users following/followers characteristics and LDA based topic derivation process to identify influential users in Twitter. The study of [40] reported that discussed topics derived from tweets that have social interactions will have much higher credibility than if such interactions are not available. Recently, we investigated the temporal features of the interaction features related to the derivation of topics, and found that, for online/real-time situation, involving time aspect of mention based interaction could improve the quality of the derived topics [41]. These studies inspired us to investigate the best way of incorporating both the text and social interactions to improve the quality of topic derivation.

Our work is rooted in the NMF algorithm. NMF is one of the most effective methods to perform dimensional reduction and uncover the hidden thematic structures or latent features of a relationship-based matrix [4]. The study of [8] shows that NMF is able to provide more consistent results over multiple runs than other popular topic derivation methods such as LDA. However, the low frequency of co-occurring and overlapping term in Twitter makes the general NMF algorithms produce poor quality topics. To overcome this problem, we propose a joint factorization process of tweet-relationship matrix and tweet-term matrix. The first step learns the clusters of tweets based on the relationship between tweets, and the second step infers the topic words by using both the clustering and the context information of the tweets. Our experiments have demonstrated that our proposed intJNMF method obtains far superior performance than general NMF methods.

IV. CONCLUSIONS

In this paper, we presented a new topic derivation method for a tweet collection. Topic derivation is important to provide underlying services for many applications in various areas including marketing, emergency, and national security. With the incorporation of tweet text similarity and tweet interactions, the quality of topic derivation is significantly improved.

Our evaluation results demonstrate that each feature has a positive impact on the quality of topic derivation, and the best performance is achieved when three types of features (interaction based on people, interaction based on user action, and similarity of tweet-content) are used. intJNMF consistently outperforms other advanced methods on all evaluation metrics. Our experiments reveal that the incorporation of the relationships amongst tweets helps to deal with the sparsity issue from the low frequency of co-occurring terms in Twitter.

We are now working on an incremental model of this method to work in a real-time fashion and the automatic topic labeling as well as finding the optimal number of topics for every run. We are also considering more complex combinations and temporal features to deal with Twitter dynamic environment.

ACKNOWLEDGMENT

This work is supported by Macquarie Iniversity, CSIRO Data61, The Australian Research Council LP120200231, The Australian Research Council DP140101369 and The Indonesian Directorate General of Higher Education (DGHE).

References

- S. K. Bista, S. Nepal, and C. Paris, "Multifaceted visualisation of annotated social media data," in 2014 IEEE International Congress on Big Data (BigData Congress). Anchorage, Alaska, USA: IEEE, June 2014, pp. 699–706.
- [2] R. Nugroho, D. Molla-Aliod, J. Yang, C. Paris, and S. Nepal, "Incorporating tweet relationships into topic derivation," in 2015 Conference of the Pacific Association for Computational Linguistics (PACLING 2015). Bali, Indonesia: PACLING, May 2015.
- [3] T. Hofmann, "Probabilistic latent semantic indexing," in *Proceedings* of the 22nd Annual International ACM SIGIR conference on Research and Development in Information Retrieval. Berkeley, CA, USA: ACM, August 1999, pp. 50–57.
- [4] D. Lee and H. Seung, "Algorithms for non-negative matrix factorization," in Advances in Neural Information Processing Systems 13 (NIPS 2000), Denver, CO, USA, 2000, pp. 556–562.
- [5] D. Blei, A. Ng, and M. Jordan, "Latent dirichlet allocation," *The Journal of Machine Learning research*, vol. 3, pp. 993–1022, 2003.
- [6] K. Erk, "Vector space models of word meaning and phrase meaning: A survey," *Language and Linguistics Compass*, vol. 6, no. 10, pp. 635–653, 2012.
- [7] Y. Hu, A. John, F. Wang, and S. Kambhampati, "Et-lda: Joint topic modeling for aligning events and their twitter feedback." in AAAI Conference on Artificial Intelligence (AAAI 2012), vol. 12, Toronto, Ontario, Canada, July 2012, pp. 59–65.
- [8] J. Choo, C. Lee, C. K. Reddy, and H. Park, "Utopian: User-driven topic modeling based on interactive nonnegative matrix factorization," *IEEE Transactions on Visualization and Computer Graphics*, vol. 19, no. 12, pp. 1992–2001, 2013.
- [9] X. Yan, J. Guo, S. Liu, X. Cheng, and Y. Wang, "Learning topics in short texts by non-negative matrix factorization on term correlation matrix," in *Proceedings of the SIAM International Conference on Data Mining* (*SIAM 2013.* San Diego, California, USA: SDM, July 2013.
- [10] M. Albakour, C. Macdonald, I. Ounis et al., "On sparsity and drift for effective real-time filtering in microblogs," in Proceedings of the 22nd ACM International Conference on Information & Knowledge Management (CIKM 2013), October 2013, pp. 419–428.
- [11] J. Li, Z. Tai, R. Zhang, W. Yu, and L. Liu, "Online bursty event detection from microblog," in *Utility and Cloud Computing (UCC)*, 2014 IEEE/ACM 7th International Conference on, Dec 2014, pp. 865–870.
- [12] D. Ramage, S. T. Dumais, and D. J. Liebling, "Characterizing microblogs with topic models." *The International AAAI Conference on Web and Social Media (ICWSM)*, vol. 10, pp. 130–137, May 2010.
- [13] J. Vosecky, D. Jiang, K. W.-T. Leung, K. Xing, and W. Ng, "Integrating social and auxiliary semantics for multifaceted topic modeling in twitter," ACM Transactions on Internet Technology (TOIT), vol. 14, no. 4, p. 27, 2014.
- [14] R. Nugroho, J. Yang, Y. Zhong, C. Paris, and S. Nepal, "Deriving topics in twitter by exploiting tweet interactions," in *Proceedings of the 4th IEEE International Congress on Big Data*. New York, USA: IEEE Services Computing Community, July 2015.
- [15] A. de Moor, "Conversations in context: a twitter case for social media systems design," in *Proceedings of the 6th International Conference on Semantic Systems*. New York, NY, USA: ACM, September 2010, p. 29.
- [16] L. Yang, T. Sun, M. Zhang, and Q. Mei, "We know what@ you# tag: Does the dual role affect hashtag adoption?" in *Proceedings of the 21st International Conference on World Wide Web (WWW 2012)*. Lyon, France: ACM, April 2012, pp. 261–270.

- [17] J. L. Fleiss, "Measuring nominal scale agreement among many raters." *Psychological bulletin*, vol. 76, no. 5, p. 378, 1971.
- [18] G. G. K. J. Richard Landis, "The measurement of observer agreement for categorical data," *Biometrics*, vol. 33, no. 1, pp. 159–174, 1977.
- [19] G. Salton, Automatic Text Processing: The Transformation, Analysis, and Retrieval of Information by Computer. Addison-Wesley, 1989.
- [20] D. H. Von Seggern, CRC Standard Curves and Surfaces with Mathematica. CRC Press, 2006.
- [21] D. Kuang, H. Park, and C. Ding, "Symmetric nonnegative matrix factorization for graph clustering." in *SIAM International Conference* on Data Mining (SDM), vol. 12. Anaheim, California, USA: SIAM, April 2012, pp. 106–117.
- [22] Z. He, S. Xie, R. Zdunek, G. Zhou, and A. Cichocki, "Symmetric nonnegative matrix factorization: Algorithms and applications to probabilistic clustering," *IEEE Transactions on Neural Networks*, vol. 22, no. 12, pp. 2117–2131, 2011.
- [23] J. Kim and H. Park, "Sparse nonnegative matrix factorization for clustering," 2008.
- [24] F. Shahnaz, M. W. Berry, V. P. Pauca, and R. J. Plemmons, "Document clustering using nonnegative matrix factorization," *Information Processing & Management*, vol. 42, no. 2, pp. 373–386, 2006.
- [25] W. Xu, X. Liu, and Y. Gong, "Document clustering based on nonnegative matrix factorization," in *Proceedings of the 26th Annual International ACM SIGIR Conference on Research and Development in Information Retrieval.* Toronto, ON, Canada: ACM, July - August 2003, pp. 267–273.
- [26] S. Kullback, Information Theory and Statistics. Courier Dover Publications, 1997.
- [27] A. Cichocki, R. Zdunek, A. H. Phan, and S.-i. Amari, Nonnegative Matrix and Tensor Factorizations: Applications to Exploratory Multiway Data Analysis and Blind Source Separation. John Wiley & Sons, 2009.
- [28] A. Cichocki, R. Zdunek, and S.-i. Amari, "Hierarchical als algorithms for nonnegative matrix and 3d tensor factorization," in *Independent Component Analysis and Signal Separation*. Springer, 2007, pp. 169– 176.
- [29] C. Manning, P. Raghavan, and H. Schütze, *Introduction to Information Retrieval*, Cambridge, 2008, vol. 1.
- [30] T. M. Cover and J. A. Thomas, *Elements of Information Theory*. John Wiley & Sons, 2012.
- [31] D. Mimno, H. Wallach, E. Talley, M. Leenders, and A. McCallum, "Optimizing semantic coherence in topic models," in *Proceedings of the Conference on Empirical Methods in Natural Language Processing (EMNLP)*. Edinburgh, Scotland, UK: Association for Computational Linguistics, July 2011, pp. 262–272.
- [32] L. Hong and B. D. Davison, "Empirical study of topic modeling in twitter," in *Proceedings of the First Workshop on Social Media Analytics*, ser. SOMA '10. New York, NY, USA: ACM, 2010, pp. 80–88. [Online]. Available: http://doi.acm.org/10.1145/1964858.1964870
- [33] C. Lv, R. Qiang, F. Fan, and J. Yang, Information Retrieval Technology: 11th Asia Information Retrieval Societies Conference, AIRS 2015, Brisbane, QLD, Australia, December 2-4, 2015. Proceedings. Cham: Springer International Publishing, 2015, ch. Knowledge-Based Query Expansion in Real-Time Microblog Search, pp. 43–55.
- [34] G. Cao, J.-Y. Nie, J. Gao, and S. Robertson, "Selecting good expansion terms for pseudo-relevance feedback," in *Proceedings of the 31st annual international ACM SIGIR conference on Research and development in information retrieval.* ACM, 2008, pp. 243–250.
- [35] N. F. N. Rajani, K. McArdle, and J. Baldridge, "Extracting topics based on authors, recipients and content in microblogs," in *Proceedings of the* 37th International ACM SIGIR conference on Research & Development in Information Retrieval. Gold Coast, Australia: ACM, July 2014, pp. 1171–1174.
- [36] M. Steyvers, P. Smyth, M. Rosen-Zvi, and T. Griffiths, "Probabilistic author-topic models for information discovery," in *Proceedings of the Tenth ACM SIGKDD International Conference on Knowledge Discovery* and Data Mining. Seattle, WA, USA: ACM, August 2004, pp. 306–315.
- [37] A. McCallum, A. Corrada-Emmanuel, and X. Wang, "Topic and role discovery in social networks," *Computer Science Department Faculty Publication Series*, p. 3, 2005.
- [38] R. Pochampally and V. Varma, "User context as a source of topic retrieval in twitter," in Workshop on Enriching Information Retrieval (with ACM SIGIR). Beijing, China: ACM, July 2011, pp. 1–3.
- [39] J. Weng, E.-P. Lim, J. Jiang, and Q. He, "Twitterrank: Finding topic-sensitive influential twitterers," in *Proceedings of the Third ACM International Conference on Web Search and Data Mining*, ser. WSDM

'10. New York, NY, USA: ACM, 2010, pp. 261–270. [Online]. Available: http://doi.acm.org/10.1145/1718487.1718520

13

- [40] B. Kang, J. O'Donovan, and T. Höllerer, "Modeling topic specific credibility on twitter," in *Proceedings of the 2012 ACM International Conference on Intelligent User Interfaces (IUI 2012)*. Lisbon, Portugal: ACM, February 2012, pp. 179–188.
- [41] R. Nugroho, W. Zhao, J. Yang, C. Paris, and S. Nepal, "Using time-sensitive interactions to improve topic derivation in twitter," *World Wide Web*, pp. 1–27, 2016. [Online]. Available: http://dx.doi.org/10.1007/s11280-016-0417-x



Robertus Nugroho is a PhD student at Department of Computing, Macquarie University, Australia. He got his master degree in computing and information technology from the University of New South Wales, Australia in 2009. He was awarded a postgraduate studentship position at CSIRO Australia (2014-2017). In 2015 he received the best student paper award in IEEE BigData Congress 2015 and the best paper award at Web Information System Engineering (WISE) 2015 Conference. His current research interests include bigdata, social network analysis, and

machine learning.



Jian Yang is a professor at Department of Computing, Macquarie University. She received her PhD in Multidatabase Systems area from The Australian National University in 1995. Prior to joining Macquarie University, she was an associate professor at Tilburg University, Netherlands (2000-2003), a senior research scientist at the Division of Mathematical and Information Science, CSIRO, Australia (1998-2000), and as a lecturer (assistant professor) at Dept of Computer Science, The Australian Defence Force Academy, University of New South Wales

(1993-1998). Her main research interests are: web service technology; business process management; interoperability, trust and security issues in digital libraries and e-commerce; social network.



Weiliang Zhao is a research fellow at Department of Computing, Macquarie University. He received his PhD at the School of Mathematics and Computing, University of Western Sydney in 2009. Before he rejoined Macquarie University, he worked as a research fellow at University of Wollongong, data analyst at the Copyright Agency, software developer at ROAMZ, research fellow at Macquarie University, programmer at ANZ bank, and researcher at Chinese Academy of Science. His main research interests are social networks, service computing, trust manage-

ment in distributed systems, and security in electronic commerce applications.

14

JOURNAL OF LATEX CLASS FILES, VOL. 14, NO. 8, AUGUST 2015



Cecile Paris is a science leader at CSIRO Data61. Dr. Paris received her PhD in Artificial Intelligence (Natural Language Processing) in 1987 from Columbia University. She joined the Information Sciences Institute (ISI), a research laboratory in Marina del Rey (Los Angeles, Ca), where she stayed until 1996, working on computational linguistics for knowledge based systems. She then moved to the UK (ITRI, at the University of Brighton, UK), where she worked on multilingual generation systems. She joined CSIRO late 1996. Her main research interests

lie in the areas of Language Technology, User Modeling and Human-Computer Interaction.



Surya Nepal received the BE degree from the National Institute of Technology, Surat, India, the ME degree from the Asian Institute of Technology, Bangkok, Thailand, and the PhD degree from RMIT University, Australia. He is a principal research scientist at CSIRO Data61. His main research interest include the development and implementation of technologies in the area of distributed systems and social networks, with a specific focus on security, privacy, and trust. At CSIRO, he undertook research in the area of multimedia databases, web services

and service oriented architectures, social networks, security, privacy and trust in collaborative environment and cloud systems and big data. He has more than 150 publications to his credit. Many of his works are published in top international journals and conferences such as VLDB, ICDE, ICWS, SCC, CoopIS, ICSOC, International Journals of Web Services Research, IEEE Transactions on Service Computing, ACM Computing Survey and ACM Transaction on Internet Technology.

• 19% Overall Similarity

Top sources found in the following databases:

- 14% Internet database
- Crossref database
- 10% Submitted Works database

TOP SOURCES

The sources with the highest number of matches within the submission. Overlapping sources will not be displayed.

Olugbenga J. Olusoji, Crystal Penner, Camille Bélanger-Champagne, Vi.
Robertus Nugroho, Cecile Paris, Surya Nepal, Jian Yang, Weiliang Zhao. Crossref
jpinfotech.org Internet
Joerg Eisenbeis, Magnus Tingulstad, Nicolai Kern, Zsolt Kollár, Jerzy K. Crossref posted content
Robertus Nugroho, Youliang Zhong, Jian Yang, Cecile Paris, Surya Nep Crossref
Zihan Wang, Bing Li. "Topic Derivation in Weibo Through Both Interacti Crossref
ipfs.io

- 17% Publications database
- Crossref Posted Content database

"Information Systems in the Big Data Era", Springer Science and Busine<	1
Communications in Computer and Information Science, 2016.	1
Robertus Nugroho, Weiliang Zhao, Jian Yang, Cecile Paris, Surya Nepal <	1
web.science.mq.edu.au <	1
K. Rajendra Prasad, Moulana Mohammed, R. M. Noorullah. "Visual topi < ^{Crossref}	1
National College of Ireland on 2017-06-04 <	1
scilit.net	1
Pawel S Krawczyk, Leszek Lipinski, Andrzej Dziembowski. "PlasFlow: p < ^{Crossref}	1
"Web Information Systems Engineering - WISE 2015", Springer Science < Crossref	1
ink.library.smu.edu.sg <	1
Gonzalez-Brambila, S.B "Automatic generation of explanations: AGE", <	1
Indian Institute of Technology, Kanpur on 2012-08-08	1

21	Kang Li, Tongguang Ni, Jing Xue, Yizhang Jiang. "Deep soft clustering: Crossref	[.] <1%
22	Ruth Ikwu, Luca Giommoni, Amir Javed, Pete Burnap, Matthew William Crossref	<1%
23	Xufei Wang. "Document Clustering via Matrix Representation", 2011 IE Crossref	<1%
24	deepai.org Internet	<1%
25	elib.uni-stuttgart.de Internet	<1%
26	Nicoleta Rogovschi, Lazhar Labiod, Mohamed Nadif. "A topographical Crossref	<1%
27	mathcs.pugetsound.edu Internet	<1%
28	cs.utexas.edu Internet	<1%
9	xiaohuiyan.github.io Internet	<1%

Excluded from Similarity Report	
Bibliographic material	Quoted material
Cited material	 Small Matches (Less then 10 words)
 Manually excluded sources 	
EXCLUDED SOURCES	
Robertus Nugroho, Jian Yang, Weiliang Z Crossref	Zhao, Cecile Paris, Surya Nepal. "What 78%
Robertus Nugroho, Jian Yang, Weiliang Z Crossref	Zhao, Cecile Paris, Surya Nepal. "What 67%
s3-ap-southeast-2.amazonaws.com	20%
web.archive.org	9%
link.springer.com	9%
researchgate.net	00/
Internet	9%
profs.etsmtl.ca	9%
Internet	570
Chaoran Li, Xiao Chen, Derui Wang, Shen Crossref	ng Wen, Muhammad Ejaz Ahmed, Seyi 8%
Yawen Li, Di Jiang, Rongzhong Lian, Xue	yang Wu, Conghui Tan, Yi Xu, Zhiyang 8%
Orecover	

Crossref

cosmoss-jigu.github.io	8%
backend.orbit.dtu.dk Internet	8%
King Saud University on 2016-08-29 Submitted works	8%
Birla Institute of Technology and Science Pilani on 2017-04-01 Submitted works	8%
iranarze.ir Internet	8%
1croreprojects.com Internet	8%
cloudbus.org Internet	8%
University of Newcastle upon Tyne on 2020-07-07 Submitted works	8%
zero.sci-hub.se Internet	8%
staff.ustc.edu.cn Internet	8%
innoovatum.com Internet	8%
ece.sunysb.edu Internet	8%

cs.nmt.edu Internet	8%
Bin Cao, Jiaxing Wang, Jing Fan, Shuiguang Deng, Jian Yang, Weiliang Zhao, J Crossref	8%
Bin Cao, Jiaxing Wang, Jing Fan, Shuiguang Deng, Jian Yang, Weiliang Zhao, J Crossref	8%
repository.bilkent.edu.tr Internet	8%
opus.lib.uts.edu.au Internet	8%
internshiptraining.in Internet	7%
University of Newcastle upon Tyne on 2018-06-05 Submitted works	7%
University College London on 2017-10-30 Submitted works	7%
mafiadoc.com Internet	7%
National University of Singapore on 2014-05-29 Submitted works	7%
ebyon.engin.umich.edu Internet	7%
moam.info Internet	7%

University of Derby on 2020-06-03 Submitted works	7%
University of Huddersfield on 2018-04-17 Submitted works	7%
m.moam.info Internet	7%
eprints.whiterose.ac.uk	7%
dei.unipd.it Internet	7%
Arnaud Vandaele, Nicolas Gillis, Qi Lei, Kai Zhong, Inderjit S. Dhillon. "Efficient Crossref	7%
wineyard.in Internet	7%
faculty.eng.fau.edu Internet	7%
East Tennessee State University on 2014-10-15 Submitted works	7%
Oklahoma State University on 2014-11-10 Submitted works	7%
Higher Education Commission Pakistan on 2014-06-05 Submitted works	7%
Liverpool John Moores University on 2019-02-03 Submitted works	7%

KTH - The Royal Institute of Technology on 2014-09-28 Submitted works	7%
Di Jin, Zhizhi Yu, Pengfei Jiao, Shirui Pan, Dongxiao He, Jia Wu, Philip Yu, Wei ^{Crossref}	7%
vis.cs.brown.edu Internet	7%
www-i6.informatik.rwth-aachen.de	7%
Peiyao Li, Weiliang Zhao, Jian Yang, Jia Wu. "CoTrRank: Trust Ranking on Twi Crossref	7%
United International College on 2023-10-09 Submitted works	7%
research.ece.ncsu.edu Internet	7%
Viswanathan, Naren Sreenivas. "Optimization of Electromagnetic Design: Milli Publication	7%
repository.tudelft.nl Internet	7%
Xun Yi, Elisa Bertino, Fang-Yu Rao, Kwok-Yan Lam, Surya Nepal, Athman Boug Crossref	7%
Wei Zhang, Ali Shemshadi, Quan Z. Sheng, Yongrui Loui Qin, Xiujuan Xu, Jian Crossref	7%
Shabnam Kasra Kermanshahi, Joseph K. Liu, Ron Steinfeld, Surya Nepal, Shan	7%

Jubran, Ibrahim 🛛 🗶 🗶 🗶 🗶 🖉 , 🖉 🗶 🗶 🖉 🖉 . "Computational Geometry for M Publication	achine
Jiali Mei, Yohann De Castro, Yannig Goude, Jean-Marc Azais, Georges Hebrail Crossref	7%
Franck Djeumou, Zhe Xu, Murat Cubuktepe, Ufuk Topcu. "Probabilistic Control Crossref	7%
Eric Alexander, Michael Gleicher. "Task-Driven Comparison of Topic Models", Crossref	7%
Andrija T. Saric, Aleksandar Saric, Mark K Transtrum, Aleksandar M Stankovic Crossref	7%
De Montfort University on 2017-02-24 Submitted works	7%
Irde.epita.fr Internet	7%
hunkim.cse.ust.hk Internet	7%
docksci.com Internet	7%
centaur.reading.ac.uk Internet	7%
strathprints.strath.ac.uk Internet	7%
Shahriar Badsha, Xun Yi, Ibrahim Khalil, Dongxi Liu, Surya Nepal, Kwok-Yan La Crossref	7%

Hui Cui, Xun Yi, Surya Nepal. "Achieving Scalable Access Control Over Encrypt Crossref	7%
kresttechnology.com Internet	7%
kresttechnology.com Internet	7%
export.arxiv.org	6%
coursehero.com Internet	6%
arxiv.org Internet	6%
Robertus Nugroho, Weiliang Zhao, Jian Yang, Cecile Paris, Surya Nepal. "Usin Crossref	6%
technodocbox.com Internet	5%
docplayer.net Internet	5%
d.docksci.com Internet	5%
businessdocbox.com Internet	5%
Robertus Nugroho, Jian Yang, Youliang Zhong, Cecile Paris, Surya Nepal. "Der	5%

Nugroho, Robertus, Jian Yang, Youliang Zhong, Cecile Paris, and Surya Nepal Crossref	5%
publications.tno.nl Internet	4%
University of Edinburgh on 2018-01-25 Submitted works	4%
nrl.northumbria.ac.uk Internet	4%
koasas.kaist.ac.kr Internet	4%
slideshare.net Internet	4%
ijitee.org Internet	4%
www-phare.lip6.fr Internet	4%
National Chiao-Tung University on 2013-11-05 Submitted works	4%
iGroup on 2013-10-31 Submitted works	4%
bura.brunel.ac.uk Internet	4%
Pierdomenico Fiadino, Pedro Casas, Alessandro D'Alconzo, Mirko Schiavone,	3%

Paolo Federico, Florian Heimerl, Steffen Koch, Silvia Miksch. "A Survey on Vis Crossref	3%
Jingfang Huang, Honggang Wang, Yi Qian. "Game User-Oriented Multimedia T Crossref	3%
Grim, Václav. "Optimalizace Senzorů Magnetického Pole Pomocí Metody Kon Publication	3%
Arnaud Vandaele, Nicolas Gillis, Qi Lei, Kai Zhong, Inderjit Dhillon. "Efficient an Crossref	3%
University of Greenwich on 2016-09-11 Submitted works	3%
University of Greenwich on 2016-09-11 Submitted works	3%
Technological University Dublin on 2023-07-24 Submitted works	3%
Higher Education Commission Pakistan on 2019-09-01 Submitted works	3%
orbi.umons.ac.be Internet	3%
faculty.cc.gatech.edu Internet	3%
leitang.net Internet	3%
Ics.ios.ac.cn Internet	3%

computingnow.computer.org

Internet

3%