

Faculty of Biosciences, Fisheries, and Economics

Identifying the Genetic Population Structure Knowledge Gaps Hindering an Improved Management of the Spurdog (*Squalus acanthias*) stock in the Northeast Atlantic: A Systematic Review

Francisco Mascareño Suárez Master's thesis in International Fisheries Management, FSK-3910, August 2022.



Abstract

Despite its long history of exploitation, there is limited information about the spurdog. Therefore, it is important to identify which general and genetic information is available for the species and what is missing to resolve stock structure and advice future management schemes. The goal of this study was to identify the knowledge gaps, in terms of genetic population structure and diversity, which could inform an improved fisheries management for the spurdog in the Northeast Atlantic Ocean and Mediterranean Sea. To achieve this, a systematic review and a series of phylogenetic analyses using the NADH2 marker were done. Results from the review showed there is very limited general information about the species in the study regions, with only 38 documents found out of over 6000 hits. Only 3 studies were found concerning its genetic structure and diversity, with high diversity found for all studies but no genetic differentiation, except for the subpopulation in the Adriatic Sea. No genetic structure was found for the species in the Northeast Atlantic, but fine structuring was found for the Mediterranean Sea, indicating different stocks. The phylogenetic trees showed complex taxonomical relationships within the Squalus genus and no clear formation of monophyletic clades according to the location in which the samples were taken for sequences of S. acanthias. Major conclusions indicate the need for collecting more information, particularly with less invasive methods, given the zero TAC in the areas and the limitations of fisheries surveys, as well as more sampling efforts in regions different from Norway, the United Kingdom, and the Adriatic Sea. Furthermore, given that the phylogenetic analysis of the species with the NADH2 marker was inconclusive, the use of more efficient genetic markers, such as microsatellites or single nucleotide polymorphisms, is recommended for identifying fine genetic structuring in the populations.

Key words: spurdog, Northeast Atlantic Ocean, Mediterranean Sea, genetic structure and diversity, systematic review, phylogenetic analysis, fisheries management

Acknowledgements

First and foremost, I would like to thank UiT, and particularly everyone involved in the IFM program, for sharing their knowledge with me and for their help and guidance throughout the completion of this master's degree. This thesis is dedicated to all of my friends that went through the same journey as me, and with me: Clemens, Ida, Ronan, Connor, Ole, Achini, Ekaterina, Chit, Khet, Myat, Zainab, Adison (and by extension Gosia), and Sharmin. I am in awe of all of you and I have learned so much from you. Thank you!

Secondly, I would like to thank Claudia Junge and Arve Lynghammar for supervising this thesis. Thank you for your time, your patience, your comments, and your recommendations. The present work would not be the same without your advice. Thank you as well to Charlotte, for the help with this thesis!

To my Tromsø family (besides my friends from my masters): Icey (Juellita), Shihan (Shihancita), Tor (el Torpedos), Ray (el Raymond), Jon, Bahar, Ola, Ade, Huevo, Ponchis, Fer, and many more (sorry if I missed your names friends, I just want to submit!), thank you for keeping me sane. I love you all and I admire your charisma, uniqueness, nerve, and talent.

A mi roomie, mi Amix, mi compañera de viajes, mi compañera de pedas, mi compañera de cenas de asalariadas, mi bichota bebecita frikitrona, el taquito de buebo. Gracias por todo Amix.

Friends forever. Siempre agradecido con Normita Star por haberte concebido. To my other roomie, the iconic mathematician, the most beautiful and old baby I have ever laid my eyes upon, Alessandrito, code name Domino. Thank you for always being there (or sort of because you never reply to the texts!) and for being such a calming and amazing presence during chaotic times. You rock baby grandpa! Again, to my most recent roomies, Clemens and Chaya. Love you both.

To Claire, Helene, Melissa, Libby, Jan Erik, and all the Oceanography and Climate group at HI. Thanks for your support and for believing in me. You have made my time in this town easier, and for that I will be forever grateful.

A Martí. Por siempre escucharme, por siempre aconsejarme, y por ser uno de los mejores amigos que he hecho en tan poco tiempo. You are iconic, you are legendary, you are C.U.N.T. Periodt. Bootz!

Finally, thanks to my therapist, with which I could never had done this (gracias Danielle!), Freya chocolate bars, and Haribo Stjernemix gummies.

Thank you, world! Gracias mundo! Tusen takk Norge!

P.S. If I forgot someone, I am so sorry and believe you are loved and considered.

Table of Contents

1	Inti	Introduction					
	1.1	ΑB	ackground on Shark Fisheries Management1				
	1.1	.1	The status of sharks in fisheries1				
	1.1	.2	Shark fisheries management and its importance1				
	1.1	.3	Fundamental units of fisheries management2				
	1.2	The	Use of Genetics to Delineate Stocks and Advise Shark Fisheries Management3				
	1.2	.1	Genetic tools to advise fisheries management				
	1.2	.2	Achieving pressing management goals with genetics				
	1.2	.3	Genetic population structure and its aid towards stock delineation				
	1.3	The	Spurdog (Squalus acanthias) and its Status in the Northeast Atlantic				
	1.3	.1	Biological characteristics				
	1.3	.2	Spurdog fisheries and its status in the Northeast Atlantic				
	1.4	Rat	ionale of this Study9				
2	Ob	jectiv	ves9				
	2.1	Ger	neral9				
	2.2	Spe	cific9				
3	Me	thod					
	3.1	Sys	tematic Review				
	3.2	Phy	logenetic Analyses11				
4	Res	sults					
	4.1	Sys	tematic Review				
	4.1	.1	The spurdog and its stock in the Northeast Atlantic Ocean and the				
	Me	diter	ranean Sea12				
	4.1	.2	Genetic population structure and diversity of the spurdog and related species in				
	the	Nor	theast Atlantic Ocean and the Mediterranean Sea				

	4.2	Phy	logenetic analyses ²	1
	4.2	.1	Phylogenetic tree of the Squalus genus	1
	4.2	2	Phylogenetic tree of Squalus acanthias	12
5	Dis	scussi	ion4	14
	5.1	Syst	tematic Review4	14
	5.1	.1	The spurdog and its stock in the Northeast Atlantic	14
	5.1	.2	Genetic population structure and diversity of the spurdog in the Northeast	
	Atl	lantic	Ocean	15
	5.2	Phy	logenetic analyses	17
	5.2	.1	Taxonomical relationships between the species within the Squalus genus4	7
	5.2	.2	Squalus acanthias phylogenetic tree	9
	5.3	Lim	itations found throughout the study and identification of knowledge gaps on	
	popul	ation	structure and diversity of the species in the area5	50
	5.4	Rec	commendations for the establishment of appropriate fisheries management	
	schen	nes re	egulating the extraction of this species5	52
6	Re	feren	ces5	;3
7	Ap	pend	ix	14

List of Tables

Table I. Search strings employed for the systematic review concerning the spurdog in the	
areas of study and number of hits obtained1	12
Table II. Synthesis of documents included after the systematic review of the spurdog (S.	
acanthias) and its stock in the Northeast Atlantic Ocean and Mediterranean Sea 1	15
Table III. Search strings employed for the systematic review concerning the spurdog's and	
other squaloids' genetic structure and diversity in the areas of study and number of hits	
obtained	32
Table IV. Synthesis of documents included after the systematic review of the genetic	
population structure and diversity of the spurdog (S. acanthias) and other related species in	
the area of interest	35

List of Figures

Figure 1. Comparison of MUs between ICES (a; ICES, 2016) and OSPAR Commission (b;
OSPAR Commission, 2022a)
Figure 2. Conceptual map showing the process of the systematic review concerning the
spurdog and its stock in the Northeast Atlantic Ocean and the Mediterranean Sea13
Figure 3. Conceptual map showing the process of the systematic review concerning the
genetic population structure and diversity of the spurdog and other squaloids in the Northeast
Atlantic Ocean and the Mediterranean Sea
Figure 4. Extracts of the maximum likelihood phylogenetic tree showing the main results
obtained about the taxonomical relationships of available sequences within the Squalus genus.
Figure 5. Complete maximum likelihood phylogenetic tree of S. acanthias using NADH2
sequences from the Atlantic Ocean, Mediterranean Sea, and the South Pacific Ocean

GLOSSARY

Allele-. One of two or more versions of DNA sequence at a given genomic location (National Human Genome Research Institute, 2022a).

Aplacental viviparity-. Type of reproduction in which eggs are fertilized and hatched inside the mother but the embryos lack a connection to the oviduct or uterus and, therefore, they do not feed from the mother but from the egg yolk (Fishbase, 2022b).

Capture-mark-recapture models-. Animal survey method in which the count statistics is the total number of animals caught, and the associated detection probability is the probability of capture. The method involves capturing a number of animals, marking them, releasing them back into the population, recapturing them, and then determining the ratio of marked to unmarked animals in the population. This method is often used to estimate population size (Eastern Ecological Science Center, 2018).

Chromosome-. Threadlike structures made of protein and a single molecule of DNA that serve to carry the genomic information from cell to cell (National Human Genome Research Institute, 2022b).

Cryptic species-. Phenotypically highly similar species with pronounced genetic divergence (Struck & Cerca, 2019).

Demersal-. Refers to a species which inhabits the column of water close to the bottom.

DNA replication-. Process by which the genome's DNA is copied in cells (National Human Genome Research Institute, 2022c).

DNA-. Abbreviation of deoxyribonucleic acid. Organic chemical of complex molecular structure that is found in all prokaryotic and eukaryotic cells, coding the genetic information for the transmission of inherited traits (Britannica, 2022).

Exploitation rate-. In fisheries, the exploitation rate is the proportion of the numbers or biomass removed by fishing (United Nations Economic and Social Commission for Western Asia, 2022).

Fisheries management-. The integrated process of information gathering, analysis, planning, consultation, decision-making, allocation of resources and formulation and implementation, with necessary law enforcement to ensure environmental compliance, of regulations or rules which govern fisheries activities to ensure the continued productivity of the resources and the accomplishment of other fisheries objectives (FAO, 1997).

Fixation index (Fst)-. Measure of population differentiation due to genetic structure. It is frequently estimated from genetic polymorphism data, such as single-nucleotide polymorphisms or microsatellites (Holsinger & Weir, 2009).

Food security-. The UN defines it as: "Food security exists when all people at all times have physical and economic access to sufficient, safe food for an adequate diet that meets their nutritional needs and preferences, and which form the basis for an active and healthy life" (Regjeringen, 2015).

Founder effect-. Refers to the reduction in genomic variability that occurs when a small group of individuals become separated from a larger population. Over time, the resulting new subpopulation will have genotypes and physical traits resembling the initial small, separated group, and these may be very different from the original larger population (National Human Genome Research Institute, 2022d).

Gene flow-. Movement of genes into or out of a population (Andrews, 2010).

Gene frequency-. Relative frequency of an allele (variant of a gene) at a particular locus in a population (Gillespie, 2004).

Genetic drift-. Describes random fluctuations in the numbers of gene variants in a population (Nature Education, 2022).

Genetic markers-. DNA sequence with a known physical location on a chromosome (National Human Genome Research Institute, 2022e).

Genetics-. The study of heredity and gene action (Duke University, 2022).

Genome-. Complete set of genetic material in an organism (Nature Education, 2014).

Genomics-. Interdisciplinary field of biology focusing on the structure, function, evolution, mapping, and editing of genomes (WHO, 2022).

Genotype-. Complete set of genetic material in an organism. The term can also be used to describe the scoring of the type of variant present at a given location (locus) in the genome (National Human Genome Research Institute, 2022f).

ICES-. International Council for the Exploration of the Sea. It is an intergovernmental marine science organization dedicated to advance and share scientific understanding of marine ecosystems and the services they provide. This knowledge is used to generate state-of-the-art advice for meeting conservation, management, and sustainability goals. ICES is conformed by nearly 6000 scientists from over 700 marine institutes in their 20 member countries, and their work is focused on the Atlantic Ocean, although it extends to the Mediterranean Sea, the Arctic, the Black Sea, and the North Pacific Ocean (ICES, no year).

Inbreeding index (Fis): Index used to measure the proportion by which the heterozygosity of an individual is reduced by inbreeding. This index served as the base for Wright's F statistics, in which the fixation index is included (Crow, 2007).

Maximum likelihood-. Statistical method for estimating the parameters of an assumed probability distribution given some observed data (Hendry & Nielsen, 2007).

Maximum sustainable yield (MSY)-. Represents the highest possible annual catch that can be sustained over time, by keeping the stock at the level producing maximum growth. It refers to a hypothetical equilibrium state between the exploited population and the fishing activity (WWF, 2011). For bodies such as ICES, MSY is defined as the largest average catch or yield that can continuously be taken from a stock under existing environmental conditions (ICES, 2012).

Microsatellites-. Short sequences of nucleotides that are tandemly repeated (Verma & Singh, 2020).

Mortality-. Refers to a parameter used in population dynamics to account for the loss of individuals in a population. In fisheries, total mortality is the sum of both natural mortality and fishing mortality (Mannini *et al.*, 2020).

Otoliths-. Calcium carbonate structure present in the inner ear, responsible for the perception of linear acceleration; in most bony fish, these structures can be used to estimate the age of the individual (NOAA Fisheries, 2022).

Outgroup-. Refers to a distantly related group of organisms which serve as a reference group when determining the evolutionary relationships of the ingroup (the set of organisms under study) (Farris, 1982).

Panmictic populations-. Refers to panmixia, random mating in a population (Cardon & Palmer, 2003).

Phylogenetic tree-. Diagrams representing evolutionary relationships of organisms (McLennan, 2010).

Population bottleneck-. Event that drastically reduces the size of a population. It produces a decrease in the gene pool of the population because many alleles that were present in the original population are lost. The remaining population after one of these events faces a higher level of genetic drift. Due to the loss of genetic variation, the new population can become genetically distinct from the original (Nature Education, 2022b).

Rebound rate-. Refers to the demographic measure of a fish population's productivity that sustains a given mortality. It is directly related to a species' resiliency, and it is useful for the understanding of the status of exploited populations (Au *et al.*, 2015).

Single nucleotide polymorphisms (SNPs)-. Most common type of genetic variation among organisms. Represent a difference in a single nucleotide (MedlinePlus, 2022).

Spawning ground-. Geographic area where shedding and fertilization of eggs take place (Fishbase, 2022). In the particular case of elasmobranchs, a spawning ground refers to the area in which oviposition (for egg-laying elasmobranchs) and/or parturition (for live-bearing species) occurs (Ellis *et al.*, 2012).

Spawning stock biomass-. An indicator of the status of the stock and its reproductive capacity. It can be defined as the combined weight of all individuals in a fish stock that have reached sexual maturity and are capable of reproducing (International Seafood Sustainability Foundation, 2022).

Stock assessment-. The process of collecting, analyzing, and reporting demographic information to determine changes in the abundance of fishery stocks in response to fishing and, to the extent possible, predict future trends of stock abundance (NOAA Fisheries, 2012).

Stock structure-. Arises because of deviations from random mating in a population; involves the emergence of systematic differences in allele frequencies, which as a result form subpopulations with a defined genetic structure. It is usually the result of physical barriers to dispersal, gene flow, founder effects, population bottlenecks, etc. (Ovenden *et al.*, 2013).

Tamura-Nei substitution model-. The Tamura-Nei model corrects for multiple hits, taking into account the differences in substitution rate between nucleotides and the inequality of nucleotide frequencies. It distinguishes between transitional substitution rates between purines and transversional substitution rates between pyrimidines, while assuming an equality of substitution rates among sites (MEGA Software, no year).

Taxonomy-. In biology, it is the scientific study of naming, defining, and classifying groups of biological organisms based on shared characteristics (Judd *et al.*, 2007).

Telemetry-. In situ collection of measurements or other data at remote points and their automatic transmission to receiving equipment for the monitoring of wildlife species (Hay, 2012).

Top-down forces-. In trophic ecology, top-down forces means that the species occupying the highest trophic level apply controlling influences over the species at a lower trophic level (Lynam *et al.*, 2017).

Trophic network-. A set of interconnected food chains within an ecosystem (Université de Liége, 2014).

1 Introduction

1.1 A Background on Shark Fisheries Management

1.1.1 The status of sharks in fisheries

Sharks are commercially valuable for several products such as their fins, meat, liver oil, and jaws, while at the same time they represent an important source of food security for coastal communities (Stevens *et al.*, 2005). The rising demand and price of their products, particularly in the Asian market, and the decline of other valuable fisheries (FAO, 2020), caused an increase on their catch and retention during the last four decades (Clarke *et al.*, 2006). This increase, coupled with their inherent vulnerability to overfishing due to their relatively slow growth and reproductive rates, resulted in the progressive depletion of populations around the world (Worm *et al.*, 2013). Consequently, one-third of the global species of sharks are now threatened with extinction (Dulvy *et al.*, 2021). Additionally, the total annual mortality of these animals is estimated to be 97 million individuals per year (range: 63-273 million) (Worm *et al.*, 2013; Baker-Médard & Faber, 2020), with European fisheries accounting for approximately 15% of said value (Hareide *et al.*, 2007). Finally, exploitation rates for sharks as a group exceed by at least 2.5% the rebound rate for many of their populations, explaining their constant decline (Worm *et al.*, 2013).

1.1.2 Shark fisheries management and its importance

Ecologically, sharks play key roles in maintaining the functionality and productivity of ocean ecosystems by exerting strong top-down forces in the trophic networks in which they participate (Ferretti *et al.*, 2010). This has the ability to regulate the growth of other species, keep the habitats healthy, and shape marine communities at a variable temporal and spatial scale (Ferretti *et al.*, 2010; Heupel *et al.*, 2014; Booth *et al.*, 2019). As a marine resource, these animals amass over 1 billion USD per year, considering fisheries, trade, and tourism (Cisneros-Montemayor *et al.*, 2013; Dent & Clarke, 2015). Socially, sharks contribute towards the food security and well-being of several coastal communities, and in some cases, they even form an important part of their cultural identity (Leeney & Poncelet, 2015; Glaus *et al.*, 2019; Hari *et al.*, 2021). Despite their importance, sharks remain undermanaged, given the limited political and economic incentives for better management, as well as insufficient data and policy complexity (Barker & Schluessel, 2005; Dulvy *et al.*, 2017; Booth *et al.*, 2019). Multi-lateral/international agreements (e.g., Convention on International Trade in Endangered Species of Wild Fauna and Flora

CITES) and international bodies (e.g., Regional Fisheries Management Organizations RFMOs), together with robust fisheries management from hyper-developed nations and regions (e.g., Australia, New Zealand, USA, Northeast Atlantic) have improved both the catching and trade of these species, aiding towards their conservation (Booth *et al.*, 2019; ICES, 2020; Walls & Dulvy, 2021). However, fisheries in many lower-income nations, which contribute to most of the global shark production, remain poorly managed, and consequently, sharks keep getting overfished in most parts of the world (Davidson *et al.*, 2016; Simpfendorfer & Dulvy, 2017; Booth *et al.*, 2019).

1.1.3 Fundamental units of fisheries management

Fisheries management comprises two key units: the biological unit (BU) and the management unit (MU). On one hand, the BU (also called production unit) is represented by the stock. This term is often switched indiscriminately with the term population, which is why it is important to define them and recognize their differences. In this context, a population refers to a "group of fish of one species which shares common ecological and genetic features" (ICES, 2012), while a stock can be defined as "part of a fish population with a particular migration pattern, specific spawning grounds, and subject to a distinct fishery; it is assumed stocks are somewhat self-contained, meaning very little emigration or immigration from or to the stock occurs" (Cochrane, 2002). Therefore, in simpler terms, a stock comprises a sub-population, and not often do they check all the boxes to constitute a population, particularly when talking about marine species (Booke, 1999). Consequentially, both terms should not be confused, and stock should be used in the context of fisheries management. On the other hand, the MU (also called operational unit) does not have a set definition, with it being usually context-dependent according to a nation's or body's interests or management purposes. Frequently, it can refer to the set of fishing fleets exploiting a common pool of fish (Uriarte *et al.*, 2014), specific delimited areas destined for fishing (Reiss et al., 2009; Kerr et al., 2014), management bodies in charge of regulating fishing activities (Tubman et al., 2021), amongst others.

The stock and MU concepts have been central to the management of marine living resources since its earliest days. However, a search throughout the literature available has shown them to be quite elusive, with their definition depending on the discipline or body dealing with them (Pita *et al.*, 2016). An example of this variability can be seen when comparing the definitions for stock according to the Common Fisheries Policy (CFP), which regulates fisheries in the

European Union (EU): "a stock is a marine biological resource that occurs in a given management area" (Article 4.14, E.U., 2013), versus the one given by the International Council for the Exploration of the Sea (ICES), which operates in the same area: "a part of a fish population usually with a particular migration pattern, specific spawning grounds, and subject to a distinct fishery" (Cochrane, 2002; ICES, 2012). Another example, but referred to the MU, can be seen through the comparison of working regions established by ICES and the OSPAR Commission, as seen in Figure 1, in which, although working in the same area, do not coincide.

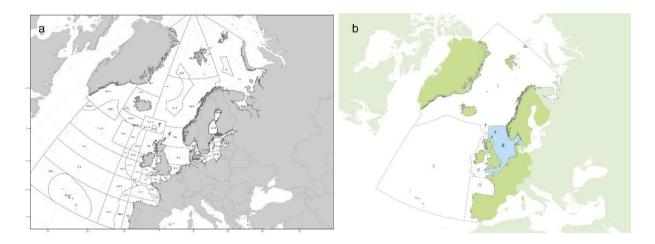


Figure 1. Comparison of MUs between ICES (a; ICES, 2016) and OSPAR Commission (b; OSPAR Commission, 2022a)

Discrepancies between the definition and delineation of both BUs and MUs can lead to issues preventing the correct fulfillment of management plans, which in turn can cause overexploitation or sub-exploitation. Therefore, now it is encouraged to establish these two through a multidisciplinary and collaborative approach, accommodating major disciplines such as those related to biology (genetics, parasitology, ecology), oceanography (physics, hydrography, microchemistry, geographic information systems, and remote sensing), and management (economics, politics, assessments) (Pita *et al.*, 2016).

1.2 The Use of Genetics to Delineate Stocks and Advise Shark Fisheries Management

1.2.1 Genetic tools to advise fisheries management

Rapid advances in the fields of genetics have provided the opportunity to integrate the results from several analyses into fisheries management schemes, supplying additional information that was hardly obtained by traditional methods (e.g., stock assessments) (Reiss *et al.*, 2009;

Doyle *et al.*, 2017). The following collection represents the most common uses of genetics within the fisheries management context. Since most of them are not the main focus of the present work, they will be briefly explained based on Ovenden *et al.* (2013), with the exception of stock structure and diversity, which will be explained later on.

- Species identification, product provenance, and fisheries surveillance: Using DNA analysis, a species can be assigned to a particular specimen, provided that the species has been taxonomically described and regions of its DNA have been characterized. It is particularly useful for specimens whose characteristics impede the traditional taxonomical identification (e.g., fish that have already been processed and filleted), species whose morphological characters are poorly defined, and cryptic species (Ovenden *et al.*, 2013). Additionally, this identification can aid towards the enforcement of accurate labeling of seafood, especially when illegal substitution from a more valuable product towards a less valuable one is highly common in some markets (Rasmussen *et al.*, 2009; Aranceta-Garza *et al.*, 2011; Ovenden *et al.*, 2013)
- Resolving mixed-stock fisheries through population genetics: It is often that two or more different stocks overlap in the same fishing area. Mixed-stock analysis quantifies the contribution of these different stocks in a fishery. Genetics can resolve this issue by comparing baseline gene frequencies from the component stocks, which are collected through the description of the genetic stock structure of the species. Simulations are then run to determine whether there is enough genetic differentiation between the stocks, and if there is, individuals are genotyped, and relative proportions of each component stock are estimated (Ovenden *et al.*, 2013)
- Age estimations: Although growth and age estimates in fish can be obtained by counting growth rings in otoliths, scales or vertebrae, some groups such as crustaceans and mollusks do not possess structures to carry on with the estimations. In these cases, telomeric DNA has proven to be useful to estimate age. Telomeres protect chromosomes against physical damage and buffer the ends of chromosomes against shortening, which happens during each cycle of DNA replication. The shortening process is related to the number of cell replications, with this process been proportional to the age of the tissue. As long as the rate in which telomeric DNA shortens with age is known, it is possible to estimate this parameter (Ovenden *et al.*, 2013)

- Ecosystem monitoring: The applications of genetics towards ecosystem monitoring include dietary analysis for food web construction, detecting the impact from stressors on the ecosystem, and monitoring evolutionary effects of climate change on harvested species. The first one involves simple DNA-barcoding from gut and fecal samples to construct food webs without the need of morphological analyses. The second one deals with monitoring responses towards stressors at a genomic level in harvested species, recognizing how these affect at a cellular and molecular level. Additionally, it allows to monitor environmental quality and predict potential risks to the fishery with the introduction of new environmental stressors (Snape *et al.*, 2004; Cossins & Crawford, 2005). Finally, by tracking genetic variants through time, evolutionary change can be detected, which in turn can help identifying the capacity of species to adapt genetically to selective forces introduced by climate change (Nielsen *et al.*, 2009; Ovenden *et al.*, 2013)
- Estimating harvest rates and abundance: Harvest rates and abundance can be estimated via gene-tagging. This process involves collecting samples from organisms (e.g., biopsies, feces, skin) and assaying variable DNA markers such as microsatellites. Given the variability of these markers, with repeat sampling, genotypes function as unique identifiers. Afterwards, this technique can be paired with conventional capture-mark-recapture modelling (CRM) to estimate said parameters (Saillant *et al.*, 2009; Harrison *et al.*, 2012; Ovenden *et al.*, 2013)

1.2.2 Achieving pressing management goals with genetics

While the different stocks in the Northeast Atlantic Ocean and Mediterranean Sea are managed by an array of bodies and policies (e.g., national management plans, the Common Fisheries Policy of the European Union; advised by ICES, OSPAR), they all have the common goal of preserving species and maintain the stocks above levels that can produce the maximum sustainable yield (MSY) (Casey *et al.*, 2016; Directorate of Fisheries Norway, 2017; ICES, 2021; Government of Iceland, 2022; OSPAR, 2022b). To attain this, fundamental information needed to advice fisheries management in the area include knowledge of stock status and the associated exploitation rates (Casey *et al.*, 2016). This is by no means an easy task, given the number of stocks and variable management units present in the area (Reiss *et al.*, 2009; Pita *et al.*, 2013; Milano *et al.*, 2014; Casey *et al.*, 2016; Jardim *et al.*, 2016). However, the outcome from genetic analyses can help provide information on both stock status and exploitation rates. First, by identifying stock structure and diversity, stock delineation and the resolution of mismatches between the BU and the MU can be achieved. At the same time, this can provide answers to the conflicts brought up by mixed-stock fisheries, by estimating the percentage each stock contributes to the fishery. With the prior resolved, a second priority is to use this information as a baseline to then estimate harvest rates and abundance via gene-tagging and CRM models (Ovenden *et al.*, 2013; Bravington *et al.*, 2016; Casey *et al.*, 2016). By working on these two priorities, the results can be used to calculate levels of exploitation corresponding to the MSY and aid towards achieving the common management goals for the areas.

1.2.3 Genetic population structure and its aid towards stock delineation

As mentioned in the previous section, one of the first priorities concerning the use of genetic analyses to aid fisheries management schemes involves determining genetic population structure and diversity of commercially important species, to then advise towards stock delineation (Casey *et al.*, 2016). Before elaborating more on how these two concepts aid towards fisheries management, it is important to define and explain them.

Within a species, variations in a DNA sequence can be found between individuals, giving way to genetic polymorphisms, which in turn generate what is called genetic diversity (Ellegren & Galtier, 2016). Genetic population structure arises because of deviations from random mating in a population. When a population is panmictic, allele frequencies are expected to be roughly the same between groups or individuals. However, if the groups reproduce in a non-randomly way, systematic differences in allele frequencies appear, subpopulations are formed, and a genetic structure ('genetic differentiation', 'genetic stratification') emerges. This structuring, also called stratification, can be the product of physical barriers to dispersal between groups of one species, gene flow brought by migrations, founder effects, population bottlenecks, amongst others (see Glossary for definitions of these concepts), which impede random mating (Cardon & Palmer, 2003; Waples & Gaggiotti, 2006; Ovenden *et al.*, 2013), allowing the genetic differentiation of groups within a species.

Genetic structure and diversity can be measured using genetic markers. Nowadays, the most prominent ones are simple sequence repeats or microsatellites and single-nucleotide polymorphisms (SNPs) (Tsykun *et al.*, 2017). Sample sizes often vary depending on the marker employed and the type of analysis. For example, SNPs give good results with small sample

sizes (6-8 is enough) and give accurate genetic estimates when a large number of SNPs are used (Nazareno *et al.*, 2017), while microsatellites require a larger sample size (20-30) (Pruett & Winker, 2008). Studies such as profile testing require few individuals (8-10), while stock delineation requires between 25-30 individuals per location (Foster *et al.*, 2021). Therefore, a careful design of the sampling must be created to obtain accurate results. Following the sampling process of the alleged subpopulations, genetic diversity is characterized and then tested to see whether it is distributed randomly with respect to the group boundaries or throughout the region of investigation. Where genetic structure is found, it is a strong indication of limits to dispersal, and this result is usually accepted as an accurate basis for delineating different stocks (Carvalho & Hauser, 1994; Ovenden *et al.*, 2013). The importance of stock delineation relies on the fact that different stocks may possess different characteristics when it comes to population dynamics and demography, which may render them less or more susceptible to overexploitation (Ying *et al.*, 2011).

Finally, it is important to mention that the outcome of genetic structure analyses can be used to make recommendations towards management schemes and may be implemented if these findings are demographically significant within the context of a particular management objective (Palsbøll *et al.*, 2007; Lowe & Allendorf 2010; Ovenden *et al.*, 2013).

1.3 The Spurdog (Squalus acanthias) and its Status in the Northeast Atlantic

1.3.1 Biological characteristics

The spurdog, also called spiny or piked dogfish, is a small demersal shark belonging to the Squalidae family. It has an antitropical worldwide distribution, ranging from Northern Norway and all the way to Morocco, including the Mediterranean and Black Seas, in the Northeast Atlantic (Compagno, 1984). It occurs throughout the water column along the continental shelf, and while it has been recorded to depths of 900 m, it is most common between 10-200 m (McEachran & Branstetter, 1986). The maximum total lengths reported for the Northeast Atlantic are approximately 83 cm and 128 cm for males and females respectively, with a maximum lifespan of around 40 years for the species (Vince, 1991). In terms of reproduction, the species is aplacentally viviparous, giving birth to live young which depend on yolk reserves during their embryonic development; females typically mature between 69-77 cm, while males mature around 55-64 cm (ICES WGEF, 2021). Uterine fecundity is said to increase with their

size, ranging between 1-19 pups normally, although there are records of 1-32 pups, while the gestation period is said to last nearly two years (22-24 months), and the size at birth averages 24 cm (Hisaw & Albert, 1947; Holden & Meadows, 1964; Gauld, 1979; Albert *et al.*, 2019; ICES WGEF, 2021). It is an opportunistic feeder with a wide range of pelagic prey: herring (*Clupea harengus*), sprat (*Sprattus sprattus*), small gadoids (family Gadidae), sandeel (*Ammodytes marinus*), mackerels (*Scomber scombrus*), crustaceans, squid and ctenophores (Ellis *et al.*, 1996). As of now, it is considered the spurdog represents one unique stock throughout its whole distribution in the Northeast Atlantic (ICES WGEF, 2021).

1.3.2 Spurdog fisheries and its status in the Northeast Atlantic

Spurdog has had a long history of exploitation in the North Sea and adjacent areas (Pawson et al., 2009), with it being once one of the most frequently caught sharks in the area. Major fishing nations included France, United Kingdom, and Norway. Historically, its landings peaked in the 1950s/1960s, from which the stock was reduced gradually until restrictive management was introduced in the mid-2000s, given that the biomass of the stock was estimated to be 20% of the virgin stock (Albert et al., 2019; ICES WGEF, 2021). Since then, no directed fishery has targeted the stock and a total allowable catch (TAC) of 0 is still in effect for all EU regulated areas (ICES WGEF, 2021), although in 2016 a small TAC of 270 t was introduced for Union and international waters of subareas 1, 5-8, 10, and 12 (ICES WGEF, 2021). Nationally, Norway allows a limited fishery for small coastal vessels, as well as bycatch, which should not exceed 15% of total landings on a half-calendar year basis. Additionally, live specimens are to be released, whereas dead ones must be landed, and the minimum landing size in this country is 70 cm (ICES WGEF, 2021). In Sweden, fishing for spurdog with nets and longlines is forbidden; trawl fisheries must have a minimum mesh size of 120 mm, and the species may only be taken as bycatch. Additionally, when using hand-held gear, only one spurdog can be retained in a lapse of 24 hours (ICES WGEF, 2021). Finally, many of the mixed fisheries in the North Sea, West of Scotland, and the Irish Sea, where catching of spurdog was abundant, are subject to effort restrictions through the cod long-term plan (ICES WGEF, 2021). According to the latest assessment by ICES, the stock has not been overfished since 2005 and it is on an increasing path, with current estimates putting the spurdog stock at 24% of the virgin stock (Albert et al., 2019; ICES WGEF, 2021).

1.4 Rationale of this Study

Despite its long history of exploitation in the area and its status as a vulnerable species (IUCN, 2019), there is limited information about the species in the Northeast Atlantic Ocean and Mediterranean Sea, particularly about its genetic population structure and diversity, which hinders management efforts (Albert *et al.*, 2019). With the slow increase of its population, it is projected that a directed fishery upon the spurdog might be reinstated once again in the areas. Therefore, it is important to identify (1) which genetic information is available for fisheries management purposes (Rodrigues-Domingues *et al.*, 2018), and (2) what is so far missing in order to resolve the stock structure and the level of genetic diversity of this species in the areas to advice future management schemes.

2 Objectives

2.1 General

Identify the knowledge gaps, in terms of genetic population structure and diversity, which could inform an improved fisheries management for the spurdog (*Squalus acanthias*) in the Northeast Atlantic Ocean and Mediterranean Sea, through a systematic review, to provide a baseline in which future studies could focus to achieve a sustainable harvest of this species.

2.2 Specific

- Identify the available information regarding the spurdog and its stock in the Northeast Atlantic Ocean and Mediterranean Sea, through a systematic review.
- Identify the available information concerning the spurdog's and similar species' genetic population structure and diversity in the Northeast Atlantic Ocean and Mediterranean Sea, through a systematic review.
- Based on the information obtained from the review, analyze published sequences from the most promising genetic marker(s) of the spurdog and build a phylogenetic tree to inform about current genetic structure of the species.
- Determine which additional information regarding the spurdog's population genetics is needed to inform fisheries management of the species in the areas.

3 Method

3.1 Systematic Review

A systematic review concerning the information available for the spurdog and its stock in the Northeast Atlantic Ocean and Mediterranean Sea was performed. This review consisted of peerreviewed journal articles, official research reports from governmental and non-governmental agencies, and a few doctoral theses, dating up to April 2022 (Parton et al., 2019). Google Scholar was the primary search engine used to perform this review. The search strings used for the review were as follow: 1a. ("squalus acanthias") AND ("Northeast Atlantic" OR "North East Atlantic" OR "North-East Atlantic"); 2a. ("spurdog") AND ("Northeast Atlantic" OR "North East Atlantic" OR "North-East Atlantic"); 3a. ("piked dogfish") AND ("Northeast Atlantic" OR "North East Atlantic" OR "North-East Atlantic"); 4a. ("squalus acanthias") AND ("Mediterranean Sea"); 5a. ("spurdog") AND ("Mediterranean Sea"); 6a. ("piked dogfish") AND ("Mediterranean Sea"). After the search, an initial screening of the title, abstract, and key words was done to exclude non-relevant items based on whether the topic researched matched this study's goals or not, if it was mainly focused on the species of interest, and whether it pertained the area of study. Afterwards, the remaining items were read in completion, and a second exclusion was performed (eligibility step) for those that were not relevant for this study. Finally, data from the remaining items was extracted and considered in the synthesis, including citation information, research topic, type of data, location of the study, and main conclusions (Dudgeon, 2012).

A second systematic review concerning the information available for the genetic population structure and diversity of the spurdog and other members of the Squalidae family in the Northeast Atlantic Ocean and Mediterranean Sea was performed. The search engine, process, and exclusion criteria used were the same as for the first review, with the search strings for this case being as follow: 1b. ("squalus acanthias") AND ("genetic structure"); 2b. ("spurdog") AND ("genetic structure"); 3b. ("piked dogfish") AND ("genetic diversity"); 6b. ("squalus acanthias") AND ("genetic diversity"); 5b. ("spurdog") AND ("genetic diversity"); 6b. ("piked dogfish") AND ("genetic diversity"); 6b. ("piked dogfish") AND ("genetic diversity"); 6b. ("squalus acanthias") AND ("genetic diversity"); 7b. ("squalidae") AND ("genetic structure"); 8b. ("squalidae") AND ("genetic diversity"); 9b. ("squaloid") AND ("genetic structure"); 10b. ("squaloid") AND ("genetic diversity"). Data from the selected items was extracted, including

citation information, sample location, sample size, sequenced marker(s), genetic structure found, diversity estimators, and main conclusions (Dudgeon, 2012).

The process for both systematic reviews is summarized in figures 2 and 3.

3.2 Phylogenetic Analyses

Based on the second systematic review, the most promising genetic marker was selected, given the number of sequences available, with it being the mtDNA NADH2 gene. This gene codes for the protein which enables the activity of NADH dehydrogenase, involved in mitochondrial electron transport and its respiratory chain (Beckert et al., 2001). It has been widely used in sharks for population genetics, phylogenetic analyses, and phylogeography studies (Gračan et al., 2020), given its high conservation, slow sequence evolution, maternal inheritance, high mutation rate, and ability to provide fine resolution information about species identification and phylogenetic relationships within populations of the same species (Beckert et al., 2001). Sequences for every species belonging to the Squalus genus were downloaded from Genbank and then imported to MEGA v.7 (Hall, 2013). Once there, they were aligned with the MUSCLE algorithm and the correct amino acidic translation was verified to avoid the presence of incomplete amino acids (Song et al., 2008; Ferrari et al., 2021). Before constructing the phylogenetic tree, a test was run to find the best DNA/protein models, due to MEGA offering different methods for estimating phylogenetic tress such as Neighbor Joining, UPGMA Maximum Parsimony, Bayesian Inference, Maximum Likelihood, amongst others (Hall, 2013). With this done, a phylogenetic tree was constructed to explore taxonomical relationships amongst every species in the genus (Hall, 2013).

Next, as a pre-requisite for the construction of the *S. acanthias* tree, a second analysis was performed using sequences from this species (Appendix Table I states the reference from which the sequences were obtained), with *Squalus blainville*, *Squalus cubensis*, *Squalus mitsukurii*, and *Squalus clarkae* as outgroups. For this one, sequences were aligned with MUSCLE and ran with the same settings as the previous tree. This pre-requisite was done to make sure there was a clean dataset of only *S. acanthias* sequences, without inconsistencies or the formation of multispecies clades. Once it was confirmed the sequences belonging to the outgroups formed a separate cluster from the *S. acanthias* sequences, a third and final phylogenetic tree was constructed for the *S. acanthias* sequences, applying the same method and settings as the

previous trees. For this one, sequences' names were modified to show the location where the samples were collected.

4 Results

4.1 Systematic Review

4.1.1 The spurdog and its stock in the Northeast Atlantic Ocean and the Mediterranean Sea

The systematic review concerning the spurdog and its stock in the Northeast Atlantic Ocean and Mediterranean Sea showed the following number of peer-reviewed journal articles, governmental and non-governmental reports, and doctoral theses available for each search string (Table I).

Search string	Number of hits obtained					
1a. ("squalus acanthias") AND ("Northeast	n=1670					
Atlantic" OR "North East Atlantic" OR "North-						
East Atlantic")						
2a. ("spurdog") AND ("Northeast Atlantic" OR	n=770					
"North East Atlantic" OR "North-East Atlantic")						
3a. ("piked dogfish") AND ("Northeast	n=1240					
Atlantic" OR "North East Atlantic" OR "North-						
East Atlantic")						
4a. ("squalus acanthias") AND ("Mediterranean Sea")	n=1910					
5a. ("spurdog") AND ("Mediterranean Sea")	n=591					
6a. ("piked dogfish") AND ("Mediterranean	n=163					
Sea")						
TOTAL: n=6344						

Table I. Search strings employed for the systematic review concerning the spurdog in the areas of study and number of hits obtained

Out of the 1670 documents available for string 1a, 1638 were excluded after the initial screening. The most common reasons for exclusion were the article not being related to the species or the study not being carried out in the areas of interest. For string 2a, 768 documents were excluded, either because they didn't meet the selection criteria or because they were repeated items from the previous search string. All the documents from search string 3a were excluded due to the previous reasons. 1907 documents were excluded from search string 4a, while all from search strings 5a and 6a did not pass the initial screening, mostly due to repetition. In total, 38 peer-reviewed journal articles, governmental and non-governmental reports, and doctoral theses went onto the eligibility process, in which the full-text was read. In the end, all 38 documents that went through the eligibility process were included in the synthesis (Figure 2).

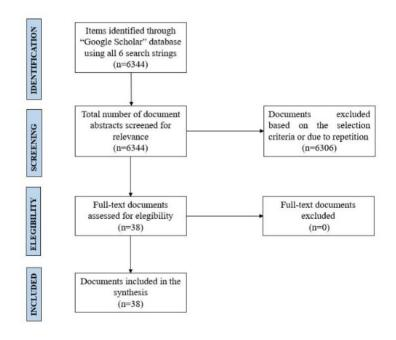


Figure 2. Conceptual map showing the process of the systematic review concerning the spurdog and its stock in the Northeast Atlantic Ocean and the Mediterranean Sea.

In general, half of the literature included was at least a decade old. The literature included in this synthesis dwelled on the fisheries (7), reproductive biology (6), trophic ecology (5), movements (4), distribution (2), conservation (2), contaminants (2), demography (1), taxonomy (1), habitat preference (1), and ethology (1) of the species, or included multiple topics focused on the species at once (6). Out of the 38 documents, 29 referred to the Northeast Atlantic area,

with most studies being done in either the United Kingdom or Norway, while 9 of them referred to the Mediterranean Sea, with the majority corresponding to the Adriatic Sea area. Although not found with the search strings used for the review, the latest report from the ICES "Working Group on Elasmobranch Fishes (WGEF)" (ICES WGEF, 2021) was included, serving as a compendium of most of the information available for the spurdog in the Northeast Atlantic Ocean. Finally, most of the data used for these studies was collected directly from commercial fisheries or fisheries surveys (Table II).

Table II. Synthesis of documents included after the systematic review of the spurdog (S. acanthias) and its stock in the Northeast Atlantic Ocean and Mediterranean Sea.

Literature was ordered according to the year in which it was published.

Citation Information	Research Topic	Type of Data	Location	Main Conclusions
Templeman, W. 1976. Transatlantic Migrations of Spiny Dogfish (Squalus acanthias). Journal of the Fisheries Board of Canada, 33(11):2605-2609	Movements	Tagging	Northwest Atlantic, Northeast Atlantic	First record of transatlantic migration of spurdog, corresponding to a specimen tagged and released in St. Pierre Bank, Canada, and recaptured 11 years later in the Shetland Isles- northern North Sea area. Conclusions point towards low levels of transatlantic migrations but probably not highly unusual.
Gauld, J.A. & MacDonals, W.S. 1982. The Results of Tagging Experiments on Spurdogs <i>Squalus</i> <i>acanthias L.</i> around Scotland. <i>ICES</i> <i>CM Doc, H:51</i>	Movements	Tagging	Scotland	This tagging study showed spurdogs have a tendency to disperse widely throughout the area, although they did detect an annual trend in movement from the north of Scotland into the North Sea during the summer with a corresponding movement out of the North Sea during the winter. Additionally, they found some evidence for mixing between the

				Northeast Atlantic and Northwest Atlantic
				stocks.
Vince, M.R. 1991. Stock identity in spurdog (<i>Squalus acanthias</i> L.) around the British Isles. <i>Fisheries</i> <i>Research</i> , 12(4):341-354	Movements	Tagging	United Kingdom	This tagging project, together with the CRM model, suggests juvenile and maturing spurdog move throughout the whole range of the Northeast Atlantic, indicating the stock should be treated as one management unit in the area.
Ellis, J.R., Pawson, M.G. &	Trophic ecology	Fisheries-dependent	Northeast Atlantic	Particularly for spurdog, it was found its diet is
Shackley, S.E. 1996. The				highly piscivorous (80.8%), supplemented with
Comparative Feeding Ecology of				crustaceans (12%), ctenophores (3.5%), and
Six Species of Shark and Four				mollusks (2.8%). Size differences in diet were
Species of Ray (Elasmobranchii) In				observed, with smaller specimens (below 60 cm
The Northeast Atlantic. Journal of				TL) consuming more crustaceans than teleosts,
the Marine Biological Association				while larger specimens consumed primarily
of the United Kingdom, 76(1):89-				teleosts and very few crustaceans.
106				
Jones, T.S. & Ugland, K.J. 2001.	Reproductive	Fisheries-dependent	Oslofjord, Norway	Growth, age, length at maturity, fecundity,
Reproduction of female spiny	biology			reproductive cycle, and embryonic growth were
dogfish Squalus acanthias, in the				determined for the species in the Oslofjord, with

Oslofjord. Fisheries Bulletin,				a historical account given both samplings were
99:685-690				carried out within a one-decade span.
Piñeiro, C.G., Casas, M. & Bañón,	Fisheries	Fisheries-dependent	Northeast Atlantic	This work reviews the status of deep-water
R. 2001. The deep-water fisheries				fisheries exploited by the Spanish fleet in the
exploited by Spanish fleets in the				Northeast Atlantic. It includes fishing areas,
Northeast Atlantic: a review of the				fishing technologies, target species, and
current status. Fisheries Research,				landings. For spurdog, the Spanish fleet landed
51(2-3):311-320				around 170 thousand tons between 1996-1997.
Henderson, A.C., Flannery, K. &	Reproductive	Fisheries-dependent	West coast of	Specimens ranged in age from 4 to 30 years,
Dunne, J. 2002. Growth and	biology		Ireland	with asymptotic lengths of 79 cm TL and 112
Reproduction in Spiny Dogfish				cm TL estimated for males and females,
Squalus acanthias L.				respectively. Lower age range reported in this
(Elasmobranchii: Squalidae), from				study was attributed to fishing pressure. Length
the West Coast of Ireland. Sarsia,				at maturity was estimated at 57.5 cm TL in
87(5):350-361				males and 78.2 cm TL for females, with
				fecundity being positively correlated to female
				size. Parturition occurred mainly from August to
				January. Minimum fecundity was 4 while
				maximum was 16 embryos. Sex ratio was 1:1.
				Result show neither growth rate, size at

				maturity, nor fecundity have changed significantly due to fishing pressure.
Henderson, A.C., Dunne, J. & Flannery, K. 2002. Stomach contens of spiny dogfish <i>Squalus</i> <i>acanthias</i> L. off the West Coast of Ireland. <i>The Irish Naturalists</i> ´ <i>Journal</i> , 27(3):101-105	Trophic ecology	Fisheries-dependent	West coast of Ireland	Fish formed the main diet of the spurdog, with a total of 8 species recorded in the stomach contents. Main preys included mackerel and common dab (<i>Limanda limanda</i>). Cephalopods (<i>Octopus vulgaris</i> and <i>Eledone cirrhosa</i>) were the only other prey recorded. Results indicate the spurdog feeds throughout the water column, as well as the bottom, and in different type of substrates.
Fowler, S., Raymakers, C. & Grimm, U. 2004. <i>Trade in and</i> <i>Conservation of two Shark Species,</i> <i>Porbeagle (Lamna nasus) and</i> <i>Spiny Dogfish (Squalus acanthias).</i> BfN-Skripten 118, Germany. 59pp	Biology, ecology, reproductive biology, stock assessment, fisheries management	Multiple, including fisheries-dependent and independent, literature available, economic and political traits	Northeast Atlantic, Northwest Atlantic, Northeast Pacific	Compendium of biological and ecological traits of spurdog, together with stock assessments, trade, and management.
Chatzispyrou, A. & Megalofonou, P. 2005. Sexual maturity, fecundity and embryonic development of the	Reproductive biology	Fisheries-dependent	Eastern Mediterranean Sea	Minimum size of mature females was 51.5 cm TL and 47 cm TL for males, corresponding to smaller sizes of sexual maturity if compared to

spiny dogfish, Squalus acanthias, in				other studies. Uterine fecundity ranged from 1-6
the eastern Mediterranean Sea.				embryos and the size of pups varied between 7-
Journal of the Marine Biological				22 cm TL. Conclusions indicate smaller sizes at
Association of the United Kingdom,				maturity for both sexes, as well as lower
85(5):1155-1161				fecundity that female fish in other areas.
Domi, N., Bouquegneau, J.M. &	Trophic ecology	Stable isotopes	Celtic Sea	The low values from stable isotopes of nitrogen
Das, K. 2005. Feeding ecology of				and carbon in spurdog may be a reflection of its
five commercial shark species of				migratory behavior or preference towards preys
the Celtic Sea through stable				from lower trophic levels, in comparison with
isotope and trace metal analysis.				other sharks. Additionally, levels of cadmium
Marine Environmental Research,				and mercury were shown to be diet-related,
60(5):551-569				whereas zinc, iron, and copper were more linked
				with the species metabolism.
Hammond, T.R. & Ellis, J.R. 2005.	Fisheries	Fisheries-dependent	Northeast Atlantic	The authors of this study used demographic
Bayesian Assessment of Northeast				techniques to convert prior distributions for age-
Atlantic Spurdog Using a Stock				specific fecundity and natural mortality rate to
Production Model, with Prior for				prior distributions for the intrinsic rate of
Intrinsic Population Growth Rate				population growth. The priors for this rate were
Set by Demographic Methods. J.				used in a Bayesian, Schaefer-model assessment,
Northw. Atl. Fish. Sci., 35:299-308				fitted to bottom trawl survey CPUE data; main

				results suggested spurdog stock in the area is depleted to approximately 5% of virgin biomass.
Campana, S.E., Jones, C., McFarlane, G.A. & Myklevoll, S. 2006. Bomb dating and age validation using the spines of spiny dogfish (<i>Squalus acanthias</i>). <i>Environmental Biology of Fish</i> , 77:327-336	Demography	Fisheries-dependent	Northeast Atlantic, Northwest Atlantic, Northeast Pacific	Represents the first study to apply bomb radiocarbon as an age validation method using spine enamel from spurdogs. They confirmed the validity of spine enamel growth bands as an accurate age indicator, with individuals from the species reaching an age of at least 45 years. Additionally, hypothesis suggesting Pacific spurdog lives longer and grows more slowly in comparison to Atlantic spurdog was confirmed.
Kousteni, V., Megalofonou, P., Dassenakis, M. & Stathopolou, E. 2006. Total mercury concentrations in edible tissues of two elasmobranch species from Crete (eastern Mediterranean Sea). <i>Cybium</i> , 30(4):119-123	Contaminants	Fisheries-dependent	Crete (eastern Mediterranean Sea)	Highest concentrations of mercury were found in the muscle tissue of spurdog (5.79 mg/kg). Additionally, 81% of the muscle samples of spurdog presented concentrations of total mercury above the maximum permitted by law.

Ellis, J.R. & Keable, J. 2008.	Reproductive	Fisheries-dependent	Irish Sea	Largest fecundity reported to date for the
Fecundity of Northeast Atlantic	biology			species (up to 21 pups). Results reenforce the
spurdog (Squalus acanthias). ICES				idea of fecundity increasing with maternal size.
Journal of Marine Science, 65:979-				This highlights the importance of big females
981				for the recovery of the stock.
Williams, T., Helle, K. & Aschan,	Distribution	Fisheries-dependent	Norway	Spurdog was most abundant in the southern
M. 2008. The distribution of				coast of Norway. Neither its distribution nor its
chondrychthyans along the northern				abundance seemed to change significantly
coast of Norway. ICES Journal of				during the period comprising 1992-2005.
Marine Science, 65:1161-1174				
Serena, F., Papaconstantinou, C.,	Distribution,	Fisheries survey	Mediterranean Sea	Spurdog was one of the most abundant
Relini, G., De Sola, L.G. &	fisheries			elasmobranchs in the survey, accounting for
Bertrand, J.A. 2009. Distribution				6700 tons. Mean density of spurdog was
and Abundance of Spiny Dogfish in				significantly different between the
the Mediterranean Sea Based on the				Mediterranean eastern basin and the western
Mediterranean International Trawl				basin, with the last one having lower values.
Survey Program. Biology and				Abundance indexes suggest a major presence of
Management of Dogfish				this species in coastal areas, primarily in shallow
Sharks:139-149				waters of the Adriatic Sea.

Capapé, C. & Reynaud, C. 2011.	Reproductive	Fisheries survey	Northern	Male and female sexually matured between
Maturity, reproductive cycle and	biology		Mediterranean Sea	63.5-70 cm TL and 86-88 cm TL, respectively.
fecundity of the spiny dogfish				Near-term embryos ranged from 24.5 cm to 27.1
Squalus acanthias				cm TL. Uterine fecundity varied between 4-12,
(Chondrychthyes: Squalidae) off				with fecundity being positively correlated with
the Languedocian coast (southern				female size. While parturition and mating
France, northern Mediterranean).				periods were not possible to determine, results
Journal of the Marine Biological				support the hypothesis of the reproductive cycle
Association of the United Kingdom,				lasting between 18-24 months.
91(8):1627-1635				
De Oliveira, J.A.A., Ellis, J.R. &	Fisheries	Fisheries-dependent	Scotland and North	The resulting model estimated 2010 stock levels
Dobby, H. 2013. Incorporating			Sea	to be 23% and 19% the size of the ones in 1955
density dependence in pup				and 1905, respectively. This indicates the stock
production in a stock assessment of				is depleted in the area but not as much as
NE Atlantic spurdgog Squalus				previously though, supporting the IUCN listing
acanthias. ICES Journal of Marine				of endangered and not critically endangered.
Science, 70(7):1341-1353				Additionally, the model showed a total
				allowable catch (TAC) of 1422 tons/year to
				allow future population growth.

Gračan, R., Lazar, B., Posavec, I.,	Reproductive	Fisheries survey	Adriatic Sea	Length at maturity was attained at 50.4 cm TL
Gregorović & Lacković, G. 2013.	biology			and 72.5 cm TL for males and females,
Maturation, fecundity and				respectively. Uterine fecundity ranged from 6 to
reproductive cycle of spiny dogfish,				18 embryos; full-term embryos size ranged
Squalus acanthias, in the Adriatic				between 20-21.5 cm TL. Mating in the Adriatic
Sea. Marine Biology Research,				occurs in June, November, and December, while
9(2):198-207				ovulation and parturition occur during the
				summer. Spurdog in the Adriatic seems to attain
				sexual maturity at smaller sizes compared to
				other areas, as well as higher fecundity values.
McCully, S.R., Scott, F., Ellis, J.R. & Pilling, G.M. 2013. Productivity and susceptibility analysis: Application and suitability for data poor assessment of elasmobranchs in Northern European seas. <i>Collect.</i> <i>Vol. Sci. Pap. ICCAT</i> , 69(4):1679- 1698	Conservation	Available literature	Northern Europe	A productivity and sensitivity analysis based on biological sensitivity and fisheries susceptibility was performed for data poor shark in Northern Europe. Spurdog was the most sensitive shark in the demersal ecosystem for both bottom trawls and set net fisheries.
Dell'Apa, A., Bangley, C.W. &	Fisheries	Available literature	Northwestern	Integrates the biology, life history, and ecology
Rulifson, R.A. 2015. Who let the	management, socio-		Atlantic and	of the species with information concerning

dogfish out? A review of	economic traits of		European waters,	commercial trade, socio-economic, and political
management and socio-economic	fishery		including Northeast	aspects of the fishery.
aspects of spiny dogfish fisheries.			Atlantic	
Reviews in Fish Biology, 25:273-				
295				
Gračan, R., Heppell, S.A.,	Demography,	Fisheries survey	Adriatic Sea	A Gompertz growth model estimated k values
Lacković, G. & Lazar, B. 2015.	reproductive biology			for males and females on 0.09 and 0.04 year ⁻¹ ,
Age and growth dynamics of spiny				respectively. Size at birth ranged from 22.9 cm
dogfish, Squalus acanthias, in the				TL to 24.1 cm TL, with a theoretical asymptotic
Adriatic Sea (Eastern				length of 103.3 cm TL for males and 173.3 cm
Mediterranean Sea). Marine and				TL for females. Maturity age was estimated at
Freshwater Research, 67(3):357-				10.5 years for males and 20.1 years for females,
367				while maximum age was calculated at 23 years
				for males and 36 years for females. Finally,
				natural mortality was estimated as 0.12 for
				males and 0.07 for females. These demographic
				parameters are useful for accurate stock
				assessments of the stock in the Adriatic Sea.
Thorburn, J., Neat, F., Bailey,	Movements	Acoustic and	Loch Etive,	Females overwintered in the loch, restricted
D.M., Noble, L.R. & Jones, C.S.		satellite telemetry	Scotland	their movements to the upper basin, and

2015. Winter residency and site				remained in the area for the rest of the year.
association in the Critically				Some of the movements may be related to
Endangered spurdog Squalus				breeding or parturition, highlighting the
acanthias. Marine Ecology				importance of protecting this area for the
Progress Series, 526:113-124				conservation of different age and classes of the
				species.
Quaeck, K. 2017. Stable isotope	Spatial and trophic	Stable isotopes	Northeast Atlantic	This study explores the suitability of fish lenses
analysis of fish eye lenses:	ecology			to recover ontogenetic chemical information,
reconstruction of onthogenetic				reflecting foraging patterns and behavior. Main
trends in spatial and trophic ecology				results suggest that the southern and central
of elamosbranchs and deep-water				North Sea represent important foraging areas for
teleosts. University of Southampton,				maturing spurdogs, while the northern North
Doctoral Thesis, 209pp				Sea is more important during gestation, pupping,
				and early life history.
Albert, O.T., Junge, C. & Myrlund,	Reproductive	Fisheries survey	Norway	Results show spurdogs utilize Norwegian waters
M.K. 2019. Young mums are	biology,			year-round and for their whole life cycle. Size
rebuilding the spurdog stock	demography,			and sex segregation was identified, but in
(Squalus acanthias) in Norwegian	selectivity,			general, proportion of males and females was
waters. ICES Journal of Marine	distribution			similar. Population trends and reproductive
Science, 76(7):2193-2204				potential of the species in Norwegian waters

				were determined, indicating the stock increase in the area is mostly dependent on sexually mature young females.
Bargione, G., Donato, F., La Mesa, M., Mazzoldi, C., Riginella, E., Vasopollo, C., Virgili, M. & Lucchetti, A. 2019. Life-history traits of the spiny dogfish <i>Squalus</i> <i>acanthias</i> in the Adriatic Sea. <i>Scientific Reports</i> , 9:14317	Demography, reproductive biology	Fisheries survey	Adriatic Sea	Growth parameters were estimated for both males and females in the sampled area, as well as size at sexual maturity and fecundity. Parturition season was correspondent with the summer, which also coincides with peak catches, highlighting the importance of enforcing management policies to allow the stock to recover in the area.
Hobbs, C.A.D., Potts, R.W.A., Bjerregaard-Walsh, M., Usher, J. & Griffiths, A.M. 2019. Using DNA Barcoding to Investigate Patterns of Species Utilisation in UK Shark Products Reveals Threatened Species on Sale. <i>Scientific Reports</i> , 9:1028	Taxonomy	Fisheries-dependent	United Kingdom	DNA barcoding was used to investigate presence of shark products in fishmonger and fish and chip takeways in England. The majority of the samples taken identified the products to be spurdog. The results underline issues surrounding the use of confusing or cryptic terms to label many species, denying the customer their consumer choice.

Silva, J.F. & Ellis, J.R. 2019.	Fisheries	Fisheries-dependent	United Kingdom	A survey in the North Sea and Celtic Sea
Bycatch and discarding patterns of				ecoregion showed size-related discarding for
dogfish and sharks taken in English				spurdog, where smaller individuals (<60 cm LT)
and Welsh commercial fisheries.				were usually discarded. Additionally, temporal
Journal of Fish Biology, 94(6):966-				changes in retention patterns were observed,
980				with increased regulatory discarding as
				management measures became restrictive.
O'Hea, B., Davie, S., Johnston, G.	Distribution	Fisheries survey	Ireland	Results show spurdog is distributed until 500 m
& O'Dowd, L. 2020. Assemblages				of depth in the area surveyed, making it
of deepwater shark species along				vulnerable to bottom and demersal trawling as
the north east Atlantic continental				fisheries at that depth with said technology are
slope. Deep Sea Research Part I:				allowed. Additionally, spurdog would most
Oceanographic Research Papers,				likely not enter inside the category of deep-sea
157:103207				sharks.
Parton, K.J., Godley, B.J., Santillo,	Contaminants	Fisheries survey	Northeast Atlantic	Ingestion of microplastics and anthropogenic
D., Tausif, M., Omeyer, L.C.M. &				fibers was evidenced for four demersal shark
Galloway, T.S. 2020. Investigating				species, amongst them the spurdog. At least
the presence of microplastics in				67% of samples contained at least one
demersal sharks of the North-East				contaminant, with number of particle burden
				increasing with body size but not with sex or

Atlantic. <i>Scientific Reports</i> , 10:12204				species. Most of the contaminants were identified as synthetic cellulose, polypropylene, polyacrylamides and polyester. Whether these contaminants have an effect on the species is unknown.
Rindorf, A., Gislason, H., Burns, F., Ellis, J.R. & Reid, D. 2020. Are fish sensitive to trawling recovering in the Northeast Atlantic? <i>Journal of</i> <i>Applied Ecology</i> , 57(10):1936-1947	Conservation	Available literature	Northeast Atlantic	Using life-history parameters and knowledge of fish shape and habitat, the sensitivity of spurdog (amongst other 269 species) to demersal trawling was estimated and it was compared to the recent IUCN cataegorization. Spurdog was found to be sensitive to trawling, although stock levels appear to be an increasing path. Sensitivity analysis agrees with current IUCN listing.
Gül, G. & Demirel, N. 2021. Evaluation of the comprehensive feeding strategy and trophic role of overexploited mesopredator species in the Sea of Marmara (northeastern	Trophic ecology	Stable isotopes	Sea of Marmara	Spurdog occupies a high trophic level in the Sea of Marmara, mainly feeding on teleosts. Results demonstrated an isotopic niche overlap between spurdog and <i>Scyliorhinus canicula</i> , indicating both species exploit similar food resources.

Mediterranean). Estuarine, Coastal				
and Shelf Science, 259:107448				
ICES WGEF. 2021. Spurdog in the	Biology, ecology,	Multiple, including	Northeast Atlantic	Report integrates all information available for
Northeast Atlantic. ICES Scientific	reproductive	fisheries-dependent		the spurdog stock in the Northeast Atlantic,
Reports 3:59:31-105.	biology, stock	and independent,		including stock distribution, data about the
	assessment, fisheries	literature available,		fishery, catch data, life-history, stock
	management	economic and		assessment, conservation efforts, management
		political traits		policies and advice, amongst others.
		T ' 1 '		
Jac, R., Höffle, H., Albretsen, J.,	Habitat preference	Fisheries survey	North Sea,	Results show the spurdog prefers warmer (7-
Jakobsdóttir, K., Staby, A., Søvik,			Norwegian Sea	9°C), shallower waters with a salinity of 34.54,
G. & Junge, C. 2021. Of three				which is why it is only present in lower latitudes
sharks and one chimaera: varied				in the Norwegian Sea and is more widespread in
habitat preferences across a				the North Sea. In the region of study, the eastern
latitudinal range revealed by coastal				part of the Skagerrak, the north of Scotland, and
and offshore surveys. Journal of				the area between Scotland and Norway
Fish Biology, 100(3):660-674				presented the highest densities.
Mérillet, L., Pavoine, S., Kopp, D.,	Fisheries	Available literature	Northeast Atlantic	While not solely focused on spurdog, this study
Robert, M. & Mouchet, M. 2021.				found a negative relationship between the
Biomass of slow life history species				biomass of spurdog and bottom trawling
increases as local bottom trawl				

effort decreases in the Celtic Sea.				pressure, as well as an increase in their total
Journal of Environmental				biomass in the Celtic Sea with less trawling.
Management, 290:112634				
Börjesson, P., Norén, K. &	Fisheries	Fisheries-dependent	Norway and	Spurdog is one of the most common
Valentinsson, D. 2022. Occurrence			Sweden	elasmobranch species in the Greater North Sea
of sharks, rays and rabbit fish in the				area. Additionally, it showed a seasonal trend,
Greater North Sea – and catches in				being more common along the Norwegian coast
Swedish fisheries. Department of				and in offshore parts of the Skagerrak during the
Aquatic Resources, Sveriges				first quarter of the year, and then closer to the
lantbruksuniversitet, Aqua				Swedish coast in the third and fourth quarter.
reports:14				Historical information suggests bycatch of
				spurdog in gillnet fisheries was extensive;
				however, as landings were prohibited in 2010,
				there is no information about bycatch nowadays.
				Most of spurdog is discarded by Swedish
				fisheries (>90%).
Ovegård, M., Högvall, J., Ovegård,	Ethology	Stereo-BRUVS	Kattegat, Sweden	First record of a previously undocumented
M., Wikström, A. & Wennhage, H.		(baited remote		association between the spurdog and the
2022. Previously undocumented		underwater stereo-		Atlantic horse mackerel. The relationship
relationship between spiny dogfish				between these two species is not specified, but

Squalus acanthias and juvenile	video systems)	the study shows the potential of using BRUVS
Atlantic horse mackerel Trachurus	footage	and non-invasive methods to increase the
trachurus revealed by stereo-		ecological knowledge of marine species.
BRUV. Environmental Biology of		
Fishes, 105:453-458		

4.1.2 Genetic population structure and diversity of the spurdog and related species in the Northeast Atlantic Ocean and the Mediterranean Sea

The systematic review concerning the genetic population structure and diversity of the spurdog and other squaloids in the Northeast Atlantic Ocean and Mediterranean Sea showed the following number of peer-reviewed journal articles, governmental and non-governmental reports, and doctoral theses available for each search string (Table III).

Table III. Search strings employed for the systematic review concerning the spurdog's and other squaloids' genetic structure and diversity in the areas of study and number of hits obtained

Search strings	Number of hits
1b. ("squalus acanthias") AND ("genetic structure	n=432
2b. ("spurdog") AND ("genetic structure")	n=148
3b. ("piked dogfish") AND ("genetic structure")	n=20
4b. ("squalus acanthias") AND ("genetic diversity")	n=634
5b. ("spurdog") AND ("genetic diversity")	n=209
6b. ("piked dogfish") AND ("genetic diversity")	n=35
7b. ("squalidae") AND ("genetic structure")	n=134
8b. ("squalidae") AND ("genetic diversity")	n=202
9b. ("squaloid") AND ("genetic structure")	n=81
10b. ("squaloid") AND ("genetic diversity")	n=68
TOTAL	: n=1570

Out of the 432 documents available for string 1b, 428 were excluded after the initial screening. The most common reasons for exclusion were the document not concerning the species of interest or the study not dwelling on genetic population structure and diversity. For search string 7b, 133 documents were excluded for the same reasons or due to repetition. Search strings 2b, 3b, 4b, 5b, 6b, 8b, 9b, and 10b, had all the documents excluded at the screening process. In this case, out of all the hits obtained, only 5 peer-reviewed journal articles went onto the eligibility process (3 of them focused on the spurdog and 2 of them on other squaloids), with all of them being included in the synthesis (Figure 3).

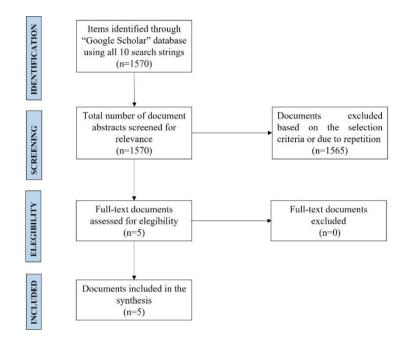


Figure 3. Conceptual map showing the process of the systematic review concerning the genetic population structure and diversity of the spurdog and other squaloids in the Northeast Atlantic Ocean and the Mediterranean Sea.

As metioned before, only three peer-reviewed journal articles were found when doing the systematic review for the genetic population structure and diversity of the spurdog (Table IV), with two corresponding to the Northeast Atlantic Ocean (Veríssimo *et al.*, 2010; Thorburn *et al.*, 2018) and one to the Adriatic Sea (Gračan *et al.*, 2020). Both Veríssimo *et al.* (2010) and Thorburn *et al.* (2018) sequenced the same nuclear microsatellite loci, with the exception of one (Saca4234), which was only included by the first. In the case of Gračan *et al.* (2020), they sequenced the same microsatellite loci as Veríssimo *et al.* (2010), plus 5 more (DFV296, DFU273, DFH429, DFH434, Saca7551). All three of these studies used mitochondrial (mt)DNA sequences as well, although Veríssimo *et al.* (2010) and Gračan *et al.* (2020) used the NADH2 gene as marker, while Thorburn used the control region. Neither Veríssimo *et al.* (2010) nor Thorburn *et al.* (2018) found a genetic population structure amongst the sampled collections in the Northeast Atlantic Ocean, supporting the idea of one single stock in the area.

However, Gračan *et al.* (2020) found fine population structuring for the samples collected in the Adriatic Sea, and when compared to sequences from the Northeast Atlantic, it resulted in no genetic connection between them (therefore, different subpopulations). In terms of genetic diversity, the three studies found high levels of genetic diversity within the sampled populations. Veríssimo *et al.* (2010) concluded this diversity was homogeneously distributed between the samples from the South and North Atlantic, with very few distinct haplotypes not shared by these two locations. This indicates there was once gene flow between the North and South Atlantic populations, with the recent appearance of a restriction to trans-equatorial migrations given the distinct haplotypes not shared by these two. Thorburn *et al.* (2018) concluded the high genetic diversity present in the sampled specimens in the United Kingdom was homogeneously distributed between locations, with low genetic differentiation, possibly due to the formation of aggregations leading to gene flow. Gračan *et al.* (2020) concluded there was high genetic diversity within the samples collected in the Adriatic Sea. Haplotypes were distinct from the ones shared by Northeast Atlantic subpopulations, supporting the claim that the Adriatic Sea subpopulation should be treated as a different stock (Table IV).

When it came to finding literature concerning genetic population structure and diversity of similar species in the area, only one study was found for a species of the same genus (Squalus blainville; Kousteni et al., 2016), and one for a species of the same order (Squaliformes, Centroscymnus coelolepis; Veríssimo et al., 2011). Both studies sequenced nuclear microsatellite loci and mtDNA as well. Veríssimo et al. (2011) included 4 microsatellite loci that were not used by any of the other 4 studies (Ccoe25, Ccoe55, Ccoe61, Ccoe75), while all the microsatellite loci included by Kousteni et al. (2016) were used in either Veríssimo et al (2010, 2011), Thorburn et al. (2018) or Gračan et al. (2020). Both studies employed sequences from mtDNA as well, with Veríssimo et al. (2011) using the control region as marker, while Kousteni et al. (2016) used the cytochrome oxidase 1 marker. Results for both studies did not find a significant genetic structure in either of the species, concluding both C. coelolepis and S. blainville should be treated as one single stock throughout their distribution in the Eastern Atlantic Ocean (Veríssimo et al., 2011) and the Mediterranean Sea (Kousteni et al., 2016), respectively. Finally, both studies found high genetic diversity for each one of the species, although it was homogenously distributed within the samples, and therefore, no genetic divergence was detected (Veríssimo et al., 2011; Kousteni et al., 2016) (Table IV).

Table IV. Synthesis of documents included after the systematic review of the genetic population structure and diversity of the spurdog (*S. acanthias*) and other related species in the area of interest.

The literature was ordered according to the year in which it was published, with articles referring to the spurdog shown first, and lastly the articles referring to other species.

Citation Information	Sample Location	Sample	Sequenced	Structure Found	Diversity	Main Conclusions
		Size	Marker(s)		Estimators	
Veríssimo, A., McDowell, J.R. & Graves, J.E. 2010. Global population structure of the spiny dogfish <i>Squalus</i> <i>acanthias</i> , a temperate shark with an antitropical distribution. <i>Molecular Ecology</i> , 19(8):1651-1662	 -North Atlantic: Irish Sea (UK), Ireland (IRE), Massachusetts (MA), Virginia (VA). -South Atlantic: Argentina (ARG). -North Pacific: California (CA), Washington- Oregon Border (WAOR), Japan (JA). 	-UK (48) -IRE (56) -MA (48) -VA (55) -ARG (48) -CA (49) -WAOR (50) -JA (49) -CH (18)	 -8 nuclear microsatellite loci: DFU285, DFT289, DFJ451, DFJ445, SacaGa11, Saca3853, Saca4234, Saca6396. -MtDNA sequences of the NADH dehydrogenase 2 gene (566bp). 	A strong genetic divergence was found between the North Pacific samples and the South/North Atlantic, delineating different stocks. Low differentiation between the southern and northern collection of Atlantic samples, with few haplotypes	-Haplotype diversity -F _{ST} (Fixation index)	Cluster formed by North Pacific collection divergent from Southern and North Atlantic collections. In the case of the Atlantic collections, a small genetic variation was found, with only a few distinct haplotypes differing between regions. This supports the claim of gene flow happening

	-South Pacific:	-NZ (46)		not shared between		between the North
	Chile (CH), New	- 1 / 5 /		them.		and South Atlantic
	Zealand (NZ).	Total: 454				populations until
						recently. Now, there
						seems to be a
						restriction on trans-
						equatorial migrations,
						with the appearance
						of haplotypes not
						shared between them.
						The results also
						supported the
						resurrection of
						Squalus suckleyi,
						done by Ebert et al. in
						a posterior study
						(2010).
Theshow I. Isus D	Huited Kine de	205	7	Na a su dia stancet	The shadow of the set of the	
Thorburn, J., Jones, R.,	United Kingdom	295	-7 nuclear	No genetic structure	-Haplotype diversity	Results of this study
Neat, F., Pinto, C.,			microsatellite	was found in the	-F _{ST}	show genetic mixing
Bendall, V.,			markers: DFT289,	UK, with weak and	-1 21	of spurdogs in British
Hetherington, S.,			DFJ451, DFU285,	non-significant		waters, supporting the

Bailey, D.M., Leslie, N.			DFJ445, SacaGA11,	differentiation	-F _{IS} (inbreeding	treatment of spurdog
& Jones, C. 2018.			Saca3853, Saca6396	between the	index)	as a single genetic
Spatial versus temporal			(295 individuals).	sampled areas.		stock, and therefore a
structure: Implications				However, a high		single management
of inter-haul variation			-MtDNA control	level of distinct		unit. High genetic
and relatedness in the			region (829bp; 228	haplotypes was		diversity was found
Northeast Atlantic			individuals).	found, indicating		within the sampled
spurdog Squalus				high genetic		individuals, possibly
acanthias. Aquatic				diversity within the		due to different sub-
Conservation: Marine				specimens sampled.		populations forming
and Freshwater						aggregations; despite
Ecosystems,						high genetic diversity,
28(5):1167-1180						no differentiation was
						found.
Gračan, R., Lazar, B.,	North-central	124	-13 nuclear	12 unique	-Haplotype diversity	Atlantic-South Pacific
Zupan, S. & Bužan, E.	Adriatic Sea		microsatellite loci:	haplotypes were	5	origin for spurdog in
2020. Genetic			DFU285, DFV296,	found, as well as	-F _{ST}	the Adriatic Sea, with
characterisation of the			DFT289, DFU273,	high genetic		high genetic diversity,
spiny dogfish Squalus			DFJ451, DFH429,	variation in the		fine stock structuring,
acanthias in the			DFJ445, DFH434,	Adriatic-		and no present-day
Adriatic Sea: evidence			Saca3853, Saca4234,	Mediterranean		connectivity to the

diversity and an Atlantic-South Pacific origin. Marine and Freshwater Research, 72(1):131-139.SacaGA11, Saca7551 (124 Individuals).genetic heterogeneity and fine scale stocktherefore, it should be considered as another72(1):131-139.Subsective subsective (486bp; 31 individuals).Fine scale stock subunit 2 gene (486bp; 31) individuals).fine scale stock residential behavior and low vagility. No connection with Atlantic populations.file low vagility. No connection with Atlantic population structure of Madeira (MAD), Azoresfile MC40 Atlantic Saca7551, DF1451, Saca7551, DF1451, Saca	for high genetic			Saca6396,	region; significant		Atlantic populations;
origin. Marine and Freshwater Research, 72(1):131-139.Individuals, ware freshwater Research, 72(1):131-139.individuals, ware freshwater Research, 72(1):131-139.individuals, ware freshwater Research, 72(1):131-139.individuals, ware freshwater Research, 72(1):131-139.fine scale stock ware freshwater Research, 72(1):131-139.stock, with individual regional management plans.Veríssimo, A., McDowell, J.R. & Graves, J.E. 2011.Eastern Atlantic: Portugal (POR), Madeira (MAD), Madeira (MAD), ender-IRE (45) POR (41)-8 nuclear microsatellite loci: genetic diversity Coce25, Coce55, were found at the Saca7551, DFJ451, but low at the Saca7551, DFJ451, but low at the shark, the Portuguese (MAU), Azores-POR (41) PMAU (46) Saca3853. PMAU (46) Saca3853. region loci. This genetic diversity was homogenously was homogenously-Haplotype diversity diversity at the nuclear microsatellite loci, this diversity was homogenously distributed throughout distributed throughout fregion loci. This genetic diversity was homogenously-Haplotype diversity diversity at the nuclear microsatellite loci, this diversity was homogenously distributed throughout distributed throughout distributed throughout distributed throughout fregion loci. This genetic diversity was homogenously-Haplotype diversity differentiations was genetic diversity was homogenously-Haplotype diversity differentiations was	diversity and an			SacaGA11,	genetic		therefore, it should be
Freshwater Research, 72(1):131-139.Freshwater Research, 72(1):131-139.Freshwater Research, 72(1):131-139.Freshwater Research, residential behavior and low vagility. No connection with Atlantic populations.structuring, possibly linked to the sharks' residential behavior and low vagility. No connection with Atlantic populations.regional management plans.Verfssimo, A.,Eastern Atlantic: Ireland (IRE), Portugal (POR), Portugal (POR),-IRE (45)-8 nuclearHigh levels of genetic diversity coce25, Coce55, were found at the Saca7551, DFJ451, but low at the Saca7551, DFJ451, but low at the microsatellite loci, saca7551, DFJ451, but low at the microsatellite loci, farica (SA)MAR (40) -MAR (40) Africa (SA)MAR (40) -MAR (40)Saca3853. -region loci. This genetic diversity was homogenously was homogenously-Haplotype diversity diversity at the nuclear microsatellite loci, this diversity was homogenously was homogenously	Atlantic-South Pacific			Saca7551 (124	heterogeneity and		considered as another
72(1):131-139MtDNA NADH dehydrogenase subunit 2 gene (486bp; 31 individuals).linked to the sharks' residential behavior and low vagility. No connection with Atlantic populations.linked to the sharks' residential behavior and low vagility. No connection with Atlantic populationsHaplotype diversityplans.Veríssimo, A.,Eastern Atlantic:-IRE (45)-8 nuclearHigh levels of genetic diversity-Haplotype diversityDespite high genetic diversity at the nuclear microsatelliteMcDowell, J.R. & Graves, J.E. 2011.Ireland (IRE), Portugal (POR),-POR (41)microsatellite loci: Coce25, Coce55,genetic diversity were found at the Saca7551, DFJ451,-FsTdiversity at the nuclear microsatellite loci, this diversity was but low at the saca7551, DFJ451,-FsTdiversity at the nuclear microsatellite loci, this diversity was bark, the Portuguese(MAU), Azores-MAU (46)Saca363.11,mtDNA control-FsTloci, this diversity was lomogenouslydogfish (Centroscymnus (Centroscymnus)(MAR), South Africa (SA)MAR (40) -SA (22)-MtDNA control region (496bp)region loci. This genetic diversity was homogenouslyTherefore, no genetic differentiations was	origin. Marine and			individuals).	fine scale stock		stock, with individual
72(1):131-139.Image: Image: Image	Freshwater Research,				structuring, possibly		regional management
Veríssimo, A.,Eastern Atlantic:-IRE (45)-8 nuclearHigh levels of and low vagility. No connection with Atlantic populationsHaplotype diversityDespite high genetic diversity at the nuclear microsatellite loci:Veríssimo, A.,Eastern Atlantic:-IRE (45)-8 nuclearHigh levels of coce25, Coce55,-Haplotype diversityDespite high genetic diversity at the nuclear microsatelliteMcDowell, J.R. &Ireland (IRE), Portugal (POR),-POR (41)-Coce25, Coce55, Coce55,were found at the microsatellite loci, Saca7551, DFJ451,-Fsrdiversity at the nuclear microsatellite loci, this diversity was homogenouslya deep-water squaloid dogfish(MAU), Azores-MAU (46)SacaGA11, Saca3853.mtDNA control region loci. This genetic diversity-Haplotype diversity diversity at the nuclear microsatellite loci, this diversity was homogenouslydogfish (<i>Centroscymnus</i> coelolepis). <i>ICES</i> -MAR (40) -SA (22)-MtDNA control region (496bp)-MtDNA control was homogenouslyTherefore, no genetic differentiations was	72(1):131-139.				linked to the sharks		plans.
Verfssimo, A.,Eastern Atlantic:-IRE (45)-8 nuclearHigh levels of genetic diversity-Haplotype diversityDespite high geneticMcDowell, J.R. &Ireland (IRE), Portugal (POR),-POR (41)microsatellite loci: Coce25, Coce55,genetic diversity were found at the saca7551, DFJ451,-Haplotype diversityDespite high geneticPopulation structure of a deep-water squaloid dogfishMadeira (MAD), MAU, Azores-POR (41)Coce61, Ccoe75, Saca7551, DFJ451,microsatellite loci, saca7551, DFJ451,-FsTnuclear microsatellite homogenouslydistributed throughout dogfish(MAR), South Africa (SA)MAR (40) -SA (22)Saca7611, -MtDNA control region (496hp)region loci. This genetic diversity was homogenouslyTherefore, no genetic differentiations was				• •	residential behavior		
Verfssimo, A.,Eastern Atlantic: Ireland (IRE), Portugal (POR),-IRE (45)-8 nuclearHigh levels of genetic diversity coe25, Ccoe55,-Haplotype diversity genetic diversity microsatellite loci: Ireland at theDespite high genetic diversity at the nuclear microsatellitePopulation structure of bopulation structure of a deep-water squaloid dogfish (<i>Centroscymnus</i>)Madeira (MAD), (MAU), Azores-MAD (17) -MAD (17)Ccoe61, Ccoe75, Scoe51, DFJ451, Saca7551, DFJ451, Saca7551, DFJ451, but low at the-Haplotype diversity -FsrDespite high genetic diversity at the nuclear microsatellite loci, this diversity was homogenouslydogfish (<i>Centroscymnus</i>)(MAR), South Africa (SA)MAR (40) -SA (22)Saca7551, OFJ451, -MtDNA control region (496hp)microsatellite loci, microsatellite loci, microsatellite loci, saca7551, OFJ451, but low at the genetic diversity was homogenouslyHe sampled locations. Therefore, no genetic differentiations was				-	and low vagility. No		
Atlantic populations.Atlantic populations.Atlantic populations.Atlantic populations.Atlantic populations.Atlantic populations.Atlantic populations.Atlantic populations.Atlantic populations.Atlantic populations.Atlantic populations.Atlantic populations.Atlantic populations.Atlantic populations.Atlantic populations.Atlantic populations.Atlantic populations.Atlantic populations.Atlantic populations.Atlantic population structure of Madeira (MAD), Mauritania-IRE (45)-8 nuclear microsatellite loci: Coce25, Coce55,High levels of genetic diversity were found at the Saca7551, DFJ451,-Hand (17)Despite high genetic diversity at the nuclear microsatellite loci, this diversity was homogenouslya deep-water squaloid dogfishMauritania-MAD (17)Coce61, Coce75, Saca7551, DFJ451,microsatellite loci, but low at the-Fstloci, this diversity was homogenouslydogfish(MAU), Azores-MAU (46)SacaGA11,mtDNA control-Encedistributed throughout the sampled locations.(Centroscymnus coelolepis). ICESAfrica (SA)MAR (40) -SA (22)-MtDNA control region (496bp)genetic diversity was homogenously-EnceTherefore, no genetic differentiations was					connection with		
Veríssimo, A.,Eastern Atlantic:-IRE (45)-8 nuclearHigh levels of genetic diversity-Haplotype diversityDespite high geneticMcDowell, J.R. &Ireland (IRE), Portugal (POR),-POR (41)microsatellite loci: Coe25, Ccoe55,genetic diversity were found at the-FsTdiversity at the nuclear microsatellitePopulation structure of a deep-water squaloid bark, the PortugueseMaduit ania-MAD (17) AD (17)Ccoe61, Ccoe75, Saca7551, DFJ451,microsatellite loci, but low at the-FsTloci, this diversity was homogenouslyshark, the Portuguese (MAU), Azores-MAU (46)SacaGA11, Saca3853.mtDNA control-Mentol genetic diversityite sampled locations. Therefore, no genetic was homogenously(Centroscymnus coelolepis). ICESAfrica (SA)MAR (40) -SA (22)-MtDNA control region (496bp)was homogenouslyiteresity was homogenouslyiteresity was homogenously				individuals).	Atlantic		
McDowell, J.R. & Graves, J.E. 2011.Ireland (IRE), Portugal (POR), $POR (41)$ microsatellite loci: Ccoe25, Ccoe55,genetic diversity were found at the $-F_{ST}$ diversity at the nuclear microsatellitePopulation structure of a deep-water squaloidMadeira (MAD), Mauritania $-MAD (17)$ Ccoe61, Ccoe75, Saca7551, DFJ451,microsatellite loci, but low at the $-F_{ST}$ loci, this diversity was homogenouslyshark, the Portuguese(MAU), Azores $-MAU (46)$ SacaGA11, MAR (40)mtDNA controlite sampled locations.(Centroscymnus coelolepis). ICES(MAR), South Africa (SA). $-MAR (40)$ $-SA (22)$ Saca7650, Or other of the sampled location in					populations.		
McDowell, J.R. & Graves, J.E. 2011.Ireland (IRE), Portugal (POR), $POR (41)$ microsatellite loci: Ccoe25, Ccoe55,genetic diversity were found at the $-F_{ST}$ diversity at the nuclear microsatellitePopulation structure of a deep-water squaloidMadeira (MAD), Mauritania $-MAD (17)$ Ccoe61, Ccoe75, Saca7551, DFJ451,microsatellite loci, but low at the $-F_{ST}$ loci, this diversity was homogenouslyshark, the Portuguese(MAU), Azores $-MAU (46)$ SacaGA11, MAR (40)mtDNA controlite sampled locations.(Centroscymnus coelolepis). ICES(MAR), South Africa (SA). $-MAR (40)$ $-SA (22)$ Saca700000000000000000000000000000000000							
Graves, J.E. 2011.Portugal (POR), $-POR (41)$ Ccoe25, Ccoe55,were found at the $-F_{ST}$ nuclear microsatellitePopulation structure ofMadeira (MAD), $-MAD (17)$ Ccoe61, Ccoe75,microsatellite loci,loci, this diversity wasa deep-water squaloidMauritaniaSaca7551, DFJ451,but low at thehomogenouslyshark, the Portuguese(MAU), Azores $-MAU (46)$ SacaGA11,mtDNA controldistributed throughoutdogfish(MAR), South $-MAR (40)$ Saca3853.region loci. Thisthe sampled locations.(CentroscymnusAfrica (SA). $-MAR (40)$ $-MtDNA control$ genetic diversitymas homogenously $-SA (22)$ $-MtDNA control$ was homogenouslywas homogenouslydifferentiations was			-IRE (45)		-	-Haplotype diversity	
Graves, J.E. 2011.Portugal (POR),Portugal (POR),Ccoe25, Ccoe55,were found at thenuclear microsatellitePopulation structure of a deep-water squaloidMadeira (MAD), Mauritania-MAD (17)Ccoe61, Ccoe75,microsatellite loci, but low at theloci, this diversity wasshark, the Portuguese dogfish (<i>Centroscymnus</i> <i>coelolepis</i>). ICES(MAR), South Africa (SA)MAR (40) -SA (22)Saca3853.region loci. This genetic diversity was homogenouslythe sampled locations.	McDowell, J.R. &	Ireland (IRE),	$\mathbf{DOP}(41)$	microsatellite loci:	genetic diversity	E	diversity at the
a deep-water squaloidMauritania-MAD (17)Saca7551, DFJ451,but low at thehomogenouslyshark, the Portuguese(MAU), Azores-MAU (46)SacaGA11,mtDNA controldistributed throughoutdogfish(MAR), South-MAR (40)Saca3853.region loci. Thisthe sampled locations.(CentroscymnusAfrica (SA)MAR (40)-MtDNA controlgenetic diversityTherefore, no geneticcoelolepis). ICES-SA (22)-MtDNA controlwas homogenouslydifferentiations was	Graves, J.E. 2011.	Portugal (POR),	-POK (41)	Ccoe25, Ccoe55,	were found at the	-r _{ST}	nuclear microsatellite
A region(MAU), Azores-MAU (46)SacaGA11,mtDNA controldistributed throughoutdogfish(MAR), South-MAR (40)Saca3853.region loci. Thisthe sampled locations.(CentroscymnusAfrica (SA)MAR (40)-MAR (40)genetic diversityTherefore, no geneticcoelolepis). ICES-SA (22)-MtDNA controlwas homogenouslydifferentiations was	Population structure of	Madeira (MAD),	-MAD (17)	Ccoe61, Ccoe75,	microsatellite loci,		loci, this diversity was
dogfish (Centroscymnus coelolepis). ICES(MAR), South Africa (SA)MAR (40) -SA (22)Saca3853.region loci. This genetic diversity was homogenouslythe sampled locations.	a deep-water squaloid	Mauritania		Saca7551, DFJ451,	but low at the		homogenously
(Centroscymnus coelolepis). ICESAfrica (SA)MAR (40) -SA (22)-MtDNA control region (496bp)genetic diversity was homogenouslyTherefore, no genetic differentiations was	shark, the Portuguese	(MAU), Azores	-MAU (46)	SacaGA11,	mtDNA control		distributed throughout
(Centroscymnus coelolepis). ICESAfrica (SA)MtDNA control region (496bp)genetic diversity was homogenouslyTherefore, no genetic differentiations was	dogfish	(MAR), South		Saca3853.	region loci. This		the sampled locations.
<i>coelolepis</i>). <i>ICES</i> -SA (22) was homogenously differentiations was	(Centroscymnus	Africa (SA).	-MAK (40)		genetic diversity		Therefore, no genetic
region (496hp)	coelolepis). ICES		-SA (22)		was homogenously		differentiations was
				region (496bp).	distributed between		found, as well as no

Journal of Marine		Total: 211		the sampled		genetic structure
Science, 68(3):555-563				locations, resulting		found for the species.
				in low genetic		Stock appears to have
				differentiation and		been stable
				no genetic structure		throughout time and
				found for <i>C</i> .		given the results, it
				coelolepis in the		should be considered
				Eastern Atlantic.		as one management
				Results suggest high		unit throughout the
				dispersal potential		entirety of the Eastern
				for this species and		Atlantic, due to the
				no major barriers to		connectivity found
				it in the Eastern		between sampled
				Atlantic.		individuals from the
						Northeast Atlantic
						and South Africa.
Kousteni, V.,	Mediterranean	577	-7 nuclear	High genetic	-Haplotype diversity	No genetic
Kasapidis, P., Kotoulas,	Sea: Ionean,		microsatellite loci:	diversity distributed	_	differentiation and
G. & Megalofonou, P.	Aegean, and		DFH429, DFH434,	homogenously in	-F _{ST}	population structure
2016. Evidence of high	Lybian Seas, and		DFT289, DFU285,	the collected		found since both
genetic connectivity for			Saca3853, Saca6396,	samples. No genetic		haplotype and

the longnose spurdog off	off the Balearic	SacaGA11 (577	differentiation and	genotype variation
Squalus blainville in the Isla	slands	individuals).	population structure	were homogeneously
Squalus blainville in the Isla Mediterranean Sea. Mediterranean Marine Science, 17(2):371-383	siands	-MtDNA cytochrome c oxidase subunit I gene (585bp; 107 individuals).	population structure found; both diversity estimators indicate a single panmictic population.	were homogeneously distributed among the sample collections, despite the high haplotype diversity. The species has possibly a high dispersal potential and should be considered a single genetic stock. It is important to point out that a subtle genetic structure might exist if more microsatellite loci would have been analyzed.

4.2 Phylogenetic analyses

4.2.1 Phylogenetic tree of the Squalus genus

Based on the second systematic review and the number of sequences available in Genbank, NADH2 was chosen as the most promising marker for the analyses (626 sequences for all the species in the *Squalus* genus, 82 for *S. acanthias*). In comparison, cytochrome oxidase I, control region, and/or microsatellites had very few sequences available. Before constructing the phylogenetic trees, a test was run to find the best DNA/protein models, being a maximum likelihood phylogenetic tree with a Tamura-Nei substitution model the preferred choice. Every phylogenetic tree was run with the previous settings, together with a bootstrap of a 1000.

626 sequences were used to construct the phylogenetic tree. Results representing the taxonomical relationships between all the sequences available for the genus *Squalus* (Figure 4) showed three important findings. Firstly, sequences from *Squalus mitsukurii* formed a monophyletic clade with sequences from multiple other species, including *Squalus japonicus* (Figure 4a), *Squalus formosus* (Figure 4b), and *Squalus clarkae* (Figure 4c). Support for the clade formed between *S. mitsukurii* and *S. japonicus* was extremely low (2%; Figure 4a), while support for the clades formed between *S. mitsukurii* with *S. formosus* (Figure 4b) and *S. mitsukurii* with *S. clarkae* (Figure 4c) were above 60%. Secondly, sequences from *Squalus megalops* formed monophyletic clades with sequences from *Squalus cubensis* (Figure 4d), *S. blainville* (Figure 4e), and *Squalus chlorolocus* (Figure 4f). Support for the previous clades was low in every case. Finally, in some cases, sequences from *Squalus suckleyi* formed monophyletic clades with sequences of *S. acanthias* (Figure 4g, Figure 4h). Support for these clades varied between 40% and 64%.

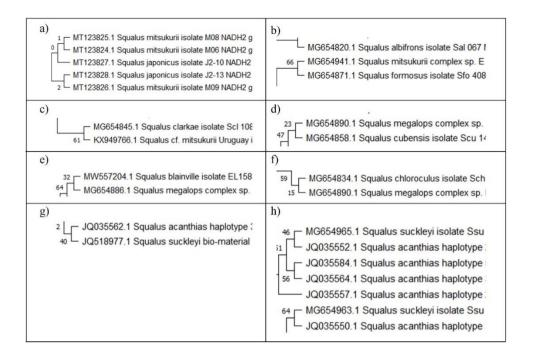


Figure 4. Extracts of the maximum likelihood phylogenetic tree showing the main results obtained about the taxonomical relationships of available sequences within the *Squalus* genus.

a) Monophyletic clade formed between S. mitsukurii and S. japonicus; b) Monophyletic clade formed by S. mitsukurii and S. formosus; c) Monophyletic clade formed by S. mitsukurii and S. clarkae; d) Monophyletic clade formed by S. megalops and S. cubensis; e) Monophyletic clade formed by S. megalops and S. blainville; f) Monophyletic clade formed by S. megalops and S. chlorolocus; g), h) Monophyletic clade formed by S. acanthias and S. suckleyi

4.2.2 Phylogenetic tree of Squalus acanthias

Results from the rooted tree, using sequences from *S. cubensis*, *S. mitsukurii*, and *S. clarkae*, showed these sequences are well differentiated from the sequences belonging to *S. acanthias*, fulfilling their function as appropriate outgroups in the phylogenetic tree. Sequences for both *S. suckleyi* and *S. blainville* were not used as outgroups, given that in some cases they formed monophyletic clades with *S. acanthias*.

After constructing the rooted tree and confirming the accuracy of the sequences chose as outgroups, a final phylogenetic tree was constructed exclusively using *S. acanthias* sequences (n=82) from the North and South Atlantic Ocean, Mediterranean Sea, and South Pacific Ocean. Results from this tree (Figure 5) showed all the samples and sequences collected throughout the Atlantic Ocean, Mediterranean, and South Pacific Ocean basins correspond to the same species, as they were all grouped in one big monophyletic cluster. In some situations, monophyletic cluster were identified according to location, namely Mediterranean sequences (enclosed by a 42

red box), Argentinian sequences (enclosed by a dark green box), Irish sequences (enclosed by a dark blue box), Chilean sequences (enclosed by a light blue box), and eastern American (Virginia/Massachusetts; enclosed by a black box). Additionally, there were monophyletic clades grouping sequences from different locations; such examples are: United Kingdom/Ireland with New Zealand (enclosed by a yellow box), Eastern coast of the United States with New Zealand (enclosed by a pink box), Eastern coast of the United States with Ireland (enclosed by a brown box), and Chile with Tasmania (enclosed by a light green box).



Figure 5. Complete maximum likelihood phylogenetic tree of *S. acanthias* using NADH2 sequences from the Atlantic Ocean, Mediterranean Sea, and the South Pacific Ocean.

The tree was divided into two images for easier reading; left-hand image corresponds to the upper half of the tree, right-hand image to the lower half. Red box: Mediterranean clade; dark green box: Argentinian clade; dark blue box: Irish clade; light blue box: Chilean clade; black box: Eastern US clade; yellow box: British/Irish-New Zealander clade; pink box: Eastern US-New Zealander clade; brown box: Easter US-Irish clade; light green box: Chilean-Tasmanian clade

5 Discussion

The discussion of the present work will be divided into four sections: (1) a discussion focused on the results obtained from the systematic reviews, (2) one focused on the results obtained from the phylogenetic analyses, (3) limitations found throughout the study and identification of knowledge gaps on population structure and diversity of the species in the area, and (4) recommendations for the establishment of appropriate fisheries management schemes that can aid to the regulation of the extraction of this species.

5.1 Systematic Review

5.1.1 The spurdog and its stock in the Northeast Atlantic

Results from the systematic review on the spurdog and its stock in the Northeast Atlantic Ocean and Mediterranean Sea revealed only 38 documents after an exhaustive search (Table II). The topics in which the literary content of the species revolves around align with the traditional information used to advise management schemes in most nations and areas (Mäntyniemi et al., 2009), with them including reproductive biology, life history traits and demography, and catch/landing data. However, and judging from the amount of literature that was encountered despite it being once one of the most fished sharks in the area, S. acanthias could be classified as a species with "low information". This could be a consequence of both little interest in the species until around the 1990s (Vince, 1991; Hammond & Ellis et al., 2005) and the introduction of restrictive management policies for the species in the mid-2000s (Albert *et al.*, 2019; ICES WGEF, 2021), in which a zero TAC for the study areas was introduced. By doing so, data collection and sampling has been reduced to fisheries surveys for the most part (Serena et al., 2009; Capapé et al., 2011; Gračan et al., 2013; Gračan et al., 2015; Albert et al., 2019; Bargione et al., 2019; Hobbs et al., 2019; O'Hea et al., 2020; Parton et al., 2020; Gül & Demirel, 2021; Jac et al., 2021), which are appropriate given the management policies in effect but do restrict the amount of information that can be collected about the species (if compared to data sampling through commercial fisheries). This highlights the need to generate information through less invasive, fisheries independent methods, such as tagging, telemetry (Williamson *et al.*, 2019), and genetic and trophic analyses using biopsies (Meyer *et al.*, 2018). Despite the availability of these data collection methods, the results from the present work show they have not been widely used for this species, with just a few studies employing them (Templeman, 1976; Gauld *et al.*, 1982; Vince, 1991; Thorburn *et al.*, 2015).

Furthermore, it is important to mention most of the documents selected through the systematic review were done either in Norway or in the United Kingdom (including Ireland, North Sea, and Celtic Sea) for the Northeast Atlantic Ocean and in the Adriatic Sea area of the Mediterranean Sea (Table II). Given that the species has a distribution from Norway and all the way to Morocco, including all the Mediterranean Sea (Compagno, 1984) in the area of interest, it raises the question as to why there is none or very few studies concerning other ICES areas in the Northeast Atlantic or other regions within the Mediterranean. The answer to the previous question may be related to (1) the fact that, historically, some nations have reported landings of squaloids under generic dogfish categories, rendering species-specific information useless or (2) because there always existed (and exists) some uncertainty over the accuracy of landing data given the difficulty to identify the different species of the *Squalus* genus through a morphological approach (e.g., the ID issue between *S. acanthias* and *S. blainville* in southern European waters; ICES WGEF, 2021, Ariza *et al.*, 2022).

In general, the quality of the data used for stock assessments (particularly without an accurate estimate of bycatch and discarded spurdogs), the general lack of information for the species, and the lack of information coming from other areas besides Norway, the United Kingdom, and the Adriatic Sea have already been mentioned as some of the most important issues to resolve in an effort to improve management schemes for the species (ICES WGEF, 2021).

5.1.2 Genetic population structure and diversity of the spurdog in the Northeast Atlantic Ocean

Out of the three documents on genetics selected trough the systematic review and concerning the spurdog, both studies in the Northeast Atlantic Ocean did not find genetically stratified populations for the spurdog, supporting the claim of treating its stock as a unique one throughout its whole distribution in the Northeast Atlantic (Veríssimo *et al.*, 2010; Thorburn *et al.*, 2018; ICES WGEF, 2021). However, Gračan *et al.* (2020) did find a strong genetic structure for the sampled subpopulations in the Adriatic Sea, implying the Mediterranean serves as a barrier to

gene flow, and consequently, this stock should be treated as a distinct one in relation to the Northeast Atlantic one. This has important consequences for the implementation of fisheries management schemes, as the stocks should have individual management plans if the demographical characteristics of these differ greatly from one another and align towards certain, unique management goals according to the areas (Palsbøll *et al.*, 2007; Lowe & Allendorf 2010; Ovenden *et al.*, 2013). Given the availability of some information on genetic structure and diversity of the species, together with updated information concerning the demography and reproductive biology of the species in the Northeast Atlantic (Albert *et al.*, 2019; ICES WGEF, 2021) and the Mediterranean (Gračan *et al.*, 2013; Gračan *et al.*, 2015; Bargione *et al.*, 2019), this could be used to aid towards future management plans in the areas of interest.

Previously, it was thought large sharks with high vagility tended towards panmictic populations (no genetic structure), such as tiger sharks (Galeocerdo cuvier, Pirog et al., 2019). The contrary was assumed for smaller species with limited movement. Nowadays, it has been determined that these are not the usual cases. Examples of this include the lack of genetic structure for the spurdog (S. acanthias) (Veríssimo et al., 2010; Thorburn et al., 2018), the longnose spurdog (S. blainville) (Kousteni et al., 2016) and the Portuguese dogfish (C. coelolepis) in the Northeast Atlantic, Mediterranean Sea, and Eastern Atlantic, respectively (Veríssimo et al., 2016), evidencing the high dispersal potential and gene flow present in smaller, demersal species of sharks. Examples of the opposite case (fine genetic structuring) have been documented for small, mid-sized, and large species. For small species of sharks, the small-spotted catshark (Scyliorhinus canicula) in the Mediterranean Sea presented a strong population structure and even highly different demographical traits between distinct sub-populations in the region (Kousteni et al., 2015). For mid-sized species, the presence of a distinct population structure for scalloped hammerheads (Sphyrna lewini, mid-sized, highly vagile species) in the Arabian Peninsula was found, differing from the rest of the stock in the Indian Ocean (Spaet *et al.*, 2015). Finally, for large-sized species, the presence of distinct subpopulations of great white sharks (Carcharodon carcharias, large-sized, highly vagile species) between the easter and southwestern coasts of Australia (Blower et al., 2012) serves as another example. The results from all these studies highlight the importance of carrying out genetic population structure analyses to distinguish subpopulations and stocks, without arbitrarily establishing them based on the characteristics of a species.

All the studies included in the systematic review found high levels of genetic diversity, although in most cases, it was distributed homogeneously throughout all the samples, indicating no genetic differentiation between locations or subpopulations (Table IV). Only Gračan et al. (2020) found genetic differentiation between the samples collected in the Adriatic Sea in relation to the ones from the Northeast Atlantic. Overfishing can lead to the loss of genetic diversity and evolutionary potential in populations, mostly because of increased inbreeding and genetic diversity erosion brought by genetic drift (Rodrigues-Domingues et al., 2018). This lack of diversity can lead to an increased probability of fixating deleterious alleles and the overall reduction of the resilience of a species (Rodrigues-Domingues et al., 2018). Even if the documented information on genetic diversity of S. acanthias is limited, the fact that its haplotypic diversity (and in some cases nucleotide diversity; Thorburn et al., 2018; Gračan et al., 2020) in both the Northeast Atlantic and the Mediterranean Sea is high is a good sign, despite its long history of exploitation. The importance of constantly monitoring genetic diversity and its inclusion in fisheries management schemes is highlighted here as a way to monitor populations and their ability to withstand both anthropogenic and natural pressures (Rodrigues- Domingues et al., 2018).

To end this section, it is important to mention that while not included in the systematic review, most of the genetic studies concerning the spurdog and other squaloids focused on DNA barcoding and resolving taxonomical issues, which will be discussed in further sections.

5.2 Phylogenetic analyses

5.2.1 Taxonomical relationships between the species within the Squalus genus

Results from the phylogenetic analysis showing the taxonomical relationships between the different species from the *Squalus* genus evidenced multiple issues. Firstly, *S. mitsukurii* was clustered together with *S. japonicus* (Figure 4a), *S. formosus* (Figure 4b), and *S. clarkae* (Figure 4c). There is literature documenting the taxonomical complexity of *S. mitsukurii* (Ziadi-Künzli *et al.*, 2020; Ariza *et al.*, 2022). It is now agreed upon the fact that the once considered globally distributed *S. mitsukurii* is in fact endemic to the Northwestern Pacific, particularly to the temperate waters of Japan and Korea, with *S. japonicus* been its closest relative (Ziadi-Künzli *et al.*, 2020). Given that *S. japonicus*' distribution coincides with the prior, the most plausible reason for this clustering relies on the morphological misidentification of both species, and the

sequences available online being wrongly listed (Ziadi-Künzli *et al.*, 2020). The situation described between *S. mitsukurii+S. japonicus* applies as well to *S. formosus*, since it is morphologically very similar to the first one, and it is also distributed in the same area as *S. mitsukurii* and *S. japonicus* (Nakabo, 2013; Ziadi-Künzli *et al.*, 2020). The issue between *S. mitsukurii* and *S. clarkae* relies on the fact that until recently, *S. clarkae* was considered as *S. mitsukurii* specimens from the Gulf of Mexico, based on morphological features (Ziadi-Künzli *et al.*, 2020). It was not until 2018 that Pfleger *et al.* (2018), through genetic analyses, found evidence for the establishment of a new species, *S. clarkae*, distributing in the Gulf of Mexico. It is possible that the sequences of *S. mitsukurii*, which clustered with *S. clarkae* are actually sequences from the latter species, wrongly listed as the first one. Despite these being the major issues encountered with *S. mitsukurii*, it is important to mention that taxonomical problems between this species and *S. montalbani* (Ziadi-Künzli *et al.*, 2020) and *S. hawaiiensis* (Daly-Engel *et al.*, 2018) have also been registered.

The same phylogenetic analysis found discrepancies for S. megalops, forming monophyletic clades with S. cubensis (Figure 4d), S. blainville (Figure 4e), and S. chlorolocus (Figure 4f). As with S. mitsukurii, S. megalops has a complex taxonomical status within the Squalus genus, with S. megalops/S. cubensis usually grouped together given their genetic closeness, their difficulty of distinguishing them morphologically, and their shared distribution (Pajuelo et al., 2011). Therefore, it is most likely the case that sequences from either of these species belong to the other one, as with the first three cases described above, and this is why they were clustered together. Taxonomical difficulties have been reported between S. megalops and S. blainville as well (Marouani et al., 2012), although judging from where the sequences were obtained, it is possible the sequence belonging to S. megalops and clustered with S. blainville is actually from the latter species, given that the presence of S. megalops in the Mediterranean Sea is still contested, and, if present, it is only an occasional visitor and does not figure heavily in both landings and sampling (Ferrari et al., 2021). There is no information available regarding the taxonomical relationship between S. megalops and S. chlorolocus; however, confusion between S. megalops with both S. mitsukurii and S. montalbani have been reported before (Last et al., 2007). As with the other cases, it is probably a misidentification at the moment of sampling.

Lastly, further taxonomical issues were found between *S. acanthias* and *S. suckleyi* (Figure 4g, 4h). This is due to the fact that some of the sequences used for *S. acanthias* were retrieved from

studies (Veríssimo *et al.*, 2010) prior to the resurrection of *S. suckleyi* as a species within the genus (Ebert *et al.*, 2010). In their study, Veríssimo *et al.* (2010) listed some of the sequences obtained from the North Pacific as *S. acanthias*, although they already mentioned there was strong evidence for these ones belonging to another species given the phylogenetic analyses; afterwards, Ebert *et al.* (2010) described them as *S. suckleyi*. Additionally, the rooted phylogenetic tree for *S. acanthias*, constructed as an intermediate step, showed the formation of monophyletic clades between *S. acanthias* and *S. blainville*. This has already been reported by several authors as a misidentification between both species (Kousteni *et al.*, 2016; ICES WGEF, 2021), given that the information concerning *S. blainville* is quite limited (Kousteni *et al.*, 2016; Gračan *et al.*, 2020).

Conclusions drawn from this analysis support the claim of a complex taxonomical distinction within this genus (Ziadi-Künzli *et al.*, 2020; Ariza *et al.*, 2022). This is explained by the difficulty of using morphological traits to identify between species, which are usually based on morphometrics, dentition, color pattern, and skeletal morphology, with some of them being characteristics that can be hard to identify in the field or during commercial fisheries trips (Viana *et al.*, 2016). Given the poor knowledge on most of these species, stock assessments are virtually impossible to obtain for those, which render species-specific management plans a very hard goal to attain. However, studies focused on reproductive biology and demography of different species distributed in the same area may be useful. If these species possess similar reproductive and demographical traits, then there is the possibility of managing all the species as a unique stock in said area. However, if it is not the case, efforts should be concentrated into training fishers and field researchers into identifying the species to have accurate data.

5.2.2 Squalus acanthias phylogenetic tree

The *S. acanthias* phylogenetic tree (Figure 5) established a few monophyletic clades based on the location in which the samples were taken. However, sequences pertaining to the locations forming monophyletic clades were also found in individual clades throughout the phylogenetic tree. This may be due to the fact that almost all of the sequences downloaded from Genbank corresponded to single discrete haplotypes from the different locations, meaning none of the studies published all of the sequenced individuals per region (Veríssimo *et al.*, 2010; Naylor *et al.*, 2012; Veríssimo *et al.*, 2016; Daly-Engel *et al.*, 2018; Ramírez-Amaro *et al.*, 2018; Gračan *et al.*, 2020). Therefore, high genetic variations are expected to be present within the populations

of each region when discrete haplotypes are used, explaining the inability of the phylogenetic tree to group the sequences by region.

Two main issues were detected when constructing the phylogenetic tree. The first one, which has already been mentioned, was the unavailability of several sequenced individuals per region. The importance of sample size has already been mentioned in the introduction of the present work. For stock delineation and detection of genetic structure, a sample size of at least 25-50 individuals should be used (Foster et al., 2021). All the studies from which the sequences were retrieved had bigger sample sizes (Veríssimo et al., 2010; Naylor et al., 2012; Veríssimo et al., 2016; Daly-Engel et al., 2018; Ramírez-Amaro et al., 2018; Gračan et al., 2020; Appendix Table I). However, only discrete haplotypic sequences were uploaded to Genbank, rendering analyses of fine genetic structuring almost impossible. The second one was the use of mitochondrial markers (particularly NADH2) for the analysis. The latter was used since it had the highest number of sequences available in Genbank. However, mitochondrial markers may not be robust enough to distinguish subpopulations at a fine scale and aid towards stock delineation, since they are transmitted via maternal lineage, they are single locus markers, and only a part of the population is observed (Freeland et al., 2011). Therefore, now it is recommended to use markers such as microsatellites (although all studies employed them, there was a low number of them at Genbank) or SNPs (Tsykun et al., 2017) to detect fine population structure.

5.3 Limitations found throughout the study and identification of knowledge gaps on population structure and diversity of the species in the area

Several limitations have been found throughout this study. The following paragraph highlights the most important ones. First, and aligning with what the ICES "Working Group on Elasmobranch Fishes" have already pointed out as pressing issues, there is very limited information about the species in the areas (ICES WGEF, 2021). This includes limited geographical sampling, as most studies pertain to Norway or the United Kingdom in the Northeast Atlantic and the Adriatic Sea region in the Mediterranean. Additionally, since the introduction of the 0 TAC allowance in the area, data collection has only been attained by fisheries surveys, which are somewhat limited. Therefore, other methods should be used, particularly less invasive ones, such as tagging, telemetry, stable isotopes, and genetic analyses.

Despite the availability of these methods, the number of studies utilizing these techniques are still quite limited (Templeman, 1976; Gauld et al., 1982; Vince, 1991; Thorburn et al., 2015). Next, there seems to be a great deal of problems when it comes to field identification of the different species belonging to the genus, given the morphological similarities between most of them (Ziadi-Künzli et al., 2020; Ferrari et al. 2021; Ariza et al., 2022). For the areas of interest, this seems to be the case between S. acanthias, S. blainville, and S. megalops (Kousteni et al., 2016; Gračan et al., 2020; Ferrari et al., 2021) whose mix-ups seem to be common. Without solving these issues, catch and landing data loses credibility given the possible misidentification of the species, leading to under or overestimating the biomass for stock assessments and hence the capacity of the stock to withstand fishing activities. Therefore, efforts should first concentrate on establishing clear taxonomical relationships between the species within the genus, paired with accurate field ID, particularly for southern European waters and related to S. blainville and S. megalops. Additionally, bycatch and discards need to be reported and considered in catch/landing data to make more accurate stock assessments. As of now, it is difficult to conclude the spurdog represents a unique stock in the Northeast Atlantic, given the extremely low amount of information backing up this claim. This claim is based on limited biological information and three genetic studies, which is why this delineation should be supported by a multidiscipline approach, including more demographical information, telemetry studies, genetic structure, and genetic diversity from samples collected in other regions besides Norway, the United Kingdom, and the Adriatic Sea.

Referring to methodological issues, a problem that came up during the present study was the lack of availability of genetic sequences in Genbank, given that most markers had a very low number of sequences published, and NADH2 had mostly discrete haplotypic sequences in the database, which are not enough to detect fine population structuring. This has represented a problem before, as stated by some authors, which is why now it is recommended to explore which genetic marker would be the best suited for the goals of the study, or, in some cases, which combination of genetic markers would be appropriate to answer the question at hand (Veríssimo *et al.*, 2010; Veríssimo *et al.*, 2016; Ziadi-Künzli *et al.*, 2020).

5.4 Recommendations for the establishment of appropriate fisheries management schemes regulating the extraction of this species

As a conclusion, the following states a concise and orderly plan tackling the main issues found in the present study, in order to develop appropriate fisheries management schemes for the spurdog in the Northeast Atlantic Ocean and Mediterranean Sea.

The first issue at hand would be to clear taxonomical issues present within the genus, and particularly for those three species which are distributed in the area of interest (S. acanthias, S. blainville, and S. megalops). Additionally, this implies an improvement on field identification, which could be attained by establishing training programs, workshops, and clear field guides for the people tasked with this process (particularly in southern European waters where all three species coincide in the area). In the meantime, information regarding the species, and mainly focusing on demography, site fidelity, and an estimation of bycatch and discards on different regions of the Northeast Atlantic and Mediterranean Sea, could be collected, in order to update it and have accurate information which will then be used in the stock assessments. With this, the next step would be to increase the amount of genetic information regarding the species, starting with genetic structure and diversity, with the design of a large-scale study including major fishing areas in the Northeast Atlantic Ocean (and not only Norway or the United Kingdom) and the Mediterranean Sea (not only the Adriatic Sea), and using genome-wide nucleotide markers. Once the results from the genetic analyses are available, an informed decision on whether the stocks are in fact only one for the Northeast Atlantic Ocean and one for the Mediterranean Sea, or more than one for these regions can be taken. If more than one stock per region is identified, demographic, reproductive, and site fidelity information, together with economic and social traits of the fisheries harvesting them, should inform towards one or more fisheries management schemes. Finally, all this information could be used to carry on with an accurate stock assessment, establishing a total allowable catch at MSY (if possible) and aiding towards fisheries management schemes in the future.

6 References

- Albert, O.A., Junge, C. & Knutsen-Myrlund, M. 2019. Young mums are rebuilding the spurdog stock (*Squalus acanthias*) in Norwegian waters. *ICES Journal of Marine Science*, 76(7):2193-2204.
- Andrews, C. 2010. Natural Selection, Genetic Drift, and Gene Flow Do Not Act in Isolation in Natural Populations. *Nature Education Knowledge*, 3(10):5.
- Aranceta-Garza, F., Pérez-Enríquez, R. & Cruz, P. 2011. PCR-SSCP method for genetic differentiation of canned abalone and commercial gastropods in the Mexican retail market. *Food Control*, 22:1015-1020.
- Ariza, A.A, Adachi, A.M.C.L., Roque, P., Hazin, F.H.V., Vianna, M., Rotundo, M.M., Delpiani, S.M., Díaz de Astarloa, J.M., Delpiani, G., Oliveira, C., Foresti, F. & Cruz, V.P. 2022. DNA Barcoding and Species Delimitation for Dogfish Sharks Belonging to the *Squalus* Genus (Squaliformes: Squalidae). *Diversity*, 14:544.
- Au, D.W., Smith, S.E. & Show, C. 2015. New abbreviated calculation for measuring intrinsic rebound potential in exploited fish populations – example for sharks. *Canadian Journal* of Fisheries and Aquatic Sciences, 72(5):767-773.
- Baker-Médard, M. & Faber, J. 2020. Fins and (Mis)fortunes: Managing shark populations for sustainability and food sovereignty. *Marine Policy*, 113: 103805.
- Bargione, G., Donato, F., La Mesa, M., Mazzoldi, C., Riginella, E., Vasopollo, C., Virgili, M.
 & Lucchetti, A. 2019. Life-history traits of the spiny dogfish *Squalus acanthias* in the Adriatic Sea. *Scientific Reports*, 9:14317.
- Barker, M.J. & Schluessel, V. 2005. Managing global shark fisheries: suggestions for prioritizing management strategies. Aquatic Conservation: Marine and Freshwater Ecosystems, 15(4):325-347.
- Beckert, S., Muhle, H., Pruchner, D. & Knoop, V. 2001. The Mitochondrial nad2 Gene as a Novel Marker Locus for Phylogenetic Analysis of Early Land Plants: A Comparative Analysis in Mosses. *Molecular Phylogenetics and Evolution*, 18(1):117-126.

- Bernardi, G. & Powers, D.A. 1992. Molecular phylogeny of the prickly shark, *Echinorhinus cookie*, based on a nuclear (18S rRNA) and a mitochondrial (cytochrome b) gene. *Molecular Phylogenetics and Evolution*, 1(2):161-167.
- Blower, D.C., Pandolfi, J.M., Bruce, B.D., Gomez-Cabrera, M.C. & Ovenden, J.R. 2012. Population genetics of Australian white sharks reveals fine-scale spatial structure, transoceanic dispersal events and low effective population sizes. *Marine Ecology Progress Series*, 455:229-244.
- Booke, H.E. 1999. The stock concept revisited: perspectives on its history in fisheries. *Fisheries Research*, 43(1-3):9-11.
- Booth, H., Squires, D. & Milner-Gulland, E.J. 2019. The neglected complexities of shark fisheries, and priorities for holistic risk-based management. *Ocean & Coastal Management*, 182: 104994.
- Bravington, M.V., Skaug, H. J. & Anderson, E. C. 2016. Close-kin mark–recapture. *Statistical Science*, 31:259–274.
- Britannica. 2022. DNA. Retrieved from: https://www.britannica.com/science/RNA (16/07/22).
- Börjesson, P., Norén, K. & Valentinsson, D. 2022. Occurrence of sharks, rays and rabbit fish in the Greater North Sea – and catches in Swedish fisheries. *Department of Aquatic Resources*, Sveriges lantbruksuniversitet, Aqua reports:14.
- Campana, S.E., Gibson, A.J.F., Marks, L., Joyce, W., Rulifson, R. & Dadswell, M. 2007. Stock structure, life history, fishery, and abundance indices for spiny dogfish (*Squalus acanthias*) in Atlantic Canada. *Fisheries & Oceans Canada Research Document* 2007/089, 137pp.
- Campana, S.E., Jones, C., McFarlane, G.A. & Myklevoll, S. 2006. Bomb dating and age validation using the spines of spiny dogfish (*Squalus acanthias*). *Environmental Biology of Fish*, 77:327-336.
- Capapé, C. & Reynaud, C. 2011. Maturity, reproductive cycle and fecundity of the spiny dogfish *Squalus acanthias* (Chondrychthyes: Squalidae) off the Languedocian coast

(southern France, northern Mediterranean). Journal of the Marine Biological Association of the United Kingdom, 91(8):1627-1635

- Cardon, L.R. & Palmer, L.J. 2003. Population stratification and spurious allelic association. *The Lancet*, 361(9357):598-604.
- Cariani, A., Messinetti, S., Ferrari, A., Arculeo, M., Bonello, J.J, Bonnici, L., Cannas, R., Carbonara, P., Cau, A., Charilaou, C., El-Ouamari, N., Fiorentino, F., Follesa, M.C., Garofalo, G., Golani, D., Guarniero, I., Hanner, R., Hemida, R., Kada, O., Lo-Brutto, S., Mancusi, C., Morey, G., Schembri, P.J., Serena, F., Sion, L., Stagioni, M., Tursi, A., Vrgoc, N., Steinke, D. & Tinti, F. 2017. Improving the Conservation of Mediterranean Chondrychthyans: The ELASMOMED DNA Barcode Library. *PLoS One*, 12(1):e0170244.
- Carvalho, G.R. & Hauser, L. 1994. Molecular genetics and the stock concept in fisheries. *Reviews in Fish Biology and Fisheries*, 4:326-350.
- Casey, J., Jardim, E. & Martinsohn, J.TH. 2016. The role of genetics in fisheries management under the E.U. common fisheries policy. *Journal of Fish Biology*, 89(6):2755-2767.
- Chatzispyrou, A. & Megalofonou, P. 2005. Sexual maturity, fecundity and embryonic development of the spiny dogfish, *Squalus acanthias*, in the eastern Mediterranean Sea. *Journal of the Marine Biological Association of the United Kingdom*, 85(5):1155-1161
- Cisneros-Montemayor, A.M., Barnes-Mauther, M., Al-Abdulrazzak, D., Navarro-Holm, E. & Sumaila, U.R. 2013. Global economic value of shark ecotourism: implications for conservation. *Oryx*, 47(3):381-388.
- Clarke, S.C., McAlluster, M.K., Milner-Gulland, E.J., Kirkwood, G.P., Michielsens, C.G., Agnew, D.J., Pikitch, E.K., Nakano, H. & Shivji, M.S. 2006. Global estimates of shark catches using trade records from commercial markets. *Ecology Letters*, 9(10):1115-1126.
- Cochrane, K.L. (Ed.). 2002. A fishery manager's guidebook. Management measures and their application. *Fisheries Technical Paper No. 424*. FAO, Rome.

- Compagno, L.J.V. 1984. Fao Species Catalogue. Sharks of the World: an annotated and illustrated catalogue of shark species known to date. Part 2: Carcharhiniformes. *FAO Fisheries Synopsis*, No. 125, Vol. 4(2):251-655.
- Cossins, A.R. & Crawford, D.L. 2005. Fish as models for environmental genomics. *Nature Review Genetics*, 6:324-333.
- Crow, J.F. 2007. Sewall Wright. In: Philosophy of Biology: Handbook of the Philosophy of Science. Elsevier, USA. 87-99.
- Daly-Engel, T.S., Grubbs, R.D., Feldheim, K.A., Bowen, B.W. & Toonen, R.J. 2010. Is multiple mating beneficial or unavoidable? Low multiple paternity and genetic diversity in the shortspine spurdog *Squalus mitsukurii*. *Marine Ecology Progress Series*, 403:255-267.
- Daly-Engel, T.S., Koch, A., Anderson, J.M., Cotton, C.F. & Dean-Rubbs, R. 2018. Description of a new deep-water dogfish shark from Hawaii, with comments on the *Squalus mitsukurii* species complex in the West Pacific. *Zootaxa*, 798:135-157.
- Davidson, L.N.K., Krawchuk, M.A. & Dulvy, N.K. 2016. Why have global shark and ray landings declined: improved management or overfishing? *Fish and Fisheries*, 17(2):438-458.
- De Oliveira, J.A.A., Ellis, J.R. & Dobby, H. 2013. Incorporating density dependence in pup production in a stock assessment of NE Atlantic spurdgog *Squalus acanthias*. *ICES Journal of Marine Science*, 70(7):1341-1353.
- Dell'Apa, A., Bangley, C.W. & Rulifson, R.A. 2015. Who let the dogfish out? A review of management and socio-economic aspects of spiny dogfish fisheries. *Reviews in Fish Biology*, 25:273-295.
- Dent, F. & Clarke, S. 2015. *State of the global market for shark products*. FAO Fisheries and Aquaculture Technical Paper, Rome, 187pp.

- Directorate of Fisheries Norway. 2017. *Norwegian Fisheries Management*. Retrieved from: <u>https://www.fiskeridir.no/English/Fisheries/Norwegian-Fisheries-</u> Management/Ecosystem-based-fisheries-management-in-Norway (09/08/22).
- Domi, N., Bouquegneau, J.M. & Das, K. 2005. Feeding ecology of five commercial shark species of the Celtic Sea through stable isotope and trace metal analysis. *Marine Environmental Research*, 60(5):551-569.
- Doyle, A., Edwards, D., Gregory, A., Brewin, P. & Brickle, P. 2017. *T2T Monserrat; a guide to fisheries data collection and biological sampling*. JNCC, United Kingdom. 27pp.
- Dudgeon, C.L., Blower, D.C., Broderick, D., Giles, J.L., Holmes, B.J., Kashiwagi, T., Krück, N.C., Morgan, J.A.T., Tillett, B.J. & Ovenden, J.R. 2012. A review of the application of molecular genetics for fisheries management and conservation of sharks and rays. *Journal of Fish Biology*, 80(5):1789-1843.
- DukeUniversity.2022.Genetics.Retrievedfrom:https://biology.duke.edu/undergraduate/major/concentrations/genetics (16/07/22).
- Dulvy, N.K., Pacoureau, N., Rigby, C.L., Pollom, R.A., Jabado, R.W., Ebert, D.A., Finucci, B.,
 Pollock, C.M., Cheok, J., Derrick, D.H., Herman, K.B., Sherman, C.S., VanderWright,
 W.J., Lawson, J.M., Walls, R.H.L., Carlson, J.K., Charvet, P., Bineesh, K.K., Fernando,
 D., Ralph, G.M., Matsushiba, J.H., Hilton-Taylor, C., Fordham, S.V. & Simpfendorfer,
 C.A. 2021. Overfishing drives over one-third of all sharks and rays towards a global
 extinction crisis. *Current Biology*, 31(21):4773-4778.
- Dulvy, N.K., Simpfendorfer, C.A., Davidson, L.N.K., Fordham, S.V., Bräutigam, A., Sant, G.
 & Welch, D.J. 2017. Challenges and Priorities in Shark and Ray Conservation. *Current Biology*, 27(11):R565-R572.
- E.U. 2013. Regulation (E.U.) No 1380/2013 of the European Parliament and of the Council of 11 December 2013 on the Common Fisheries Policy, amending Council Regulations (EC) No 1954/2003 and (EC) No 1224/2009 and repealing Council Regulations (EC) No 2371/2002 and (EC) No 639/2004 and Council Decision 2004/585/EC. Official Journal of the European Union, L354:22-61.

- Eastern Ecological Science Center. 2018. *Capture-Mark-Recapture Science*. Retrieved from: <u>https://www.usgs.gov/centers/eesc/science/capture-mark-recapture-science#overview</u> (16/07/22).
- Ebert, D.A., White, W.T., Goldman, K.J., Compagno, L.J.V., Daly-Engel, T.S. & Ward, R.D.
 2010. Resurrection and redescription of *Squalus suckleyi* (Girard, 1854) from the North Pacific, with comments on the *Squalus acanthias* subgroup (Squaliformes: Squalidae). *Zootaxa*, 2612:22-40.
- Ellegren, H. & Galtier, N. 2016. Determinants of genetic diversity. *Nature Reviews Genetics*, 17:422-433.
- Ellis, J.R. & Keable, J. 2008. Fecundity of Northeast Atlantic spurdog (*Squalus acanthias*). *ICES Journal of Marine Science*, 65:979.981.
- Ellis, J.R., Milligan, S.P., Readdy, L., Taylor, N. & Brown, M.J. 2012. Spawning and nursery grounds of selected fish species in UK waters. Sci. Ser. Tech. Rep., CEFAS Lowestoft, 147:56pp.
- Ellis, J.R., Pawson, M.G. & Shackley, S.E. 1996. The Comparative Feeding Ecology of Six Species of Shark and Four Species of Ray (Elasmobranchii) In The Northeast Atlantic. *Journal of the Marine Biological Association of the United Kingdom*, 76(1):89-106.
- Ellis, J.R., Pawson, M.G. & Shackley, S.E. 1996. The comparative feeding ecology of six species of shark and four species of ray (Elasmobranchii) in the North-East Atlantic. *Journal of the Marine Biological Association of the United Kingdom*, 76:89-106.
- FAO. 1997. Fisheries Management. Section 1.2, Technical Guidelines for Responsible Fisheries. FAO, Rome.
- FAO. 2020. *The State of World Fisheries and Aquaculture 2020. Sustainability in action*. Rome. https://doi.org/10.4060/ca9229en
- Farris, J.S. 1982. Outgroups and Parsimony. Systematic Biology, 31(3):328-334.

- Ferrari, A., Di Crescenzo, S., Cariani, A., Crobe, V., Benvenuto, A., Piattoni, F., Mancusi, C., Bonnici, L., Bonello, J.J., Schembri, P.J., Serena, F., Massi, D., Titone, A. & Tinti, F. 2021. Puzzling over spurdogs: Molecular taxonomy assessment of the *Squalus* species in the Strait of Sicily. *The European Zoological Journal*, 88(1):188-190.
- Ferretti, F., Worm, B., Britten, G.L., Heithaus, M.R. & Lotze, H.K. 2010. Patterns and ecosystem consequences of shark declines in the ocean. *Ecology Letters*, 13(8):1055-1071.
- Fishbase.2022.Spawningground.Retrievedfrom:https://www.fishbase.se/glossary/Glossary.php?q=spawning+ground (16/07/22).
- Fishbase.2022b.Aplacentalviviparity.Retrievedfrom:https://www.fishbase.se/glossary/Glossary.php?q=aplacental+viviparity(16/07/22).
- Foster, S.D., Feutry, P., Grewe, P. & Davies, C.R. 2021. Sample size requirement for genetic studies on yellowfin tuna. *PLoS ONE*, 16(11):e0259113.
- Fowler, S., Raymakers, C. & Grimm, U. 2004. Trade in and Conservation of two Shark Species, Porbeagle (Lamna nasus) and Spiny Dogfish (Squalus acanthias). BfN-Skripten 118, Germany. 59pp
- Freeland, J.R., Kirk, H. & Petersen, S.D. 2011. *Molecular Ecology*. John Wiley & Sons, United States.
- Gauld, J. 1979. Reproduction and fecundity of the Scottish-Norwegian stock of spurdogs, *Squalus acanthias* (L.). ICES CM 1979/H:54. 9pp.
- Gauld, J.A. & MacDonals, W.S. 1982. The Results of Tagging Experiments on Spurdogs *Squalus acanthias L.* around Scotland. *ICES CM Doc*, H:51.
- Gillespie, J.H. 2004. *Population Genetics: A concise guide*. 2nd edition, The John Hopkins University Press, Baltimore.

- Glaus, K.B.J., Adrian-Kalchhauser, I., Piovano, S., Appleyard, S.A., Brunnschweiler, J.M. & Rico, C. 2019. Fishing for profit or food? Socio-economic drivers and fishers' attitudes towards sharks in Fiji. *Marine Policy*, 100:249-257.
- Government of Iceland. 2022. *Fisheries Management*. Retrieved from: <u>https://www.government.is/topics/business-and-industry/fisheries-in-iceland/fisheries-management/</u> (09/08/22).
- Gračan, R., Heppell, S.A., Lacković, G. & Lazar, B. 2015. Age and growth dynamics of spiny dogfish, *Squalus acanthias*, in the Adriatic Sea (Eastern Mediterranean Sea). *Marine and Freshwater Research*, 67(3):357-367
- Gračan, R., Lazar, B., Posavec, I., Gregorović & Lacković, G. 2013. Maturation, fecundity and reproductive cycle of spiny dogfish, *Squalus acanthias*, in the Adriatic Sea. Marine *Biology Research*, 9(2):198-207.
- Gračan, R., Lazar, B., Zupan, S. & Bužan, E. 2020. Genetic characterisation of the spiny dogfish Squalus acanthias in the Adriatic Sea: evidence for high genetic diversity and an Atlantic-South Pacific origin. Marine and Freshwater Research, 72(1):131-139.
- Gül, G. & Demirel, N. 2021. Evaluation of the comprehensive feeding strategy and trophic role of overexploited mesopredator species in the Sea of Marmara (northeastern Mediterranean). *Estuarine, Coastal and Shelf Science*, 259:107448.
- Hall, B.G. 2013. Building Phylogenetic Trees from Molecular Data with MEGA. *Molecular Biology and Evolution*, 30(5):1229-1235.
- Hammond, T.R. & Ellis, J.R. 2005. Bayesian Assessment of Northeast Atlantic Spurdog Using a Stock Production Model, with Prior for Intrinsic Population Growth Rate Set by Demographic Methods. J. Northw. Atl. Fish. Sci., 35:299-308.
- Hareide, N.R., Carlson, J., Clarke, M., Clarke, S., Ellis, J., Fordham, S., Fowler, S., Pinho, M., Raymakers, C., Serena, F., Seret, B. & Polti, S. 2007. European Shark Fisheries: a preliminary investigation into fisheries, conversion factors, trade products, markets, and management measures. European Elasmobranch Association. 71pp.

- Hari, K., Jaiteh, V. & Chin, A. 2021. The sharks and rays of Palau: biological diversity, status, and social and cultural dimensions. *Pacific Conservation Biology*: https://doi.org/10.1071/PC20063.
- Harrison, H.B., Williamson, D.H., Evans, R.D. 2012. Larval export from marine reserves and the recruitment benefit for fish and fisheries. *Current Biology*, 22:1023-1028.
- Hay, M. 2012. The Use of Biotelemetry in the Study of Animal Migration. *Nature Knowledge*, 3(12):5.
- Henderson, A.C., Dunne, J. & Flannery, K. 2002. Stomach contens of spiny dogfish Squalus acanthias L. off the West Coast of Ireland. The Irish Naturalists' Journal, 27(3):101-105.
- Henderson, A.C., Flannery, K. & Dunne, J. 2002. Growth and Reproduction in Spiny Dogfish Squalus acanthias L. (Elasmobranchii: Squalidae), from the West Coast of Ireland. Sarsia, 87(5):350-361.
- Hendry, D.F. & Nielsen, B. 2007. *Econometric Modelling: A Likelihood Approach*. Princeton University Press, Princeton.
- Heupel, M.R., Knip, D.M., Simpfendorfer, C.A. & Dulvy, N.K. 2014. Sizing up the ecological roles of sharks as predators. *Marine Ecology Progress Series*, 495:291-298.
- Hisaw, F.L. & Albert, A. 1947. Observations on the reproduction of the spiny dogfish, *Squalus acanthias*. *Biological Bulletin*, 92:187-199.
- Hobbs, C.A.D., Potts, R.W.A., Bjerregaard-Walsh, M., Usher, J. & Griffiths, A.M. 2019. Using DNA Barcoding to Investigate Patterns of Species Utilisation in UK Shark Products Reveals Threatened Species on Sale. *Scientific Reports*, 9:1028.
- Holden, M.J. & Meadows, P.S. 1964. The fecundity of the spurdog (*Squalus acanthias* L.). *Journal du Conseil International pour l'Exploration de la Mer*, 28:418-424.
- Holsinger, K.E. & Weir, B.S. 2009. Genetics in geographically structured populations: defining, estimating, and interpreting F_{ST}. *Nat. Rev. Genet.*, 10(9):639-650.

ICES WGEF. 2021. Spurdog in the Northeast Atlantic. ICES Scientific Reports 3:59:31-105.

- ICES. 2012. Report of the ICES Advisory Committee 2012. Book 1. Introduction, Overviews and Special Requests. 156pp.
- ICES. 2016. *Maps and spatial information*. Retrieved from: https://www.ices.dk/data/maps/pages/default.aspx (09/08/22).
- ICES. 2020. Workshop on incorporating discards into the assessments and advice of elasmobranch stocks (WKSHARK5, outputs from 2019 meeting). *ICES Scientific Reports*, 2(87):94pp.
- ICES. 2022. *About ICES*. Retrieved from: <u>https://www.ices.dk/about-ICES/Pages/default.aspx</u> (09/08/22).
- ICES. No year. *Who we are*. Retrieved from: <u>https://www.ices.dk/about-ICES/who-we-are/Pages/Who-we-are.aspx</u> (09/08/22).
- International Seafood Sustainability Foundation. 2022. *Spawning biomass (SB)*. Retrieved from: <u>https://www.iss-foundation.org/glossary/spawning-</u> <u>biomass/#:~:text=Spawning%20(stock)%20biomass,and%20are%20capable%20of%2</u> <u>Oreproducing (16/07/22)</u>.
- IUCN. 2019. Spiny Dogfish. Squalus acanthias. Retrieved from: https://www.iucnredlist.org/species/91209505/124551959 (10/08/22).
- Jac, R., Höffle, H., Albretsen, J., Jakobsdóttir, K., Staby, A., Søvik, G. & Junge, C. 2021. Of three sharks and one chimaera: varied habitat preferences across a latitudinal range revealed by coastal and offshore surveys. *Journal of Fish Biology*, 100(3):660-674.
- Jardim, E., Mosqueira, I., Osio, C., Scott, F., Casey, J. & Graham, N (eds.). 2016. Scientific, Technical and Economic Committee for Fisheries: monitoring the performance of the Common Fisheries Policy. *Joint Research Centre Technical Report* STECF-16-05-Corrigendum to STEFC 16-03. Luxembourg: Publications Office of the European Union.

- Jones, T.S. & Ugland, K.J. 2001. Reproduction of female spiny dogfish Squalus acanthias, in the Oslofjord. *Fisheries Bulletin*, 99:685-690.
- Judd, W.S., Campbell, C.S., Kellogg, E.A., Stevens, P.F. & Donoghue, M.J. 2007. Taxonomy. Plant Systematics: A phylogenetic Approach. 3rd edition, Sunderland: Sinauer Associates, USA.
- Kerr, L.A., Cadrin, S.X. & Kovach, A.I. 2014. Consequences of a mismatch between biological and management units on our perception of Atlantic cod off New England. *ICES Journal* of Marine Science, 71(6):1366-1381.
- Kousteni, V., Kasapidis, P., Kotoulas, G. & Megalofonou, P. 2015. Strong population genetic structure and contrasting demographic histories for the small-spotted catshark (*Scyliorhinus canicular*) in the Mediterranean Sea. *Heredity*, 114:333-343.
- Kousteni, V., Kasapidis, P., Kotoulas, G. & Megalofonou, P. 2016. Evidence of high genetic connectivity for the longnose spurdog *Squalus blainville* in the Mediterranean Sea. *Mediterranean Marine Science*, 17(2):371-383.
- Kousteni, V., Megalofonou, P., Dassenakis, M. & Stathopolou, E. 2006. Total mercury concentrations in edible tissues of two elasmobranch species from Crete (eastern Mediterranean Sea). *Cybium*, 30(4):119-123.
- Last, P.R., White, W.T. & Motomura, H. 2007. Part 6 Description of Squalus chlorolocus sp. nov., a new spurdog from Southern Australia, and the resurrection of S. montalbani Whitley. Retrieved from: <u>https://www.researchgate.net/profile/William-White-32/publication/235659643_Part_6_-</u> <u>A description of Squalus chloroculus sp nov a new spurdog from southern Au</u> stralia and the resurrection of S montalbani Whitley/links/0c960534494627cd4d0 00000/Part-6-A-description-of-Squalus-chloroculus-sp-nov-a-new-spurdog-fromsouthern-Australia-and-the-resurrection-of-S-montalbani-Whitley.pdf (20/07/22).
- Leeney, R.H. & Poncelet, P. 2015. Using fishers' ecological knowledge to assess the status and cultural importance of sawfish in Guinea-Bissau. *Aquatic Conservation: Marine and Freshwater Ecosystems*, 25(3):411-430.

- Lowe, W.H. & Allendorf, F.W. 2010. What can genetics tell us about population connectivity? *Molecular Ecology*, 19:3038-3051.
- Lynam, C.P., Llope, M., Möllman, C., Helaouët, P., Bayliss-Brown, A. & Stenseth, N.C. 2017. Interaction between top-down and bottom-up control in marine food webs. *PNAS*, 114(8):1952-1957.
- Mannini, A., Pinto, C., Konrad, C., Vasilakopoulos, P. & Winker, H. 2020. The Elephant in the Room: Exploring Natural Mortality Uncertainty in Statistical Catch at Age Models. *Frontiers in Marine Science*, 7:585654.
- Marouani, S., Chaaba, R., Kadri, H. & Saïdi, B. 2012. Taxonomic research on Squalus megalops (Macleay, 1881) and Squalus blainville (Risso, 1827) (Chondrychthyes: Squalidae) in Tunisian waters (central Mediterranean Sea). Scientia Marina, 76(1):97-109.
- McCully, S.R., Scott, F., Ellis, J.R. & Pilling, G.M. 2013. Productivity and susceptibility analysis: Application and suitability for data poor assessment of elasmobranchs in Northern European seas. *Collect. Vol. Sci. Pap. ICCAT*, 69(4):1679-1698.
- McEachran, J.D. & Branstetter, S. 1986. Squalidae. In: Whitehead, P.J.P, Bauchot, M.L., Hureau, J.C., Nielsen, J. & Tortonese, E (*eds.*). *Fishes of the North-eastern Atlantic and the Mediterranean*. UNESCO, Paris:128-147.
- McLennan, D.A. 2010. How to Read a Phylogenetic Tree. *Evolution: Education and Outreach*, 3:506-519.
- MedlinePlus. 2022. What are single nucleotide polymorphisms (SNPs)? Retrieved from: https://medlineplus.gov/genetics/understanding/genomicresearch/snp/#:~:text=Most% 20commonly%2C%20SNPs%20are%20found,by%20affecting%20the%20gene's%20f unction. (18/08/22).
- MEGA Software. No year. *Tamura-Nei distance*. Retrieved from: https://www.megasoftware.net/mega4/WebHelp/part_iv__evolutionary_analysis/com puting_evolutionary_distances/distance_models/nucleotide_substitution_models/hc_ta mura_nei_distance.htm (16/07/22).

- Mérillet, L., Pavoine, S., Kopp, D., Robert, M. & Mouchet, M. 2021. Biomass of slow life history species increases as local bottom trawl effort decreases in the Celtic Sea. *Journal of Environmental Management*, 290:112634.
- Meyer, L., Fox, A. & Huveneers, C. 2018. Simple biopsy modification to collect muscle samples from free-swimming sharks. *Biological Conservation*, 228:142-147.
- Milano, I., Babucci, M., Cariani, A., Atanassova, M., Bekkevold, D., Carvalho, G.R., Espiñeira, M., Fiorentino, F., Garofalo, G., Geffen, A.J., Hansen, J.H., Helyar, S.J., Nielsen, E.E., Ogden, R., Patarnello, T., Stagioni, M., Tinti, F. & Bargelloni, L. 2014. Outlier SNP markers reveal fine-scale genetic structuring across European hake populations (*Merluccius merluccius*). *Molecular Ecology*, 23:118-135.
- Moftah, M., Abdel-Aziz, S.H., Elramah, S. & Favereaux, A. 2011. Classification of Sharks in the Egyptian Mediterranean Waters Using Morphological and DNA Barcoding Approaches. *PLoS One*, 6(11):e27001.
- Mäntyniemi, S., Kuikka, S., Rahikainen, M., Kell, L.T. & Kaitala, V. 2009. The value of information in fisheries management: North Sea herring as an example. *ICES Journal of Marine Science*, 66(10):2278-2283.
- Nakabo, T. 2013. Fishes of Japan with Pictorial Keys to the Species. 3rd edition, Tokai University Press, Japan.
- National Human Genome Research Institute. 2022a. *Allele*. Retrieved from: https://www.genome.gov/genetics-glossary/Allele (16/07/22).
- National Human Genome Research Institute. 2022b. *Chromosome*. Retrieved from: <u>https://www.genome.gov/genetics-glossary/Chromosome</u> (16/07/22).
- National Human Genome Research Institute. 2022c. DNA Replication. Retrieved from: <u>https://www.genome.gov/genetics-glossary/DNA-</u> <u>Replication#:~:text=Definition&text=D</u> NA%20replication (16/07/22).
- National Human Genome Research Institute. 2022d. *Founder Effect*. Retrieved from: https://www.genome.gov/genetics-glossary/Founder-Effect (16/07/22).

- National Human Genome Research Institute. 2022e. *Genetic Marker*. Retrieved from: <u>https://www.genome.gov/genetics-glossary/Genetic-</u> <u>Marker#:~:text=A%20genetic%20marker%20is%20a,tend%20to%20be%20inherited</u> <u>%20together</u> (16/07/22).
- National Human Genome Research Institute. 2022f. *Genotype*. Retrieved from: https://www.genome.gov/genetics-glossary/genotype (16/07/22).
- NatureEducation.2014.Genome.Retrievedfrom:https://www.nature.com/scitable/definition/genome-43/(09/08/22).
- Nature Education. 2022. *Random genetic drift/Genetic drift*. Retrieved from: <u>https://www.nature.com/scitable/definition/genetic-drift-201/</u> (19/08/22).
- NatureEducation.2022b.Populationbottleneck.Retrievedfrom:https://www.nature.com/scitable/definition/population-bottleneck-300/#:~:text=A%20population%20bottleneck%20is%20an,in%20the%20deaths%20of%20organisms.(16/07/22).
- Naylor, G.J.P., Caira, J.N., Jensen, K., Rosana, K.A.M., Straube, N. & Lakner, C. 2012.
 Elasmobranch Phylogeny: A Mitochondrial Estimate Based on 595 Species. In: Carr, J.C. *Biology of Sharks and Their Relatives*. 2nd edition, CRC Press. 26pp.
- Nazareno, A.G., Bemmels, J.B., Dick, C.W. & Lohmann, L.G. 2017. Minimum sample sizes for population genomics: an empirical study from an Amazonian plant species. *Molecular Ecology Resources*, doi:10.1111/1755-0998.12654.
- Nielsen, E.E., Hemmer-Hansen, J., Larsen, P.F. & Bekkevold, D. 2009. Population genomics of marine fishes: identifying adaptive variation in space and time. *Molecular Ecology*, 18:3128-3150.
- NOAA Fisheries. 2012. Fish Stocks Assessment 101: Part 2 A Closer Look at Stock Assessment Models. Retrieved from: <u>https://www.fisheries.noaa.gov/feature-story/fish-</u> stock-assessment-101-part-2-closer-look-stock-assessment-models (16/07/22).

- NOAA Fisheries. 2022. *Age and Growth*. Retrieved from: <u>https://www.fisheries.noaa.gov/national/science-data/age-and-growth#:~:text=Otoliths</u> %20are%20part%20of%20the.outer%20surface%20around%20a%20core. (16/07/22).
- O'Hea, B., Davie, S., Johnston, G. & O'Dowd, L. 2020. Assemblages of deepwater shark species along the north east Atlantic continental slope. *Deep Sea Research Part I: Oceanographic Research Papers*, 157:103207.
- Oddone, M.C., Paesch, L. & Norbis, W. 2015. Population structure of the piked dogfish *Squalus acanthias* (Elasmobranchii: Squalidae), with preliminary reproductive observations. *Ichthyological Research*, 62(4):463-473.
- OSPAR Commission. 2022a. *The North-East Atlantic*. Retrieved from: https://www.ospar.org/convention/the-north-east-atlantic (09/08/22).
- OSPAR Commission. 2022b. *About OSPAR*. Retrieved from: <u>https://www.ospar.org/about</u> (09/08/22).
- Ovegård, M., Högvall, J., Ovegård, M., Wikström, A. & Wennhage, H. 2022. Previously undocumented relationship between spiny dogfish *Squalus acanthias* and juvenile Atlantic horse mackerel *Trachurus trachurus* revealed by stereo-BRUV. *Environmental Biology of Fishes*, 105:453-458.
- Ovenden, J.R., Berry, O., Welch, D.J., Buckworth, R.C. & Dichmont, C.M. 2013. Ocean's eleven: a critical evaluation of the role of population, evolutionary and molecular genetics in the management of wild fisheries. *Fish and Fisheries*, 16(1):125-159.
- Pajuelo, J.G., García, S., Lorenzo, J.M. & González, J.A. 2011. Population biology of the shark, Squalus megalops, harvested in the central-east Atlantic Ocean. Fisheries Research, 108(1):31-41.
- Palsbøll, P.J., Berube, M. & Allendorf, F.W. 2007. Identification of management units using population genetic data. *Trends in Ecology & Evolution*, 22:11-16.
- Parton, K.J., Galloway, T.S. & Godley, B.J. 2019. Global review of shark and ray entanglement in anthropogenic marine debris. *Endangered Species Research*, 39:173-190.

- Parton, K.J., Godley, B.J., Santillo, D., Tausif, M., Omeyer, L.C.M. & Galloway, T.S. 2020. Investigating the presence of microplastics in demersal sharks of the North-East Atlantic. *Scientific Reports*, 10:12204.
- Pawson, M.J., Ellis, J. & Dobby, H. 2009. The evolution and management of spiny dogfish (spurdog) fisheries in the Northeast Atlantic. In: Gallucci, V.F., McFarlane, G.A. & Bargamann, G.C. (eds.). Biology and Management of Spiny Dogfish Sharks. American Fisheries Society, USA:373-390.
- Pfleger, M.O., Grubbs, R.D., Cotton, C.F. & Daly-Engel, T.S. 2018. *Squalus clarkae* sp. Nov, a new dogfish shark from the Northwest Atlantic Gulf of Mexico, with comments on the *Squalus mitsukurii* species complex. *Zootaxa*, 4444:101-119.
- Piñeiro, C.G., Casas, M. & Bañón, R. 2001. The deep-water fisheries exploited by Spanish fleets in the Northeast Atlantic: a review of the current status. *Fisheries Research*, 51(2-3):311-320.
- Pirog, A., Jaquemet, S., Ravigné, V., Cliff, G., Clua, E., Holmes, B.J., Hussey, N.E., Nevill, J.E.G., Temple, A.J., Berggren, P., Vigliola, L. & Magalon, H. 2019. Genetic population structure and demography of an apex predator, the tiger shark *Galeocerdo cuvier*. *Ecology and Evolution*, 9(10):5551-5571.
- Pita, A., Casey, J., Hawkins, S.J., Ruiz-Villareal, M., Gutiérrez, M.J., Cabral, H., Carocci, F., Abaunza, P., Pascual, S. & Presa, P. 2016. Conceptual and practical advances in fish stock delineation. *Fisheries Research*, 173(3):185-193.
- Pita, A., Pérez, M., Balado, M. & Presa, P. 2013. Out of the Celtic cradle: the genetic signature of European hake connectivity in south-western Europe. *Journal of Sea Research*, 93:90-100.
- Pruett, C. & Winker, K. 2008. The effects of sample size on population genetic diversity estimates in song sparrows *Melospiza melodia*. *Journal of Avian Biology*, 39(2):252-256.

- Quaeck, K. 2017. Stable isotope analysis of fish eye lenses: reconstruction of onthogenetic trends in spatial and trophic ecology of elamosbranchs and deep-water teleosts. *University of Southampton*, Doctoral Thesis, 209pp.
- Ramírez-Amaro, S., Ordines, F., Picornell, A., Castro, J.A., Ramon, C., Massutí, E. & Terrasa,
 B. 2018. The evolutionary history of Mediterranean Batoidea (Chondrychthyes: Neoselachii). *Zoologica Scripta*, 47(6):686-698.
- Rasmussen, R.S., Morrisey, M.T. & Hebert, P.D.N. 2009. DNA barcoding of commercially important salmon and trout species (*Oncorhynchus* and *Salmo*) from North America. *Journal of agricultural and food chemistry*, 57:8379-8385.
- Regjeringen. 2015. *Food security*. Retrieved from: <u>https://www.regjeringen.no/en/topics/ food-</u> fisheries-and-agriculture/mat/innsikt/matsikkerhet/id2357158/ (16/07/22).
- Reiss, H., Hoarau, G., Dickey-Collas, M. & Wolff, W.J. 2009. Genetic population structure of marine fish: mismatch between biological and fisheries management units. *Fish and Fisheries*, 10(4):361-395.
- Rindorf, A., Gislason, H., Burns, F., Ellis, J.R. & Reid, D. 2020. Are fish sensitive to trawling recovering in the Northeast Atlantic? *Journal of Applied Ecology*, 57(10):1936-1947.
- Rochitti-Boza, B. 2022. Genetic diversity and kinship analysis in Squalus acanthias (Chondrychthyes: Squalidae) in the Atlantic Ocean, using SNPs. Master's thesis, Universidade Estaudal Paulista "Julio de Mesquita Filho", Brazil. 29pp.
- Rodrigues-Domingues, R., Silva-Hilsdorf, A.W. & Fazzano-Gadig, O.B. 2018. The importance of considering genetic diversity in shark and ray conservation policies. *Conservation Genetics*, 19:501-525.
- Saillant, E., Renshaw, M.A., Gatlin, D.M., Neill, W.H., Vega, R.R. & Gold, J.R. 2009. An experimental assessment of genetic tagging and founder representation in hatcheryreared red drum (*Sciaenops ocellatus*) used in stock assessment. *Journal of Applied Ichthyology*, 25:108-113.

- Serena, F., Papaconstantinou, C., Relini, G., De Sola, L.G. & Bertrand, J.A. 2009. Distribution and Abundance of Spiny Dogfish in the Mediterranean Sea Based on the Mediterranean International Trawl Survey Program. *Biology and Management of Dogfish Sharks*:139-149.
- Silva, J.F. & Ellis, J.R. 2019. Bycatch and discarding patterns of dogfish and sharks taken in English and Welsh commercial fisheries. *Journal of Fish Biology*, 94(6):966-980.
- Simpfendorfer, C.A. & Dulvy, N.K. 2017 Bright spots of sustainable shark fishing. *Current Biology*, 27(3):R97-R98.
- Snape, J.R., Maund, S.J., Pickford, D.B. & Hutchinson, T.H. 2004. Ecotoxicogenomics: the challenge of integrating genomics into aquatic and terrestrial ecotoxicology. *Aquatic Toxicology*, 67:143-154.
- Song, H., Buhay, J.E., Whiting, M.F. & Crandall, K.A. 2008. Many species in one: DNA barcoding overestimates the number of species when nuclear mitochondrial pseudogenes are coamplified. *Proceedings of the National Academy of Sciences*, 105(36):13486-13491.
- Spaet, J.L.Y., Jabado, R.W., Henderson, A.C., Moore, A.B.M. & Berumen, M.L. 2015. Population genetics of fours heavily exploited shark species around the Arabian Peninsula. *Ecology and Evolution*, 5(12):2317-2332.
- Stevens, J., Walker, T., Cook, S. & Fordham, S. 2005. Threats faced by chondrichthyan fishes. In: Fowler, S., Cavanagh, R. & Camhi, M (eds.). Sharks, Rays, Chimaeras: The Status of the Chondrichthyan Fishes. IUCN Species Survival Commission Shark Specialist Group, Switzerland & UK. pp. 48-57.
- Stevens, J.D., Bonfil, R., Dulvy, N.K. & Walker, P.A. 2000. The effects of fishing on sharks, rays, and chimaeras (chondrychthyans), and the implications for marine ecosystems. *ICES Journal of Marine Science*, 57:476-494.
- Struck, T.H. & Cerca, J. 2019. Cryptic Species and Their Evolutionary Significance. In: eLS, John Wiley & Sons. <u>https://doi.org/10.1002/9780470015902.a0028292</u>.

- Templeman, W. 1976. Transatlantic Migrations of Spiny Dogfish (*Squalus acanthias*). Journal of the Fisheries Board of Canada, 33(11):2605-2609.
- Thorburn, J., Jones, R., Neat, F., Pinto, C., Bendall, V., Hetherington, S., Bailey, D.M., Leslie, N. & Jones, C. 2018. Spatial versus temporal structure: Implications of inter-haul variation and relatedness in the Northeast Atlantic spurdog *Squalus acanthias*. *Aquatic Conservation: Marine and Freshwater Ecosystems*, 28(5):1167-1180.
- Thorburn, J., Neat, F., Bailey, D.M., Noble, L.R. & Jones, C.S. 2015. Winter residency and site association in the Critically Endangered spurdog Squalus acanthias. Marine Ecology Progress Series, 526:113-124.
- Tsykun, T., Rellstab, C., Dutech, C., Sipos, G. & Prospero, S. 2017. Comparative assessment of SSR and SNP markers for inferring the population genetic structure of the common fungus *Armillaria cepistipes*. *Heredity*, 119:371-380.
- Tubman, L., Muigua, K. & Muthama, N. 2021. Assessment of the Influence of Beach Management Units on Fisheries Governance in Magingo Island, Kenya. *Journal of Sustainability, Environment and Peace*, 4(2):47-57.
- United Nations Economic and Social Commission for Western Asia. 2022. *Exploitation rate*. Retrieved from: <u>https://archive.unescwa.org/exploitation-rate</u> (16/07/22).
- Université de Liége. 2014. *Trophic network*. Retrieved from: <u>https://www.reflexions.uliege.be/cms/c_40614/en/trophic-network</u> (16/07/22).
- Uriarte, A., Zarauz, L., Aranda, M., Santurtún, M., Iriondo, A., Berthou, P., Castro-S.-Delayat,
 J., Falcón, J.M., García, J., Gaspar, M., González, J.F., Jiménez, S., Lordan, C.,
 Morandeau, G., Sanchez, F., Santamaría, M.T.G. & Villegas, N. 2014. Guidelines for
 the definition of operational management units. *AZTI Report of Project GEPETO*. 69pp.
- Veríssimo, A., McDowell, J.R. & Graves, J.E. 2010. Global population structure of the spiny dogfish *Squalus acanthias*, a temperate shark with an antitropical distribution. *Molecular Ecology*, 19(8):1651-1662.

- Veríssimo, A., McDowell, J.R. & Graves, J.E. 2011. Population structure of a deep-water squaloid shark, the Portuguese dogfish (*Centroscymnus coelolepis*). *ICES Journal of Marine Science*, 68(3):555-563.
- Veríssimo, A., Zaera-Perez, D., Leslie, R., Iglésias, S.P., Séret, B., Grigoriou, P., Sterioti, A., Gubili, C., Barría, C., Duffy, C., Hernández, S., Batjakas, I.E. & Griffiths, A.M. 2016.
 Molecular diversity and distribution of eastern Atlantic and Mediterranean dogfishes *Squalus* highlight taxonomic issues in the genus. *Zoologica Scripta*, 46(4):414-428.
- Verma, A.S. & Singh, A. 2020. Animal Biotechnology: Models in Discovery and Translation. 2nd edition, Elsevier, USA.
- Viana, S., de Carvalho, M.R. & Gomes, U. 2016. Taxonomy and morphology of species of the genus Squalus Linnaeus, 1758 from the Southwestern Atlantic Ocean (Chondrychthyes: Squaliformes: Squalidae). *Zootaxa*, 4133(1):1-89.
- Vince, M.R. 1991. Stock identity in spurdog (*Squalus acanthias* L.) around the British Isles. *Fisheries Research*, 12:341-354.
- Walls, R.H.L. & Dulvy, N.K. 2021. Tracking the rising extinction risk of sharks and rays in the Northeast Atlantic Ocean and Mediterranean Sea. *Scientific Reports*, 11:15397.
- Waples, R.S. & Gaggiotti, O. 2006. What is a population? An empirical evaluation of some genetic methods for identifying the number of gene pools and their degree of connectivity? *Molecular ecology*, 15:1419-1439.
- Williams, T., Helle, K. & Aschan, M. 2008. The distribution of chondrychthyans along the northern coast of Norway. *ICES Journal of Marine Science*, 65:1161-1174.
- Williamson, M.J., Tebbs, E.J., Dawson, T.P. & Jacoby, D.M.P. 2019. Satellite Remote Sensing in Shark and Ray Ecology, Conservation and Management. *Frontiers in Marine Science*, 6:10.3389.
- World Health Organization (WHO). 2022. Genetics versus genomics. Retrieved from: <u>https://web.archive.org/web/20040630170807/http://www.who.int/genomics/genetics</u> <u>VSgenomics/en/</u> (16/07/22).

- Worm, B., Davis, B., Kettemer, L., Ward-Paige, C.A., Chapman, D., Heithaus, M.R., Kessel, S.T. & Gruber, S.H. 2013. Global catches, exploitation rates, and rebuilding options for sharks. *Marine Policy*, 40:194-204.
- WWF. 2011. Common Fisheries Policy Reform: Getting MSY Right. Retrieved from: http://awsassets.panda.org/downloads/wwf_msy_oct2011_final.pdf (16/07/22).
- Ying, Y., Chen, Y., Lin, L. & Gao, T. 2011. Risks of ignoring fish population spatial structure in fisheries management. *Canadian Journal of Fisheries and Aquatic Sciences*, 68(12):2101-2120.
- Ziadi-Künzli, F., Soliman, T., Imai, H., Sakurai, M., Maeda, K. & Tachihara, K. 2020. Reevaluation of deep-sea dogfishes (genus *Squalus*) in Japan using phylogenetic inference. *Deep Sea Research Part I Oceanographic Research Papers*, 160(1324):103261.

7 Appendix

Appendix Table I. References from the literature from which the sequences for *S. acanthias* were extracted and downloaded. These references only include sequences for the NADH2 marker.

Isolate/Voucher	Sequence Length	Genbank accession	Literature Reference	Area	Aim of the study
		no.			
Haplotype 1 to 12	486bp.	MT263520- MT263531	Gračan, R., Lazar, B., Zupan, S. & Bužan, E. 2020. Genetic characterisation of the spiny dogfish <i>Squalus</i> <i>acanthias</i> in the Adriatic Sea: evidence for high genetic diversity and an Atlantic-South Pacific origin. <i>Marine and</i> <i>Freshwater Research</i> , 72(1):131-139.	Adriatic Sea	Genetic diversity and structure
Haplotype 1 to 103	566 bp.	JQ035532- JQ035634	Veríssimo, A., McDowell, J.R. & Graves, J.E. 2010. Global population structure of the spiny dogfish <i>Squalus acanthias</i> , a temperate shark with an antitropical distribution. <i>Molecular Ecology</i> , 19(8):1651-1662.	North and South Pacific and Atlantic Oceans	Global genetic population structure
G12016	954 bp.	MG913596	Ramírez-Amaro, S., Ordines, F., Picornell, A., Castro, J.A., Ramon, C., Massutí, E. & Terrasa, B. 2018. The evolutionary history of Mediterranean Batoidea (Chondrychthyes:	Mediterranean Sea	Bathoid phylogeny

			Neoselachii). Zoologica			
			<i>Scripta</i> , 47(6):686-698.			
-South Africa	526 bp.	-KX949765	Veríssimo, A., Zaera-Perez,	Eastern	Taxonomy	
#323		-KX949764	D., Leslie, R., Iglésias, S.P.,	Atlantic,	of the	
			Séret, B., Grigoriou, P.,	Mediterranean	genus	
-Gulf of Lion		-KX949751	Sterioti, A., Gubili, C.,	Sea	Squalus	
#PS280212		-KA747751	Barría, C., Duffy, C.,			
-Gulf of Lion		-KX949750	Hernández, S., Batjakas,			
+Guil 01 Lloii #LL101111			I.E. & Griffiths, A.M. 2016.			
#LL101111			Molecular diversity and			
-Gulf of Lion			distribution of eastern			
#LL010312			Atlantic and Mediterranean			
			dogfishes Squalus highlight			
			taxonomic issues in the			
			genus. Zoologica Scripta,			
			46(4):414-428.			
Bio-material	1044 bp.	JQ518978	Naylor, G.J.P., Caira, J.N.,	Atlantic	Taxonomy	
GN6336			Jensen, K., Rosana,	Ocean, USA		
			K.A.M., Straube, N. &			
			Lakner, C. 2012.			
			Elasmobranch Phylogeny:			
			A Mitochondrial Estimate			
			Based on 595 Species. In:			
			Carr, J.C. Biology of Sharks			
			and Their Relatives. 2 nd			
			edition, CRC Press. 26pp.			
<u>0027</u> 025	520 1	MC(54014			The second	
Sac_037, 036,	529 bp.,	MG654814.	Daly-Engel, T.S., Koch, A.,	West Pacific	Taxonomy	
035, 034	476 bp.	1, MC(54812	Anderson, J.M., Cotton,	Ocean		
		MG654813.	C.F. & Dean-Rubbs, R.			
		1,	2018. Description of a new			
		MG654812.	deep-water dogfish shark			
		1, MC(54911	from Hawaii, with			
		MG654811.	comments on the Squalus			
		1	mitsukurii species complex			

	iı	the	West	Pacific.	
	Z	Zootaxa, 798:135-157.			

