University of Memphis

University of Memphis Digital Commons

Higher Education County Profiles

Higher Education Commission

1-1-2023

2023 Higher Education County Profile, Washington County

Tennessee. Higher Education Commission.

Follow this and additional works at: https://digitalcommons.memphis.edu/govpubs-tn-higher-education-commission-higher-education-county-profiles

Recommended Citation

Tennessee. Higher Education Commission., "2023 Higher Education County Profile, Washington County" (2023). *Higher Education County Profiles*. 14.

https://digital commons.memphis.edu/govpubs-tn-higher-education-commission-higher-education-county-profiles/14

This Annual Report is brought to you for free and open access by the Higher Education Commission at University of Memphis Digital Commons. It has been accepted for inclusion in Higher Education County Profiles by an authorized administrator of University of Memphis Digital Commons. For more information, please contact khggerty@memphis.edu.



2023 Higher Education County Profile

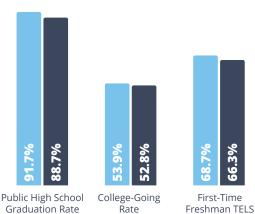
Washington County

Community Education Snapshot





Tennessee





ACT Scores

Note: 2021 Public High School Graduation Rate and 2021 Average ACT Scores provided by

TDOE. 2021 College-Going Rate and TELS Recipient Rate for Fall 2021 provided by THEC.

Recipient Rate

Top Colleges Selected by 2021 High **School Graduates**

- 1. East Tennessee State University 184
- 2. Northeast State Community College 174
- 3. UT Knoxville 54
- 4. Milligan University 21
- 5. Tennessee Technological University 14



Top 5 In-Demand Occupations by Highest Median Earnings and Local Workforce Development Area (LWDA)

- 1. Veterinarians
- 2. Mechanical Engineers
- 3. Civil Engineers
- 4. Engineers, All Other
- 5. Electronics Engineers, Except Computer

Note: 2022 Top Occupations are identified annually in the <u>THEC Supply and Demand Report</u>, using data provided by TN Department of Labor and Workforce Development and TN Department of Economic and Community Development. This list represents top five occupations ordered by median mid-career wage. Additional in-demand occupations in the LWDA can be found on THEC's website. For more information on these careers, see O*NET Code Connector.

Education Attainment Rate (age 25-64)	County	TN
Adults with HS+	91.7%	89.9%
Adults with Some College, No Degree	20.8%	21.0%
Adults with Associate or higher	42.6%	38.0%
Adults with Bachelor's or higher	35.2%	29.8%

Socioeconomic Profile	County	TN
Share of Population in Poverty	15.2%	14.6%
Unemployment Rate	4.8%	5.3%
Population Ages 25-64	65,506	3,542,283
Rate of Population Growth (2020-2022)	1.6%	1.7%
Population Projections (2022-2032)	6.1%	7.2%
Median Household Income	\$48,923	\$54,833

75.6%

filed the FAFSA in 2021-22 as compared to 77.9% overall in Tennessee.

Note: Overall filing rate for the 2021-22 FAFSA.

53.9%

of the class of 2021 in the county enrolled in college immediately following high school, compared to **71.3%** of the class of 2016.

additional students must enroll in college to increase the college-going rate by 5 percentage points.

designated VETS Campuses serve the county: East Tennessee State University, Northeast State Community College

17.5

financial aid outreach hours spent in 2021-22 with **442** attendees. An additional 25 hours were invested statewide serving an additional 1,733 Tennesseans.

Tennessee Student Assistance Corporation (TSAC) **Outreach Specialist**

Tennessee Reconnect Navigator

Erika Adams erika.adams@tn.gov

Whitney McLaughlin whitney.mclaughlin@tn.gov

Tennessee Student Assistance Award

O I





7,431 FAFSAs Filed

1,490 Awards

\$2,332,264

Awarded

The TSAA is a state-funded grant program. This scholarship provides non-repayable need-based financial assistance to undergraduate students who are residents of Tennessee. TSAA Awardees must be enrolled or accepted for enrollment, at least part-time, at a public or an eligible non-public postsecondary institution in Tennessee and have an Expected Family Contribution below the eligibility threshold.

Total awarded during 2021-22 academic year.





Scholarship

HOPE Scholarship

HOPE with GAMS

HOPE with Aspire

Dual Enrollment Grant

HOPE Foster Care Grant

Total Amount Awarded

Non-Traditional Student Scholarship

Wilder-Naifeh Technical Skills Grant

Access Award

Tennessee Education Lottery

Scholarship Recipients



Recipients

1,008

282

377

<10

531

<10

13

134

\$8,462,147

971

Promise

public high school seniors applied for Tennessee Promise in the 2020-21 school year. **26.7%** of those applicants enrolled as part of the Tennessee Promise program in the 2021-22 school year.

332

grant applications for Tennessee Reconnect were received for the 2021-22 school year. A total of **173** Reconnectors were served by Tennessee Reconnect Communities.

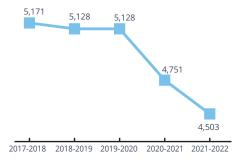
6

schools participated in Path to College, which provides resources and information to students, building a collegegoing culture in their schools.


417

high school seniors in the 2020-21 school year received a Dual Enrollment Grant at a public college or university. **71.5%** of those students enrolled in public postsecondary in the 2021-22 school year.

Undergraduate Enrollment



Undergraduate Degree Completion



These graphs represent TCATs, public community colleges, and universities.

Grant Programs in Washington County

Doctoral Scholars - East Tennessee State University - \$20,625 In partnership with participating institutions, the Doctoral Scholars grant provides tuition assistance, academic support funds, and professional mentoring for minority students pursuing doctoral research degrees, in order to increase the number of minority faculty members at Tennessee colleges and universities.

GIVE 2.0 Community Grants - TCAT Elizabethton - Northeast Tennessee STEM to Work - \$1,000,000 The Governor's Investment in Vocational Education (GIVE) is designed to foster long-term regional partnerships between Tennessee Colleges of Applied Technology (TCATs), community colleges, industry, economic development/workforce agencies, and K-12 to identify and address "skills gaps" in local workforce pools. Through a competitive grant process, grants of up to \$1 million were made available to local collaboratives for periods of up to thirty (30) months to facilitate the development and implementation of employer-driven career pathways that include both K-12 local education agencies (LEAs) and higher education institutions.

SPARC Grants - \$95,158 Supporting Postsecondary Access in Rural Communities (SPARC) grants provide funds for K-12 Career and Technical Education Departments to align program offerings to industry needs and postsecondary education, increase early postsecondary opportunities, and increase work-based learning opportunities.

Veterans Reconnect Grant - East Tennessee State University - \$63,288 - 983 Students Served

Veterans Reconnect Grant - Northeast State Community College - \$63,288 - 770 Students Served
The FY 2023-25 competitive Veteran Reconnect Grant allowed institutions to propose research measures
supporting Student Veterans and military families in higher education. Research can include analyzing peer
mentor programs or tutoring services, veterans resource centers, and the transition out of the military life
onto campus.

Veterans Reconnect Grant - Northeast State Community College - \$30,000 - 795 Students Served
The FY 2021-23 competitive Veteran Reconnect Grant gave all Tennessee Board of Regent institutions the
capability to provide Student Veterans and military family members a one-time Military Transition Grant of
up to \$300. The micro-grant will assist those students with a financial need in hopes that they persist in their
academic studies. More opportunities to fund veteran education initiatives are currently being planned.