

### **European Journal of Open Education and E-learning Studies**

ISSN: 2501-9120

ISSN-L: 2501-9120 Available on-line at: <u>www.oapub.org/edu</u>

DOI: 10.46827/ejoe.v8i3.5026 Volume 8 | Issue 3 | 2023

# M-LEARNING APPLICATION IN TEACHING BADMINTON FOR PHYSICAL EDUCATION STUDENTS IN VIETNAM

Nguyen The Luong<sup>1i</sup>, Vo Thi Phuong Linh<sup>2</sup>

<sup>1</sup>HCMC University of Physical Education and Sports, 639 Nguyen Trai District 5, Ho Chi Minh City, Vietnam <sup>2</sup>HCMC University of Foreign Languages – Information Technology (HUFLIT), 828 Su Van Hanh, Ward 13, District 10, Ho Chi Minh City, Vietnam

#### **Abstract:**

The article evaluates the efficacy of M-learning in instructing the Badminton course for K14 university students at the University of Sports and Physical Education in Ho Chi Minh City, Vietnam. Utilizing an experimental design, it contrasts the outcomes of two groups: the K13 students who were taught through conventional face-to-face methods and the K14 students who engaged in blended learning. Both groups were exposed to identical content and assessment procedures. The findings indicate that students in the blended learning approach outperformed their peers in the traditional setting. The study also delves into resource utilization and collects feedback from learners, underscoring the advantages of M-learning in Badminton instruction.

**Keywords:** blended learning, LCMS, M-learning badminton, physical education

#### 1. Introduction

In recent years, Mobile Learning (M-learning) for training and management has become a trend in large universities in Vietnam. With numerous remarkable advantages, it has significantly transformed the process of self-learning due to its personalized capabilities, effectively meeting learners' educational activities. Alongside technological advancements, the creation of modern M-learning environments and the development of online teaching content are evolving to be more accessible to learners. This learning model brings flexibility to both learning and teaching, seemingly erasing the constraints of time and space in modern M-learning [1]. In an era where higher education budgets prioritize new expenditures, utilizing resources available from students can substantially

.

<sup>&</sup>lt;sup>i</sup> Correspondence: <u>luongtn@upes.edu.vn</u>

reduce investment costs for equipment and maintenance, while enhancing the quality of education through efficient utilization.

While many universities across the country have made considerable strides in utilizing mobile devices owned by learners for training and management, this domain remains relatively novel in the field of physical education at sports training institutions nationwide. Transmitting foundational and specialized knowledge is primarily carried out through direct teaching efforts. After classroom sessions, learners often struggle to review the covered content and encounter difficulties accessing the materials that instructors aim to deliver. Additionally, instructors are unable to assess learners' self-study progress beyond classroom hours. Given these reasons, M-learning emerges as an ideal solution for elevating the quality of physical education, both in specific fields and for sports education in Vietnam. Consequently, our study focuses on "Assessing the Application of M-learning in Teaching the Badminton Course for K14 University Students at the University of Sports and Physical Education in Ho Chi Minh City."

#### 2. Literature Review

Blended Learning Blended learning can be defined as the combination of various pedagogical methods or teaching approaches, such as self-paced learning, cooperative learning, and traditional in-class teaching [2]–[4]. This structured education program involves learners engaging with content through digital and online mediums. Although blended learning relates to aspects of both traditional in-person and online learning, the two are not mutually exclusive [5]. Instead, this learning format combines approaches from both realms into a continuous learning method that intertwines activities [6]–[10]. Other researchers highlight the 'meaningful combination' between online and in-person learning [2], [11]–[13], asserting that blended learning isn't a singular linear approach to teaching. Technologically, blended learning encompasses a range of educational technologies that allow students to learn completely outside the classroom and interact with the curriculum through an online learning management system [5]. Though there are varying opinions on what should fall under the scope of blended learning, some notable characteristics include:

- Blended learning combines online learning forms with offline interaction [8], [12],
  [14].
- This approach enhances learners' independent work capabilities, enabling them to self-study and utilize materials and resources according to their preferences [10], [15], [16].
- Interactions among learners in online courses are crucial. The success of students participating in online classes heavily relies on their engagement with others in the online environment [6], [17].
- Learner support for online activities is essential. Instructors involved in these programs typically offer necessary help and assistance via both offline meetings and online solutions [6], [18].

Given the specifics of physical education, we chose a blended online teaching format that combines both online and in-person learning. Online learning focuses on theoretical content, while face-to-face sessions concentrate on practical components. In other research, [1], [19]–[21], classic researchers concerned with instructional effects on learner writing performance, explored integrating a Learning Management System (LMS) like Moodle into an English writing program based on a constructivist pedagogical approach. By deploying Moodle's content management system (CMS) technologies into the writing course, instructors benefited in terms of organization, implementation, distribution, communication, and evaluation. Sharing similar concerns, [19] examined Moodle's application in establishing a mixed badminton training course at the University of Sports and Physical Education in Ho Chi Minh City. Their findings revealed Moodle to be a powerful tool in teaching and learning. Through Moodle's writing tool, instructors can effectively coordinate teaching materials, develop communication channels, and collect student profiles via comprehensive statistical reports.

### 3. Methodology

In the design of our study, we were dedicated to ensuring that our methodological approach was both comprehensive and rigorous. To achieve this, we integrated a variety of research techniques, including data synthesis, where multiple sources of information were compiled to provide a cohesive picture; in-depth analysis, where the gathered data was broken down to identify patterns and insights; personal interviews, which allowed us to gain qualitative insights directly from individuals; and robust statistical evaluations, where data was tested for validity, significance, and correlation.

Our study's participants were categorized into two distinct but equally vital groups. The first of these was the experimental group. This group was predominantly made up of K14 university students, with the total number reaching 181. They were exposed to a novel blended learning approach. When dealing with the theoretical component of their course, these students relied heavily on online resources. The knowledge they acquired was then assessed through a specialized online platform known as dosports.online. However, recognizing the importance of practical application and hands-on experience, the practical component was structured differently. Instead of online sessions, these students were brought together in offline settings, allowing for direct interaction, feedback, and experiential learning.

Contrastingly, the control group was rooted in the traditional educational approach. This group comprised K13 university students and had a slightly smaller total of 174 participants. Their entire learning journey, encompassing both the theoretical and the practical segments of the course, revolved around in-person teachings. Through this method, students experienced a uniform and consistent classroom atmosphere, benefiting from real-time interactions, spontaneous discussions, and immediate feedback from educators. The face-to-face nature of this group's learning ensured that they

remained embedded in the conventional classroom experience, making it an ideal control for comparing against the blended learning approach of the experimental group.

#### 4. Results and Discussion

clk16 Triết-K14

> QLNN GDHDC-

CLPT-K14

# 4.1 Evaluation of the Exploitation Level of the Badminton Course for K14 University Students in the dosports.online System

To assess the level of course exploitation, we extracted information from the ten courses with the highest data utilization rates within the dosports.online online learning management system during the teaching period. The results are presented in Table 1.

**Table 1:** Statistical Table of the Top 10 Courses with the Highest Average Interaction Rates on the System

No	Courses	Activities	No of participants	Average	
1	CLPT-K14	204957	181	1132.4	
2	GDHDC-ÐHK15	176800	467	378.6	
3	QLNN	103681	531	195.3	
4	Triết – K14	100743	203	496.3	
5	clk16	75051	270	278.0	
6	TTHCM -K15	68842	238	289.3	
7	PLĐC ĐHK15	67801	439	154.4	
8	CHXHKH - K15FGHIJ	61001	448	136.2	
9	BCDHK15	57279	448	127.9	
10	TLHDC K15 - L1	55443	306	181,2	

BCDHK15 127.9 CHXHKH -... 136.2 PLĐC ĐHK15 154.4 TTHCM -K15 289.3

378.6

496.3

**Chart 1:** Average Interaction Rates of the Top 10 Courses in the System

Based on the statistics, we can observe that the Badminton Course for K14 University Students (denoted as CLPT-K14) demonstrates the highest level of interaction compared to all other courses on the system. This course has garnered 212,185 interactions among 181 users (participants). The average interactions per user account on

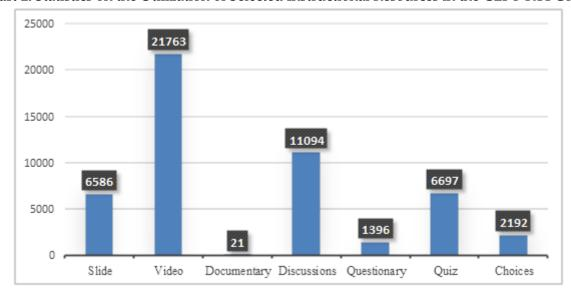
the system amount to 1,451.4 interactions/user, which is three times higher than the Triet Course for K14 (496.3 interactions/user).

To gain a deeper understanding of the interaction level within the course, we conducted an examination of the utilization of several instructional resources within the curriculum. The statistical outcome of interaction frequency is displayed in Table 2.

1021	Table 2. Statistics of the Stinzation of Science and Instructional Resources in the CELL 1 X11 Course									
No	Resources	No	Activities	Average (n=181)						
1	Slides	6	6586	35						
2	Videos	21	21763	115						
3	Documentaries	9	21	0						
4	Discussions	9	11094	59						
5	Questionary	2	1396	7						
6	Quiz	6	6697	35						
7	Choice	6	2192	12						

Table 2: Statistics on the Utilization of Selected Instructional Resources in the CLPT-K14 Course





The table of statistics on the utilization level of learning resources reveals the following:

- Regarding learning materials: The utilization level of learning materials is not uniform. Learners primarily focus on video materials with 21,763 interactions, averaging 115 interactions per learner. Reading materials, on the other hand, are scarcely utilized with only 21 interactions, averaging 0 interactions per learner. The utilization level of PowerPoint lectures reaches 6,586 interactions, averaging 35 interactions per learner.
- Regarding activities: Discussion activities are the most actively participated in by learners, with 11,094 interactions on average, or 59 interactions per learner.
   Following that is the assessment activity, which receives 6,697 interactions on average, or 35 interactions per learner. The third most participated activity is

attendance taking, with 2,192 interactions on average, or 12 interactions per learner. Lastly, the survey activity garners 396 interactions on average, or 7 interactions per learner.

Based on the data extracted from the dosports.online system, we observe that the CLPT-K14 course, developed by us, exhibits a very high utilization level from learners. This suggests that the course has yielded positive outcomes in enhancing learners' self-study awareness. Moreover, the learning resources adequately meet learners' needs. However, through the statistics on the utilization of learning resource activities in the course, we recognize an uneven exploitation of data, especially in the section related to documents, which received only 21 interactions. We interpret this as a result of the majority of these documents being in English, causing learners to hesitate in accessing them. This is an issue we need to research and adjust appropriately. Conversely, for video learning materials, learners are highly interested, with 21,763 interactions. This underscores the significance of video materials, particularly in practical subjects. The activities designed within the CLPT-K14 course are actively participated in by most students, particularly the discussion activity, which garnered 11,094 interactions. Other activities fluctuate between 1,396 and 6,697 interactions.

# 4.2 Evaluation of the Development of Achievement in the Two Experimental and Control Groups after One Semester of Training

# 4.2.1 Initial Achievement Status of the K13 and K14 University Groups Before the Experiment

To assess the initial competency of the two experimental and control groups, we conducted a test of the low forehand grip technique. The content and format of the test were identical to the final assessment plan for the badminton course. Following the test, we processed the data using SPSS software, yielding the following results:

### 4.2.1.1 The Results of the Independent Samples t-test for the Initial Semester Exams

The independent samples t-test was employed to determine whether there was a statistically significant difference in achievement between the experimental group (K14) and the control group (K13). Based on the average scores from the initial semester exams exported from the SPSS software, as shown in Table 3, the average score for the experimental group (K14) was 5.223, while the average score for the control group (K13) was 5.328. Upon visual inspection, we noticed that the average score for the initial semester exam of K13 was slightly higher than that of K14.

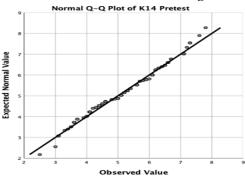
To draw a conclusion about the equivalency of the initial competencies between K13 and K14 at the start of the semester, we employed the independent samples t-test for two groups to verify.

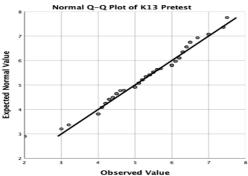
**Table 3:** Average Scores of Initial Semester Exams for K13 and K14 University Groups

		Group	N	Mean	Std. Deviation	Std. Error Mean		
Pretest	Duckask	K13	174	5.328	.9026	.0684		
	rretest	K14	181	5.223	1.1286	.0839		

Before performing the independent samples t-test, it's essential to ensure that the data from the two compared groups are normally distributed. To assess the normal distribution of the data, we employed Q-Q plots generated using SPSS software.

Chart 3: Q-Q Plot of Average Initial Semester Exam Scores for K14 and K13





The Q-Q plot (Chart 3) visually demonstrates that the data for the initial semester exam scores of both K14 and K13 follow a straight-line pattern. This observation indicates that the average initial semester exam scores of K14 and K13 satisfy the condition of having a normally distributed data distribution before conducting the independent samples t-test.

**Table 4:** Results of Independent Samples t-test for Initial Semester Exam Scores of K13 and K14

		Levene for Equa Varia	ality of	t-test for Equality of Means							
		F	F Sig.	t df	df	Sig. (2- tailed) Mean Difference	Std. Error Difference	Interva	95% Confidence Interval of the Difference		
									Lower	Upper	
	Equal variances assumed	10.438	0.001	0.96	353	0.338	0.1044	0.1087	-0.1094	0.3182	
Pretest	Equal variances not assumed			0.964	341.78	0.336	0.1044	0.1083	-0.1085	0.3173	

Based on the results of the independent samples t-test for the initial semester exam scores of K13 and K14, as presented in Table 4, we observe that the Levene's test for equality of variances has a significance value (Sig.) of 0.001 (Sig. < 0.05), indicating that the variances of the two score samples are not equal. Therefore, we use the t-test value from the second row of Table 3.17. With a level of statistical significance for the t-test greater than 0.05 (t = 0.964, df = 341.8, p = 0.336 > 0.05), we can conclude that the difference in the average scores of the initial semester exam between the experimental group K14 (M = 5.223, SD = 1.1286, N = 181) and the control group K13 (M = 5.328, SD = 0.9026, N = 174) is not

statistically significant. In other words, at the beginning of the semester when both K14 and K13 had not yet used the E-learning system, there is no significant difference in the academic performance between these two groups of students.

# 4.2.2 Evaluation of Performance Development between the Two Groups after a Training Semester

In order to evaluate the technical skill development of the research subjects, the thesis employs assessment content detailed in the curriculum that has been approved by the university's scientific council. After conducting the assessments, we use the SPSS software to process the data, yielding the following results:

### 4.2.2.1 Results of the Independent Samples T-test for the Final Semester Exams

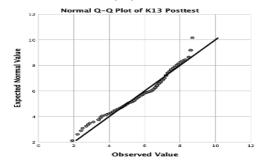
The results of the independent samples t-test for the final semester exams are employed to examine whether there is a statistically significant difference between the experimental group (K14) and the control group (K13) in their end-of-semester exams. According to the average scores from the final semester exams extracted from the SPSS software, as shown in Table 12, the average score of the experimental group (K14) is 6.607, while the average score of the control group (K13) is 6.133. Upon initial observation, we note that the average score for the final semester exams is higher in the experimental group K14 compared to the control group K13. To determine whether there is a statistically significant difference in the initial proficiency levels of K13 and K14 at the end of the semester, we continue to use the independent samples t-test for verification.

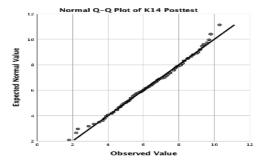
Table 5: Descriptive Statistics of Mean Scores for Final Semester Exams of Groups K13 and K14

	Group	N	Mean	Std. Deviation	Std. Error Mean
Doottoot	K13	174	6.133	1.4975	.1135
Posttest	K14	181	6.607	1.6765	.1246

The prerequisite for conducting an independent two-sample t-test is that the data from the two compared groups must follow a normal distribution. To verify the assumption of equal distribution, a Q-Q plot was employed using the SPSS software.

Chart 4: Q-Q Plot of Mean End-of-Semester Scores for K14 and K13





The Q-Q plot in Figure 3.12 indicates that the data for the mean end-of-semester scores of K14 and K13 are concentrated along a straight line. This suggests that the data distribution of the mean end-of-semester scores for both K14 and K13 meets the assumption of data homogeneity before conducting the independent samples t-test.

Table 6: Results of Independent Samples t-test for End-of-Semester Scores of K13 and K14

		Leve Test Equal Varia	for ity of	t-test for Equality of Means						
		F	Sig.	t	df	Sig. (2- tailed)	Mean Difference	Std. Error Difference	Interva	nfidence al of the erence Upper
	Equal variances assumed	2.400	.122	-2.808	353	.005	4744	.1689	8067	1422
Posttest	Equal variances not assumed			-2.814	351.123	.005	4744	.1686	8060	1429

Based on the results of the independent samples t-test for the beginning-of-semester scores of K13 and K14, as shown in Table 6, Levene's test for equality of variances has a Sig. value of 0.122 (Sig. > 0.05), indicating that the variances of the two score samples are equal. Therefore, the t-test value in the first row of Table 6 is used. With a significance level of the t-test less than 0.05 (t = -2.808, df = 353, p = 0.005 < 0.05), we can conclude that there is a statistically significant difference in the mean end-of-semester scores between the experimental group K14 (M = 6.607, SD = 1.6765, N = 181) and the control group K13 (M = 6.133, SD = 1.4975, N = 174). In other words, at the end of the semester, after a period of 3 months using the dosports.online learning management system for learning and training, the technical proficiency of the two student groups differs significantly. The experimental group K14 achieved significantly better learning outcomes, which can be attributed to the support provided by the dosports.online learning management system.

#### 5. Conclusion

The CLPT-K14 course has shown a high level of engagement from the learners, indicating that the course has brought about positive effects in enhancing learners' self-study awareness. Additionally, the learning resources provided have effectively met the learners' needs. Throughout the experimental process of this thesis, the effectiveness of the dosports online learning management system in teaching has been demonstrated through the academic performance of the experimental group K14 (6.607), which is higher than the control group K13 (6.133). This indicates that the application of online teaching in practical subjects contributes to the improvement of learners' skills. Feedback from learners has indicated high levels of satisfaction with most of the resources in the

course that we developed, highlighting their relevance and the flexibility and efficiency of the dosports.online learning management system.

To sum up, the implementation of the CLPT-K14 course and the dosports.online learning management system has shown positive outcomes in improving learners' self-study awareness and skill development. The results and feedback support the effectiveness of online teaching in practical subjects and the suitability of the dosports.online platform for managing and delivering educational content.

### **Conflict of Interest Statement**

The authors of this article declare that they have no potential conflicts of interest with respect to the research, authorship, and/or publication of this article. Specifically, the authors declare that they have no financial or personal relationships that could inappropriately influence or bias their work. Furthermore, the authors have no affiliation with any organization or entity with a financial or personal interest in the subject matter discussed in this article. The authors confirm that they have followed the guidelines of their institutions regarding conflicts of interest and declare that there are no other conflicts of interest to report.

#### **About the Authors**

**Nguyen The Luong** is a lecturer at HCMC University of Physical Education and Sports, Vietnam. He teaches courses in professional badminton and technology in physical education. His research interests include Professional Badminton Training, Educational Technology and E-learning in Physical Education.

Email: luongtn@upes.edu.vn

**Vo Thi Phuong Linh** is Lecturer of English at HCMC University of Foreign Languages – Information Technology, Vietnam. She teaches courses in language skills and English for Young Learners. Her research interests include Educational Technology, E-learning, English for Young Learners and Content and Language Integrated Learning.

Email: <a href="mailto:linhvtp@huflit.edu.vn">linhvtp@huflit.edu.vn</a>.

#### References

- [1] N. N. Vu and N. Van Long, "Creating Blended Solutions to Vietnam's English Teacher Development using ETCF," 2013.
- [2] S. Geng, K. M. Y. Law, and B. Niu, "Investigating self-directed learning and technology readiness in blending learning environment," *Int. J. Educ. Technol. High. Educ.*, vol. 16, no. 1, 2019, doi: 10.1186/s41239-019-0147-0.
- [3] L. C. Medina, "Blended learning: Deficits and prospects in higher education," *Australas. J. Educ. Technol.*, vol. 34, no. 1, pp. 42–56, 2018, doi: 10.14742/ajet.3100.
- [4] A. Uzir and D. Ga, *Transforming Learning with Meaningful Technologies*, vol. 11722, no. September. 2019. doi: 10.1007/978-3-030-29736-7.

- [5] V. T. Linh and N. N. Vu, "The Impact of Mobile Learning on EFL Students' Learning Behaviors and Perceptions: From Content Delivery to Blended Interaction," *Int. Res. High. Educ.*, vol. 5, no. 4, p. 25, 2021, doi: 10.5430/irhe.v5n4p25.
- [6] C. J. Asarta and J. R. Schmidt, "Comparing student performance in blended and traditional courses: Does prior academic achievement matter?," *Internet High. Educ.*, vol. 32, pp. 29–38, 2017, doi: 10.1016/j.iheduc.2016.08.002.
- [7] P. Astuti and F. Febrian, "Blended Learning Syarah: Bagaimana Penerapan dan Persepsi Mahasiswa," *J. Gantang*, vol. 4, no. 2, pp. 111–119, 2019, doi: 10.31629/jg.v4i2.1560.
- [8] X. Basogain, M. Á. Olabe, J. C. Olabe, and M. J. Rico, "Computational Thinking in pre-university Blended Learning classrooms," *Comput. Human Behav.*, vol. 80, pp. 412–419, 2018, doi: 10.1016/j.chb.2017.04.058.
- [9] D. Gillet, M. J. Rodríguez-Triana, T. De Jong, L. Bollen, and D. Dikke, "Cloud ecosystem for supporting inquiry learning with online labs: Creation, personalization, and exploitation," in *Proceedings of 2017 4th Experiment at International Conference: Online Experimentation, exp. at 2017*, 2017, pp. 208–213. doi: 10.1109/EXPAT.2017.7984406.
- [10] A. M. Nortvig, A. K. Petersen, and S. H. Balle, "A literature review of the factors influencing e-learning and blended learning in relation to learning outcome, student satisfaction and engagement," *Electron. J. e-Learning*, vol. 16, no. 1, pp. 45–55, 2018.
- [11] P. Astuti and F. Febrian, "Blended Learning: Studi Efektivitas Pengembangan Konten E-Learning Di Perguruan Tinggi," *J. Tatsqif*, vol. 17, no. 1, pp. 104–119, 2019, doi: 10.20414/jtq.v17i1.972.
- [12] A. Whitelock-Wainwright *et al.*, "Disciplinary differences in blended learning design: A network analytic study," in *ACM International Conference Proceeding Series*, 2020, pp. 579–588. doi: 10.1145/3375462.3375488.
- [13] B. P. Hung, V. Truong, and N. V. Nguyen, "Students' responses to CL-based teaching of English prepositions," *Egit. Arastirmalari Eurasian J. Educ. Res.*, vol. 2018, no. 73, pp. 41–58, 2018, doi: 10.14689/ejer.2018.73.3.
- [14] D. A. Wicks, B. B. Craft, G. N. Mason, K. Gritter, and K. Bolding, "An investigation into the community of inquiry of blended classrooms by a Faculty Learning Community," *Internet High. Educ.*, vol. 25, pp. 53–62, 2015, doi: 10.1016/j.iheduc.2014.12.001.
- [15] L. M. Belfi, R. J. Bartolotta, A. E. Giambrone, C. Davi, and R. J. Min, "'Flipping' The Introductory Clerkship in Radiology: Impact on Medical Student Performance and Perceptions," *Acad. Radiol.*, vol. 22, no. 6, pp. 794–801, 2015, doi: 10.1016/j.acra.2014.11.003.
- [16] T. Vasileva-Stojanovska, T. Malinovski, M. Vasileva, D. Jovevski, and V. Trajkovik, "Impact of satisfaction, personality and learning style on educational outcomes in

- a blended learning environment," *Learn. Individ. Differ.*, vol. 38, pp. 127–135, 2015, doi: 10.1016/j.lindif.2015.01.018.
- [17] A. H. Maarop and M. A. Embi, "Implementation of Blended Learning in Higher Learning Institutions: A Review of Literature," *Int. Educ. Stud.*, vol. 9, no. 3, p. 41, 2016, doi: 10.5539/ies.v9n3p41.
- [18] G. Pisoni, "Strategies for pan-European implementation of blended learning for innovation and entrepreneurship (I&E) education," *Educ. Sci.*, vol. 9, no. 2, 2019, doi: 10.3390/educsci9020124.
- [19] C. V. Huy, N. T. Luong, and N. N. V. Vu, "Blended learning in badminton training for professionals: students," *Eur. J. Phys. Educ. Sport Sci.*, vol. 6, no. 6, pp. 28–36, 2020, doi: DOI: 10.46827/ejpe.v6i6.3226 Volume.
- [20] V. T. Linh and N. N. Vu, "Survey on University EFL teachers' attitudes towards M-learning," in *Globalization and localization in computer-assisted Language learning* (*GloCALL* 2019), 2019, pp. 24–27.
- [21] N. N. Vu and N. T. T. Van, "Mobile Assisted Language Learning in Vietnamese English teacher training: How ready are learners to learn on the move," 2013.
- [22] N. N. Vu and L. N. N. Anh, "Mobile Assisted Language Learning with MOODLE: Opportunities and challenges for English teachers in Vietnam," 2014.

#### Creative Commons licensing terms

Authors will retain the copyright of their published articles agreeing that a Creative Commons Attribution 4.0 International License (CC BY 4.0) terms will be applied to their work. Under the terms of this license, no permission is required from the author(s) or publisher for members of the community to copy, distribute, transmit or adapt the article content, providing a proper, prominent and unambiguous attribution to the authors in a manner that makes clear that the materials are being reused under permission of a Creative Commons License. Views, opinions and conclusions expressed in this research article are views, opinions and conclusions of the author(s). Open Access Publishing Group and European Journal of Open Education and E-learning Studies shall not be responsible or answerable for any loss, damage or liability caused in relation to/arising out of conflict of interests, copyright violations and inappropriate or inaccurate use of any kind content related or integrated on the research work. All the published works are meeting the Open Access Publishing requirements and can be freely accessed, shared, modified, distributed and used in educational, commercial and non-commercial purposes under a Creative Commons Attribution 4.0 International License (CC BY 4.0).