

OPEN ACCESS

EDITED BY Xuezhong Zhou, Beijing Jiaotong University, China

REVIEWED BY
Uro's Branko Pecikoza,
University of Belgrade, Serbia
Marilena Gilca,
Carol Davila University of Medicine and
Pharmacy, Romania

*CORRESPONDENCE
Beatrice E. Bachmeier,

■ b.bachmeier@em.uni-frankfurt.de

[†]These authors have contributed equally to this work and share first authorship

RECEIVED 05 June 2023 ACCEPTED 08 September 2023 PUBLISHED 28 September 2023

CITATION

Salm S, Rutz J, van den Akker M, Blaheta RA and Bachmeier BE (2023), Current state of research on the clinical benefits of herbal medicines for non-lifethreatening ailments. Front. Pharmacol. 14:1234701. doi: 10.3389/fphar.2023.1234701

COPYRIGHT

© 2023 Salm, Rutz, van den Akker, Blaheta and Bachmeier. This is an openaccess article distributed under the terms of the Creative Commons Attribution License (CC BY). The use, distribution or reproduction in other forums is permitted, provided the original author(s) and the copyright owner(s) are credited and that the original publication in this journal is cited, in accordance with accepted academic practice. No use, distribution or reproduction is permitted which does not comply with these terms.

Current state of research on the clinical benefits of herbal medicines for non-life-threatening ailments

Sandra Salm^{1,2†}, Jochen Rutz^{3†}, Marjan van den Akker^{2,4,5}, Roman A. Blaheta³ and Beatrice E. Bachmeier^{1*}

¹Institute of Pharmaceutical Biology, Goethe University, Frankfurt, Germany, ²Institute of General Practice, Goethe University, Frankfurt, Germany, ³Department of Urology and Pediatric Urology, University Medical Center Mainz, Mainz, Germany, ⁴Department of Family Medicine, Care and Public Health Research Institute, Maastricht University, Maastricht, Netherlands, ⁵Department of Public Health and Primary Care, Academic Centre of General Practice, KU Leuven, Leuven, Belgium

Herbal medicines are becoming increasingly popular among patients because they are well tolerated and do not exert severe side effects. Nevertheless, they receive little consideration in therapeutic settings. The present article reviews the current state of research on the clinical benefits of herbal medicines on five indication groups, psychosomatic disorders, gynecological complaints, gastrointestinal disorders, urinary and upper respiratory tract infections. The study search was based on the database PubMed and concentrated on herbal medicines legally approved in Europe. After applying defined inclusion and exclusion criteria, 141 articles were selected: 59 for psychosomatic disorders (100% randomized controlled trials; RCTs), 20 for gynecological complaints (56% RCTs), 19 for gastrointestinal disorders (68% RCTs), 16 for urinary tract infections (UTI, 63% RCTs) and 24 for upper respiratory tract infections (URTI) (79% RCTs). For the majority of the studies, therapeutic benefits were evaluated by patient reported outcome measures (PROs). For psychosomatic disorders, gynecological complaints and URTI more than 80% of the study outcomes were positive, whereas the clinical benefit of herbal medicines for the treatment of UTI and gastrointestinal disorders was lower with 55%. The critical appraisal of the articles shows that there is a lack of high-quality studies and, with regard to gastrointestinal disorders, the clinical benefits of herbal medicines as a stand-alone form of therapy are unclear. According to the current state of knowledge, scientific evidence has still to be improved to allow integration of herbal medicines into guidelines and standard treatment regimens for the indications reviewed here. In addition to clinical data, real world data and outcome measures can add significant value to pave the way for herbal medicines into future therapeutic applications.

KEYWORDS

herbal medicine, clinical benefits, psychosomatic disorders, gynecological complaints, gastrointestinal disorders, urinary tract infections, upper respiratory tract infections

1 Introduction

Plant derived drugs have been used since humans have started treating physical and mental illnesses. They are part of Traditional Medicine in different cultures all over the world (Yuan et al., 2016). Since then, medicine and treatment procedures have evolved and while in Traditional Medicine a holistic approach of life focusing on health and its maintenance was common philosophy, present Modern Medicine has a clear emphasis on unravelling the changes leading to disease and eradiating it (Fries, 2019). Traditional medicine has a rigorous algorithm of identifying the root of the disease, which is based on traditional concepts, which, unfortunately, are considered obsolete nowadays, despite their practical longevity (e.g., acupuncture, ayurveda). The problem is that this traditional medical epistemology is not fully understood and science has limited tools to "translate" it into modern terms.

With the success of synthetic drugs along with the design of targeted therapies interfering specifically with the respective disease-related signaling pathways, herbal medicines have been eliminated from modern rational treatment strategies. The most important obstacles for the use in novel therapy strategies is that markers to measure clinical efficacy of herbal medicine have not been developed so far. Markers of efficacy of herbal drugs could also be useful to distinguish between patients who could benefit from a therapy with herbal medicines from those who will not. First preclinical studies already indicate that those markers or "signatures" (e.g., mRNA, miRNA) could be found in the future (Bachmeier et al., 2007; Bachmeier et al., 2008; Bachmeier et al., 2009; Bachmeier et al., 2012; Kronski et al., 2014).

In the last years, more and more patients report on the perceived efficacy of herbal drugs and praise the absence of undesired side effects and the good tolerability.

The following section provides insights into the standard therapies of selected ailments for which herbal medicines may be a rational alternative.

1.1 Indications suitable for treatment with herbal medicines

Herbal medicines are in particular suitable for the treatment of non-life-threatening conditions for which knowledge from traditional use is available pointing to their clinical benefits in treating the respective ailment (Wachtel-Galor and Benzie, 2011). This applies especially to psychosomatic disorders, gynecological complaints, and upper respiratory tract infections. However also for other diseases like gastrointestinal diseases, urinary tract infections herbal medicines have been clinically applied and—as we will show in this review—with some success.

Standard Care of psychosomatic disorders comprises the application of synthetic psychotropic drugs and psychotherapy (Laux, 2021). Psychotropic drugs are used not only for the treatment of depressive disorders and anxiety, but also for sleep disorders, excitation and chronic pain (Gründer and Benkert, 2012). However undesired adverse events having negative impact on quality of life can occur like, e.g., weight gain, sexual dysfunction, sedation, headache and tremor (Grunze et al., 2017). In addition their use, in particular benzodiazepines, can lead to addiction and

drug abuse (Soyka and Mann, 2018) and interactions with other medication has to be taken into consideration especially in older multimorbid patients (Burkhardt and Wehling, 2010). About 23% of all over 70-year-old people have psychosomatic disorders with about 40% requiring therapy (Haupt and Vollmar, 2008). In this context herbal medicines represent an interesting alternative to avoid the above-mentioned problems with standard synthetic drugs. However, they do not belong to standard therapy-options and therefore are underrepresented in therapy-guidelines (Bittel et al., 2022). Nevertheless they play an important role in self-medication of patients (Stange, 2014) probably due to their favorable ratio between benefit and side-effects.

Gynecological complaints include, e.g., menopausal and premenstrual symptoms. According to the German medical guideline for post- and perimenopause, vasomotor symptoms of the peri- and post-menopause such as hot flushes and sweating should be treated with hormone therapy for menopause (hormone replacement therapy; HRT), if not contraindicated (AWMF, 2020). The side effects of HRT include edema, joint pain, psychological symptoms or even thrombosis and breast cancer (Maclennan et al., 2004). Herbal medicines, on the other hand, are characterized by a low risk of adverse events which increases patients' adherence and in consequence prevents therapy discontinuations (AWMF, 2020). Premenstrual syndrome (PMS) is characterized by recurring physical and psychological symptoms in the days before menstruation. There are currently no medical guidelines in German-speaking countries for the treatment of PMS. Systematic reviews on hormonal treatments (oral contraceptives, progesterone and estrogen) (Ford et al., 2006; Lopez et al., 2007; Naheed et al., 2013; Kwan and Onwude, 2015) and acupuncture/acupressure (Armour et al., 2018) point to ambiguous evidence. Treatment with serotonin reuptake inhibitors was shown to be effective but was associated with frequent side effects, e.g., nausea and asthenia (Marjoribanks et al., 2013).

Gastrointestinal diseases include several conditions like irritable bowel syndrome (IBS), inflammatory bowel disease (IBD), liver disease (hepatitis), and functional dyspepsia (FD).

Beside dietary changes, stress management and psychotherapy, severe cases of IBS and IBD require additional medication to reduce inflammation or to slow down the intestinal irritations. However patients often complain about the side effects of medical treatment like, e.g., dizziness or weight gain (particularly caused by steroids), or undesired fatigue, headache, and/or tiredness associated with the intake of methotrexate (Feagan et al., 1995). Common types of hepatitis are viral hepatitis B and C. Antiviral therapy represents the treatment of choice to fight the virus caused disease. However, poor tolerability and significant adverse effects that include, for example, headaches, dizziness, depression, and irritability often lead to treatment discontinuation, further decreasing response rates (Cornberg et al., 2002). FD is a common gastrointestinal disorder treated by proton pump inhibitors (PPI) or H2 receptor antagonist, and/or treatment with tricyclic antidepressants or prokinetic agents. As in all cases, adverse side effects may occur ranging from dizziness to the development of diabetes mellitus type 2 (Yuan et al., 2021).

Urinary tract infections (UTI) with estimated 150 million cases worldwide each year reflect the most common outpatient infections (Zavala-Cerna et al., 2020). Women are more susceptible than men with a lifetime incidence of 50%–60%. Application of antibiotics

represents the standard treatment regimen to overcome the infection. However, serious side effects, predominantly exerted on the digestive system, may outweigh the benefits of this drug class. Most importantly, routine use of antibiotics bears the risk to trigger the selection of resistant strains. Hence, avoiding antibiotic treatment of UTI has gained high priority among the urologic community (Jung et al., 2023). Lower urinary tract symptoms (LUTS) caused by benign prostatic hyperplasia (BPH) requires a medical therapy which aims to reduce the BPH-related complications. A range of synthetic drugs is available to treat this condition. However, these have a range of side effects, including postural hypotension, dizziness, asthenia, abnormal ejaculation, intraoperative floppy iris syndrome (a1-blocker), or decreased libido, gynecomastia, and erectile dysfunction (5α-reductase inhibitors) (Cheng et al., 2020). Due to this, patients often discontinue treatment.

The most common acute upper respiratory infections include bronchitis, rhinosinusitis and common cold. Common cold or acute viral rhinosinusitis is triggered by a viral infection/inflammation of the nose and by definition has a duration up to 10 days. According to Jaume and co-workers (Jaume et al., 2020) the recommended therapy (mainly symptomatic) contains of paracetamol, NSAIDs, second-generation antihistamines to reduce symptoms the first 2 days; nasal decongestants with small effect in nasal congestion in adults; combination of analgesics and nasal decongestants; ipratropium bromide for reducing rhinorrhea; probiotics; zinc when administered the first 24 h after the onset of symptoms; nasal saline irrigations; and some herbal medicines. About 5% of adults have an episode of acute bronchitis each year. An estimated 90% of these seek medical advice for the same (Saust et al., 2018). Acute bronchitis is caused by infection of the large airways commonly due to viruses and is usually self-limiting. Bacterial infection is uncommon. Still, often antibiotics are prescribed, despite lacking effectiveness (Tanner and Karen Roddis, 2018). Most medical guidelines advice a "wait-and-see" policy, the use of antihistamines and cough medicines is discouraged.

1.2 Objectives

In the last decade we experienced a renaissance of herbal medicines with a rising demand especially for the treatment of the beforementioned indications. This implicates that there is an urgent need for a scientific progress towards a rational phytotherapy, which will combine the benefits of "Modern Medicine" with the "Traditional Knowledge" on the therapeutic benefits of herbal medicines.

In order to create a basis of knowledge to build upon novel interdisciplinary research ideas towards the establishment of herbal medicines into rational therapeutic strategies, we extracted information from clinical studies. Thereby we aimed to get an overview on.

- which herbal medicines have been studied so far for which ailment
- which outcomes have been studied
- what quality level (level of evidence) the published studies have

Answering these questions, we create a comprehensive critical picture of the current knowledge on clinical efficacy and benefits as well as on failures and possible adverse events. Based on the results of these studies we give recommendations for practitioners and patients.

2 Methods

2.1 Search strategy and selection of scientific reports

Information on the therapeutic use of herbal medicines in different ailments was collected from scientifically published articles by conducting a search in the database PubMed for each of the five indication groups according to the following inclusion and exclusion criteria.

2.1.1 Inclusion criteria

1. Herbal Medicine

AND

- 2. Disorders/complaints (see section "Indications Suitable for Treatment with Herbal Medicines"). Depending on the ailment, the term "herbal medicine" was combined with a, b, c, d, or e respectively:
 - a. Psychosomatic symptoms (depressive disorder, sleeping disorders/insomnia, anxiety, cognitive impairment)
 - b. Gynecological complaints (climactic symptoms, menstrual symptoms, premenstrual syndrome)
 - c. Gastrointestinal disorders/dyspepsia
 - d. Urinary tract infections
 - e. Upper respiratory tract infections

AND

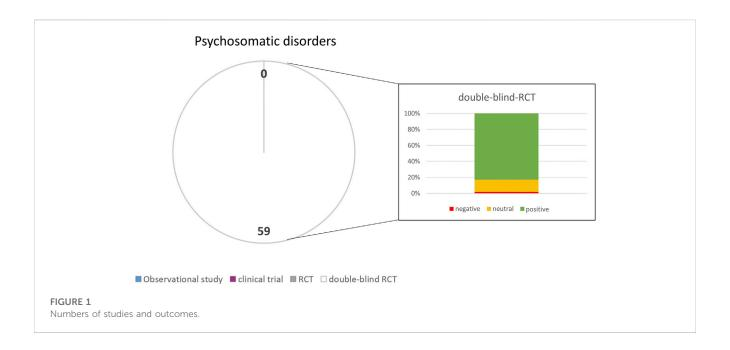
3. Clinical Trial

Exclusion criteria

- a. Reports in languages other than German or English language
- b. No full-text available
- c. Study protocols
- d. Traditional medicine (e.g., Traditional Chinese Medicine, Ayurveda, etc.),
- e. Aroma therapy
- f. Dietary supplements
- g. Self-made extracts and preparations
- h. Adjuvant treatment with herbal medicine
- i. Herbal medicines without market access in the EU
- j. In vivo/in vitro studies (pre-clinical studies)
- k. Homeopathy
- l. Acupuncture/acupressure
- m. Children and youth (under the age of 18 years)
- n. Healthy volunteers
- o. Primary preventive interventions (incl. Pre-postoperative complaints)
- p. Predominant comorbidities
- q. Case studies/case reports
- r. Televised, internet-based or web-based trials

Reasons for exclusion criteria:

a, b: Authors should be able to read and understand the full text; c: clinical results should have been obtained from a study; d, e, f, g, h, i: selected in order to filter all available information on



legally approved (in Europe in particular in Germany) herbal medicines or the respective standardized extract (HMPC Monographs of the European Medical Agency - EMA) only; j: preclinical evidence should be excluded; k, l: alternative naturopathic therapy forms should be excluded; m: children should be excluded due to different drug metabolism; n, o: healthy volunteers should be excluded in order to obtain information on clinical therapeutic benefits; p: predominant comorbidities should be excluded because they can affect the efficacy of the herbal drug in particular when co-administered with other drugs; q; clinical benefits from single cases are difficult to generalize; r: excluded for methodological reasons, e.g., data interpretation.

2.2 Data extraction and quality assessment of scientific reports

To get an overview on the characteristics of all included articles, a table was created for each indication group containing information on the publication, the study design, the population and treatment duration, the indication and the primary outcome, the herbal medicine and comparison treatment (comparator) as well as the results. Furthermore, we performed a quality assessment of the collected reports according to the following scoring method.

- 1 point for an observational study or a pre-post observational comparison
- 2 points for a clinical trial
- 3 points for a randomized controlled trial plus 1 additional point for blinding

Thereby, a score between 1 and 4 was obtained indicating the quality for all scientific reports; respectively publications with the

highest level of evidence (RCT + blinded) had a scoring value of four points (see Figures 1–5).

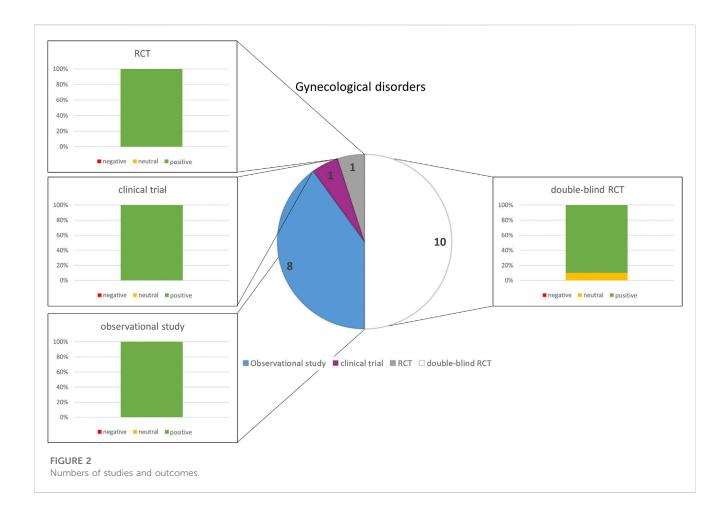
3 Results

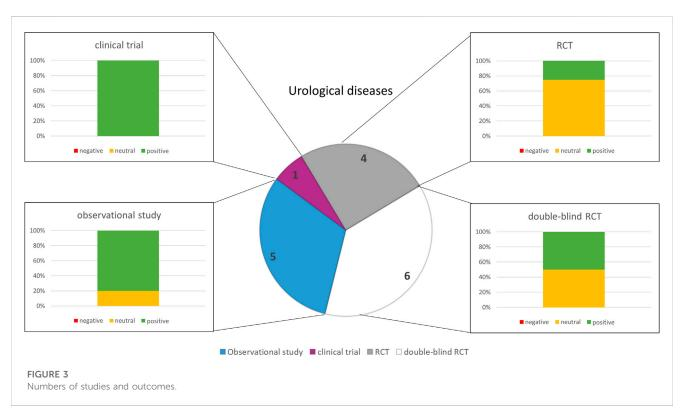
3.1 Psychosomatic disorders

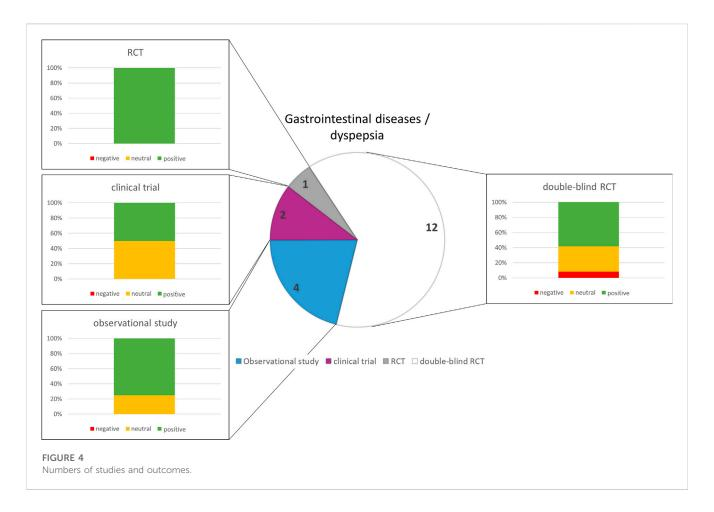
A search for publications with the terms "psychosomatic disorder" and "herbal medicine" yielded only 64 results. Therefore, the search was extended with more specific terms (see inclusion criteria) yielding in 4.440 hits for depressive disorder, 1.907 hits for sleeping disorders, 2.380 hits for anxiety and 1.374 hits for cognitive impairment including Alzheimer's disease. After eliminating all publications according to the exclusion criteria 59 publications remained. Among those, 39 studies were related to depressive disorders, 4 to sleeping disorders, 6 to anxiety and 10 to cognitive impairment and Alzheimer's disease (neurological disorders). Most of them were double blind randomized controlled trials (quality group 4). For the treatment of depressive disorders predominantly Hypericum perforatum L (St. John's Wort; SJW) was used and only few studies examined the clinical benefits of Rhodiola rosea L (Rosewood). Valeriana officinalis L (Valerian Root) and Humulus lupulus L (Hops) extracts were preferred for the treatment of sleeping disorders, while for anxietyextracts of Lavandula angustifolia (Lavender) were studied. Extracts of Ginkgo biloba L (Maidenhair Tree) were used in clinical studies with patients having neurological disorders (cognitive impairment and Alzheimer's disease). Supplementary Table S1 provides an overview of the studies, their characteristics and results (see also Figure 1).

3.1.1 Depressive disorders

The use of herbal medicines in depressive disorders is well examined and in particular the clinical benefits of SJW are well







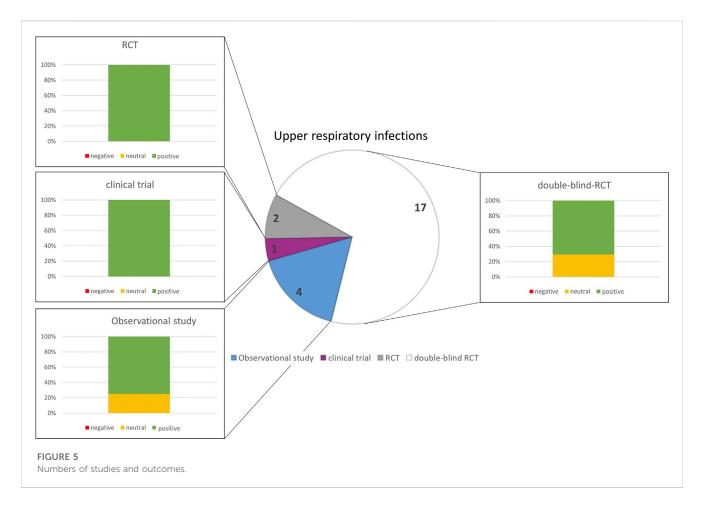
supported by clinical studies of high quality. All 37 selected studies on the use of SJW in depressive disorders ranging from mild to severe forms have been double-blind randomized controlled trials (quality group 4). Study duration was predominantly between 4 and 8 weeks and only few studies examined the effects for longer time periods of up to 6 months. The majority of the studies reported positive therapeutic effects concerning Hamilton depression rating scale (HAMD) as primary outcome parameter and only 5 of them (Shelton et al., 2001; Davidson et al., 2002; Bjerkenstedt et al., 2005; Moreno et al., 2006; Rapaport et al., 2011) did not demonstrate superiority as compared to placebo or pre-post.

In six studies (published predominantly before the year 2000) comparing SJW with tricyclic anti-depressive drugs the clinical benefits of the herbal drug in respect to placebo or in pre-post comparison was at least equal to the synthetic drug no matter if it was imipramine (Vorbach et al., 1994; Vorbach et al., 1997; Philipp et al., 1999; Woelk, 2000), maprotiline (Harrer et al., 1994) or amitriptyline (Wheatley, 1997). However, with regards to tolerability, SJW was clearly superior to any of the tricyclic antidepressants.

The more recent studies compared the efficacy of SJW with the selective serotonin reuptake inhibitors (SSRI) paroxetine, sertraline, citalopram and fluoxetine. In most of the 18 studies the therapeutic benefits of SJW were at least equal to those of the SSRIs (Harrer et al., 1999; Berger et al., 2000; Brenner et al., 2000; Friede et al., 2001; van Gurp et al., 2002; Bjerkenstedt et al., 2005; Gastpar et al., 2005; Szegedi et al., 2005; Anghelescu et al., 2006; Gastpar et al., 2006;

Sarris et al., 2012). In two studies SJW was even superior to fluoxetine (Fava et al., 2005) or paroxetine (Seifritz et al., 2016) in reducing depressive symptoms. In one study the responders of a previous study were included in a further RCT testing the efficacy of SJW against citalopram. Here the numbers of patients with relapse was lower in the SJW group as compared to citalopram (Singer et al., 2011). The results of one study indicated that SJW was less efficacious than both fluoxetine and placebo, however in this study the group on SJW had the lowest remission rates (Moreno et al., 2006). In two studies no statistical differences in HAMD scores between SJW, placebo and citalopram (Rapaport et al., 2011) or sertraline (Davidson et al., 2002) could be found with adverse effects in the SJW and the SSRI groups.

In most of the above-mentioned studies, comparing the efficacy of SJW to standard therapy, a placebo group was included. However, in 13 studies SJW was tested exclusively against placebo whereby two of these studies examined the efficacy of different dosages of SJW extract (Laakmann et al., 1998; Kasper et al., 2006). In these studies, the higher concentrations had the better clinical benefits. In a continuation study of the effect of SJW in long term treatment a higher dosage (1,200 mg/d) was not superior to the lower one (600 mg/d) (Kasper et al., 2007). Interestingly the higher dosages were still well tolerated although mild adverse events related to gastrointestinal disorders were observed in a small portion of the patients (Kasper et al., 2006). In only one of our selected studies SJW was not effective in comparison to placebo for the treatment of major depression but safe and well tolerated (Shelton et al., 2001). In



all other studies SJW was superior to placebo no matter if given in low (Laakmann et al., 1998; Lecrubier et al., 2002; Randlov et al., 2006), medium (Kasper et al., 2006; Kasper et al., 2007; Mannel et al., 2010) or in high (Hansgen et al., 1994; Harrer et al., 1994; Sommer and Harrer, 1994; Kalb et al., 2001; Uebelhack et al., 2004; Kasper et al., 2006; Kasper et al., 2007; Kasper et al., 2008) dosages.

For the efficacy of Rhodiola rosea in treatment of depressive disorders only few studies were performed so far. Therefore, a clear conclusion cannot be drawn, especially as the outcomes are not homogenous. While one study investigating the efficacy of R. rosea against placebo and the SSRI sertraline reported on a statistically not-significant inferiority of the herbal medicine (Mao et al., 2015) another study demonstrated clinical benefits concerning the symptoms of depression, insomnia, emotional instability and somatization against placebo. In this study two dosages of R. rosea were tested and the higher dose (680 mg/d) showed even positive effects on self-esteem (Darbinyan et al., 2007).

3.1.2 Sleeping disorder

Interestingly the search for qualitatively high clinical studies (according to our inclusion and exclusion criteria) revealed only few studies. The majority of them investigated the efficacy of valerian alone (Donath et al., 2000) or in combination with hops (Koetter et al., 2007) compared to placebo (Donath et al., 2000; Koetter et al., 2007) or to oxazepam (Dorn, 2000; Ziegler et al., 2002). All studies reported clinical benefits, however while the one research group reported that valerian alone was efficacious against insomnia (Donath et al., 2000) the other

group reported on clinical benefits only in combination with hops (Koetter et al., 2007). Both study designs were placebo-controlled. In comparison to oxazepam valerian was not inferior and both therapy options improved sleep quality (SF-B) in a similar fashion (Dorn, 2000; Ziegler et al., 2002).

3.1.3 Anxiety

Herbal Medicines with lavender extracts were clinically studied for the treatment of anxiety. Between 2010 and 2019 six qualitatively high studies performed in Germany, Austria and Switzerland reported on the beneficial effects of lavender against symptoms of anxiety with improvements on the Hamilton anxiety rating (HAMA) scale as primary outcome (Kasper et al., 2010; Woelk and Schlafke, 2010; Kasper et al., 2014; Kasper et al., 2015; Kasper et al., 2016; Seifritz et al., 2019) and all studies used the same extract (WS1265). Four of the 6 studies were performed by the same group, however the study design differed. In these studies the efficacy of lavender was either compared to placebo (Anghelescu et al., 2006; Kasper et al., 2010; Kasper et al., 2016; Seifritz et al., 2016) and/or to paroxetine (Kasper et al., 2014) and lorazepam (Woelk and Schlafke, 2010). Overall, the lavender preparation was regarded as efficacious and safe.

3.1.4 Neurological disorders (cognitive impairment and Alzheimer)

We selected 10 studies investigating the efficacy of ginkgo biloba extract in the treatment of cognitive impairment and Alzheimer's

Disease (AD) with 8 of them testing against placebo (Le Bars et al., 1997; Le Bars et al., 2002; Le Bars, 2003; van Dongen et al., 2003; Schneider et al., 2005; Napryeyenko et al., 2007; Gavrilova et al., 2014; Gschwind et al., 2017), one against rivastigmine (Nasab et al., 2012) and one against donepezil (Mazza et al., 2006). In three of the studies two different ginkgo extracts did not show superiority over placebo regarding the primary outcome. In detail 5 of the studies showed that extracts of ginkgo biloba lead to a decrease in NPI composite score (Gavrilova et al., 2014) improved significantly ADAS-Gog and GERRI (Le Bars et al., 1997; Le Bars et al., 2002; Le Bars, 2003), or the SKT test battery (Napryeyenko et al., 2007) as outcome parameters. In three studies ginkgo extracts did not show superiority over placebo regarding the primary outcome parameters ADAS-cog (Schneider et al., 2005), gait analyses (Gschwind et al., 2017) or SKT test-battery (van Dongen et al., 2003), whereby in one of these studies the primary outcome parameter ADAS-cog also declined in the placebo group rendering the results of the study inconclusive (Schneider et al., 2005). With respect to the AD conventional medication rivastigmine, ginkgo biloba extract was inferior regarding the primary outcome parameters MMSE and SKT test-battery (Nasab et al., 2012). Finally one study in which gingko biloba was more efficacious than placebo and equal to the second generation cholinesterase inhibitor donepezil (Mazza et al., 2006) was heavily criticized by two other groups (Corrao et al., 2007; Korczyn, 2007), making it difficult to estimate if the use of ginkgo containing herbal medicines are justified for the treatment of mild to moderate AD.

3.2 Gynecological complaints

Of 383 search hits, 20 articles met the inclusion criteria. Eleven studies were related to menopausal symptoms and nine to PMS. Most were double-blind randomized controlled trials or observational studies (Figure 2). The studies on menopausal symptoms reported mainly positive results and the results concerning PMS were exclusively positive (Figure 2). The tested phytopharmaceuticals contained *Cimicifuga racemosa* (L.) (Black cohosh) (10 studies) and *Salvia officinalis* (Sage) (1 study) for the treatment of menopausal symptoms and *Vitex agnus-castus* L (VAC, Chaste tree) (8 studies) and SJW (1 study) for PMS. Supplementary Table S2 provides an overview of the study characteristics and results.

3.2.1 Menopausal symptoms

In studies examining the clinical benefits of black cohosh for the treatment of menopausal symptoms, sample sizes ranged from n = 62 to n = 6,141. Treatment duration was between 12 weeks and 9 months. The herbal drug dosages ranged from 20 to 127.3 mg.

In comparison to HRT, the benefit-risk-balance points to significant non-inferiority and superiority of black cohosh (Bai et al., 2007). In three other studies menopausal complaints improved overall, but differences between black cohosh and HRT were not significant (Wuttke et al., 2003; Nappi et al., 2005; Friederichsen et al., 2020). The combination of black cohosh with SJW significantly reduced menopausal complaints and was superior to transdermal estradiol (Briese et al., 2007). Independent of a high or low dose, menopausal complaints decreased significantly

(Liske et al., 2002; Drewe et al., 2013). Adverse events rates were lower in the low dose group (Drewe et al., 2013) or similar to the high dose group (Liske et al., 2002). Menopausal symptoms decreased significantly more for black cohosh compared to placebo (Osmers et al., 2005). In another study with 62 participants, the difference between the symptom scores just approached significance (Wuttke et al., 2003). Interestingly, this also applies to the comparison of conjugated estrogens and placebo. Adverse events rates did not differ significantly between black cohosh and placebo (Wuttke et al., 2003; Osmers et al., 2005). Significant and clinically relevant reductions in menopausal symptoms (Vermes et al., 2005) or higher quality of life (Julia Molla et al., 2009) were observed after treatment with black cohosh compared to therapy start. Sage taken for 8 weeks significantly decreased the number of menopausal hot flushes from week to week (Bommer et al., 2011). Observed treatmentrelated adverse events were mild and occurred in only one person. However, no comparison was made to another treatment or placebo.

3.2.2 Premenstrual syndrome

Eight studies dealt with the treatment of PMS with VAC. The sample sizes ranged from n = 43 to n = 1,634. Treatment duration was three cycles; Berger et al. (2000) added three subsequent cycles without treatment. The administered dosages ranged from 1.6 to 20 mg extract.

Results of studies comparing VAC with pyridoxine or placebo were similar. PMS symptom reduction was significantly more pronounced for VAC compared to pyridoxine (Lauritzen et al., 1997) or placebo (Schellenberg, 2001; Bachert et al., 2009; Barrett et al., 2010; Schellenberg et al., 2012). Rates of adverse events were similar between groups in each study (Loch et al., 2000; Schellenberg, 2001; Barrett et al., 2010; Schellenberg et al., 2012). Schellenberg et al. (2012) compared a VAC reference dose to a lower and higher dose; the results were in favor for the reference dose compared to the low dose. No significant differences between the high and reference dose emerged. The number of participants with adverse events was slightly elevated for the high dose. In single-arm studies, symptoms of PMS significantly decreased after three cycles of VAC treatment (Berger et al., 2000; Loch et al., 2000; Momoeda et al., 2014). Only mild PMS-like adverse events were observed. Berger et al. demonstrated a gradual symptom return after therapy completion (Berger et al., 2000). PMS symptoms were significantly higher compared to the end of the treatment, but still 20% lower than at baseline.

A clinical study testing the efficacy of SJW in treating mild PMS (Canning et al., 2010) demonstrated significant improvements in physical (e.g., food craving) and behavioral (e.g., confusion) symptoms compared to placebo. The effect on mood (e.g., irritability) and pain (e.g., cramps) was not significant.

3.3 Gastrointestinal disorders

A search for publications with the search terms "gastrointestinal disorder" and "herbal medicine" yielded a total of 19 results after applying the exclusion criteria. Of these, eight studies were related to hepatic disorders, three publications dealt with IBD, two studies focused on IBS, and

six studies had been done on FD. Most of them were done in a double-blinded randomized controlled manner (n = 12)(Figure 3). Silybum marianum (L.) Gaertn (Silymarin, milk thistle) was used in patients suffering from a hepatic disease. Patients with IBD were treated with Artemisia absinthium L (wormwood) or Potentilla erecta (tormentil). The standardized extract STW 5 containing Iberis amara (bitter candytuft), Glycyrrhiza glabra L (Liquorice), Carum carvi L (caraway), Mentha xpiperita (peppermint), Melissa officinalis L (lemon Matricaria chamomilla (chamomile), Angelica archangelica (wild celery), Chelidonium majus (greater celandine) and milk thistle has been applied in IBS and FD. The same has been done with the standardized extract STW 5-II which in contrast to STW 5 is free of wild celery, greater celandine, and milk thistle. SJW has been used to treat patients suffering from IBS. A combination of the standardized extracts WS 1340 (peppermint oil) and WS 1520 (caraway oil) was used for patients with FD. Supplementary Table S3 and Figure 3 provide an overview of the study characteristics and results.

3.3.1 Hepatic disease

Trials on steatohepatitis, cirrhosis and different kinds of hepatitis (n = 18) included patient cohorts ranging from 14 to 200 participants, all of them aged >18 years. Patients were treated with silymarin orally or intravenously (Pares et al., 1998; Tanamly et al., 2004; Ferenci et al., 2008; Hawke et al., 2010; Fried et al., 2012; Adeyemo et al., 2013; Fathalah et al., 2017; Tanwar et al., 2017) with dosages ranging from 280 to 2,100 mg/day or 5-20 mg/kg/day, respectively. Six studies compared the HM group to a placebo group (Pares et al., 1998; Tanamly et al., 2004; Hawke et al., 2010; Fried et al., 2012; Adeyemo et al., 2013; Tanwar et al., 2017). Silymarin did not reduce virus titers and/or serum alanine transaminase (ALT) in patients with Hepatitis C and non-alcoholic Steatohepatitis C, compared to placebo (Adeyemo et al., 2013). The same observation has been made by others (Hawke et al., 2010). Furthermore, the integration of silymarin into a PEGylated (Peg)interferon based regimen did not improve the outcome of HCV patients in terms of HCV RNA suppression and Enhanced Liver Fibrosis score performance (Tanamly et al., 2004). There was also no effect of silymarin on HCV patients who were previously unsuccessfully treated with interferon (multicenter, double-blind, placebo-controlled trial) (Fried et al., 2012). Although HCV-patients reported to "feel better" after 12 months of silymarin therapy in a further study, symptoms and quality of life (QOL) scores did not differ between the silymarin and the placebo group (Tanamly et al., 2004). Treatment with silymarin was also well tolerated over a period of 2 years. However, the course of liver cirrhosis in this patient cohort has not been improved (Pares et al., 1998). Contrasting these results, dose escalating studies on HCV cirrhotic patients revealed positive effects of silymarin or silibinin (also milk thistle), in a way that high-dosed silymarin (1,050 mg/ day) improved QOL and biochemical parameters of chronic HCVdecompensated cirrhotic patients with no serious adverse events (Ferenci et al., 2008; Fathalah et al., 2017) compared to low-dosed silymarin (420 mg/day). Notably, silibinin exerted a dose-dependent antiviral effect on Peg-interferon/ribavirin non-responders (Ferenci et al., 2008; Fathalah et al., 2017).

3.3.2 Inflammatory bowel disease (IBD)

Between 2007 and 2009, three clinical trials on CD or IBD have been conducted, two in Germany (quality groups 1 and 2) and one in the United States (quality group 4) (Huber et al., 2007; Omer et al., 2007; Krebs et al., 2010). Patients were treated with wormwood or tormentil for 3–10 weeks. A total of 30 patients were treated with wormwood or placebo (Omer et al., 2007; Krebs et al., 2010). In this context, wormwood decreased tumor necrosis factor alpha levels and the CD activity index score, whilst scores for IBD questionnaire and Hamilton depression scale have been improved, compared to the controls (Omer et al., 2007; Krebs et al., 2010). Daily intake of tormentil reduced clinical activity index scores in all patients, however, during the wash out phase scores increased again. Tormentil has been proven to be safe for ulcerative colitis patients in dosages up to 3,000 mg/day (Huber et al., 2007).

3.3.3 Irritable bowel syndrome (IBS)

Symptoms of IBS were treated with STW 5 and STW 5-II or SJW (both studies were quality group 4) (Madisch et al., 2004b; Saito et al., 2010). The clinical trial carried out by Madisch et al. compared the effects of the treatment group with those of bitter candytuft mono-extract and placebo. STW 5 and STW 5-II (60 drops/day over 4 weeks) significantly reduced the total abdominal pain and the IBS score compared to placebo and bitter candytuft mono-extract (Madisch et al., 2004b). The study carried out by Saito and others investigated the clinical efficacy of SJW pointing to a lower effect as compared to placebo (Saito et al., 2010).

3.3.4 Functional dyspepsia (FD)

Six studies on patients suffering from FD were performed, including treatment with either a WS 1520/WS 1340 combination (n=3) (Madisch et al., 1999; Rich et al., 2017; Storr and Stracke, 2022) or with STW 5 (von Arnim et al., 2007) and/or STW 5-II (n=3) (Rösch et al., 2002; Madisch et al., 2004a). WS 1340/WS 1520 was documented to be a "valuable" (Storr and Stracke, 2022) or an "effective" therapeutic regimen (Rich et al., 2017), as it relieved pain and improved disease-specific QOL, compared to placebo. The primary outcome of WS 1340/WS 1520 was also proven to be comparable to the prokinetic agent cisapride (Madisch et al., 1999).

It is to be noted that the use of cisapride has meanwhile be restricted by the EMA due to the risk of potentially life-threatening cardiac arrhythmia [https://www.ema.europa.eu/en/medicines/human/referrals/cisapride].

Similar results have been presented in the STW 5 and STW 5-II trials. The gastrointestinal symptom score was significantly lowered when compared to the placebo group (Madisch et al., 2004a; von Arnim et al., 2007), with a therapeutic response comparable to cisapride (Rösch et al., 2002).

3.4 Urinary tract infection (UTI) and lower urinary tract symptoms (LUTS)

Initial search on herbal drugs in urologic clinical trials pointed to 263 manuscripts published between 1983 and 2022. Narrowing the search to "herbal medicine" (HM) 18 relevant publications were identified. One publication was nearly identical to another one and,

therefore, has not been taken care of in this chapter, one article only reviewed former trials (16 publications remaining). All of them were related to lower urinary tract infection (UTI), or acute uncomplicated cystitis, respectively. Four different HM have been applied, either compared to placebo or guideline-based treatment (n = 12).

3.4.1 Urinary tract infections (UTI)

Several studies investigated the standardized herbal extract BNO 1045 which contains Centaurium erythraea Rafin, herba (Centaury); Levisticum officinale Koch, radix (Lovage); and Rosmarinus officinalis L., folium (Rosemary). In two studies, the clinical benefits of BNO 1045 in preventing UTI in high-risk women undergoing urodynamic studies (UDS) (Miotla et al., 2018) or urogynecological surgeries (Wawrysiuk et al., 2022) was evaluated. High-risk women were defined as: age over 70, elevated postvoid residual urine>100 mL, recurrent UTI, pelvic organ prolapse (POP) ≥II in POP-Q scale, and neurogenic bladder. No statistical differences in UTI incidence were found between patients receiving antibiotics or BNO 1045. No superiority of antibiotics over BNO 1045 has been confirmed as well in a subsequent prospective study on postoperative UTI after midurethral sling surgery (MUS) (Rechberger et al., 2020). In another study, an herbal mixture based on D-mannose, Arctostaphylos uva-ursi, Betula pendula, and Berberis aristata was compared to BNO 1045 in reducing symptoms of UTI after MUS (Rechberger et al., 2022). The rationale was based on the EAU 2022 guidelines which recommended D-mannose as prophylaxis of UTI. In this context, BNO 1045 was proven to be similar effective, compared to the herbal mixture. The use of BNO 1045 has been documented here to be a potential and valuable alternative to antibiotics for UTI prevention. All four trials have been carried out in the same institution involving the same main investigators which were (partially) associated with the manufacturer of BNO 1045.

A randomized, double-blind, multicenter Phase III clinical trials compared the efficacy and of BNO 1045 to antibiotics concerning symptoms and recurrence rates in women with uncomplicated UTI. Based on the endpoints "UTI-recurrence" and "additional antibiotics use", BNO 1045 was proven to be non-inferior to antibiotic treatment (Wagenlehner et al., 2018). In a retrospective cohort study, data from outpatients in Germany with at least one diagnosis of acute cystitis or UTI and a prescription of either BNO 1045 or standard antibiotics were analyzed (Holler et al., 2021). Compared to antibiotics, BNO 1045 was associated with significantly fewer recurrence rates of UTI and with reduced additional antibiotic prescription. BNO 1045 was propagated to be an effective and safe symptomatic treatment option for acute cystitis or UTI.

In an open-labeled, randomized, controlled trail the effect of BNO 1045 to prevent recurrences of cystitis in younger women was evaluated (Sabadash and Shulyak, 2017). All patients received an antibacterial therapy, the test group was additionally treated with BNO 1045. The integration of BNO 1045 prevented bacteriuria and recurrent cystitis episodes more frequently (primary outcome), compared to the control group without BNO 1045. This may indicate superiority of the combination therapy. However, interpretation of the results of the study is limited due to the

lack of blinding on both sides - patients and physicians. A further study without any involvement of the manufacturer (no conflicts of interest noted) included younger women with acute uncomplicated cystitis. All patients received the same therapy, the nonsteroidal anti-inflammatory drug ketoprofen in combination with BNO 1045 (Kulchavenya, 2018). Quite interestingly, although the majority of the patients responded well to the therapy, the investigators also observed patients who only slightly responded, or did not respond to treatment at all. The authors concluded that uncomplicated cystitis might be cured by BNO 1045 instead of antibiotics which may be required only in minor cases. Still, the data seems to be over-interpreted, since patients were treated with both ketoprofen and BNO 1045 which does not allow to conclude to one drug alone.

Aside from BNO 1045, further herbal medicines have been investigated in clinical studies. Tablets with a standardized herbal extract containing *Armoraciae rusticanae* radix (Horseradish root) (80 mg) and *Tropaeoli majoris* herba (Nasturtium) (200 mg) have been applied to patients suffering from chronically recurrent UTI symptoms, with the result that recurrent UTI symptoms were less, compared to the placebo group (Albrecht et al., 2007). However, a subsequent trial failed to demonstrate non-inferiority of this extract to antibiotics due to a poor recruitment rate (Stange et al., 2017). Actually, no respective clinical trials with sufficient statistical power are underway.

3.4.2 Lower urinary tract symptoms LUTS

Clinical studies have also been conducted with an herbal medicine containing the standardized extracts WS 1473 Sabal serrulata Schult.f (Sabal fruit) (160 mg) and WS1031 Urtica dioica L (Urtica root) (120 mg). All studies were related to the treatment of lower urinary tract symptoms (LUTS) caused by benign prostatic hyperplasia (BPH). The study protocols (placebo-controlled, double-blind, multicentric) were similar in all trials with the International Prostate Symptom Score (I-PSS), quality of life index, uroflow and sonographic parameters as the outcome measures for treatment efficacy. In one study (Lopatkin et al., 2005) patients were randomized to either the herbal medicine (WS 1473 and WS1031) (treatment group) or placebo (control group) while in another study patients received either WS 1473 and 1031 or the $\alpha 1$ -adrenoceptor antagonist tamsulosin (Engelmann et al., 2011). A further study was based on the previous mentioned study (Lopatkin et al., 2005), whereby all patients were offered participation in a further 48-week follow-up with WS 1473/1031 (Lopatkin et al., 2007). Independent on the study design, it was concluded that WS 1473/1031 is superior to the placebo, and not inferior to tamsulosin in the treatment of LUTS. In a later re-evaluation of the data sets, WS 1473/1031 was shown to significantly improve nocturnal voiding frequency compared to placebo, with similar effects compared to tamsulosin or the $5\alpha\text{-reductase}$ inhibitor finasteride (Oelke et al., 2014). No further studies have been enrolled since then. However, a database search in 2022 including 3,000 private practices in Germany revealed a significant association between WS 1473/1031 prescription and reduced incidence of urinary incontinence and urinary retention compared to tamsulosin and tamsulosin/dutasteride (5α-reductase blocker), as well as reduced incidence of erectile

dysfunction compared to dutasteride (Madersbacher et al., 2023). In all four studies the manufacturer of the extract was involved.

One observational study was investigating the effectiveness of a standardized herbal extract containing a combination of Cucurbita pepo L (Marrow), Rhus aromatica bark (Fragrant sumac), and hops, in women with overactive bladder (Gauruder-Burmester et al., 2019). Of the 113 patients included, nearly the half (61 patients) used concomitant medications (e.g., antihypertensive, levothyroxine, lipid/cholesterol lowering agents, low dose ASS, NSAIDS) within the frame of a routine clinical setting. Considering the noninterventional character of this study, the herbal combination was demonstrated to improve overactive bladder symptoms and quality of life. A controlled study has not yet been initiated.

3.5 Upper respiratory tract infections (URTI)

The search on herbal medicines for the indication Upper Respiratory Infections revealed 24 publications.

The most common indications studied for the effectiveness of herbal medications were sinusitis, viral acute Rhisosinusitis (ARS) and common cold (N = 13), bronchitis (N = 8), and less frequently on acute cough (N = 2) and Acute lower and upper tract respiratory infections (N = 1) and chronic rhinosinusitis (N = 1). Most of them (N = 18) were double-blind randomized placebo-controlled trials, there were also randomized controlled trials that compared herbal medication to other herbal medication (N = 2) or to antibiotics (N = 1). Other study designs involved prospective cohorts (N = 3) and one retrospective cohort.

3.5.1 Sinusitis/common cold and chronic rhinosinusitis

Studies on treatment of acute sinusitis and acute rhinosinusitis used a follow-up period between 7 and 14 days, with the (adapted) Sinusitis Severity Score (SSS) (N = 2), the Major Symptom Score (MSS) (N = 4), the Total Symptom Score (N = 1) and facial pain relief (N = 1) as primary endpoints. All studies reported significantly improvement of the intervention group over the placebo or control group.

The treatment of acute sinusitis and acute rhinosinusitis with Eps 7630 (standardized root extract of Pelargonium sidoides DC (Pelargonium) was studied in two double blind randomised placebo controlled trials (Bachert et al., 2009; Dejaco et al., 2019) and in one prospective (Perić et al., 2020), randomized, open-label, noninferiority study comparing study medication to Amoxicillin All three studies reported a significant superiority resp. Non-inferiority for Eps 7630. The use of the standardized herbal extract BNO 1016 (Primulae flos (Primrose), Gentiana lutea Ruiz and Pav. Ex G.Don (Yellow gentian), Rumicis herba (Sorrel), Sambuci flos (Elderflower) and verbenae herba (Vervain) was tested in two randomised placebo controlled trials (Jund et al., 2015), one of which was blinded (Jund et al., 2015). Both studies showed stronger impact on the symptom score for BNO 1016 compared to placebo. One more study tested BNO 1016 in a multicenter, prospective, open-label study comparing its effect to intranasal fluticasone furoate, with patients in both groups showing improvement (Passali et al., 2015). ELOM-080 (standardized herbal drug preparation containing specially destilled oils from *Eucalyptus* (Eucalypt) and Citrus ×sinensis (Sweet orange) and *Myrtus* (Myrtle) and *Citrus limon* (L.) Osbeck (Lemon oil)) was evaluated once in a double blind randomised placebo controlled trial (Federspil et al., 1997) and once in a prospective, non-interventional parallel-group trial where the control group received BNO 1016 (Gottschlich et al., 2018). In both studies BNO 1016 showed superior results.

The use of extracts containing Echinacea for the treatment of common cold was positively tested in two studies, reporting on total number of facial tissues used in three to 7 days after intervention start (Naser et al., 2005) and on the Total Daily Symptom Scores (TDSS) after 7 days (Goel et al., 2004). No statistically significant differences were observed between treatment groups for the total symptom score (SS) after 14 days. In two other studies testing capsules/pills containing *Echinacea angustifolia* root and *Echinacea purpurea* root and *E. purpurea* herb there was no statistically significant difference between the intervention and placebo group concerning severity and duration of self-reported symptoms (Barrett et al., 2002) or global severity (Barrett et al., 2010).

In a double blind randomised placebo controlled trial BNO 1016 was tested for the treatment of chronic rhinosinusitis. The results reveal that the herbal drug was not superior over placebo regarding the Major Symptom Score (MSS) in week 8 and week 12 (Palm et al., 2017).

3.5.2 Bronchitis

For bronchitis, nine studies were included, of which six were double-blind randomized placebo-controlled trials, testing EPs 7630 (N = 5) (Matthys et al., 2003; Chuchalin et al., 2005; Matthys and Heger, 2007; Matthys et al., 2010; Kähler et al., 2019) or ELOM-080 (N = 1) (Gillissen et al., 2013). The prospective observational studies included a standardized syrup of *Hedera helix* L (Ivy leaves) (N = 1) (Fazio et al., 2009), pills with ethanolic Ivy-leaves dry extracts (N = 1) (Hecker et al., 2002) and EPs 7630 (N = 1) (Matthys and Heger, 2007).

Using a follow-up period of 7 days to 4 weeks, all but one (double-blinded placebo controlled trial) (Matthys et al., 2003) reported positive effects of the study medication on either Bronchitis Severity Scores, change of symptoms and coughing frequency.

3.5.3 Acute cough

The treatment of acute cough with EA-575 (standardized extract from *H. helix* L.) was tested against placebo in one double blind randomized placebo controlled trial and reported a significantly better improvement of cough severity (CS) assessed by Visual Analogue Scale (VAS) in the intervention group after 1 week as compared to placebo (Schaefer et al., 2016).

3.5.4 Acute lower and upper tract respiratory infections

We included one retrospective cohort study comparing people with acute lower and upper tract respiratory infections who were prescribed a phytopharmaceutical to those who were not prescribed such drugs. They found that extract EPs 7630 (description see 3.5.1) (odds ratio (OR) 0.49 [95% CI: 0.43–0.57]) and thyme extract (OR 0.62 [0.49–0.76]) compared to no phytopharmaceutical prescription

exhibited the strongest decrease in antibiotics prescriptions among patients treated by general practitioners (Martin et al., 2020).

4 Discussion

The aim of this review is to depict the current evidence for the therapeutic efficacy of herbal medicines. Therefore, we conducted a literature search with defined inclusion and exclusion criteria in particular to select information from clinical studies with high levels of evidence and legally approved (in Europe) herbal medicines. Certainly, life-threatening disease are not suitable for the treatment with herbal medicines. This is the reason why we limited our gynecological on psychosomatic disorders, complaints, gastrointestinal disorders and common infectious diseases of the urinary and the upper respiratory tract. Additionally, we concentrated on clinical trials with adult patients. It is to be emphasized that respective studies using herbal drugs have also been done in children with psychosomatic diseases (Verlaet et al., 2017; Schloss et al., 2021), IBS (Menon et al., 2023), gastrointestinal disorders (Michael et al., 2022), UTIs (Ching, 2022), and URIs (Mancak Karakus et al., 2023) to mention only some examples.

The use of herbal medicines in the treatment of psychosomatic disorders is widespread and accordingly a high number of clinical studies was available for our analysis. In our literature search, the term "psychosomatic disorders" has been chosen. This term has not been clearly defined but is related to diseases which involve both physical and psychological illness. In other words, the respective symptoms are caused by mental processes and not directly by a physical disorder. The hits we got are based on this "terminology". In contrast, the term "mental illnesses" which also includes psychological or behavioral manifestations is strictly defined as "health conditions with changes in emotion, thinking or behavior" (Stein et al., 2021). However, even this definition is problematic, since there are concerns about specific conditions, the discrimination between independent biological entities or value-laden social constructs, and the defined indicators of dysfunction (Stein et al., 2021). Independent on these concerns, we did not apply this search term. Therefore, we cannot exclude that (very few) articles have not been discovered with our search strategy.

For the treatment of depressive disorders, St. John's wort is wellestablished and the studies we selected were predominantly positive regarding improvement of symptoms. Concurrently, SJW is well tolerated and in the majority of the studies at least equal to conventional medication like tricyclic anti-depressants and selective serotonin reuptake inhibitors, which exhibit in part notable adverse events impacting patients' quality of life of (Voican et al., 2014; Jakobsen et al., 2017).

In contrast evidence for insomnia and anxiety was thinner. It would be worthwhile to study the use of herbal drugs as alternative medication for the treatment of sleeping disorders, as for elderly people or long term use conventional hypnotics are not always the best option (Wortelboer et al., 2002; Cheng et al., 2020). All the studies we included were using valerian root extract alone or in combination with Humulus lupulus extract and showed positive effects on sleep without notable side effects. The few studies we

selected for anxiety demonstrated efficacy of lavender extract (Lavandula angustifolia) and also here we had a homogenous picture of good efficacy along with good tolerability.

Several years ago, consistent beneficial effects of Ginkgo biloba for patients with cerebral insufficiency were proven in a systematic review (Kleijnen and Knipschild, 1992). However, the methodologic quality of many trials was considered to be poor. Moreover, the studies entailed a heterogeneous collection of target health problems, ranging from overt dementia to noncognitive manifestations of brain dysfunction, such as vertigo and tinnitus. More recently, the results of several new Ginkgo biloba trials have been published, most of them focusing on dementia, and showing positive effects. Probably the most talked about is the trial of the North American EGb Study Group, which was published in the JAMA in 1997 and showed a modest improvement of the cognitive performance and the social functioning of the demented patients involved (Le Bars et al., 1997), which is well in line with the studies we have collected.

In addition, menopausal symptoms and premenstrual syndrome are suitable for treatment with herbal medicines. In the here collected studies, no overall negative effects were observed and adverse events did not occur more frequently than in the comparison groups. A consistent picture emerged when comparing herbal treatment with synthetic drugs or placebo: while herbal drugs and treatment with, e.g., HRT or pyridoxine showed equal efficacy, herbal treatment was in general superior to placebo administration, except for one study.

Effective treatment of menopausal symptoms with black cohosh is supported with multiple study designs. Regardless of the study quality, there are no contradictory results.

The evidence for the treatment of PMS with VAC initially appears similar to that of black cohosh for menopausal symptoms. However, the sample sizes have been insufficient and there was a complete lack of comparisons of VAC with other therapies. Also of interest are the hints on the importance of the dose and continuous administration. A higher dosage did not have a higher efficacy compared to the standard dosage, but slightly more participants experienced adverse events (Momoeda et al., 2014). This suggests a preference for the standard dosage of VAC. Continuous use of VAC is recommended, as it has been shown that symptoms increase significantly, even if they are still lower than before therapy (Bachert et al., 2009).

However, further research is needed for both gynecological indications. Only one study each on sage for menopausal symptoms and SJW for premenstrual symptoms was found (Lauritzen et al., 1997; Lauritzen et al., 1997; Adeyemo et al., 2013). The trend-setting results point to positive effects which have to be confirmed.

For gastrointestinal disorders herbal drugs were, at least partially, shown to be similar efficacious as the standard treatment. Selected, non-toxic plant derived natural compounds may, therefore, replace synthesized drugs which are associated with undesired negative side effects and the therapeutic potential of the compounds may depend on both the plant extract and the type of disease to be treated. Indeed, SJW was not efficacious in treating IBS, whereas WS 1340/WS 1520 and STW 5 and STW 5-II showed efficacy in both IBS and FD. Considering the broad spectrum of gastrointestinal complaints, therapy of severe liver disease may

require more effort than treatment of moderate dyspepsia and, hence, herbal medicine may not replace standard therapy.

As no standard therapy has so far been established for FD (Madisch et al., 2018) and IBS (Lacy et al., 2021) the design of clinical studies is difficult, making it impossible to compare the phytodrug group with a "reference" cohort, and to finally assess the value of the phytodrugs.

Particular attention should be given to STW 5 containing greater celandine which has been related to liver and biliary tract disorders (Zielińska et al., 2018). Therefore, careful preclinical examination of potential toxic properties of a compound of question is necessary before starting clinical trials.

Overall, most of the studies were well designed (multicenter, double-blind, placebo-controlled trials) with large cohorts. Considering the low side effects and often significant improvements, it might be useful to conduct further studies to either gain more detailed information about herbal medicine or to transfer the knowledge to diseases with a similar cluster of symptoms, so that distinct ailments might particularly benefit from herbal medicine (Chey et al., 2015).

With respect to urinary tract infections (UTI), herbal medicines have been proven to be similar effective as antibiotics. Undoubtedly, the data encourages further research on herbal medicines as alternatives to antibiotics in acute lower uncomplicated UTI (Wagenlehner et al., 2018). The use of herbal medicines has also been considered to be a good and safe alternative to perioperative antibiotic prophylaxis (Miotla et al., 2018). However, whether herbal medicines may reduce or even replace antibiotics in future guideline-based regimen requires more prospective studies conducted on large groups of participants (Wawrysiuk et al., 2022).

It is important to note in this context that one study discriminated between HM responders and non-responders (Kulchavenya, 2018). This phenomenon is highly important, since it indicates that the application of HM in general might be restricted to a subset of patients. Unfortunately, no ongoing trials have been enrolled in this matter, and none of the publications cited here discussed the problem of acquired or innate resistance, at least from a theoretical point of view.

LUTS caused by BPH was treated differently than UTI, since the complications of BPH, namely, urinary incontinence, polyuria, urinary retention, and erectile dysfunction, have to be targeted. The clinical trials published so far point to the benefit of herbal medicines in reducing BPH symptoms. However, it is not clear yet whether the integration of herbal medicines may allow to reduce or even to avoid the use of standard medical therapeutics in this case.

Overall, several clinical studies conducted in the last years document a beneficial role of herbal medicines in the treatment of UTI and LUTS.

Upper Respiratory Infections (URIs) are a frequent cause of troublesome symptoms, that might be appropriately treated with herbal medicine. Most studies included in this paper evaluated herbal medicines for the treatment of acute bronchitis or common cold and acute sinusitis or rhinosinusitis.

The majority of the studies we included for the treatment of acute bronchitis tested *P. sidoides* against placebo and reported a statistically significant decrease of bronchitis symptoms and/severity. This is in line with the results of a systematic review and meta-analysis (Agbabiaka et al., 2008), although a more

recent systematic review judged that the evidence was of low quality (Timmer et al., 2013). Evidence for other herbal medicines in the treatment of acute bronchitis was scarce.

For the treatment of common cold we found some indications of effectiveness of *P. sidoides*, Eucalyptus, sweet orange, myrtle and lemon oil (ELOM-080) and for Gentianae radix, Primulae flos, Sambuci flos, Rumicis herba and verbenae herba (BNO 1016). A recent systematic review with network meta-analysis, showed very little solid evidence of herbal medicine *versus* placebo for common cold, with only *P. sidoides* and *Andrographis paniculata* showing a reliable decrease of symptoms. Better results were found for herbal medicine *versus* placebo concerning health related quality of life (HRQoL) (in particular *Spicae aetheroleum*) and for symptoms (Cineole and *P. sidoides*) (Hoang et al., 2023). A further systematic review reported on the efficacy of *P. sidoides* (liquid and tablet preparation) for the treatment of acute bronchitis, showing a positive results with, however, low evidence quality (Timmer et al., 2013).

Although herbal medicines are considered to be safe in principle, this might not always be the case. Some herbal compounds are suspected to be carcinogenic and/or hepatotoxic. Herbal products have also been shown to inhibit and/or induce drug-metabolizing enzymes (Moreira et al., 2014). This has to be taken into account, since herbal medicines are often used in combination with conventional drugs. In this context, preparations with SJW may reduce the efficacy of chemotherapy and of anticoagulants but enhance the one of certain consciousness-lowering agents (e.g., sedative medicines, antidepressants) (Nicolussi et al., 2020; Scholz et al., 2021). Due to potential liver toxicity of chelidonium majus, preparations containing more than 2.5 mg daily dose of whole chelidonium alkaloids had to be withdrawn, and for all preparations with lower daily doses, their instruction leaflet must include warnings on liver toxicity (Rosien, 2019). Therefore, the drug's safety must always be carefully investigated and guaranteed by the producers and the regulatory authorities.

The analysis of the outcomes in the selected disorders reflects that herbal medicines are most efficacious for the treatment of URTI (Figure 5), followed by gynecological complaints (Figure 2) and psychosomatic disorders (Figure 1). For the treatment of urological diseases (Figure 4) in particular UTI and LUTS, we could select only 16 studies according to our strict inclusion/exclusion criteria and therefore more studies of high quality have to be performed to gain a better insight into the efficacy of herbal drugs for these ailments. Gastrointestinal diseases hold a special position as only the added value of the phytodrugs to the conventional therapy was tested. In addition, the number of studies we selected was small (Figure 3), making it difficult to judge the efficacy of herbal drugs for this indication.

This report on the current state of research on the clinical benefits of herbal medicines for non-life-threatening ailments has some limitations.

- 1. The literature search had to be restricted to Pubmed, because other relevant databases like e.g., EMBASE or CINAHL have not been accessible to the authors.
- 2. Further limitations are the small cohorts in some of the studies
- 3. Or that the results/outcomes of some studies have been reanalyzed from previous studies.

4. A general obstacle of data interpretation is that for some indications, in particular for gastrointestinal diseases, herbal medicines are predominantly co-administered with standard therapy, which makes it difficult to estimate the clinical benefit of the phytodrug alone.

5 Perspective

Our literature research gives insights into applied herbal medicines for selected indications, the study outcomes and their quality. Based on our results, we (the authors) provide an overview for patients and healthcare practitioners which extracts can be recommended for the treatment if which disorder/complaint (Supplementary Table S1).

In this context we recommend in particular *H. perforatum* L. for depressive disorder, *V. agnus castus* L. for menstrual complaints, *Cimicifica racemose* (L.) for menopausal symptoms, a combination of *I. amara* L., *M. chamomilla* L., *Mentha* × *piperita* L., *C. carvi* L., *G. glabra* L. and *M. officinalis* L., for functional dyspepsia, a combination of *C. erythraea, Levisticum officinale* W.D.J.Koch and *Rosmarinus officinalis* L. for uncomlicated urinary tract infections, *P. sidoides* DC. for bronchitis and sinusitis and finally *H. helix* for cough (Supplementary Table S1). These recommendations are based on studies with the highest levels of evidence (RCTs).

However, evidence for efficacy of herbal medicines is still not satisfying in order to integrate them in conventional medicine guidelines and standard treatment regimen, which is the reason why statutory health insurances do not reimburse the costs. In fact, herbal medicines are highly popular and accepted among patients, since their application is safe since they do not exert severe side-effects. Especially when conventional medical therapies fail due to undesired side effects having a negative impact on the quality of life, patients are willing to purchase herbal medicines at their own expense. Often doctors do not know about the self-medication activities of their patients and in consequence cannot monitor the treatment with herbal medicines and possible interactions with other drugs.

The discrepancy between available results from clinical research and the use of herbal medicines under everyday conditions shows that we need to perform more interdisciplinary research studies in the future in order to collect scientific sound evidence on their benefits. Clinical research can provide information on the efficacy of phytodrugs and the importance of genetic dispositions and metabolism as well as possible interactions with other medicines. For effectiveness under everyday conditions (from bedside to practice), methods of health services research are necessary. With the help of these, the outcomes of herbal medicines can be recorded from different perspectives, in particular those of the patients (patient-reported outcomes For (PROs)). longitudinal observations, analyses of health insurance and sales volume data are also relevant, using prescriptions and the over-the-counter sales to get a picture on the needs of the patients and the acceptance of phytotherapy by healthcare practitioners. In order to pave the way for the integration of herbal medicines into therapy guidelines and regimens, findings from clinical studies should be carefully evaluated for their transferability to everyday healthcare within the scope of health services research. This way could lead to novel rational efficacious therapy strategies with less side-effects and better compliance of the patients.

Data availability statement

The original contributions presented in the study are included in the article/Supplementary Material, further inquiries can be directed to the corresponding author.

Author contributions

SS: Investigation, Formal analysis, Writing–Original Draft. JR: Investigation, Formal analysis, Writing–Original Draft, Visualization. MA: Methodology, Investigation, Formal analysis, Writing–Original Draft. RB: Investigation, Formal analysis, Writing–Original Draft. BB: Conceptualization, Methodology, Investigation, Formal analysis, Writing–Original Draft, Supervision. All authors contributed to the article and approved the submitted version.

Conflict of interest

The authors declare that the research was conducted in the absence of any commercial or financial relationships that could be construed as a potential conflict of interest.

Publisher's note

All claims expressed in this article are solely those of the authors and do not necessarily represent those of their affiliated organizations, or those of the publisher, the editors and the reviewers. Any product that may be evaluated in this article, or claim that may be made by its manufacturer, is not guaranteed or endorsed by the publisher.

Supplementary material

The Supplementary Material for this article can be found online at: https://www.frontiersin.org/articles/10.3389/fphar.2023.1234701/full#supplementary-material

References

Adeyemo, O., Doi, H., Rajender Reddy, K., and Kaplan, D. E. (2013). Impact of oral silymarin on virus- and non-virus-specific T-cell responses in chronic hepatitis C infection. *J. Viral Hepat.* 20, 453–462. doi:10.1111/jvh.12050

Agbabiaka, T. B., Guo, R., and Ernst, E. (2008). Pelargonium sidoides for acute bronchitis: A systematic review and meta-analysis. *Phytomedicine* 15, 378–385. doi:10. 1016/j.phymed.2007.11.023

Albrecht, U., Goos, K. H., and Schneider, B. (2007). A randomised, double-blind, placebo-controlled trial of a herbal medicinal product containing Tropaeoli majoris herba (Nasturtium) and Armoraciae rusticanae radix (Horseradish) for the prophylactic treatment of patients with chronically recurrent lower urinary tract infections. *Curr. Med. Res. Opin.* 23, 2415–2422. doi:10.1185/030079907X233089

Anghelescu, I. G., Kohnen, R., Szegedi, A., Klement, S., and Kieser, M. (2006). Comparison of Hypericum extract WS 5570 and paroxetine in ongoing treatment after recovery from an episode of moderate to severe depression: Results from a randomized multicenter study. *Pharmacopsychiatry* 39, 213–219. doi:10.1055/s-2006-951388

Armour, M., Ee, C. C., Hao, J., Wilson, T. M., Yao, S. S., and Smith, C. A. (2018). Acupuncture and acupressure for premenstrual syndrome. *Cochrane Database Syst. Rev.* 8, CD005290. doi:10.1002/14651858.CD005290.pub2

AWMF (2020). Peri- and postmenopause – diagnosis and interventions. Guideline of the DGGG, SGGG and OEGGG (S3 level, AWMF registry No. 015-062, january 2020). Marburg, Germany: Arbeitsgemeinschaft der Wissenschaftlichen Medizinischen Fachgesellschaften e.V.

Bachert, C., Schapowal, A., Funk, P., and Kieser, M. (2009). Treatment of acute rhinosinusitis with the preparation from Pelargonium sidoides EPs 7630: A randomized, double-blind, placebo-controlled trial. *Rhinology* 47, 51–58.

Bachmeier, B. E., Iancu, C. M., Killian, P. H., Kronski, E., Mirisola, V., Angelini, G., et al. (2009). Overexpression of the ATP binding cassette gene ABCA1 determines resistance to Curcumin in M14 melanoma cells. *Mol. Cancer* 8, 129. doi:10.1186/1476-4598-8-129

Bachmeier, B. E., Mirisola, V., Romeo, F., Generoso, L., Esposito, A., Dell'eva, R., et al. (2010). Reference profile correlation reveals estrogen-like trancriptional activity of Curcumin. *Cell Physiol. Biochem.* 26, 471–482. doi:10.1159/000320570

Bachmeier, B. E., Mohrenz, I. V., Mirisola, V., Schleicher, E., Romeo, F., Hohneke, C., et al. (2008). Curcumin downregulates the inflammatory cytokines CXCL1 and -2 in breast cancer cells via NFkappaB. *Carcinogenesis* 29, 779–789. doi:10.1093/carcin/bgm248

Bachmeier, B., Nerlich, A. G., Iancu, C. M., Cilli, M., Schleicher, E., Vene, R., et al. (2007). The chemopreventive polyphenol Curcumin prevents hematogenous breast cancer metastases in immunodeficient mice. *Cell Physiol. Biochem.* 19, 137–152. doi:10.1159/000099202

Bai, W., Henneicke-Von Zepelin, H. H., Wang, S., Zheng, S., Liu, J., Zhang, Z., et al. (2007). Efficacy and tolerability of a medicinal product containing an isopropanolic black cohosh extract in Chinese women with menopausal symptoms: A randomized, double blind, parallel-controlled study versus tibolone. *Maturitas* 58, 31–41. doi:10. 1016/j.maturitas.2007.04.009

Barrett, B., Brown, R., Rakel, D., Mundt, M., Bone, K., Barlow, S., et al. (2010). Echinacea for treating the common cold: A randomized trial. *Ann. Intern. Med.* 153, 769–777. doi:10.7326/0003-4819-153-12-201012210-00003

Barrett, B. P., Brown, R. L., Locken, K., Maberry, R., Bobula, J. A., and D'alessio, D. (2002). Treatment of the common cold with unrefined echinacea. A randomized, double-blind, placebo-controlled trial. *Ann. Intern Med.* 137, 939–946. doi:10.7326/0003-4819-137-12-200212170-00006

Berger, D., Schaffner, W., Schrader, E., Meier, B., and Brattstrom, A. (2000). Efficacy of Vitex agnus castus L. extract Ze 440 in patients with pre-menstrual syndrome (PMS). *Arch. Gynecol. Obstet.* 264, 150–153. doi:10.1007/s004040000123

Bittel, M., Rakoczy, T., Fröhlich, A., and Langhorst, J. (2022). Phytotherapie bei psychischen Erkrankungen in medizinischen Leitlinien. Z. für Phytother. 43, 112–120. doi:10.1055/a-1716-9651

Bjerkenstedt, L., Edman, G. V., Alken, R. G., and Mannel, M. (2005). Hypericum extract LI 160 and fluoxetine in mild to moderate depression: A randomized, placebocontrolled multi-center study in outpatients. *Eur. Arch. Psychiatry Clin. Neurosci.* 255, 40–47. doi:10.1007/s00406-004-0532-z

Bommer, S., Klein, P., and Suter, A. (2011). First time proof of sage's tolerability and efficacy in menopausal women with hot flushes. *Adv. Ther.* 28, 490–500. doi:10.1007/s12325-011-0027-z

Brenner, R., Azbel, V., Madhusoodanan, S., and Pawlowska, M. (2000). Comparison of an extract of hypericum (li 160) and sertraline in the treatment of depression: A double-blind, randomized pilot study. *Clin. Ther.* 22, 411–419. doi:10.1016/S0149-2018/00/89010.4

Briese, V., Stammwitz, U., Friede, M., and Henneicke-Von Zepelin, H. H. (2007). Black cohosh with or without St. John's wort for symptom-specific climacteric treatment-results of a large-scale, controlled, observational study. *Maturitas* 57, 405–414. doi:10.1016/j.maturitas.2007.04.008

Burkhardt, H., and Wehling, M. (2010). [Difficulties in pharmacotherapy of the elderly]. Der Internist $51,\,737-747.$ doi:10.1007/s00108-010-2582-9

Canning, S., Waterman, M., Orsi, N., Ayres, J., Simpson, N., and Dye, L. (2010). The efficacy of *Hypericum perforatum* (St john's wort) for the treatment of premenstrual syndrome: A randomized, double-blind, placebo-controlled trial. *CNS Drugs* 24, 207–225. doi:10.2165/11530120-000000000-00000

Cheng, B., Liu, Y., Tian, J., Gao, R., and Liu, Y. (2020). Complementary and alternative medicine for the treatment of insomnia: An overview of scientific evidence from 2008 to 2018. *Curr. Vasc. Pharmacol.* 18, 307–321. doi:10.2174/1570161117666190506111239

Chey, W. D., Kurlander, J., and Eswaran, S. (2015). Irritable bowel syndrome: A clinical review. *JAMA* 313, 949–958. doi:10.1001/jama.2015.0954

Ching, C. B. (2022). Non-antibiotic approaches to preventing pediatric UTIs: A role for D-mannose, cranberry, and probiotics? *Curr. Urol. Rep.* 23, 113–127. doi:10.1007/s11934-022-01094-w

Chuchalin, A. G., Berman, B., and Lehmacher, W. (2005). Treatment of acute bronchitis in adults with a pelargonium sidoides preparation (EPs 7630): A randomized, double-blind, placebo-controlled trial. *Explore (New York, N.Y.)* 1, 437–445. doi:10.1016/j.explore.2005.08.009

Cornberg, M., Wedemeyer, H., and Manns, M. P. (2002). Treatment of chronic hepatitis C with PEGylated interferon and ribavirin. *Curr. Gastroenterol. Rep.* 4, 23–30. doi:10.1007/s11894-002-0034-y

Corrao, S., Scaglione, R., Calvo, L., and Licata, G. (2007). Methodological matters on an alzheimer's dementia trial: Is a double-blind randomized controlled study design sufficient to draw strong conclusions on treatment? Reply to Dr mazza and colleagues. *Eur. J. Neurology* 14, e11; author reply e12–e11. doi:10.1111/j.1468-1331.2007.01713.x

Darbinyan, V., Aslanyan, G., Amroyan, E., Gabrielyan, E., Malmstrom, C., and Panossian, A. (2007). Clinical trial of Rhodiola rosea L. extract SHR-5 in the treatment of mild to moderate depression. *Nordic J. Psychiatry* 61, 343–348. doi:10.1080/08039480701643290

Davidson, J. R. T., Gadde, K. M., Fairbank, J. A., Krishnan, R. R., Califf, R. M., Binanay, C., et al. (2002). Effect of *Hypericum perforatum* (St John's wort) in major depressive disorder - a randomized controlled trial. *Jama* 287, 1807–1814. doi:10.1001/jama.287.14.1807

Dejaco, D., Bocian-Sobkowska, J., Szymanski, W., Zacke, G., Hockner, V., and Riechelmann, H. (2019). Tavipec in acute rhinosinusitis: A multi-centre, doubleblind, randomized, placebo-controlled, clinical trial. *Rhinology* 57, 367–374. doi:10.4193/Rhin19.089

Donath, F., Quispe, S., Diefenbach, K., Maurer, A., Fietze, I., and Roots, I. (2000). Critical evaluation of the effect of valerian extract on sleep structure and sleep quality. *Pharmacopsychiatry* 33, 47–53. doi:10.1055/s-2000-7972

Dorn, M. (2000). Efficacy and tolerability of baldrian versus oxazepam in non-organic and non-psychiatric insomniacs: A randomised, double-blind, clinical, comparative study. Forsch Komplementarmed Klass. Naturheilkd 7, 79–84. doi:10.1159/000021314

Drewe, J., Zimmermann, C., and Zahner, C. (2013). The effect of a Cimicifuga racemosa extracts Ze 450 in the treatment of climacteric complaints-an observational study. *Phytomedicine* 20, 659–666. doi:10.1016/j.phymed.2013.02.012

Engelmann, U., Walther, C., Bondarenko, B., Funk, P., and Schläfke, S. (2011). Efficacy and safety of a combination of sabal and urtica extract in lower urinary tract symptoms. A randomized, double-blind study versus tamsulosin. *Arzneimittelforschung* 56, 222–229. doi:10.1055/s-0031-1296714

Fathalah, W. F., Aziz, M. A., Abou El Soud, N. H., and El Raziky, M. E. (2017). High dose of silymarin in patients with decompensated liver disease: A randomized controlled trial. *J. Interferon Cytokine Res.* 37, 480–487. doi:10.1089/jir.2017.0051

Fava, M., Alpert, J., Nierenberg, A. A., Mischoulon, D., Otto, M. W., Zajecka, J., et al. (2005). A double-blind, randomized trial of St John's wort, fluoxetine, and placebo in major depressive disorder. *J. Clin. Psychopharmacol.* 25, 441–447. doi:10.1097/01.jcp. 0000178416.60426.29

Fazio, S., Pouso, J., Dolinsky, D., Fernandez, A., Hernandez, M., Clavier, G., et al. (2009). Tolerance, safety and efficacy of Hedera helix extract in inflammatory bronchial diseases under clinical practice conditions: A prospective, open, multicentre postmarketing study in 9657 patients. *Phytomedicine* 16, 17–24. doi:10.1016/j. phymed.2006.05.003

Feagan, B. G., Rochon, J., Fedorak, R. N., Irvine, E. J., Wild, G., Sutherland, L., et al. (1995). Methotrexate for the treatment of crohn's disease. The North American crohn's study group investigators. *N. Engl. J. Med.* 332, 292–297. doi:10.1056/NEJM199502023320503

Federspil, P., Wulkow, R., and Zimmermann, T. (1997). [Effects of standardized Myrtol in therapy of acute sinusitis-results of a double-blind, randomized multicenter study compared with placebo]. *Laryngo- rhino- Otol.* 76, 23–27. doi:10.1055/s-2007-997381

Ferenci, P., Scherzer, T. M., Hofer, H., Schniger-Hekele, M., and Steindl-Munda, P. (2008). Silibinin is a potent antiviral agent in patients with chronic hepatitis C not responding to antiviral combination therapy. *J. Hepatology* 48, S28. doi:10.1016/s0168-8278(08)60065-3

Ford, O., Mol, B., Roberts, H., and Ford, O. (2006). Progesterone for premenstrual syndrome. *Cochrane Database Syst. Rev.* 2012, CD003415. doi:10.1002/14651858. CD003415.pub4

Fried, M. W., Navarro, V. J., Afdhal, N., Belle, S. H., Wahed, A. S., Hawke, R. L., et al. (2012). Effect of silymarin (milk thistle) on liver disease in patients with chronic hepatitis C unsuccessfully treated with interferon therapy: A randomized controlled trial. *JAMA* 308, 274–282. doi:10.1001/jama.2012.8265

Friede, M., Von Zepelin, H. H. H., and Freudenstein, J. (2001). Differential therapy of mild to moderate depressive episodes (ICD-10 F 32.0; F 32.1) with St. John's wort. *Pharmacopsychiatry* 34, S38–S41. doi:10.1055/s-2001-15459

Friederichsen, L., Nebel, S., Zahner, C., Butikofer, L., and Stute, P. (2020). Effect of CIMicifuga racemosa on metaBOLIC parameters in women with menopausal

symptoms: A retrospective observational study (CIMBOLIC). Archives Gynecol. Obstetrics 301, 517–523. doi:10.1007/s00404-019-05366-8

Fries, C. J. (2019). Healing health care: From sick care towards salutogenic healing systems. Soc. Theory and Health 18, 16–32. doi:10.1057/s41285-019-00103-2

Gastpar, M., Singer, A., and Zeller, K. (2006). Comparative efficacy and safety of a once-daily dosage of hypericum extract STW3-VI and citalopram in patients with moderate depression: A double-blind, randomised, multicentre, placebo-controlled study. *Pharmacopsychiatry* 39, 66–75. doi:10.1055/s-2006-931544

Gastpar, M., Singer, A., and Zeller, K. (2005). Efficacy and tolerability of hypericum extract STW3 in long-term treatment with a once-daily dosage in comparison with sertraline. *Pharmacopsychiatry* 38, 78–86. doi:10.1055/s-2005-837807

Gauruder-Burmester, A., Heim, S., Patz, B., and Seibt, S. (2019). Cucurbita pepo-rhus aromatica-humulus lupulus combination reduces overactive bladder symptoms in women - a noninterventional study. *Planta Med.* 85, 1044–1053. doi:10.1055/a-0946-2280

Gavrilova, S. I., Preuss, U. W., Wong, J. W., Hoerr, R., Kaschel, R., Bachinskaya, N., et al. (2014). Efficacy and safety of ginkgo biloba extract EGb 761 in mild cognitive impairment with neuropsychiatric symptoms: A randomized, placebo-controlled, double-blind, multi-center trial. *Int. J. Geriatr. Psychiatry* 29, 1087–1095. doi:10.1002/gps.4103

Gillissen, A., Wittig, T., Ehmen, M., Krezdorn, H. G., and Mey, C. D. (2013). A multicentre, randomised, double-blind, placebo-controlled clinical trial on the efficacy and tolerability of GeloMyrtol[®] forte in acute bronchitis. *Drug Res.* 63, 19–27. doi:10.1055/s-0032-1331182

Goel, V., Lovlin, R., Barton, R., Lyon, M. R., Bauer, R., Lee, T. D., et al. (2004). Efficacy of a standardized echinacea preparation (echinilin) for the treatment of the common cold: A randomized, double-blind, placebo-controlled trial. *J. Clin. Pharm. Ther.* 29, 75–83. doi:10.1111/j.1365-2710.2003.00542.x

Gottschlich, S., Röschmann, K., and Candler, H. (2018). Phytomedicines in acute rhinosinusitis: A prospective, non-interventional parallel-group trial. *Adv. Ther.* 35, 1023–1034. doi:10.1007/s12325-018-0736-7

Gründer, G., and Benkert, O. (2012). Handbuch der Psychopharmakotherapie. Berlin, Heidelberg: Springer.

Grunze, A., Mago, R., and Grunze, H. (2017). [Side effects of psychotropic medication: Suggestions for clinical practice]. *DMW - Dtsch. Med. Wochenschr.* 142, 1690–1700. doi:10.1055/s-0043-110654

Gschwind, Y., Bridenbaugh, S., Reinhard, S., Granacher, U., Monsch, A., and Kressig, R. (2017). Ginkgo biloba special extract LI 1370 improves dual-task walking in patients with MCI: A randomised, double-blind, placebo-controlled exploratory study. *Aging Clin. Exp. Res.* 29, 609–619. doi:10.1007/s40520-016-0699-y

Hansgen, K. D., Vesper, J., and Ploch, M. (1994). Multicenter double-blind study examining the antidepressant effectiveness of the hypericum extract LI 160. *J. Geriatr. Psychiatry Neurol.* 7 (1), S15–S18. doi:10.1177/089198879400700106

Harrer, G., Hubner, W. D., and Podzuweit, H. (1994). Effectiveness and tolerance of the hypericum extract LI 160 compared to maprotiline: A multicenter double-blind study. *J. Geriatr. Psychiatry Neurol.* 7 (1), S24–S28. doi:10.1177/089198879400700108

Haupt, M., and Vollmar, H. C. (2008). "Psychische Erkrankungen bei älteren Patienten," in *Psychische erkrankungen in der Hausarztpraxis*. Editors F Schneider and W Niebling (Berlin, Heidelberg: Springer), 517–532.

Hawke, R. L., Schrieber, S. J., Soule, T. A., Wen, Z. M., Smith, P. C., Reddy, K. R., et al. (2010). Silymarin ascending multiple oral dosing phase I study in noncirrhotic patients with chronic hepatitis C. *J. Clin. Pharmacol.* 50, 434–449. doi:10.1177/0091270009347475

Hecker, M., Runkel, F., and Voelp, A. (2002). [Treatment of chronic bronchitis with ivy leaf special extract-multicenter post-marketing surveillance study in 1,350 patients]. Forsch. Komplementarmedizin Klass. Naturheilkd. 9, 77–84. doi:10.1159/000057269

Hoang, M. P., Seresirikachorn, K., Chitsuthipakorn, W., and Snidvongs, K. (2023). Herbal medicines for rhinosinusitis: A systematic review and network meta-analysis. *Curr. Allergy Asthma Rep.* 23, 93–109. doi:10.1007/s11882-022-01060-z

Holler, M., Steindl, H., Abramov-Sommariva, D., Wagenlehner, F., Naber, K. G., and Kostev, K. (2021). Treatment of urinary tract infections with Canephron* in Germany: A retrospective database analysis. *Antibiot.* (*Basel*) 10, 685. doi:10.3390/antibiotics10060685

Huber, R., Ditfurth, A. V., Amann, F., Güthlin, C., Rostock, M., Trittler, R., et al. (2007). Tormentil for active ulcerative colitis: An open-label, dose-escalating study. *J. Clin. Gastroenterology* 41, 834–838. doi:10.1097/MCG.0b013e31804b2173

Jakobsen, J. C., Katakam, K. K., Schou, A., Hellmuth, S. G., Stallknecht, S. E., Leth-Møller, K., et al. (2017). Selective serotonin reuptake inhibitors versus placebo in patients with major depressive disorder. A systematic review with meta-analysis and Trial Sequential Analysis. *BMC Psychiatry* 17, 58. doi:10.1186/s12888-016-1173-2

Jaume, F., Valls-Mateus, M., and Mullol, J. (2020). Common cold and acute rhinosinusitis: Up-to-Date management in 2020. *Curr. Allergy Asthma Rep.* 20, 28. doi:10.1007/s11882-020-00917-5

Julia Molla, M. D., Garcia-Sanchez, Y., Romeu Sarri, A., and Perez-Lopez, F. R. (2009). Cimicifuga racemosa treatment and health related quality of life in post-menopausal Spanish women. *Gynecol. Endocrinol.* 25, 21–26. doi:10.1080/09513590802404005

Jund, R., Mondigler, M., Stammer, H., Stierna, P., and Bachert, C. (2015). Herbal drug BNO 1016 is safe and effective in the treatment of acute viral rhinosinusitis. *Acta oto-laryngologica* 135, 42–50. doi:10.3109/00016489.2014.952047

Jung, N., Tometten, L., and Draenert, R. (2023). Choosing Wisely internationally – helpful recommendations for antimicrobial stewardship!. *Infection* 51, 567–581. doi:10.1007/s15010-023-02005-y

Kähler, C., Derezinski, T., Bocian-Sobkowska, J., Keckeis, A., and Zacke, G. (2019). Spicae aetheroleum in uncomplicated acute bronchitis: A double-blind, randomised clinical trial. *Wien. Med. Wochenschr.* 169, 137–148. doi:10.1007/s10354-017-0612-0

Kalb, R., Trautmann-Sponsel, R. D., and Kieser, M. (2001). Efficacy and tolerability of Hypericum extract WS 5572 versus placebo in mildly to moderately depressed patients - a randomized double-blind multicenter clinical trial. *Pharmacopsychiatry* 34, 96–103. doi:10.1055/s-2001-14280

Kasper, S., Anghelescu, I., and Dienel, A. (2015). Efficacy of orally administered Silexan in patients with anxiety-related restlessness and disturbed sleep-A randomized, placebo-controlled trial. *Eur. Neuropsychopharmacol.* 25, 1960–1967. doi:10.1016/j.europsychopharmacol.

Kasper, S., Anghelescu, I. G., Szegedi, A., Dienel, A., and Kieser, M. (2007). Placebo controlled continuation treatment with Hypericum extract WS 5570 after recovery from a mild or moderate depressive episode. *Wien Med. Wochenschr* 157, 362–366. doi:10. 1007/s10354-007-0441-7

Kasper, S., Anghelescu, I. G., Szegedi, A., Dienel, A., and Kieser, M. (2006). Superior efficacy of St john's wort extract WS 5570 compared to placebo in patients with major depression: A randomized, double-blind, placebo-controlled, multi-center trial [ISRCTN77277298]. *BMC Med.* 4, 14. doi:10.1186/1741-7015-4-14

Kasper, S., Gastpar, M., Muller, W. E., Volz, H. P., Moller, H. J., Dienel, A., et al. (2010). Silexan, an orally administered Lavandula oil preparation, is effective in the treatment of 'subsyndromal' anxiety disorder: A randomized, double-blind, placebo controlled trial. *Int. Clin. Psychopharmacol.* 25, 277–287. doi:10.1097/YIC. 0b013e32833b3242

Kasper, S., Gastpar, M., Muller, W. E., Volz, H. P., Moller, H. J., Schlafke, S., et al. (2014). Lavender oil preparation Silexan is effective in generalized anxiety disorder - a randomized, double-blind comparison to placebo and paroxetine. *Int. J. Neuropsychopharmacol.* 17, 859–869. doi:10.1017/S1461145714000017

Kasper, S., Volz, H. P., Dienel, A., and Schlafke, S. (2016). Efficacy of Silexan in mixed anxiety-depression-A randomized, placebo-controlled trial. *Eur. Neuropsychopharmacol.* 26, 331–340. doi:10.1016/j.euroneuro.2015.12.002

Kasper, S., Volz, H. P., Moller, H. J., Dienel, A., and Kieser, M. (2008). Continuation and long-term maintenance treatment with Hypericum extract WS 5570 after recovery from an acute episode of moderate depression-a double-blind, randomized, placebo controlled long-term trial. *Eur. Neuropsychopharmacol.* 18, 803–813. doi:10.1016/j.euroneuro.2008.06.006

Killian, P. H., Kronski, E., Michalik, K. M., Barbieri, O., Astigiano, S., Sommerhoff, C. P., et al. (2012). Curcumin inhibits prostate cancer metastasis *in vivo* by targeting the inflammatory cytokines CXCL1 and -2. *Carcinogenesis* 33, 2507–2519. doi:10.1093/carcin/bgs312

Kleijnen, J., and Knipschild, P. (1992). Ginkgo biloba. Lancet~340, 1136-1139.~doi:10.~1016/0140-6736(92)93158-j

Koetter, U., Schrader, E., Kaufeler, R., and Brattstrom, A. (2007). A randomized, double blind, placebo-controlled, prospective clinical study to demonstrate clinical efficacy of a fixed valerian hope extract combination (Ze 91019) in patients suffering from non-organic sleep disorder. *Phytother. Res.* 21, 847–851. doi:10.1002/ptr.2167

Korczyn, A. D. (2007). Comments on the article by mazza et al. Concerning ginkgo biloba and donepezil: A comparison in the treatment of alzheimer's dementia in a randomized placebo-controlled double-blind study. *Eur. J. Neurol.* 14, e9; author reply e10. doi:10.1111/j.1468-1331.2007.01710.x

Krebs, S., Omer, T. N., and Omer, B. (2010). Wormwood (Artemisia absinthium) suppresses tumour necrosis factor alpha and accelerates healing in patients with Crohn's disease – a controlled clinical trial. *Phytomedicine* 17, 305–309. doi:10.1016/j.phymed.2009.10.013

Kronski, E., Fiori, M. E., Barbieri, O., Astigiano, S., Mirisola, V., Killian, P. H., et al. (2014). miR181b is induced by the chemopreventive polyphenol curcumin and inhibits breast cancer metastasis via down-regulation of the inflammatory cytokines CXCL1 and -2. *Mol. Oncol.* 8, 581–595. doi:10.1016/j.molonc.2014.01.005

Kulchavenya, E. (2018). Acute uncomplicated cystitis: Is antibiotic unavoidable? *Ther. Adv. Urol.* 10, 257–262. doi:10.1177/1756287218783644

Kwan, I., and Onwude, J. L. (2015). Premenstrual syndrome. BMJ Clin. Evid. 2015, 0806

Laakmann, G., Schule, C., Baghai, T., and Kieser, M. (1998). St. John's wort in mild to moderate depression: The relevance of hyperforin for the clinical efficacy. *Pharmacopsychiatry* 31 (1), 54–59. doi:10.1055/s-2007-979346

Lacy, B. E., Pimentel, M., Brenner, D. M., Chey, W. D., Keefer, L. A., Long, M. D., et al. (2021). ACG clinical guideline: Management of irritable bowel syndrome. *Am. J. Gastroenterology* 116, 17–44. doi:10.14309/ajg.000000000001036

Lauritzen, C., Reuter, H. D., Repges, R., Bohnert, K. J., and Schmidt, U. (1997). Treatment of premenstrual tension syndrome with Vitex agnus castus controlled, double-blind study versus pyridoxine. *Phytomedicine* 4, 183–189. doi:10.1016/S0944-7113(97)80066-9

Laux, G. (2021). "Psychopharmakotherapie," in *Duale Reihe Psychiatrie, Psychosomatik und Psychotherapie*. Editors P. L Falkai, L. Gerd, A Deister, and H. J Möller. 7 ed (New York: Thieme).

Le Bars, P. L. (2003). Response patterns of EGb 761 in alzheimer's disease: Influence of neuropsychological profiles. *Pharmacopsychiatry* 36 (1), S50–S55. doi:10.1055/s-2003-40456

Le Bars, P. L., Katz, M. M., Berman, N., Itil, T. M., Freedman, A. M., and Schatzberg, A. F. (1997). A placebo-controlled, double-blind, randomized trial of an extract of Ginkgo biloba for dementia. North American EGb Study Group. *JAMA* 278, 1327–1332. doi:10.1001/jama.278.16.1327

Le Bars, P. L., Velasco, F. M., Ferguson, J. M., Dessain, E. C., Kieser, M., and Hoerr, R. (2002). Influence of the severity of cognitive impairment on the effect of the *Ginkgo biloba* extract EGb 761[®] in Alzheimer's disease. *Neuropsychobiology* 45, 19–26. doi:10. 1159/000048668

Lecrubier, Y., Clerc, G., Didi, R., and Kieser, M. (2002). Efficacy of St. John's wort extract WS 5570 in major depression: A double-blind, placebo-controlled trial. *Am. J. Psychiatry* 159, 1361–1366. doi:10.1176/appi.ajp.159.8.1361

Liske, E., Hanggi, W., Henneicke-Von Zepelin, H. H., Boblitz, N., Wustenberg, P., and Rahlfs, V. W. (2002). Physiological investigation of a unique extract of black cohosh (cimicifugae racemosae rhizoma): A 6-month clinical study demonstrates no systemic estrogenic effect. *J. Womens Health Gend. Based Med.* 11, 163–174. doi:10.1089/152460902753645308

Loch, E. G., Selle, H., and Boblitz, N. (2000). Treatment of premenstrual syndrome with a phytopharmaceutical formulation containing Vitex agnus castus. *J. Womens Health Gend. Based Med.* 9, 315–320. doi:10.1089/152460900318515

Lopatkin, N., Sivkov, A., Schlafke, S., Funk, P., Medvedev, A., and Engelmann, U. (2007). Efficacy and safety of a combination of Sabal and Urtica extract in lower urinary tract symptoms-long-term follow-up of a placebo-controlled, double-blind, multicenter trial. *Int. Urol. Nephrol.* 39, 1137–1146. doi:10.1007/s11255-006-9173-7

Lopatkin, N., Sivkov, A., Walther, C., Schlafke, S., Medvedev, A., Avdeichuk, J., et al. (2005). Long-term efficacy and safety of a combination of sabal and urtica extract for lower urinary tract symptoms-a placebo-controlled, double-blind, multicenter trial. *World J. Urol.* 23, 139–146. doi:10.1007/s00345-005-0501-9

Lopez, L. M., Kaptein, A., Helmerhorst, F. M., and Lopez, L. (2007). Oral contraceptives containing drospirenone for premenstrual syndrome. *Cochrane Database Syst. Rev.* 15, CD006586. doi:10.1002/14651858.CD006586.pub4

Maclennan, A. H., Broadbent, J. L., Lester, S., and Moore, V. (2004). Oral oestrogen and combined oestrogen/progestogen therapy versus placebo for hot flushes. *Cochrane database Syst. Rev.* 2004, CD002978. doi:10.1002/14651858.CD002978.pub2

Madersbacher, S., Rieken, M., Reuber, K., and Kostev, K. (2023). Association between PRO 160/120 prescriptions and incidence of benign prostatic hyperplasia complications in Germany: A retrospective cohort study. *Postgrad. Med.* 135, 149–154. doi:10.1080/00325481.2022.2149156

Madisch, A., Andresen, V., Enck, P., Labenz, J., Frieling, T., and Schemann, M. (2018). The diagnosis and treatment of functional dyspepsia. *Dtsch. Ärzteblatt Int.* 115, 222–232. doi:10.3238/arztebl.2018.0222

Madisch, A., Heydenreich, C. J., Wieland, V., Hufnagel, R., and Hotz, J. (1999). Treatment of functional dyspepsia with a fixed peppermint oil and caraway oil combination preparation as compared to cisapride - a multicenter, reference-controlled double-blind equivalence study. *Arzneimittel-Forschung-Drug Res.* 49, 925–932. doi:10.1055/s-0031-1300528

Madisch, A., Holtmann, G., Mayr, G., Vinson, B., and Hotz, J. (2004a). Treatment of functional dyspepsia with a herbal preparation. A double-blind, randomized, placebocontrolled, multicenter trial. *Digestion* 69, 45–52. doi:10.1159/000076546

Madisch, A., Holtmann, G., Plein, K., and Hotz, J. (2004b). Treatment of irritable bowel syndrome with herbal preparations: Results of a double-blind, randomized, placebo-controlled, multi-centre trial. *Aliment. Pharmacol. Ther.* 19, 271–279. doi:10. 1111/j.1365-2036.2004.01859.x

Mancak Karakus, M., Tapisiz, A., Mutlu Karakas, N., Deniz, M., and Koca Caliskan, U. (2023). Use of herbal tea/herbal preparations for children with symptoms of viral upper respiratory infections. *Turk J. Pharm. Sci.* 20, 8–15. doi:10.4274/tjps.galenos.2022.65475

Mannel, M., Kuhn, U., Schmidt, U., Ploch, M., and Murck, H. (2010). St. John's wort extract LI160 for the treatment of depression with atypical features - a double-blind, randomized, and placebo-controlled trial. *J. Psychiatr. Res.* 44, 760–767. doi:10.1016/j. jpsychires.2010.01.010

Mao, J. J., Xie, S. X., Zee, J., Soeller, I., Li, Q. S., Rockwell, K., et al. (2015). Rhodiola rosea versus sertraline for major depressive disorder: A randomized placebo-controlled trial. *Phytomedicine* 22, 394–399. doi:10.1016/j.phymed.2015.01.010

Marjoribanks, J., Brown, J., O'brien, P. M. S., and Wyatt, K. (2013). Selective serotonin reuptake inhibitors for premenstrual syndrome. *Cochrane Database Syst. Rev.* 2013, CD001396. doi:10.1002/14651858.CD001396.pub3

Martin, D., Konrad, M., Adarkwah, C. C., and Kostev, K. (2020). Reduced antibiotic use after initial treatment of acute respiratory infections with phytopharmaceuticals-a retrospective cohort study. *Postgrad. Med.* 132, 412–418. doi:10.1080/00325481.2020. 1751497

Matthys, H., Eisebitt, R., Seith, B., and Heger, M. (2003). Efficacy and safety of an extract of Pelargonium sidoides (EPs 7630) in adults with acute bronchitis. A randomised, double-blind, placebo-controlled trial. *Phytomedicine Int. J. phytotherapy Phytopharm.* 10 (4), 7–17. doi:10.1078/1433-187x-00308

Matthys, H., and Heger, M. (2007). Treatment of acute bronchitis with a liquid herbal drug preparation from Pelargonium sidoides (EPs 7630): A randomised, double-blind, placebo-controlled, multicentre study. *Curr. Med. Res. Opin.* 23, 323–331. doi:10.1185/030079906X167318

Matthys, H., Lizogub, V. G., Malek, F. A., and Kieser, M. (2010). Efficacy and tolerability of EPs 7630 tablets in patients with acute bronchitis: A randomised, double-blind, placebo-controlled dose-finding study with a herbal drug preparation from Pelargonium sidoides. *Curr. Med. Res. Opin.* 26, 1413–1422. doi:10.1185/03007991003798463

Mazza, M., Capuano, A., Bria, P., and Mazza, S. (2006). Ginkgo biloba and donepezil: A comparison in the treatment of alzheimer's dementia in a randomized placebocontrolled double-blind study. *Eur. J. Neurol.* 13, 981–985. doi:10.1111/j.1468-1331. 2006.01409.x

Menon, J., Thapa, B. R., Kumari, R., Puttaiah Kadyada, S., Rana, S., and Lal, S. B. (2023). Efficacy of oral psyllium in pediatric irritable bowel syndrome: A double-blind randomized control trial. *J. Pediatr. Gastroenterol. Nutr.* 76, 14–19. doi:10.1097/MPG. 0000000000003622

Michael, R., Bettina, V., and Eckehard, L. (2022). Functional gastrointestinal disorders in children: Effectivity, safety, and tolerability of the herbal preparation STW-5 (Iberogast®) in general practice. *Complement. Ther. Med.* 71, 102873. doi:10.1016/j.ctim.2022.102873

Miotla, P., Wawrysiuk, S., Naber, K., Markut-Miotla, E., Skorupski, P., Skorupska, K., et al. (2018). Should we always use antibiotics after urodynamic studies in high-risk patients? *Biomed. Res. Int.* 2018, 1607425. doi:10.1155/2018/1607425

Momoeda, M., Sasaki, H., Tagashira, E., Ogishima, M., Takano, Y., and Ochiai, K. (2014). Efficacy and safety of Vitex agnus-castus extract for treatment of premenstrual syndrome in Japanese patients: A prospective, open-label study. *Adv. Ther.* 31, 362–373. doi:10.1007/s12325-014-0106-z

Moreira, D. D. L., Teixeira, S. S., Monteiro, M. H. D., De-Oliveira, A. C. a. X., and Paumgartten, F. J. R. (2014). Traditional use and safety of herbal medicines1. *Rev. Bras. Farmacogn.* 24, 248–257. doi:10.1016/j.bjp.2014.03.006

Moreno, R. A., Teng, C. T., Almeida, K. M., and Tavares Junior, H. (2006). *Hypericum perforatum* versus fluoxetine in the treatment of mild to moderate depression: A randomized double-blind trial in a Brazilian sample. *Braz J. Psychiatry* 28, 29–32. doi:10.1590/s1516-44462006000100007

Naheed, B., O'brien, P. M. S., Uthman, O. A., O'mahony, F., and Naheed, B. (2013). Non-contraceptive oestrogen-containing preparations for controlling symptoms of premenstrual syndrome. *Cochrane Database Syst. Rev.* 3, CD010503. doi:10.1002/14651858.CD010503.pub2

Nappi, R. E., Malavasi, B., Brundu, B., and Facchinetti, F. (2005). Efficacy of Cimicifuga racemosa on climacteric complaints: A randomized study versus low-dose transdermal estradiol. *Gynecol. Endocrinol.* 20, 30–35. doi:10.1080/09513590400020922

Napryeyenko, O., Borzenko, I., and Grp, G. N. S. (2007). Ginkgo biloba special extract in dementia with neuropsychiatric features - a randomised, placebo-controlled, double-blind clinical trial. *Arzneimittelforschung-Drug Res.* 57, 4–11. doi:10.1055/s-0031-1206579

Nasab, N. M., Bahrammi, M. A., Nikpour, M. R., Rahim, F., and Naghibis, S. N. (2012). Efficacy of rivastigmine in comparison to ginkgo for treating Alzheimer's dementia. *J. Pak Med. Assoc.* 62, 677–680.

Naser, B., Lund, B., Henneicke-Von Zepelin, H. H., Köhler, G., Lehmacher, W., and Scaglione, F. (2005). A randomized, double-blind, placebo-controlled, clinical dose-response trial of an extract of Baptisia, Echinacea and Thuja for the treatment of patients with common cold. *Phytomedicine* 12, 715–722. doi:10.1016/j.phymed. 2005.03.002

Nicolussi, S., Drewe, J., Butterweck, V., and Meyer Zu Schwabedissen, H. E. (2020). Clinical relevance of St. John's wort drug interactions revisited. *Br. J. Pharmacol.* 177, 1212–1226. doi:10.1111/bph.14936

Oelke, M., Berges, R., Schlafke, S., and Burkart, M. (2014). Fixed-dose combination PRO 160/120 of sabal and urtica extracts improves nocturia in men with LUTS suggestive of BPH: Re-evaluation of four controlled clinical studies. *World J. Urol.* 32, 1149–1154. doi:10.1007/s00345-014-1338-x

- Omer, B., Krebs, S., Omer, H., and Noor, T. O. (2007). Steroid-sparing effect of wormwood (Artemisia absinthium) in crohn's disease: A double-blind placebocontrolled study. *Phytomedicine* 14, 87–95. doi:10.1016/j.phymed.2007.01.001
- Osmers, R., Friede, M., Liske, E., Schnitker, J., Freudenstein, J., and Henneicke-Von Zepelin, H. H. (2005). Efficacy and safety of isopropanolic black cohosh extract for climacteric symptoms. *Obstet. Gynecol.* 105, 1074–1083. doi:10.1097/01.AOG. 0000158865.98070.89
- Palm, J., Steiner, I., Abramov-Sommariva, D., Ammendola, A., Mitzenheim, S., Steindl, H., et al. (2017). Assessment of efficacy and safety of the herbal medicinal product BNO 1016 in chronic rhinosinusitis. *Rhinology* 55, 142–151. doi:10.4193/Rhin16.103
- Pares, A., Planas, R., Torres, M., Caballeria, J., Viver, J. M., Acero, D., et al. (1998). Effects of silymarin in alcoholic patients with cirrhosis of the liver: Results of a controlled, double-blind, randomized and multicenter trial. *J. Hepatology* 28, 615–621. doi:10.1016/s0168-8278(98)80285-7
- Passali, D., Loglisci, M., Passali, G. C., Cassano, P., Rodriguez, H. A., and Bellussi, L. M. (2015). A prospective open-label study to assess the efficacy and safety of a herbal medicinal product (Sinupret) in patients with acute rhinosinusitis. *ORL J. Otorhinolaryngol. Relat. Spec.* 77, 27–32. doi:10.1159/000370123
- Perić, A., Gaćeša, D., Barać, A., Sotirović, J., and Perić, A. V. (2020). Herbal drug EPs 7630 versus Amoxicillin in patients with uncomplicated acute bacterial rhinosinusitis: A randomized, open-label study. *Ann. otology, rhinology, laryngology* 129, 969–976. doi:10.1177/0003489420918266
- Philipp, M., Kohnen, R., and Hiller, K. O. (1999). Hypericum extract versus imipramine or placebo in patients with moderate depression: Randomised multicentre study of treatment for eight weeks. *Br. Med. J.* 319, 1534–1538. doi:10. 1136/bmj.319.7224.1534
- Randlov, C., Mehlsen, J., Thomsen, C. F., Hedman, C., Von Fircks, H., and Winther, K. (2006). The efficacy of St. John's Wort in patients with minor depressive symptoms or dysthymia a double-blind placebo-controlled study. *Phytomedicine* 13, 215–221. doi:10.1016/j.phymed.2005.11.006
- Rapaport, M. H., Nierenberg, A. A., Howland, R., Dording, C., Schettler, P. J., and Mischoulon, D. (2011). The treatment of minor depression with St. John's Wort or citalopram: Failure to show benefit over placebo. *J. Psychiatric Res.* 45, 931–941. doi:10. 1016/j.jpsychires.2011.05.001
- Rechberger, E., Rechberger, T., Wawrysiuk, S., Miotla, P., Kulik-Rechberger, B., Kuszka, A., et al. (2020). A randomized clinical trial to evaluate the effect of canephron N in comparison to ciprofloxacin in the prevention of postoperative lower urinary tract infections after midurethral sling surgery. *J. Clin. Med.* 9, 3391. doi:10.3390/jcm9113391
- Rechberger, E., Wrobel, A., Kulik-Rechberger, B., Miotla, P., and Rechberger, T. (2022). Femistina versus Canephron as a prevention of urinary tract infections after midurethral sling surgery non-inferiority study. *Eur. J. Obstet. Gynecol. Reprod. Biol.* 277, 71–76. doi:10.1016/j.ejogrb.2022.08.009
- Rich, G., Shah, A., Koloski, N., Funk, P., Stracke, B., Köhler, S., et al. (2017). A randomized placebo-controlled trial on the effects of Menthacarin, a proprietary peppermint- and caraway-oil-preparation, on symptoms and quality of life in patients with functional dyspepsia. *Neurogastroenterol. Motil.* 29, e13132. doi:10.
- Rösch, W., Vinson, B., and Sassin, I. (2002). A randomised clinical trial comparing the efficacy of a herbal preparation STW 5 with the prokinetic drug cisapride in patients with Dysmotility type of functional dyspepsia. *Z. für Gastroenterol.* 40, 401–408. doi:10. 1055/s-2002-32130
- Rosien, U. (2019). Iberogast® causes potentially life-threatening liver damages: Finally, warning notices are included in the use instructions by Bayer. Arzneiverordnung der Praxis 46, 5–7.
- Sabadash, M., and Shulyak, A. (2017). Canephron $^{\otimes}$ N in the treatment of recurrent cystitis in women of child-bearing age: A randomised controlled study. *Clin. Phytoscience* 3, 9. doi:10.1186/s40816-017-0046-7
- Saito, Y. A., Rey, E., Almazar-Elder, A. E., Harmsen, S. W., Zinsmeister, A. R., Locke, R. G., et al. (2010). A randomized, double-blind, placebo-controlled trial of St john's wort for treating irritable bowel syndrome. *Am. J. Gastroenterology* 105, 170–177. doi:10.1038/ajg.2009.577
- Sarris, J., Fava, M., Schweitzer, I., and Mischoulon, D. (2012). St john's wort (*Hypericum perforatum*) versus sertraline and placebo in major depressive disorder: Continuation data from a 26-week RCT. *Pharmacopsychiatry* 45, 275–278. doi:10.1055/s-0032-1306348
- Saust, L. T., Bjerrum, L., Siersma, V., Arpi, M., and Hansen, M. P. (2018). Quality assessment in general practice: Diagnosis and antibiotic treatment of acute respiratory tract infections. *Scand. J. Prim. Health Care* 36, 372–379. doi:10.1080/02813432.2018. 1523996
- Schaefer, A., Kehr, M. S., Giannetti, B. M., Bulitta, M., and Staiger, C. (2016). A randomized, controlled, double-blind, multi-center trial to evaluate the efficacy and safety of a liquid containing ivy leaves dry extract (EA 575®) vs. placebo in the treatment of adults with acute cough. *Die Pharm.* 71, 504–509. doi:10.1691/ph.2016. 6712

- Schellenberg, R. (2001). Treatment for the premenstrual syndrome with agnus castus fruit extract: Prospective, randomised, placebo controlled study. BMJ 322, 134–137. doi:10.1136/bmj.322.7279.134
- Schellenberg, R., Zimmermann, C., Drewe, J., Hoexter, G., and Zahner, C. (2012). Dose-dependent efficacy of the Vitex agnus castus extract Ze 440 in patients suffering from premenstrual syndrome. *Phytomedicine* 19, 1325–1331. doi:10.1016/j.phymed. 2012.08.006
- Schloss, J., Ryan, K., and Steel, A. (2021). A randomised, double-blind, placebo-controlled clinical trial found that a novel herbal formula Urox[®] (Bedtime Buddy[®]) assisted children for the treatment of nocturnal enuresis. *Phytomedicine* 93, 153783. doi:10.1016/j.phymed.2021.153783
- Schneider, L. S., Dekosky, S. T., Farlow, M. R., Tariot, P. N., Hoerr, R., and Kieser, M. (2005). A randomized, double-blind, placebo-controlled trial of two doses of Ginkgo biloba extract in dementia of the Alzheimer's type. *Curr. Alzheimer Res.* 2, 541–551. doi:10.2174/156720505774932287
- Scholz, I., Liakoni, E., Hammann, F., Grafinger, K. E., Duthaler, U., Nagler, M., et al. (2021). Effects of *Hypericum perforatum* (St John's wort) on the pharmacokinetics and pharmacodynamics of rivaroxaban in humans. *Br. J. Clin. Pharmacol.* 87, 1466–1474. doi:10.1111/bcp.14553
- Seifritz, E., Hatzinger, M., and Holsboer-Trachsler, E. (2016). Efficacy of Hypericum extract WS($^{\otimes}$) 5570 compared with paroxetine in patients with a moderate major depressive episode a subgroup analysis. *Int. J. Psychiatry Clin. Pract.* 20, 126–132. doi:10.1080/13651501.2016.1179765
- Seifritz, E., Schlafke, S., and Holsboer-Trachsler, E. (2019). Beneficial effects of Silexan on sleep are mediated by its anxiolytic effect. *J. Psychiatr. Res.* 115, 69–74. doi:10.1016/j. jpsychires.2019.04.013
- Shelton, R. C., Keller, M. B., Gelenberg, A., Dunner, D. L., Hirschfeld, R., Thase, M. E., et al. (2001). Effectiveness of St john's wort in major depression: A randomized controlled trial. *JAMA* 285, 1978–1986. doi:10.1001/jama.285.15.1978
- Singer, A., Schmidt, M., Hauke, W., and Stade, K. (2011). Duration of response after treatment of mild to moderate depression with Hypericum extract STW 3-VI, citalopram and placebo: A reanalysis of data from a controlled clinical trial. *Phytomedicine* 18, 739–742. doi:10.1016/j.phymed.2011.02.016
- Sommer, H., and Harrer, G. (1994). Placebo-controlled double-blind study examining the effectiveness of an hypericum preparation in 105 mildly depressed patients. *J. Geriatr. Psychiatry Neurol.* 7 (1), S9–S11. doi:10.1177/089198879400700104
- Soyka, M., and Mann, K. (2018). "Medikamentenabhängigkeit," in Entstehungsbedingungen klinik therapie (Stuttgart: Schattauer).
- Stange, R. (2014). Beliebtheit und Akzeptanz von Phytopharmaka bei Publikum und Verordnern. Z. fur Phytother. 35, 16–20. doi:10.1055/s-0033-1349783
- Stange, R., Schneider, B., Albrecht, U., Mueller, V., Schnitker, J., and Michalsen, A. (2017). Results of a randomized, prospective, double-dummy, double-blind trial to compare efficacy and safety of a herbal combination containing Tropaeoli majoris herba and Armoraciae rusticanae radix with co-trimoxazole in patients with acute and uncomplicated cystitis. *Res. Rep. Urol.* 9, 43–50. doi:10.2147/RRU.S121203
- Stein, D. J., Palk, A. C., and Kendler, K. S. (2021). What is a mental disorder? An exemplar-focused approach. *Psychol. Med.* 51, 894–901. doi:10.1017/S0033291721001185
- Storr, M., and Stracke, B. (2022). Menthacarin for long-term treatment of functional dyspepsia results from a clinical trial follow-up. *Z. für Gastroenterol.* 61, 257–267. doi:10.1055/a-1823-1333
- Szegedi, A., Kohnen, R., Dienel, A., and Kieser, M. (2005). Acute treatment of moderate to severe depression with hypericum extract WS 5570 (St john's wort): Randomised controlled double blind non-inferiority trial versus paroxetine. *BMJ* 330, 503. doi:10.1136/bmj.38356.655266.82
- Tanamly, M. D., Tadros, F., Labeeb, S., Makld, H., Shehata, M., Mikhail, N., et al. (2004). Randomised double-blinded trial evaluating silymarin for chronic hepatitis C in an Egyptian village: Study description and 12-month results. $Dig.\ Liver\ Dis.\ 36,752-759.$ doi:10.1016/j.dld.2004.06.015
- Tanner, M., and Karen Roddis, J. (2018). Antibiotics for acute bronchitis. Nurs. Stand 32, 41–43. doi:10.7748/ns.2018.e11123
- Tanwar, S., Trembling, P. M., Hogan, B. J., Srivastava, A., Parkes, J., Harris, S., et al. (2017). Noninvasive markers of liver fibrosis: On-treatment changes of serum markers predict the outcome of antifibrotic therapy. *Eur. J. Gastroenterology Hepatology* 29, 289–296. doi:10.1097/MEG.0000000000000789
- Timmer, A., Günther, J., Motschall, E., Rücker, G., Antes, G., and Kern, W. V. (2013). Pelargonium sidoides extract for treating acute respiratory tract infections. *Cochrane Database Syst. Rev.*, CD006323. doi:10.1002/14651858.CD006323.pub3
- Uebelhack, R., Gruenwald, J., Graubaum, H. J., and Busch, R. (2004). Efficacy and tolerability of Hypericum extract STW 3-VI in patients with moderate depression: A double-blind, randomized, placebo-controlled clinical trial. *Adv. Ther.* 21, 265–275. doi:10.1007/BF02850158
- Van Dongen, M., Van Rossum, E., Kessels, A., Sielhorst, H., and Knipschild, P. (2003). Ginkgo for elderly people with dementia and age-associated memory impairment: A randomized clinical trial. *J. Clin. Epidemiol.* 56, 367–376. doi:10.1016/s0895-4356(03) 00003-9

Van Gurp, G., Meterissian, G. B., Haiek, L. N., Mccusker, J., and Bellavance, F. (2002). St john's wort or sertraline? Randomized controlled trial in primary care. *Can. Fam. Physician* 48, 905–912.

Verlaet, A. A., Ceulemans, B., Verhelst, H., Van West, D., De Bruyne, T., Pieters, L., et al. (2017). Effect of Pycnogenol® on attention-deficit hyperactivity disorder (ADHD): Study protocol for a randomised controlled trial. *Trials* 18, 145. doi:10.1186/s13063-017-1879-6

Vermes, G., Banhidy, F., and Acs, N. (2005). The effects of remifemin on subjective symptoms of menopause. Adv. Ther. 22, 148–154. doi:10.1007/BF02849885

Voican, C. S., Corruble, E., Naveau, S., and Perlemuter, G. (2014). Antidepressant-Induced liver injury: A review for clinicians. *Am. J. Psychiatry* 171, 404–415. doi:10. 1176/appi.ajp.2013.13050709

Von Arnim, U., Peitz, U., Vinson, B., Gundermann, K. J., and Malfertheiner, P. (2007). STW 5, a phytopharmacon for patients with functional dyspepsia: Results of a multicenter, placebo-controlled double-blind study. *Am. J. Gastroenterol.* 102, 1268–1275. doi:10.1111/j.1572-0241.2006.01183.x

Vorbach, E. U., Arnoldt, K. H., and Hubner, W. D. (1997). Efficacy and tolerability of St. John's Wort extract LI 160 versus imipramine in patients with severe depressive episodes according to ICD-10. *Pharmacopsychiatry* 30, 81–85. doi:10.1055/s-2007-979524

Vorbach, E. U., Hubner, W. D., and Arnoldt, K. H. (1994). Effectiveness and tolerance of the hypericum extract LI 160 in comparison with imipramine: Randomized double-blind study with 135 outpatients. *J. Geriatr. Psychiatry Neurol.* 7 (1), S19–S23. doi:10.1177/08108879400700107

Wachtel-Galor, S., and Benzie, I. F. F. (2011). "Herbal medicine: An introduction to its history, usage, regulation, current trends, and research needs," in *Herbal medicine: Biomolecular and clinical aspects*. Editors I. F. F Benzie and S Wachtel-Galor. 2nd ed (Boca Raton, FL: CRC Press).

Wagenlehner, F. M., Abramov-Sommariva, D., Holler, M., Steindl, H., and Naber, K. G. (2018). Non-antibiotic herbal therapy (BNO 1045) versus antibiotic therapy (fosfomycin trometamol) for the treatment of acute lower uncomplicated urinary tract infections in women: A double-blind, parallel-group, randomized, multicentre, non-inferiority phase III trial. *Urol. Int.* 101, 327–336. doi:10.1159/000493368

Wawrysiuk, S., Rechberger, T., Kubik-Komar, A., Kolodynska, A., Naber, K., and Miotla, P. (2022). Postoperative prevention of urinary tract infections in patients after urogynecological surgeries-nonantibiotic herbal (canephron) versus antibiotic

prophylaxis (fosfomycin trometamol): A parallel-group, randomized, noninferiority experimental trial. *Pathogens* 12, 27. doi:10.3390/pathogens12010027

Wheatley, D. (1997). LI 160, an extract of St. John's Wort, versus amitriptyline in mildly to moderately depressed outpatients - a controlled 6-week clinical trial. *Pharmacopsychiatry* 30, 77–80. doi:10.1055/s-2007-979523

Woelk, H. (2000). Comparison of St john's wort and imipramine for treating depression: Randomised controlled trial. *BMJ* 321, 536–539. doi:10.1136/bmj.321. 7260.536

Woelk, H., and Schlafke, S. (2010). A multi-center, double-blind, randomised study of the Lavender oil preparation Silexan in comparison to Lorazepam for generalized anxiety disorder. *Phytomedicine* 17, 94–99. doi:10.1016/j.phymed.2009.10.006

Wortelboer, U., Cohrs, S., Rodenbeck, A., and Rüther, E. (2002). Tolerability of hypnosedatives in older patients. *Drugs and Aging* 19, 529–539. doi:10.2165/00002512-200219070-00006

Wuttke, W., Seidlova-Wuttke, D., and Gorkow, C. (2003). The Cimicifuga preparation BNO 1055 vs. Conjugated estrogens in a double-blind placebo-controlled study: effects on menopause symptoms and bone markers. *Maturitas* 44, S67–S77. doi:10.1016/s0378-5122(02)00350-x

Yuan, H., Ma, Q., Ye, L., and Piao, G. (2016). The traditional medicine and modern medicine from natural products. *Molecules* 21, 559. doi:10.3390/molecules21050559

Yuan, J., He, Q., Nguyen, L. H., Wong, M. C. S., Huang, J., Yu, Y., et al. (2021). Regular use of proton pump inhibitors and risk of type 2 diabetes: Results from three prospective cohort studies. *Gut* 70, 1070–1077. doi:10.1136/gutjnl-2020-322557

Zavala-Cerna, M. G., Segura-Cobos, M., Gonzalez, R., Zavala-Trujillo, I. G., Navarro-Perez, S. F., Rueda-Cruz, J. A., et al. (2020). The clinical significance of high antimicrobial resistance in community-acquired urinary tract infections. *Can. J. Infect. Dis. Med. Microbiol.* 2020, 2967260–2967267. doi:10.1155/2020/2967260

Ziegler, G., Ploch, M., Miettinen-Baumann, A., and Collet, W. (2002). Efficacy and tolerability of valerian extract LI 156 compared with oxazepam in the treatment of non-organic insomnia-a randomized, double-blind, comparative clinical study. *Eur. J. Med. Res.* 7, 480–486.

Zielińska, S., Jezierska-Domaradzka, A., Wójciak-Kosior, M., Sowa, I., Junka, A., and Matkowski, A. M. (2018). Greater celandine's ups and Downs–21 centuries of medicinal uses of chelidonium majus from the viewpoint of today's Pharmacology. *Front. Pharmacol.* 9, 299. doi:10.3389/fphar.2018.00299

Glossary

Glossary		HAMD	Hamilton Rating Scale for Depression
		НМ	Herbal Medicine
AAMI	Age-Associated Memory Impairment	HRQoL	Health Related Quality of Life
AD	Alzheimer's Disease	HRT	Hormone Replacement Therapy
ADAS-Cog	Alzheimer's Disease Assessment Scale-Cognitive Subscale	HVC	Viral Hepatitis C
ADCS-CGIC	Alzheimer's Disease Cooperative Study-Clinical Global Impression Of Change	HVB	Viral Hepatitis B
ADR	Adverse Drug Reaction	IBDQ	Inflammatory Bowel Disease
AE	Adverse Effects	IBS	Irritable Bowel Syndrome
		ICIQ	International consultation on incontinence modular questionnaire
ADAS-Gog	Alzheimer's Disease Assessment Scale-Cognitive Subscale	IDS-C	Inventory of Depressive Symptomatology- Clinician-Rated
ALT	Alanine Transaminase	IDS-SR	Inventory of Depressive Symptomatology- Self-Report
ARS	Acute Rhisosinusitis	I-PSS	International Prostate Symptom Score
BDI	Beck-Depressions-Inventar	IBD	Inflammatory Bowel Disease
BEB	Complaint Inventory for symptoms of depression ("Beschwerdeerfassungsbogen")	IBS	Irritable Bowel Syndrome
B-L/BfS	Von Zerssen's Adjective Mood Scale	IG	Intervention Group
ВРН	Benign Prostatic Hyperplasia	KMI	Kupperman Menopause Index
BSS	Bowel Symptome Score	LAD	Left Alzheimer's Disease
BSS	Bronchitis Symptom Score	LUTI	Lower Urinary Tract Infection
CAI	Clinical Activity Index	LUTS	Lower Urinary Tract Symptoms
CD	Crohn's Disease	MADRS	Montgomery-Asberg Depression Rating Scale
CDAI	Crohn's Disease Activity Index	MCI	Mild Cognitive Impairment
CG	Control Group	MHT	Menopausal Hormone Therapy
CGI	Clinical Global Impression	MMDQ	Moos' Menstrual Distress Questionnaire
CGI-I	Clinical Global Impression of Improvement	MMSE	Mini-Mental State Examination
CGI-S	Clinical Global Impression of Severity	MOS	Mean Opinion Score
CS	Cough Severity	MRS	Menopausal Rating Score
DDS	Dyspeptic Discomfort Score	MSS	Major Symptom Score
DSM-III-R	Diagnostic and Statistical Manual of Mental Disorders, Third Edition, Revised	MUS	Mid-Urethral Sling
DSR	Daily Symptom Report	NAA	Nuremberg Gerontopsychological Rating Scale for Activities of Daily Living
ELF	Enhanced Liver Fibrosis	NAI	Nuremberg Gerontopsychological Inventory
EPS	Epigastric Pain Syndrome	NDI	Nepean Dyspepsia Index
EMA	European Medicines Agency	NPI	Neuropsychiatric Inventory
FAS	Full Analysis Set	NSAID	non-steroidal anti-inflammatory drug
FD	Functional Dyspepsia	OAB	Overactive Bladder
GAD	Generalized Anxiety Disorder	OR	Odds Ratio
GAD	General Alzheimer's Disease	PDS	Postprandial Distress Syndrome
GAF	Global Assessment of Functioning	PEG	Polyethylene glycol
GERRI	Geriatric Evaluation by Relative's Rating Instrument	PHF	Pressure, Heaviness and Fullness
GIS	Gastrointestinal Symptom Score	PHQ-9	Patient Health Questionnaire 9
GPA	Global Patient's Self-Assessment	PMS	Premenstrual Syndrome
HAMA	Hamilton Rating Scale for Anxiety	PMSD	Premenstrual Syndrome Diary
	,		, , ,

PMTS Premenstrual Tension Syndrome

POP Pelvic Organ Prolapse PPI Proton Pump Inhibitors PRO Patient-Reported Outcome PSQI Pittsburgh Sleep Quality Index

PSWQ-PW Penn State Worry Questionnaire

PSYCHE Psychiatry Educator

QOL Quality of Life

Q-LES-Q Quality of Life Enjoyment and Satisfaction Questionnaire

RAD Right Alzheimer's Disease

RCT Randomized Controlled Trials

SAS Self-Rating Anxiety Scale SCL-58 Symptom Check List- 58

SF-36 Short Form 36 Health Survey

SF-B Sleep Questionnaire B

SKT german: Syndrom-Kurztest, Cognitive Test Battery

SS Symptom Score

SSRI Selective Serotonin Reuptake Inhibitors

SSS Sinusitis Severity Score sws Slow-Wave Sleep

TDSS Total Daily Symptom Score

TIB Time In Bed

TSIRHF Total Score of the mean number of Intensity-Rated Hot Flushes

TSS Total Symptom Score UDS Urodynamic Studies

URTI Upper Respiratory Tract Infections

UTI Urinary Tract Infections VaD Vascular Dementia

VAS Visual Analogue Scale WBS

Wellbeing Scale