Check for updates

#### **OPEN ACCESS**

EDITED BY Michelle Ellen Kelly, National College of Ireland, Ireland

#### REVIEWED BY Chong Zhang, University of Electronic Science and Technology of China, China Guido Mascialino, University of the Americas, Ecuador

\*CORRESPONDENCE Tim Dukelow ⊠ tim.dukelow@hse.ie

SPECIALTY SECTION This article was submitted to Cognition, a section of the journal Frontiers in Psychology

RECEIVED 14 October 2022 ACCEPTED 13 December 2022 PUBLISHED 12 January 2023

#### CITATION

Dukelow T, Lawrence EG, Jacobson L, Vassilev P, Koychev I, Muhammed K and Kennelly SP (2023) Modifiable risk factors for dementia, and awareness of brain health behaviors: Results from the Five Lives Brain Health Ireland Survey (FLBHIS). *Front. Psychol.* 13:1070259. doi: 10.3389/fpsyg.2022.1070259

#### COPYRIGHT

© 2023 Dukelow, Lawrence, Jacobson, Vassilev, Koychev, Muhammed and Kennelly. This is an open-access article distributed under the terms of the Creative Commons Attribution License (CC BY). The use, distribution or reproduction in other forums is permitted, provided the original author(s) and the copyright owner(s) are credited and that the original publication in this journal is cited, in accordance with accepted academic practice. No use, distribution or reproduction is permitted which does not comply with these terms.

# Modifiable risk factors for dementia, and awareness of brain health behaviors: Results from the Five Lives Brain Health Ireland Survey (FLBHIS)

Tim Dukelow<sup>1</sup>\*, Erin Grace Lawrence<sup>2,3</sup>, Liron Jacobson<sup>3</sup>, Philip Vassilev<sup>3</sup>, Ivan Koychev<sup>3,4</sup>, Kinan Muhammed<sup>5</sup> and Sean P. Kennelly<sup>6,7</sup>

<sup>1</sup>Cork University Hospital (CUH), Cork, Ireland, <sup>2</sup>Unit of Psychological Medicine, Centre for Psychiatry and Mental Health, Wolfson Institute of Population Health, Queen Mary University of London, London, United Kingdom, <sup>3</sup>Five Lives SAS, Tours, France, <sup>4</sup>Department of Psychiatry, University of Oxford, Oxford, United Kingdom, <sup>5</sup>Nuffield Department of Clinical Neurosciences, Level 6, West Wing, John Radcliffe Hospital, University of Oxford, Oxford, United Kingdom, <sup>6</sup>Tallaght University Hospital, Dublin, Ireland, <sup>7</sup>Trinity College Dublin, Dublin, Ireland

Up to 40% of dementias globally are attributable to modifiable risk factors. Many existing studies examining attitudes to brain health are limited by a failure to consider a range of pertinent risk factors and associated barriers to protective behaviors. In Ireland, self-reported knowledge of dementia is poor compared to other conditions. In this context, the current study aimed to explore exposure to and awareness of specific modifiable risk factors for dementia. We also aimed to investigate whether exposure to these risk factors is associated with demographic and socioeconomic factors. A cross-sectional survey was administered to 555 voluntary participants in February 2022. The survey captured the following information: (1) Sociodemographic factors; (2) Exposure to, as well as knowledge of modifiable risk factors for dementia, namely diet, social interaction, exercise, hypertension, sleep, depression, smoking, alcohol consumption, cognitive stimulation, hearing impairment, diabetes, air pollution, and head injury. The study population comprised 551 participants (50.3% male; 49.6% female). Mean age was 59.7 years. Modifiable risk factors for dementia were prevalent. Relative to females, male gender was significantly associated with multiple risk factors. Whilst 65.6% of participants believed that lifestyle improvements can decrease a person's risk of developing dementia, only 31.4% believed that dementia could be prevented. Head injury (90.9%, n = 500), low mental stimulation (85.3%, n = 469), and alcohol consumption (77.8%, n = 428) were the three most commonly recognized risk factors. Awareness was significantly greater in both university groups (undergraduate and postgraduate) for multiple risk factors.

Our findings demonstrate that the distribution of exposure to modifiable risk factors for dementia is unequal across gender and age groups, and that awareness levels vary across risk factors. These findings highlight that focus surrounding dementia prevention should shift toward individual risk profiling and should be tailored toward an individual's specific needs.

#### KEYWORDS

brain health, dementia, risk reduction, cognition, behavioral change

## 1. Background

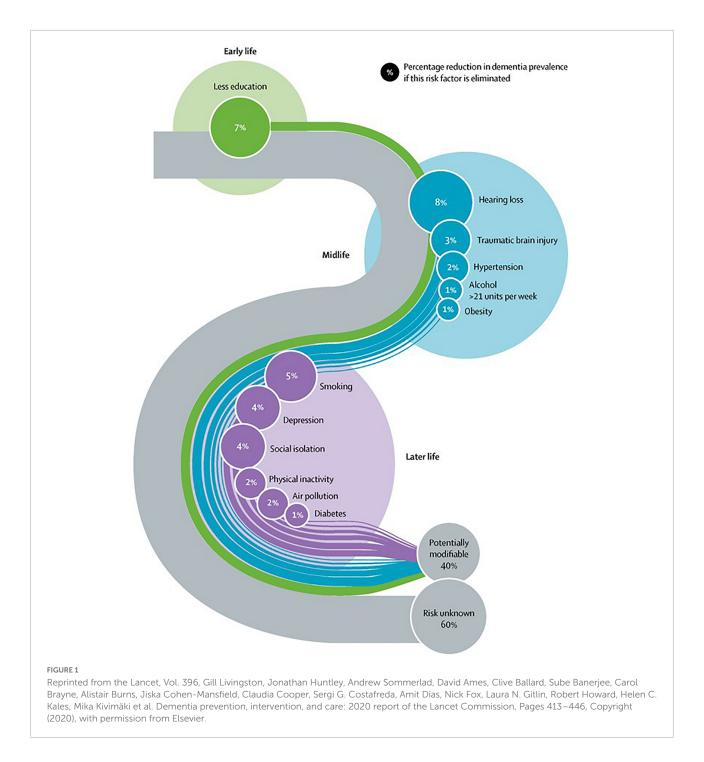
Dementia is an umbrella term encompassing several conditions, the hallmark of which is a progressive deterioration in cognition and function (McKhann et al., 2011). Dementia is common and, in many societies, underdiagnosed (Gauthier et al., 2021). Although the rate of dementia incidence has been declining in recent years in some western societies (Prince et al., 2016; Wolters et al., 2020), global dementia prevalence is increasing (Nichols and Vos, 2021). Dementia accounts for a significant proportion of health and social care expenditure and this is projected to increase. By 2050 it is estimated that dementia-attributable spending globally will reach 1.6 trillion dollars (Velandia et al., 2022). Much of the cost associated with dementia relates to informal care (Wimo et al., 2018).

Recent years have seen an increasing focus on dementia treatment and prevention. As of January 2022, there were 143 agents in 172 clinical trials for Alzheimer's disease (AD) (Cummings et al., 2022). Citing an urgent need for treatments, the Food and Drug Administration (FDA) in June 2021 granted accelerated approval for aducanumab in the treatment of AD (Dunn et al., 2021) but concerns over its real-world utility remain (Canevelli et al., 2021; Padovani et al., 2022).

As disease modification options remain elusive, the concepts of brain health and dementia prevention through risk factor control have assumed a more prominent place in scientific literature and global health policy (WHO, 2017; Livingston et al., 2020). The use of the term brain health in medical literature has increased exponentially since 2011 (Chen et al., 2021). A 2021 concept analysis defined brain health as follows: "a lifelong dynamic state of cognitive, emotional and motor domains underpinned by physiological processes. It is multidimensional and can be objectively measured and subjectively experienced. Brain health is influenced by eco-biopsychosocial determinants, resulting in a continuum of quality of life and wellness" (Chen et al., 2021). It is now recognized that up to 40% of dementias globally are attributable to modifiable risk factors (Livingston et al., 2020). On a related note, the observed decline in incidence rate of dementia in Europe and North America over the past 25 years, has been attributed to improved treatment options and outcomes for cardiovascular disorders (Wolters et al., 2020). The life-course model for modifiable dementia risk factors highlights that it is never too early or too late in the life course to consider dementia prevention (**Figure 1**). Whilst brain health services designed to operationalize primary and secondary dementia prevention measures are evolving, significant challenges remain in providing scalable programs and equity of access (Altomare et al., 2021).

Whilst a weight of evidence supports the potential for risk factor modification in reducing dementia risk (Livingston et al., 2020), health-promoting behaviors are not prevalent among the general population. Whilst modifiable risk factors for dementia disproportionately impact those in low-and middle-income countries, there is a relative paucity of research in these settings. Conversely, rates of physical inactivity are high in higherincome Western countries (Guthold et al., 2018) and adherence to cardiovascular medicines such as antihypertensives is poor (Naderi et al., 2012). Hearing aid use, a protective factor in the context of hearing impairment, varies considerably across studies (Smeeth et al., 2002; Lupsakko et al., 2005; Gimsing, 2008). Thus, while primary and secondary dementia prevention offers a tangible route to reduce its disease burden, the introduction of persistent behavioral change remains a challenge (Fineberg, 2013).

Misconceptions regarding the nature of dementia and its risk factors are prevalent and a barrier to the implementation of prevention programs. A recent systematic review of populationbased surveys demonstrated that more than half of respondents in Europe and the United States believed that dementia was a part of normal ageing (Cations et al., 2018). Misconceptions regarding the pathologic nature of cognitive decline and the absence of treatment options have been recognized as contributing to the underdiagnosis of dementia (Bradford et al., 2009). Furthermore, a family history of dementia may skew perspectives and confer a sense of resignation to "one's inevitable fate" (Kim et al., 2016). Relatedly, knowledge surrounding dementia risk reduction behaviors is often lacking (Smith et al., 2014). The importance of cardiovascular risk factors, for example, is poorly understood while risk reduction strategies of limited or no evidence are often endorsed by the general public (Cations et al., 2018).



Modifiable risk factors are unequally distributed in the general population due to their dependence on sociodemographic, cultural, and economic factors (Deckers et al., 2019; Röhr et al., 2022). Personalization of brain health interventions is thus critical and indeed individualized interventions are valued by patients (Curran et al., 2021). Such personalized preventative interventions are not a new phenomenon and have been provided in individual settings over the last decade (e.g., Seifan and Isaacson, 2015). A novel form of brain health service focused on delivering dementia risk profiling, risk communication, and risk reduction interventions has been proposed but equity of access, and indeed the widespread availability of such services, is not yet a reality (Milne et al., 2021). Better understanding of barriers to lifestyle change specific to dementia risk is crucial if large-scale, effective brain health interventions are to be developed.

Many existing studies examining attitudes to brain health are limited by a failure to consider a range of pertinent

risk factors and associated barriers to protective behaviors. In Ireland, self-reported knowledge of dementia is poor compared to other conditions, and almost half of the population is unaware that dementia risk is modifiable (Hickey, 2019). In this context, the current study aimed to explore exposure to and awareness of specific modifiable risk factors for dementia. As previous research has reported an unequal distribution of modifiable risk factors in the general population (Bobrow et al., 2021; LaPlume et al., 2022), we also aimed to investigate whether exposure to these risk factors is associated with demographic and socioeconomic factors, and to explore whether modifiable risk factor awareness varies between groups.

## 2. Materials and methods

### 2.1. Study design and participants

The Five Lives Brain Health Ireland Survey (FLBHIS) is a cross-sectional survey that was distributed online among an Irish non-patient population. Participants were considered eligible for inclusion in this study if they were aged 50 years old and above, had no history of dementia diagnosis and had never worked in the healthcare sector. A pilot version of the survey was undertaken by 50 volunteers in January 2022. The survey was subsequently administered to a further 555 volunteers in February 2022. A Professional market research company, CDR Insights and Analytics Limited, was responsible for administration of the survey online to an existing market research panel. Consent was assumed when participants proceeded to complete and submit the survey.

Prior to commencement, this study was reviewed by The St. James' Hospital/Tallaght University Hospital Joint Research Ethics Committee who advised that, in keeping with local institutional and legislative requirements, formal approval was not necessary.

### 2.2. Measures

The FLBHIS was developed through an iterative process. Informed by current literature and expert opinion, a 100question survey was devised (see **Supplementary Data Sheet 1**). The survey was adapted from the Lifestyle Barriers for Cognitive Health Questionnaire (LBCHQ) (K. Muhammed 2021, personal communication, 2 September) to be suitable for an Irish population. Additional items relating to other modifiable risk factors for cognitive decline such as sleep issues (Spira et al., 2014) and mental stimulation (Krell-Roesch et al., 2019) were also added to the survey. The survey captured the following information: (1) Sociodemographic factors (gender, age, ethnicity, household income, level of education); (2) Exposure to, as well as knowledge of modifiable

risk factors for dementia, namely diet, social interaction, exercise, hypertension, sleep, current low mood/depression, current smoking, alcohol consumption, cognitive stimulation, hearing impairment, diabetes, air pollution, and head injury. Awareness was measured on a Likert scale. Alcohol intake (> 14 units per week), being overweight, smoking, low physical activity, sleep quality, depression/low mood, low social interaction, low mental stimulation and residing in an area with high air pollution were self-reported risk factors, whereas diabetes, hypertension and hearing impairment were defined as being diagnosed by a healthcare professional. With regard to being overweight, subject perception was utilized as opposed to BMI to minimize any potential impact of missing data; (3) Barriers to brain health behaviors (reported separately); (4) Participants' perceptions regarding potential for dementia prevention, and risk reduction (Likert scale).

#### 2.3. Statistical analyses

All personal data was removed from the dataset prior to analyses. Analyses were conducted using StataMP 17.0 for Mac or IBM SPSS Statistics software for Windows (version 29). Frequency counts and percentages were used to show the sociodemographic characteristics and rates of exposure to modifiable risk factors for dementia among the sample. For all analyses, statistical significance was defined as p < 0.05. To investigate differences in awareness levels for modifiable risk factors across groups, 2-way mixed ANOVAs with Greenhouse-Geisser correction were performed. Three 2way mixed ANOVAs were undertaken with gender, age, and education as respective between-subject factors. Each ANOVA had "risk factor" as a within-subject factor with 13 levels, each level representing one risk factor. The outcome measure for each ANOVA was awareness level measured by a Likert scale. Age was categorized into three groups, defined as 50-59 years old, 60-69 years old, and 70 years and above for the purpose of analysis. Due to small numbers in this group (n = 3), those who responded that they would prefer not to disclose their gender were excluded from the dataset for analyses. Education was categorized into three groups for the purpose of analysis, defined as primary/secondary school, university undergraduate, and university postgraduate levels. Due to small numbers who had been educated to primary school level (n = 10), this group was combined with those who had been educated to secondary school level. Adjustment for post hoc comparisons was undertaken using the Sidak correction. Binary logistic regression models were used to investigate the associations between exposure to modifiable risk factors for dementia, age, gender, and education presenting odds ratios (OR) and adjusted odds ratios (AOR) for the likelihood of reporting exposure to risk factors. Risk factor exposure variables that were measured on a Likert scale (social interaction, exposure to air pollution) were regenerated into binary variables for the purposes of analyses. Binary logistic regression analyses were adjusted for potential confounding factors such as household income and educational attainment, as well as for sex and age depending on the predictor variable used in the model.

## 3. Results

### 3.1. Sample characteristics

The study population ultimately comprised 551 participants. Of the 555 volunteers to whom the survey was originally administered, 3 participants were excluded as they did not disclose their gender. One further participant was excluded due to an incomplete dataset. **Table 1** outlines the sociodemographic characteristics of the sample. The study population comprised 551 participants with an almost equal proportion of male and female respondents (50.3% male; 49.6% female). Mean age was 59.7 years, with the majority of the sample ranging between 50 and 59 years of age (54.3%). 98.9% of respondents were of White ethnicity. Most participants were educated to secondary school level or higher (98.2%), were employed or self-employed (52.2%), and cohabited with one or more persons (74.4%).

### 3.2. Exposure to modifiable risk factors

Exposure to modifiable risk factors for dementia across the sample is illustrated in **Table 2**. Modifiable risk factors for dementia were prevalent among the study population, where the most commonly reported exposures were being overweight (60.6%), having a lack of social engagement (54.9%), physical inactivity (42.7%), hypertension (36.7%), and self-assessed poor sleep quality (33.5%). The least common risk factor was exposure to activities with risk of head injury (1.8%). The impact of gender, age, and levels of education on exposure to modifiable risk factors are presented in **Table 3** and summarized below.

## 3.2.1. Impact of gender on exposure to modifiable risk factors

Relative to females, male gender was significantly associated with an increased likelihood to report multiple risk factors, namely excess alcohol consumption (AOR 3.127, CI 1.953–5.007), smoking (AOR 1.618, CI 1.065–2.457), diabetes (AOR 2.141, CI 1.097–4.176), and low mental stimulation (AOR 1.796, CI 1.171–2.754). Males were also significantly less likely than females to report poor quality sleep (AOR 0.547, CI 0.379–0.789), and depression (AOR 0.678, CI 0.462–0.996).

## 3.2.2. Impact of age on exposure to modifiable risk factors

Age differences are presented in Table 3 as AOR change per year increase in age. With increasing age, participants were less likely to report poor quality sleep (AOR 0.967, CI 0.942– 0.993), low mental stimulation (AOR 0.945, CI 0.915–0.976), smoking (AOR 0.94, CI 0.911–0.971), depression (AOR 0.959, CI 0.932–0.986), low social interaction (AOR 0.966, CI 0.943– 0.990), and exposure to air pollution (AOR 0.956, CI 0.923– 0.991). Increasing age was also significantly associated with an increased likelihood of reporting diagnosis of hypertension (AOR 1.033, CI 1.009–1.057) and hearing impairment (AOR 1.066, CI 1.032–1.100).

## 3.2.3. Impact of education on exposure to modifiable risk factors

Relative to the secondary school education group, participants educated to undergraduate and postgraduate level were significantly less likely to report smoking (AOR 0.468, CI 0.296–0.738; AOR 0.199, CI 0.076–0.520, respectively). The undergraduate group was less likely to report depression (AOR 0.611, CI 0.401–0.930). Relative

TABLE 1	Sociodemographic	characteristics	of the sample.
INDEE 1	Jocioacinographic	characteristics	or the sumpte.

Characteristic	n (%)							
Age in years								
50-64	437 (79.3)							
65 and above	114 (20.7)							
Gender								
Male	277 (50.3)							
Female	274 (49.7)							
Educational attainment								
Primary school	10 (1.8)							
Secondary school	282 (51.3)							
Undergraduate degree	196 (35.6)							
Postgraduate degree	62 (11.3)							
Household income level								
Less than €20,000	104 (18.9)							
€20,000-€40,000	189 (34.4)							
€40,000-€60,000	91 (16.6)							
€60,000-€80,000	63 (11.5)							
Above €80,000	48 (8.7)							
Employment status								
Employed or self-employed	287 (52.2)							
Unemployed	91 (16.6)							
Retired	172 (31.3)							
Home circumstances								
Living alone	141 (25.6)							
Living with one other person	197 (35.8)							
Living with more than one person	212 (38.6)							

Total sample (N = 551). Not all totals for each variable sum to 551 due to missing data.

#### TABLE 2 Exposure to modifiable risk factors.

Modifiable risk factor	n (%)			
Overweight	333 (60.6)			
Low social interaction	302 (54.9)			
Low physical activity	215 (42.7)			
Hypertension	202 (36.7)			
Poor quality sleep	184 (33.5)			
Alcohol consumption (14+ units/week)	119 (29.4)			
Depression/Low mood	154 (28.0)			
Smoking (> 1 cigarette/week)	125 (22.7)			
Low mental stimulation	116 (21.1)			
Air pollution	83 (15.1)			
Hearing impairment	69 (12.6)			
Diabetes (Type I or II, diet or medication controlled)	45 (8.2)			
Activities with risk of head injury	10 (1.8)			

Total sample (N = 551). Not all totals for each variable sum to 551 due to missing data.

to the secondary school education group, participants educated to undergraduate and postgraduate level were significantly less likely to report exposure to low mental stimulation (AOR 0.573, CI 0.361–0.908; AOR 0.353, CI 0.152–0.818).

# 3.3. Awareness of modifiable risk factors for dementia

65.6% of participants believed that lifestyle improvements can decrease a person's risk of developing dementia. However, only 31.4% believed that dementia could be prevented with lifestyle modifications.

Awareness of modifiable risk factors by age, gender, and education is illustrated in **Figures 2–4**, respectively. Across the total sample, head injury (90.9%, n = 500), low mental stimulation (85.3%, n = 469), and excess alcohol consumption (77.8%, n = 428) were the three most commonly recognized modifiable risk factors for dementia. Hearing impairment had the poorest recognition as a modifiable risk factor for dementia (34.7%, n = 191).

## 3.3.1. Awareness of modifiable risk factors by gender

Awareness of modifiable risk factors by gender is illustrated in **Figure 2**. Two-way mixed ANOVA with Greenhouse-Geisser correction demonstrated significant main effects of risk factor [F(10.75,5888.82) = 134.88, p < 0.001] but not gender [F(1,548) = 0.48, p = 0.491] on awareness, and the interaction effect between risk factors and gender on awareness was not significant [F(10.75,5888.82) = 1.62, p = 0.09]. Awareness of low mental stimulation as a dementia risk factor was higher in the female group (p = 0.05).

## 3.3.2. Awareness of modifiable risk factors by age

Awareness of modifiable risk factors by age is illustrated in **Figure 3**. Two-way mixed ANOVA with Greenhouse-Geisser correction revealed a significant main effect of risk factor [F(10.75,5879.15) = 93.71, p < 0.001] but not age [F(2.547) = 0.94, p = 0.393] and did not demonstrate a significant interaction effect between risk factors and age on awareness [F(21.49,5879.15) = 1.16, p = 0.279].

## 3.3.3. Awareness of modifiable risk factors by education levels

Awareness of modifiable risk factors by education level is illustrated in Figure 4. Two-way mixed ANOVA with Greenhouse-Geisser correction revealed a significant main effect of risk factor [F(10.75,5881.99) = 82.69, p < 0.001] and main effect of education [F(2,547) = 11.99, p < 0.001]. The interaction effect between risk factors and educational level on awareness was not significant [F(21.51,5881.99) = 1.42, p = 0.09]. Awareness was significantly greater in both university groups (undergraduate and postgraduate) relative to the secondary education group for multiple risk factors, namely diabetes, air pollution, sleep, diet, low social interaction, and low mental stimulation (p = 0.01). Awareness of hearing loss, hypertension, and depression were significantly greater in the university postgraduate group when compared to the secondary school group (p = 0.05). Awareness of depression was greater in the postgraduate university group when compared to the undergraduate and secondary school groups (p = 0.05).

## 4. Discussion

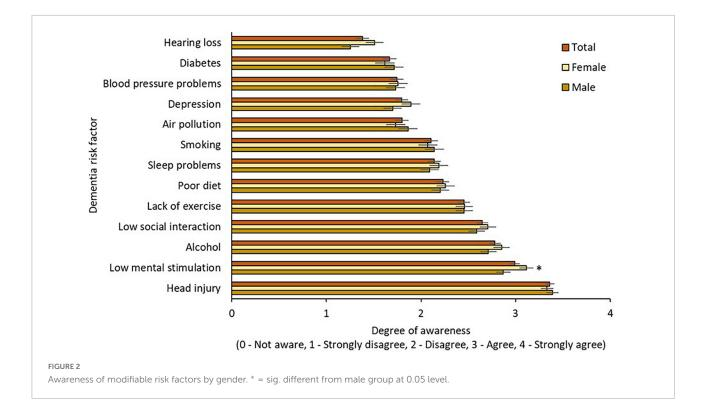
In this study, we investigated the exposure to modifiable risk factors for dementia and their associations with gender, age, and education in an Irish sample of adults aged 50 and above. We assessed participants' perception regarding the potential for dementia prevention, and risk reduction, as well as awareness levels of individual risk factors. Our findings demonstrate that the distribution of exposure to modifiable risk factors for dementia is unequal across gender, age, and education groups, and that awareness levels vary across risk factors, gender, and education level. These findings highlight that focus surrounding dementia prevention should shift toward individual risk profiling and should be tailored toward an individual's specific needs.

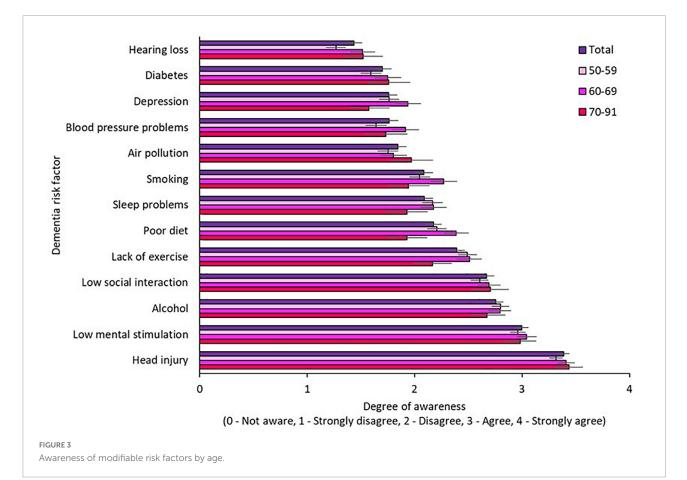
Dementia has long been labeled a public health crisis (White, 1988). Dementia represents a public health priority for WHO member states, with cross-sectoral responses set out in the Global action plan on the public health response

Risk factor	Predictors													
	Age AOR change per 1 year increase			Gender				Education						
				Male		Female	University undergraduate			University postgraduate			Secondary school	
	AOR	95% Cl	Р	AOR	95% Cl	Р	AOR	AOR	95% Cl	Р	AOR	95% Cl	Р	AOR
Blood pressure problems	1.033	1.009-1.057	0.008	1.252	0.876-1.788	0.217	1	0.94	0.643-1.375	0.75	0.678	0.373-1.233	0.203	1
Hearing loss	1.066	1.032-1.100	<0.001	1.303	0.764-2.222	0.331	1	0.748	0.422-1.324	0.319	0.573	0.227-1.444	0.237	1
Smoking	0.94	0.911-0.971	< 0.001	1.618	1.065-2.457	0.024	1	0.468	0.296-0.738	0.001	0.199	0.076-0.520	<0.001	1
Overweight	0.979	0.956-1.002	0.077	0.822	0.573-1.180	0.288	1	0.9	0.612-1.323	0.593	0.667	0.379-1.172	0.159	1
Lack of exercise	1.005	0.980-1.029	0.717	1.043	0.726-1.497	0.821	1	0.834	0.566-1.228	0.357	0.577	0.313-1.064	0.078	1
Depression	0.959	0.932-0.986	0.004	0.678	0.462-0.996	0.048	1	0.611	0.401-0.930	0.022	0.631	0.328-1.214	0.168	1
Diabetes	1.03	0.992-1.070	0.124	2.141	1.097-4.176	0.026	1	1.312	0.685-2.516	0.413	0.767	0.252-2.336	0.641	1
Low social interaction	0.966	0.943-0.990	0.005	0.777	0.539-1.122	0.178	1	1.213	0.818-1.800	0.337	1.18	0.652-2.136	0.584	1
Alcohol	0.993	0.964-1.023	0.623	3.127	1.953-5.007	< 0.001	1	0.933	0.577-1.507	0.776	0.509	0.220-1.178	0.115	1
Head injury	1.025	0.938-1.120	0.589	0.431	0.106-1.750	0.239	1	0.098	0.012-0.806	0.806	0.108	0.010-1.215	0.072	1
Air pollution	0.956	0.923-0.991	0.013	1.402	0.870-2.260	0.165	1	1.123	0.680-1.856	0.651	0.867	0.383-1.964	0.733	1
Sleep problems	0.967	0.942-0.993	0.012	0.547	0.379-0.789	0.001	1	0.847	0.571-1.256	0.409	0.789	0.429-1.454	0.448	1
Low mental stimulation	0.945	0.915-0.976	<0.001	1.796	1.171-2.754	0.007	1	0.573	0.361-0.908	0.018	0.353	0.152-0.818	0.015	1

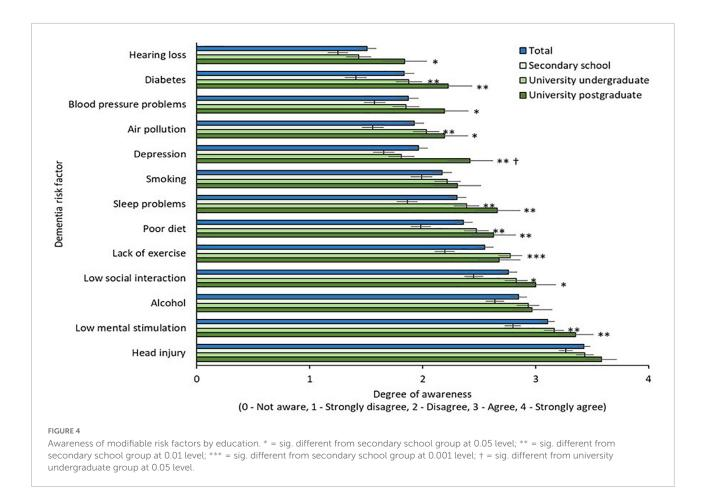
TABLE 3 Association between exposure to modifiable risk factors age, gender, and education.

Significant effects are reported in bold.





frontiersin.org



to dementia 2017-2025 (World Health Organization, 2017). The Global status report on the public health response to dementia highlights an urgent need to raise public awareness, and improve understanding of dementia, as well as the potential for risk reduction (World Health Organization, 2021). Our finding that a significant proportion of respondents felt that dementia cannot be prevented is in line with a global survey commissioned by Alzheimer's Disease International (ADI) that demonstrated that two thirds of the general public, and 62% of healthcare practitioners believe that dementia is part of normal ageing (Alzheimer's Disease International, 2019). Only 31.4% of people we surveyed believed that dementia could be prevented via lifestyle modifications. Despite this, 65.6% of participants believed that lifestyle improvements could decrease a person's risk of developing dementia. This apparent disassociation between the concepts of prevention and risk reduction in the minds of participants perhaps speaks to a lack of reach or clarity in public health messaging on the subject. Ireland's dementia awareness campaign, whilst impactful, has not been effective in increasing knowledge that dementia risk is modifiable (Hickey, 2019). Terminology is likely to be of particular importance in such contexts. It has been speculated that the term "risk reduction" may be a source of ambiguity with "prevention"

representing a more tangible and actionable concept (Hodes et al., 2018).

In addition to a lack of awareness that dementia could be prevented via lifestyle modifications, knowledge of individual risk factors varied among the study group. High levels of awareness for certain risk factors may relate to the study population being relatively highly educated. 98.2% of survey respondents had attained at least secondary school level education as compared to 62% of older adults in a nationally representative Irish longitudinal study (Barrett et al., 2011). Our results are in line with a recent Dutch study of community dwelling older adults which found that individuals with lower levels of educational attainment were less likely to agree that dementia risk reduction is possible (Heger et al., 2019). In our study, participants educated to undergraduate university level or higher were significantly more aware of diabetes, air pollution, sleep, diet, low social interaction, and low mental stimulation as risk factors for dementia. Being educated to a post-graduate level was associated with additional awareness of the role of hearing loss, hypertension, and depression as compared to the secondary school group. This suggests a need to promote wider public awareness of these risk factors, especially considering that hearing loss is one of

the most impactful mid-life risk factors for dementia with a population attributable fraction of 8% (Livingston et al., 2020). On the other hand, major depression is considered the fourth leading cause of morbidity globally according to the World Health Organization (WHO, 2008). Awareness of certain risk factors (air pollution, diabetes, hypertension, alcohol consumption) was broadly congruent with existing literature (Cations et al., 2018) and highlights the necessity to devise effective strategies to influence public perception. Dementia risk reduction campaigns are not a global phenomenon, with only 28 of 62 Global Dementia Observatory countries reporting having run such a campaign. The majority of campaigns were conducted in high income countries (World Health Organization, 2021). Only eight low-and middle-income countries report having run dementia risk reduction campaigns (World Health Organization, 2021), despite these nations being disproportionately impacted by modifiable risk factors and thus potentially having the greatest potential for dementia risk reduction (Livingston et al., 2020). Increasing dementia prevalence and the projected increase in costs associated with the disease make effective awareness campaigns encompassing dementia prevention a global imperative.

Modifiable risk factors for dementia were prevalent among study participants. More than half of those surveyed described themselves as being impacted by low social interaction, a wellestablished dementia risk factor (Penninkilampi et al., 2018). Conversely, high social engagement and large social networks are associated with better late-life cognitive function (Evans et al., 2019). Social engagement has been significantly impacted by the COVID-19 pandemic and its associated public health restrictions (Hwang et al., 2020) which raises the potential impact of this factor over the next decade. Loneliness and social isolation have been prevalent among older adults during the COVID-19 pandemic (Su et al., 2022) and mental and physical health have been negatively impacted over this period (Sepúlveda-Loyola et al., 2020). Fear of COVID-19 is prevalent amongst older adults (Agrawal et al., 2022). The promotion of social engagement as a means of dementia risk reduction is likely to prove challenging in this context.

Cardiovascular risk factors were prevalent amongst the study population (**Table 2**). Individual cardiovascular risk factors have been demonstrated to increase dementia risk (Livingston et al., 2020), and higher composite cardiovascular risk is associated with both vascular and AD dementia (Song et al., 2021). The role of brain vasculature in the pathogenesis of AD is increasingly recognized (Sweeney et al., 2018). Vascular risk factors have been demonstrated to potentially enhance neurodegeneration in individuals with preclinical AD (Bos et al., 2019). With regard to specific cardiovascular risk factors, 36.7% of study participants described a history of hypertension. Data from a large longitudinal Irish study suggests comparable hypertension prevalence but low levels of hypertension awareness, treatment, and control (Murphy et al., 2016). The number of adults with hypertension globally was predicted to increase by about 60% to a total of 1.56 billion by 2025 (Kearney et al., 2005). Whilst hypertensive awareness is improving (Mills et al., 2016), multiple studies have demonstrated poor adherence to antihypertensive medications (Vrijens et al., 2008; Algabbani and Algabbani, 2020). It has been speculated that lack of a "pay for performance" remuneration system may contribute to poor treatment and control in an Irish context (Murphy et al., 2016). We have demonstrated a substantial lack of awareness of hypertension as a risk factor for dementia (52.0% of those surveyed). It is plausible that this lack of knowledge may impact antihypertensive adherence.

Age profile and gender were independently associated with exposure to a variety of risk factors. Male gender, for example, was significantly associated with an increased likelihood to report multiple risk factors, namely excess alcohol consumption, smoking, diabetes, and low mental stimulation. Males were also significantly less likely than females to report poor quality sleep, and depression. This gender disparity, and spectrum of exposure across the age-range studied, highlights the need to avoid a "one size fits all" approach when it comes to dementia prevention. The concept of personalized primary and secondary prevention plans, tailored to an individual's risk factor profile is central to proposed and evolving brain health services (Altomare et al., 2021).

This study is not without its limitations. This study comprises a population-based survey, distributed via a market research company to an existing online survey panel. This approach introduces the potential for selection bias. Furthermore, the degree to which these results are generalizable in a global context is unclear. Ireland is a wealthy, Western European nation with high levels of educational attainment (OECD, 2021). As highlighted, our study population appears highly educated with 98.2% having attained at least secondary school level education as compared to 62% of older adults in a nationally representative longitudinal study (Barrett et al., 2011). Online administration of the survey arguably represents a weakness as it further excludes individuals with low levels of education who may be lacking in technological literacy or do not have access to a digital device. Absence of laboratory investigations precluded computation of individualized dementia risk scores.

Strengths of the study include the detailed and robust survey design. The questionnaire comprised multiple questions, addressing both established and emerging risk factors. This study highlights ongoing knowledge deficits among the general public with regard to dementia risk factors and the potential for dementia prevention. Exposure to modifiable risk factors for dementia is considerable among this population of older adults. Individualized assessment and primary prevention in the context of specialist brain health clinics is unlikely to be impactful on a population level in the short to medium term. Novel health promotion and risk reduction approaches must be prioritized.

## Data availability statement

The raw data supporting the conclusions of this article will be made available by the authors, without undue reservation.

## **Ethics statement**

Ethical review and approval was not required for the study on human participants in accordance with the local legislation and institutional requirements. Written informed consent for participation was not required for this study in accordance with the national legislation and the institutional requirements.

## Author contributions

TD and SPK were responsible for the concept and study design, and also responsible for final review and editorial decisions. KM was responsible for design of the questionnaire on which the survey was based. TD, SPK, and EGL were responsible for amending and expanding the questionnaire. EGL and PV assisted with statistical analysis. TD and SPK undertaken the study writeup with input from LJ, EGL, PV, and IK. All authors contributed to the article and approved the submitted version.

## Funding

This study was supported by Five Lives SAS/SharpTx Ltd.

## References

Agrawal, S., Dróżdź, M., Makuch, S., Pietraszek, A., Sobieszczańska, M., and Mazur, G. (2022). The assessment of fear of covid-19 among the elderly population: A cross-sectional study. J Clin Med. 2021 10:5537. doi: 10.3390/ jcm10235537 Erratum in. J. Clin. Med. 11.

Algabbani, F. M., and Algabbani, A. M. (2020). Treatment adherence among patients with hypertension: Findings from a cross-sectional study. *Clin. Hypertens.* 26:18. doi: 10.1186/s40885-020-00151-1

Altomare, D., Molinuevo, J., Ritchie, C., Ribaldi, F., Carrera, E., Dubois, B., et al. (2021). European task force for brain health services. Brain health services: Organization, structure, and challenges for implementation. A user manual for brain health services-part 1 of 6. *Alzheimers Res. Ther.* 13:168. doi: 10.1186/ s13195-021-00827-2

Alzheimer's Disease International (2019). World Alzheimer report 2019: Attitudes to dementia. London: Alzheimer's Disease International.

## Acknowledgments

We thank Charles du Reau, Managing Director of market research company CDR Insights and Analytics Limited, for the survey administration and professional advice on the questionnaire design.

## **Conflict of interest**

EGL and KM were previously employed by Five Lives SAS/SharpTx Ltd. LJ, PV, and IK are employed by Five Lives SAS/SharpTx Ltd. This study received funding from Five Lives SAS/SharpTx Ltd., who sponsored performance of the survey.

The remaining authors declare that the research was conducted in the absence of any commercial or financial relationships that could be construed as a potential conflict of interest.

## Publisher's note

All claims expressed in this article are solely those of the authors and do not necessarily represent those of their affiliated organizations, or those of the publisher, the editors and the reviewers. Any product that may be evaluated in this article, or claim that may be made by its manufacturer, is not guaranteed or endorsed by the publisher.

### Supplementary material

The Supplementary Material for this article can be found online at: https://www.frontiersin.org/articles/10.3389/ fpsyg.2022.1070259/full#supplementary-material

Barrett, A., Burke, H., Cronin, H., Hickey, A., Kamiya, Y., Kenny, R. A., et al. (2011). *Fifty plus in Ireland 2011: First results from the irish longitudinal study on ageing (TILDA)*. Dublin: Royal College of Surgeons in Ireland.

Bobrow, K., Hoang, T., Barnes, D., Gardner, R., Allen, I., and Yaffe, K. (2021). The effect of sex and wealth on population attributable risk factors for dementia in south Africa. *Front. Neurol.* 12:766705. doi: 10.3389/fneur.2021.766705

Bos, I., Vos, S., Schindler, S., Hassenstab, J., Xiong, C., Grant, E., et al. (2019). Vascular risk factors are associated with longitudinal changes in cerebrospinal fluid tau markers and cognition in preclinical Alzheimer's disease. *Alzheimers Dement.* 15, 1149–1159. doi: 10.1016/j.jalz.2019.04.015

Bradford, A., Kunik, M., Schulz, P., Williams, S., and Singh, H. (2009). Missed and delayed diagnosis of dementia in primary care: Prevalence and contributing factors. *Alzheimer Dis. Assoc. Disord.* 23, 306–314. doi: 10.1097/ WAD.0b013e3181a6bebc Canevelli, M., Rossi, P., Astrone, P., Consorti, E., Vanacore, N., and Cesari, M. (2021). Real world" eligibility for Aducanumab. *J Am Geriatr Soc* 69, 2995–2998.

Cations, M., Radisic, G., Crotty, M., and Laver, K. (2018). What does the general public understand about prevention and treatment of dementia? A systematic review of population-based surveys. *PLoS One* 13:e0196085. doi: 10.1371/journal. pone.0196085

Chen, Y., Demnitz, N., Yamamoto, S., Yaffe, K., Lawlor, B., and Leroi, I. (2021). Defining brain health: A concept analysis. *Int. J. Geriatr. Psychiatry* 37, 1–13. doi: 10.1002/gps.5564

Cummings, J., Lee, G., Nahed, P., Kambar, M., Zhong, K., Fonseca, J., et al. (2022). Alzheimer's disease drug development pipeline: 2022. *Alzheimers Dement.* 8:e12295. doi: 10.1002/trc2.12295

Curran, E., Chong, T., Godbee, K., Abraham, C., Lautenschlager, N., and Palmer, V. (2021). General population perspectives of dementia risk reduction and the implications for intervention: A systematic review and thematic synthesis of qualitative evidence. *PLoS One* 16:e0257540. doi: 10.1371/journal.pone.0257540

Deckers, K., Cadar, D., van Boxtel, M., Verhey, F., Steptoe, A., and Köhler, S. (2019). Modifiable risk factors explain socioeconomic inequalities in dementia risk: Evidence from a population-based prospective cohort study. *J. Alzheimers Dis.* 71, 549–557. doi: 10.3233/JAD-190541

Dunn, B., Stein, P., and Cavazzoni, P. (2021). Approval of aducanumab for Alzheimer Disease-the FDA's perspective. *JAMA Intern. Med.* 181, 1276–1278. doi: 10.1001/jamainternmed.2021.4607

Evans, I., Martyr, A., Collins, R., Brayne, C., and Clare, L. (2019). Social isolation and cognitive function in later life: A systematic review and meta-analysis. J. Alzheimers Dis. 70, S119–S144. doi: 10.3233/JAD-180501

Fineberg, H. (2013). The paradox of disease prevention: Celebrated in principle, resisted in practice. *JAMA* 310, 85–90. doi: 10.1001/jama.2013.7518

Gauthier, S., Rosa-Neto, P., Morais, J., and Webster, C. (2021). World Alzheimer report 2021: Journey through the diagnosis of dementia. London: Alzheimer's Disease International.

Gimsing, S. (2008). Use of hearing aids five years after issue [Brug af horeapparater fem ar efter tildelingen]. Ugeskrift for Laeger 170, 3407-11.

World Health Organization (2017). Global action plan on the public health response to dementia 2017–2025. Geneva: World Health Organization.

World Health Organization (2021). Global status report on the public health response to dementia. Geneva: World Health Organization.

Guthold, R., Stevens, G., Riley, L., and Bull, F. (2018). Worldwide trends in insufficient physical activity from 2001 to 2016: A pooled analysis of 358 population-based surveys with • 19 million participants. *Lancet Glob. Health* 6, e1077-e1086. doi: 10.1016/S2214-109X(18)30357-7

Heger, I., Deckers, K., van Boxtel, M., de Vugt, M., Hajema, K., Verhey, F., et al. (2019). Dementia awareness and risk perception in middle-aged and older individuals: Baseline results of the MijnBreincoach survey on the association between lifestyle and brain health. *BMC Public Health* 19:678. doi: 10.1186/ s12889-019-7010-z

Hickey, D. (2019). The impact of a national public awareness campaign on dementia knowledge and help-seeking intention in Ireland. Dublin: Health Service Executive.

Hodes, J. F., Oakley, C. I., O'Keefe, J. H., Lu, P., Galvin, J. E., Saif, N., et al. (2018). Alzheimer's "Prevention" vs. "Risk Reduction": Transcending semantics for clinical practice. *Front. Neurol.* 9:1179. doi: 10.3389/fneur.2018.01179

Hwang, T., Rabheru, K., Peisah, C., Reichman, W., and Ikeda, M. (2020). Loneliness and social isolation during the COVID-19 pandemic. *Int. Psychogeriatrics* 32, 1217–1220. doi: 10.1017/S1041610220000988

Kearney, P., Whelton, M., Reynolds, K., Muntner, P., Whelton, P., and He, J. (2005). Global burden of hypertension: Analysis of worldwide data. *Lancet* 365, 217–223. doi: 10.1016/S0140-6736(05)17741-1

Kim, J., Kim, E., and An, M. (2016). Experience of dementia-related anxiety in middle-aged female caregivers for family members with dementia: A phenomenological study. *Asian Nurs. Res. (Korean Soc Nurs Sci).* 10, 128–135. doi: 10.1016/j.anr.2016.02.001

Krell-Roesch, J., Syrjanen, J., Vassilaki, M., Machulda, M., Mielke, M., Knopman, D., et al. (2019). Quantity and quality of mental activities and the risk of incident mild cognitive impairment. *Neurology* 93, e548–e558. doi: 10.1212/wnl. 000000000007897

LaPlume, A., McKetton, L., Levine, B., Troyer, A., and Anderson, N. (2022). The adverse effect of modifiable dementia risk factors on cognition amplifies across the adult lifespan. *Alzheimer's Dementia* 14:e12337. doi: 10.1002/dad2.1 2337 Livingston, G., Huntley, J., Sommerlad, A., Ames, D., Ballard, C., Banerjee, S., et al. (2020). Dementia prevention, intervention, and care: 2020 report of the lancet commission. *Lancet* 396, 413–446. doi: 10.1016/S0140-6736(20)30 367-6

Lupsakko, T., Kautiainen, H., and Sulkava, R. (2005). The non-use of hearing aids in people aged 75 years and over in the city of Kuopio in Finland. *Eur. Arch. Otorhinolaryngol.* 262, 165–169. doi: 10.1007/s00405-004-0789-x

McKhann, G., Knopman, D., Chertkow, H., Hyman, B., Jack, C. Jr., Kawas, C., et al. (2011). The diagnosis of dementia due to Alzheimer's disease: Recommendations from the national institute on aging-Alzheimer's association workgroups on diagnostic guidelines for Alzheimer's disease. *Alzheimers Dement.* 7, 263–269. doi: 10.1016/j.jalz.2011.03.005

Mills, K., Bundy, J., Kelly, T., Reed, J., Kearney, P., Reynolds, K., et al. (2016). Global disparities of hypertension prevalence and control: A systematic analysis of population-based studies from 90 countries. *Circulation* 134, 441–450. doi: 10.1161/CIRCULATIONAHA.115.018912

Milne, R., Altomare, D., Ribaldi, F., Molinuevo, J., Frisoni, G., and Brayne, C. (2021). European task force for brain health services. Societal and equity challenges for brain health services. A user manual for brain health services-part 6 of 6. *Alzheimers Res. Ther.* 13:173. doi: 10.1186/s13195-021-00885-6

Murphy, C., Kearney, P., Shelley, E., Fahey, T., Dooley, C., and Kenny, R. (2016). Hypertension prevalence, awareness, treatment and control in the over 50s in Ireland: Evidence from the irish longitudinal study on ageing. *J. Public Health* (*Oxf*) 38, 450–458. doi: 10.1093/pubmed/fdv057

Naderi, S., Bestwick, J., and Wald, D. (2012). Adherence to drugs that prevent cardiovascular disease: Meta-analysis on 376,162 patients. *Am. J. Med.* 125, 882–887.e1. doi: 10.1016/j.amjmed.2011.12.013

Nichols, E., and Vos, T. (2021). The estimation of the global prevalence of dementia from 1990-2019 and forecasted prevalence through 2050: An analysis for the global burden of disease (GBD) study 2019. *Alzheimers Dement*. 17:e051496. doi: 10.1002/alz.051496

OECD (2021). Education at a glance 2021: OECD indicators. Paris: OECD Publishing, doi: 10.1787/b35a14e5-en

Padovani, A., Caratozzolo, S., Rozzini, L., Pilotto, A., Benussi, A., and Tedeschi, G. (2022). Real-world eligibility for Aducanumab depends on clinical setting and patients' journey. *J. Am. Geriatr. Soc.* 70, 626–628. doi: 10.1111/jgs.17530

Penninkilampi, R., Casey, A., Singh, M., and Brodaty, H. (2018). The association between social engagement, loneliness, and risk of dementia: A systematic review and meta-analysis. *J. Alzheimers Dis.* 66, 1619–1633. doi: 10.3233/JAD-180439

Prince, M., Ali, G., Guerchet, M., Prina, A., Albanese, E., and Wu, Y. (2016). Recent global trends in the prevalence and incidence of dementia, and survival with dementia. *Alzheimers Res. Ther.* 8:23. doi: 10.1186/s13195-016-0188-8

Röhr, S., Pabst, A., Baber, R., Engel, C., Glaesmer, H., Hinz, A., et al. (2022). Social determinants and lifestyle factors for brain health: Implications for risk reduction of cognitive decline and dementia. *Sci. Rep.* 12:12965. doi: 10.1038/ s41598-022-16771-6

Seifan, A., and Isaacson, R. (2015). The Alzheimer's prevention clinic at weill cornell medical college / New York - presbyterian hospital: Risk stratification and personalized early intervention. *J. Prev. Alzheimers Dis.* 2, 254–266. doi: 10.14283/jpad.2015.81

Sepúlveda-Loyola, W., Rodríguez-Sánchez, I., Pérez-Rodríguez, P., Ganz, F., Torralba, R., Oliveira, D. V., et al. (2020). Impact of social isolation due to COVID-19 on health in older people: Mental and physical effects and recommendations. *J Nutr. Health Aging* 24, 938–947. doi: 10.1007/s12603-020-1500-7

Smeeth, L., Fletcher, A., Ng, E., Stirling, S., Nunes, M., Breeze, E., et al. (2002). Reduced hearing, ownership, and use of hearing aids in elderly people in the UK-The MRC trial of the assessment and management of older people in the community: A cross-sectional survey. *Lancet.* 359, 1466–1470. doi: 10.1016/s0140-6736(02)08433-7

Smith, B., Ali, S., and Quach, H. (2014). Public knowledge and beliefs about dementia risk reduction: A national survey of Australians. *BMC Public Health* 28:661. doi: 10.1186/1471-2458-14-661

Song, R., Pan, K., Xu, H., Qi, X., Buchman, A., Bennett, D., et al. (2021). Association of cardiovascular risk burden with risk of dementia and brain pathologies: A population-based cohort study. *Alzheimers Dement.* 17, 1914–1922. doi: 10.1002/alz.12343

Spira, A., Chen-Edinboro, L., Wu, M., and Yaffe, K. (2014). Impact of sleep on the risk of cognitive decline and dementia. *Curr. Opin. Psychiatry* 27, 478–483. doi: 10.1097/yco.00000000000106

Su, Y., Rao, W., Li, M., Caron, G., D'Arcy, C., and Meng, X. (2022). Prevalence of loneliness and social isolation among older adults during the COVID-19

pandemic: A systematic review and meta-analysis. Int. Psychogeriatr. 1-13. doi: 10.1017/S1041610222000199

Sweeney, M., Kisler, K., Montagne, A., Toga, A., and Zlokovic, B. (2018). The role of brain vasculature in neurodegenerative disorders. *Nat. Neurosci.* 21, 1318–1331. doi: 10.1038/s41593-018-0234-x

Velandia, P., Miller-Petrie, M., Chen, C., Chakrabarti, S., Chapin, A., Hay, S., et al. (2022). Global and regional spending on dementia care from 2000-2019 and expected future health spending scenarios from 2020-2050: An economic modelling exercise. *EClinicalMedicine*. 13:101337. doi: 10.1016/j.eclinm.2022. 101337

Vrijens, B., Vincze, G., Kristanto, P., Urquhart, J., and Burnier, M. (2008). Adherence to prescribed antihypertensive drug treatments: Longitudinal study of electronically compiled dosing histories. *BMJ* 336, 1114–1117. doi: 10.1136/bmj. 39553.670231.25 White, N. (1988). Dementia: The crisis of our times. J. Geriatr. Psychiatry Neurol. 1:182. doi: 10.1177/089198878800100314

WHO (2017). Global action plan on the public health response to dementia 2017-2025. Geneva: World Health Organization.

WHO (2008). WHO guidelines approved by the guidelines review committee. In mhGAP: Mental health gap action programme: Scaling up care for mental, neurological and substance use disorders. Geneva: World Health Organization.

Wimo, A., Gauthier, S., and Prince, M. (2018). *Global estimates of informal care*. London: Alzheimer's Disease International and Karolinska Institutet.

Wolters, F., Chibnik, L., Waziry, R., Anderson, R., Berr, C., Beiser, A., et al. (2020). Twenty-seven-year time trends in dementia incidence in Europe and the United States: The Alzheimer cohorts consortium. *Neurology* 95, e519–e531. doi: 10.1212/WNL.00000000010022