## **Tables of Categories Similarity Analysis**



Figure 14: Faced Difficulties Code Relations - Part 1



Figure 15: Faced Difficulties Code Relations - Part 2

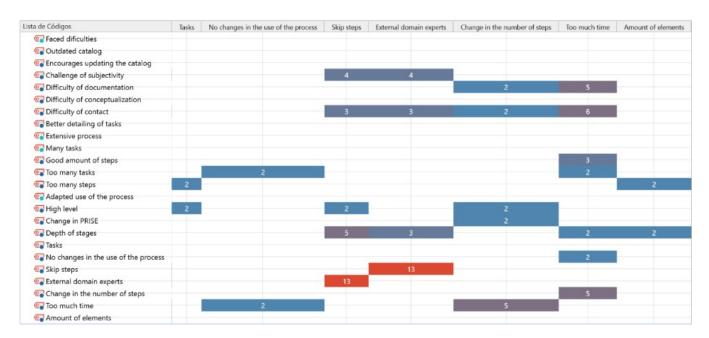


Figure 16: Faced Difficulties Code Relations - Part 3

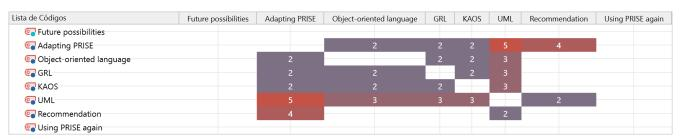


Figure 17: Future Possibilities Code Relations




Figure 18: Perceived Benefits Code Relations - Part 1



Figure 19: Perceived Benefits Code Relations - Part 2



Figure 20: Perceived Benefits Code Relations - Part 3



Figure 21: PRISE Qualities Code Relations - Part 1




Figure 22: PRISE Qualities Code Relations - Part 2



Figure 23: PRISE Qualities Code Relations - Part 3

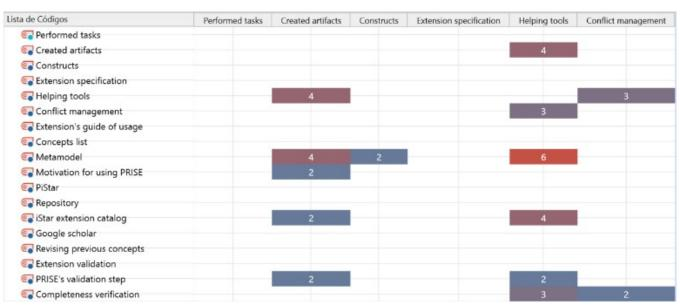


Figure 24: Performed Tasks Code Relations - Part 1



Figure 25: Performed Tasks Code Relations - Part 2

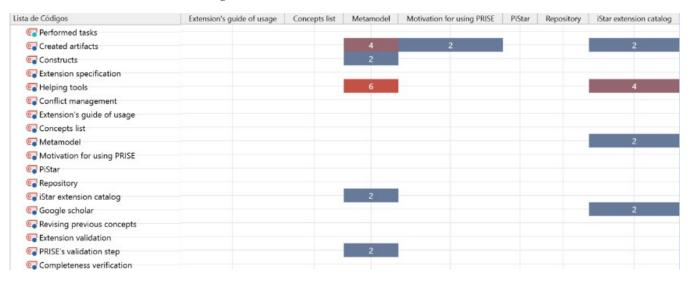


Figure 26: Performed Tasks Code Relations - Part 3




Figure 27: Highlights Code Relations - Part 1

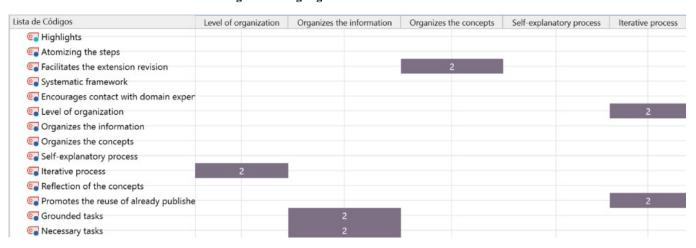


Figure 28: Highlights Code Relations - Part 2

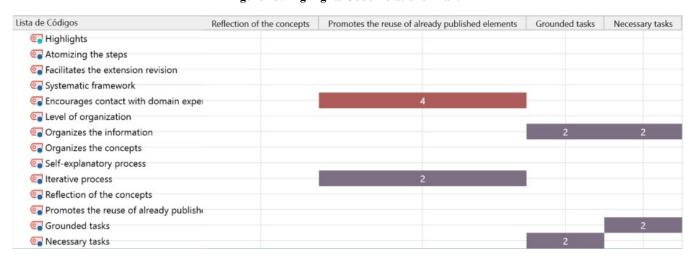


Figure 29: Highlights Code Relations - Part 3