

Western Washington University
Western CEDAR

Salish Sea Ecosystem Conference

2022 Salish Sea Ecosystem Conference (Online)

Apr 27th, 4:30 PM - 5:00 PM

PAH Removal, Fate and Transport in Stormwater Bioretention Systems Amended with Biochar and Fungi

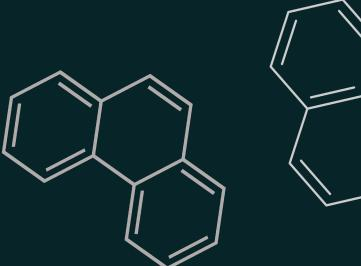
Chelsea Mitchell Washington State University

Follow this and additional works at: https://cedar.wwu.edu/ssec

Mitchell, Chelsea, "PAH Removal, Fate and Transport in Stormwater Bioretention Systems Amended with Biochar and Fungi" (2022). *Salish Sea Ecosystem Conference*. 78. https://cedar.wwu.edu/ssec/2022ssec/allsessions/78

This Event is brought to you for free and open access by the Conferences and Events at Western CEDAR. It has been accepted for inclusion in Salish Sea Ecosystem Conference by an authorized administrator of Western CEDAR. For more information, please contact westerncedar@wwu.edu.

PAH Transport and Fate in Bioretention Amended with Biochar and Fungi Chelsea Mitchell & Anand Jayakaran Washington State University



INTRODUCTION

Current WDOE recommended stormwater BMPs do not address treatment of polycyclic aromatic hydrocarbons (PAHs). PAHs are ubiquitous in stormwater because of their release from vehicle emissions, petroleum leaks and tire particles. Many PAHs are known carcinogens and have harmful effects on humans and other organisms.

Reliable treatment PAHs in stormwater is needed for restoring the Puget Sound.

This study:

- Evaluate current and novel bioretention formulations for their treatment of PAHs.
- Novel amendments: **biochar** and **fungi.**
- Track PAH fate in bioretention media.

METHODS

- Dosed columns with highway runoff collected from I-5 in Tacoma, WA.
- 8 storms over 14 months.
- Measured 23 PAHs, TSS, and DOC in influent and effluent.

Table 1. Bioretention media mixtures used in study.

Treatments	n	Description
BSM	3	60% sand; 40% compost
BSM + biochar	3	60% sand; 20% compost; 20% biochar
BSM + fungi	3	60% sand; 40% compost; <i>Stropharia rugosoannulata</i>
BSM + biochar + fungi	3	60% sand; 20% compost; 20% biochar; <i>Stropharia rugosoannulata</i>



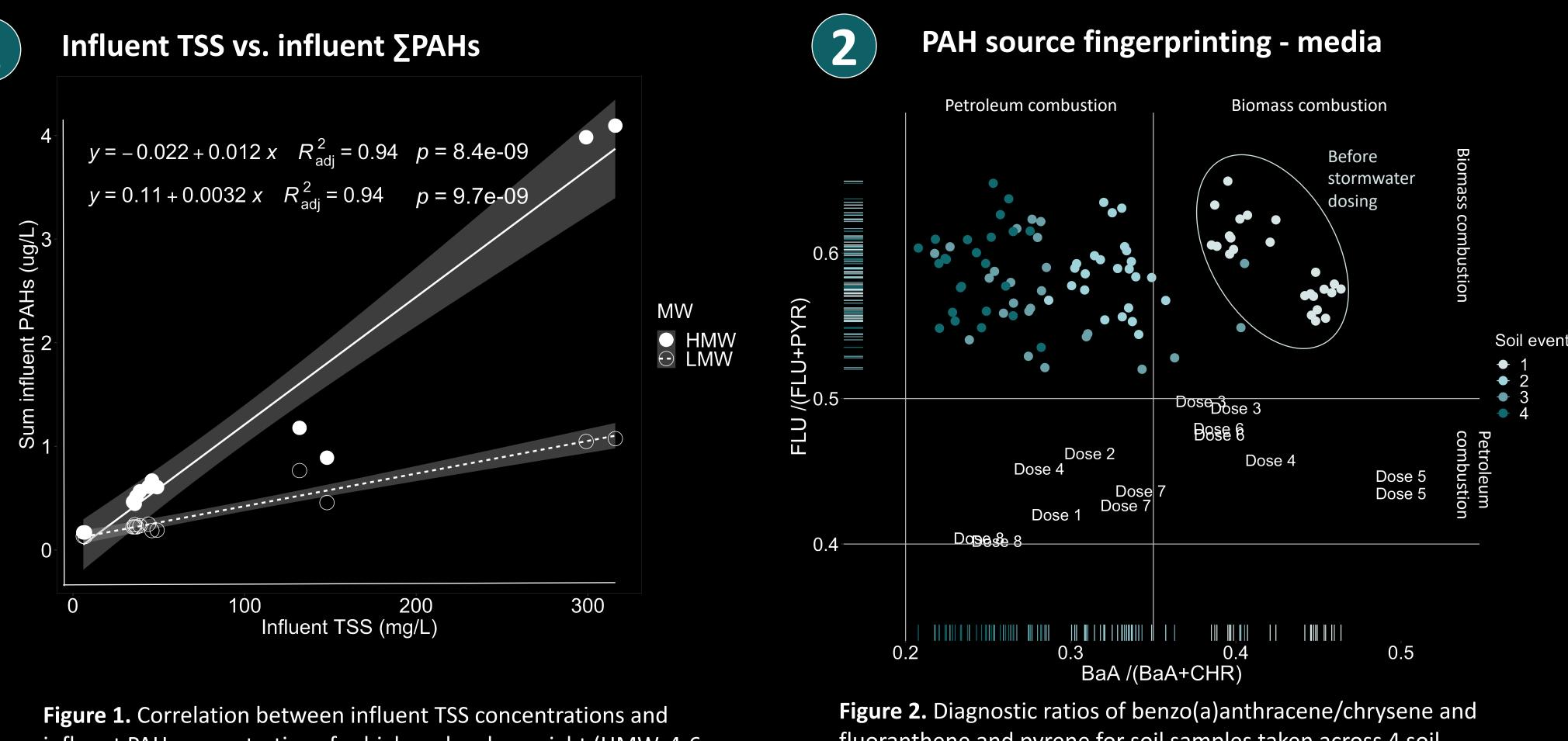
Bioretention columns in greenhouse at WSU Puyallup




Biochar









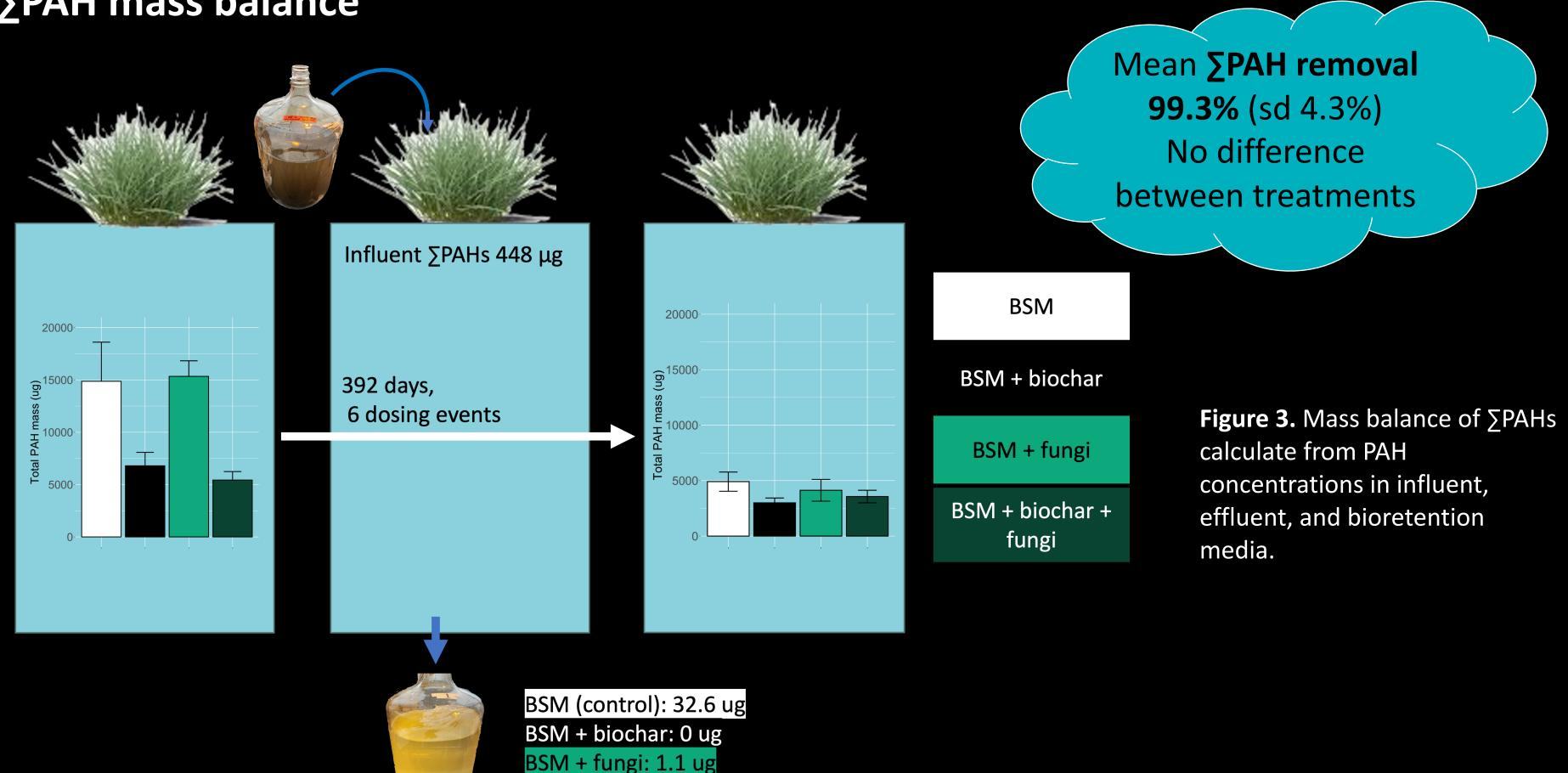


RESULTS

influent PAH concentrations for high molecular weight (HMW, 4-6 rings) and low molecular weight (LMW, 2-3 rings) compounds.

fluoranthene and pyrene for soil samples taken across 4 soil sampling events (points) and for influent samples across all dosing events (text). Duplicate influent samples are plotted.

3 EVAL Mass balance



BSM + biochar + fungi: 0 ug

RESULTS

- compounds.
- BaA/(BaA+CHR) values.
- 3 with media concentrations.

CONCLUSIONS

- PAHs were transported by TSS in runoff.
- associated with compost.
- All mixes provided near complete \sum PAH removal.

ACKNOWLEDGMENTS

This project was funded by EPA through the NEP program and the Stormwater Strategic Initiative under assistance agreement 01J18101 to the Washington State Department of Ecology interagency agreement (IAA) IAA No. C1800116 between the State of Washington, Department of Ecology and Washington State University.

Thank you to Brandon Boyd, Carly Thompson, Andrew Flury and Jill Wetzel, Lane Maguire and Benjamin Leonard for signification contributions to this project.

CONTACT chelsea.mitchell@wsu.edu







PAHs in runoff were highly correlated with TSS concentrations – especially high molecular weight (HMW)

Soil samples taken prior to stormwater dosing have a fingerprint indicative of biomass combustion.

Soil PAH fingerprints shifted towards petroleum combustion over time. This doesn't appear to be explained by the input of influent which had a fingerprint spanning the range of

Influent SPAH concentrations were negligible compared

Treatments with 20% compost and 20% biochar had half the initial \sum PAH concentrations of those with 40% compost.

• Σ PAHs in media declined by 38-72% over 14 months.

• Biomass combustion is a potential source of the PAHs

• Stormwater ∑PAHs did not increase media concentrations.

Compost was the primary source of PAHs in the media.

• Microbial degradation and/or plant uptake are likely responsible for the observed loss of PAHs in the media.

• Bioretention systems are likely to maintain PAH adsorption sites over time because of this in situ bioremediation.