Check for updates

OPEN ACCESS

EDITED BY Chong Chen, Yamaguchi University Graduate School of Medicine, Japan

REVIEWED BY Giulia Menculini, University of Perugia, Italy Gianluca Serafini, San Martino Hospital (IRCCS), Italy

*CORRESPONDENCE Guillaume Barbalat guillaumebarbalat@gmail.com

¹These authors have contributed equally to this work and share first authorship

RECEIVED 03 June 2023 ACCEPTED 07 August 2023 PUBLISHED 28 August 2023

CITATION

Barbalat G, Tanguy Melac A, Zante E, Haesebaert F and Franck N (2023) Predictors of mental well-being over the first lockdown period due to the COVID-19 pandemic in France. A repeated cross-sectional study. *Front. Public Health* 11:1234023. doi: 10.3389/fpubh.2023.1234023

COPYRIGHT

© 2023 Barbalat, Tanguy Melac, Zante, Haesebaert and Franck. This is an open-access article distributed under the terms of the Creative Commons Attribution License (CC BY). The use, distribution or reproduction in other forums is permitted, provided the original author(s) and the copyright owner(s) are credited and that the original publication in this journal is cited, in accordance with accepted academic practice. No use, distribution or reproduction is permitted which does not comply with these terms.

Predictors of mental well-being over the first lockdown period due to the COVID-19 pandemic in France. A repeated cross-sectional study

Guillaume Barbalat^{1,2,3*†}, Audrey Tanguy Melac^{4†}, Elodie Zante¹, Frédéric Haesebaert^{1,5} and Nicolas Franck^{1,2,3}

¹Centre Ressource de Réhabilitation Psychosociale, Centre hospitalier Le Vinatier, Bron, France, ²UMR 5229, CNRS and Université Claude Bernard Lyon 1, Université de Lyon, Lyon, France, ³Pôle Centre rive gauche, Centre hospitalier Le Vinatier, Bron, France, ⁴Health Data Department, Lyon University Hospital, Lyon, France, ⁵PSYR2, INSERM U1028, CNRS UMR 5292, CRNL, Université de Lyon, UCBL, Lyon, France

Introduction: Numerous studies have investigated the positive and negative effects of potential predictors of well-being during lockdowns due to COVID-19. Yet, little is known on whether these effects significantly changed with time spent in lockdown. In the current study, we described the association of mental wellbeing with a large number of background characteristics (e.g., socio-demographic or health-related factors), COVID-related factors, and coping strategies, over the duration of the first lockdown due to COVID-19 in France.

Methods: A nationwide online survey was conducted over 7 of the 8 weeks of the 1st lockdown in France, i.e., from 25 March 2020 to 10 May 2020. The level of mental well-being was reported using the Warwick-Edinburgh Mental Well-Being Scale (WEMWBS). We also measured various background characteristics (e.g., age, sex, education, health issues), COVID-related factors (e.g., health and economic risks, agreement with lockdown), and coping strategies. Our analytical strategy enabled us to disentangle effects aggregated over the study period from those that linearly vary with time spent in lockdown.

Results: Our final dataset included 18,957 participants. The level of mental wellbeing dropped gradually from the third to the eighth week of lockdown [49.7 (sd 7.9) to 45.5 (sd 10.6)]. Time in lockdown was associated with a decrease in wellbeing (for each additional 10 days of lockdown: B = -0.30, 95%CI: -0.62, -0.15). Factors that showed significantly negative and positive effects on well-being as time in lockdown progressed were (for each additional 10 days of lockdown): having current psychiatric problems (B = -0.37; 95%CI: -0.63, -0.04), worries about having access to personal protective equipment (B = -0.09; 95%CI: -0.18, -0.01), coping by having positive beliefs about the future of the pandemics (B = 0.29; 95%CI: 0.04, 0.62), being supported by neighbors (B = 0.24; 95%CI: 0.04, 0.44), and being involved in collective actions (B = 0.23; 95%CI: 0.04, 0.46).

Discussion: Participants from our sample saw a drop in their mental well-being throughout the first period of COVID-19 lockdown. Policymakers should be mindful of factors contributing to greater deterioration of mental well-being over time, such as having current psychiatric issues. Promoting collective actions and local support from neighbors may alleviate the deterioration of mental well-being over time.

KEYWORDS COVID-19, mental health, well-being, lockdown, public health

1. Introduction

When the World Health Organization (WHO) declared the coronavirus disease 2019 (COVID-19) outbreak a pandemic on 11 March 2020, severe lockdown restrictions were implemented by the governments of several countries worldwide to prevent the uncontrolled spread of the virus. The French government introduced strict social distancing rules on 16 March 2020. Like many other countries all over the world, this was the first time the population of France had ever been subjected to a lockdown to minimize the spread of infectious disease. For over 2 months, under stay-at-home orders, people's home became the only places where they could sleep, eat, work, do sport (within a 1 km perimeter), and socialize.

The fear of the virus triggered in the minds of virtually everyone who heard about it. Yet, beyond the epidemic itself, measures used to control the spread of the virus and ensuing lifestyle disruptions, uncertainty and loss of control, have also been shown to have a negative impact on mental health (1–4). A number of mental health-related outcomes deteriorated during lockdown, such as affective symptoms (e.g., depressive and anxiety symptoms), quality and quantity of sleep, or quality of life (5). As a result, the use of at least one psychotropic drug increased by 20% compared to pre-lockdown (5). In France, the early phase of COVID-19 containment led to widespread increases in addiction-related habits in the surveyed populations (6), increased anxiety (7) and decreased well-being (8).

The WHO describes mental well-being as a state in which an individual realizes his or her own abilities, can cope with the normal stresses of life, can work productively and fruitfully, and is able to make a contribution to his or her community (9). Well-being is usually conceptualized with two main components: subjective or hedonic well-being on the one hand, and eudaimonic or psychological well-being on the other hand (10). Hedonic wellbeing includes life satisfaction, positive emotions, and a low level of negative emotions. Eudaimonic well-being may be described as less subjective, and more related to psychological functioning, including dimensions such as self-acceptance, personal growth, purpose in life, positive relations with others, environmental mastery, autonomy (11). While hedonic well-being is usually associated with "feeling good," eudaimonic well-being is associated with "functioning well" (12). Overall, both these dimensions have been shown to be highly correlated with one-another, depending on a single underlying factor (13).

The level of an individual's well-being depends on a number of elements, such as demographic characteristics (age, sex, marital status), social factors (socio-economic status, having children, social contacts), personality traits, life events, health, and activities (14). For the purpose of this study, we chose to classify factors influencing well-being during COVID in three different categories: background characteristics (socio-demographic and health-related factors), COVID-related factors (and especially distress linked to COVID policies or related economic consequences), and coping strategies.

First, background characteristics have been related to well-being during COVID-19 lockdown. For instance, female gender (5, 15–17), young age (18, 19), not being in a relationship (20, 21), being a smoker (5), living in a small place, without outdoor space or in an urban area (22–26), or less intuitively having longer periods of physical activity before lockdown (5), have been considered as significant risk factors of decreased well-being during lockdowns. Similar effects were found for students (27), those with low educational attainment (20) and those who are unemployed (28, 29). The effect of lockdown and social distancing on mental health in individuals with pre-existing medical or mental illness has also been demonstrated (17, 30, 31).

Second, well-being may be impacted by a range of factors related to the pandemic itself. The risk of being exposed to the virus is a threat to mental health (32), but perhaps not as highly as expected (33, 34). Other COVID-related factors may be at stake such as a lower trust in, as well as lack of agreement or satisfaction with governmental policies to curb the spread of the virus (35–37). Finally, the pandemic has led to a range of economic consequences that may also increase one's level of stress, such as financial loss (33), scarcity of essential products (32) and personal protective equipment (PPE).

Third, how one copes with the occupational difficulties associated with the pandemic is also of crucial importance to maintain an acceptable level of well-being (32, 38–40). Examples of coping strategies that have been demonstrated to protect against the negative effects of lockdown are: resilience (41), positive thinking, and seeking social support (42, 43).

Previous research has also investigated whether different subgroups were associated with various effects on mental well-being depending on the temporal course of lockdowns (44–50). These effects may reflect growing fear of catching the virus and/or increased impact of having to maintain lockdown measures. These temporal changes are important to consider as they may disproportionately affect specific population subgroups that need to be identified and supported in order to anticipate and prevent further deterioration of mental health as well as later psychiatric or physical disorders (51, 52). A deterioration of well-being over time may also contribute to increased hopelessness and de-motivation to follow recommended protective behaviors (53).

Studies mentioned above have identified such factors as female gender, young age, past mental issues, social disadvantage, and certain psychological traits, to be related to increased deterioration of mental well-being with time spent in lockdown. Yet, to our knowledge, none of these studies has investigated the temporal effects of a broad variety of predictors in the same model, which would enable the estimation of the importance of each predictor above and beyond all the others.

In the current study, we aimed to determine how the above mentioned factors (background characteristics, COVID-related factors, coping strategies) influenced well-being over the 2 months period of the first COVID-19 lockdown in an adult population in France. Our rationale for this study was twofold. First, we wished to confirm or infirm previous findings with a large sample of French individuals. Second, none of these studies has investigated the temporal effects of a broad variety of predictors in the same model, which would enable the estimation of the importance of each predictor above and beyond all the others.

We used responses to an anonymous repeated cross-sectional online survey from March 25 to May 10 2020. Previous reports have been published using this survey (6, 8) but focused on the initial lockdown period. Here, our analytical strategy enabled us to disentangle overall main effects aggregated over the study period from those that linearly vary with time spent in lockdown. We hypothesized that factors that have been found as significant predictors of mental health outcomes in previous studies would be associated with decreased well-being during COVID-19 lockdown (e.g., female gender, young age/being a student, not being in a relationship, having mental issues, worrying about financial precarity or not having access to essential products, lack of coping strategies).

2. Materials and methods

2.1. Data

2.1.1. Data source

A nationwide online survey (LockUwell) was launched during the second week of the first lockdown period in France and continued until the end of this period, i.e., till the end of the 8th week of lockdown. The data were collected from 25 March 2020 to 10 May 2020. No cohort was involved: different participants responded at different time points. The methodology and reporting of the results are based on the Checklist for Reporting Results of Internet E-Surveys (CHERRIES) (54).

The survey was specially developed for this study and it has already been described by Haesebaert et al. (8). Briefly, participants were recruited via online announcements on social networks, the websites of national newspapers, and mailing lists using a convenience non-sampling method, with no incentives. The questions aimed to collect a range of items relating to mental wellbeing and to embrace a large range of socio-demographic and environmental data relating to the lockdown situation. The questionnaire was divided into six sections: socio-demographic data (section 1), assessment of well-being over the week preceding the response date (French version of the Warwick-Edinburgh Mental Well-being Scale, WEMWBS) (13, 55) (section 2), Visual Numerical Scales for stress (section 3), history (section 4), personal situation regarding COVID-19 (i.e., whether respondents had or knew someone who had COVID-19 and personal feelings regarding COVID-19) (section 5), as well as personal and environmental conditions during lockdown (section 6). We extracted data from all the above-mentioned sections except section 3, as only well-being (and not stress) was the focus of this study.

2.1.2. Outcome variable

The WEMWBS is a 14-item measure of mental well-being (13). It covers both the hedonic and eudaimonic aspects of mental health, including positive affects (feelings of optimism, cheerfulness, and relaxation), satisfying interpersonal relationships and positive

functioning (energy, clear thinking, self-acceptance, personal development, competence, and autonomy). It has good content validity and high test-retest reliability. An overall higher score indicates more positive well-being. The WEMWBS has been shown to detect subtle change in populations with both good and poor mental health (56) and has already been widely used to study the COVID-19 outbreak (57, 58). For more details, see Supplementary methods.

2.1.3. Predictors

We extracted the following variables:

2.1.3.1. Background characteristics

- Socio-demographic factors: age; sex (male vs. female); being in a relationship (no vs. yes); educational attainment (up to 12 years of education (reference) vs. 12 to 14 years of education vs. 14 years of education to Bachelor level vs. Bachelor to Master's level vs. Master's to PhD level or above); working category (employee (reference) vs. self-employed vs. student vs. retiree); having undergone a lockdown period in the past (e.g., jail, long period of hospital admission: no vs. yes); having access to an outdoor space (e.g., balcony, private garden: no vs. yes); living area (living in an urban area (reference) vs. semi-urban area vs. rural area); having a pet (no vs. yes); social contacts, which we determined by frequency of casual face to face contacts, telephone calls, text messages and contacts from social networks (measured on Likert scales; Supplementary methods); living place [French districts ("départements"): 69 (Rhône) vs. 75 (Paris) vs. other (ref)].
- Health-related factors: having a chronic medical illness (no vs. yes); having a psychiatric history (no history (ref) vs. past history only vs. current issues). The latter was evaluated through the following question: "Have you ever been followed for a psychiatric and/or addiction problem (by a psychologist/ psychiatrist/addiction specialist)?" Possible answers: yes currently, yes in the past, no never.

2.1.3.2. COVID-related factors

- COVID-19 status and risk of contamination: COVID-19 negative and no contact with people (reference) vs. COVID-19 negative and in contact with people who are not contaminated vs. COVID-19 positive or COVID-19 negative and in contact with people who are contaminated or suspected to be contaminated;
- Lockdown policies and official information: agreement with lockdown measures; satisfaction with COVID-related information; satisfaction with the clarity of information provided by the government;
- Worries about negative consequences of lockdown: worries about having access to PPE; worries about having access to essential products; worries about financial consequences; worries about being in a precarious situation.

Lockdown policies and official information, as well as worries about negative consequences of lockdown, were measured on Likert scales (Supplementary methods).

2.1.3.3. Coping strategies

- Support from ... (no vs. yes): people living under the same roof; family (other than those living under the same roof); friends (other than those living under the same roof); colleagues; neighbors/acquaintances;
- Coping with ... (no vs. yes): words from people around; beliefs in a favorable outcome; advances in knowledge and scientific progress; religious faith; resilience and past experiences; collective actions; beliefs in beneficial impact that lockdown can have on the planet; beliefs in positive impacts of lockdown on the individual; none of these.

Continuous predictors were variables with a numerical outcome (age) and variables measured on a Likert scale (e.g., frequency of contact). Other predictors were categorical.

Note that from the original sample (N = 19,205), we excluded participants who did not live in France, who were younger than 16 years-old or older than 75 years-old, and those who did not define themselves as male or female. Our final dataset included N = 18,957 observations.

The research board of the Vinatier Hospital (Bron, France) stated that no ethics committee approval was needed and that the project was conducted in accordance with survey ethics. Indeed, as the survey was conducted anonymously with no personal data the EU General Data Protection Regulation (GDPR) of May 25, 2018 did not apply.

2.2. Analysis

To predict well-being over the two-months lockdown period based on our large set of predictors, we ran a regression model, including main terms as well as their first order interaction with days since the survey was launched. Main effects identify overall effects of predictors (i.e., aggregated over the study period). Interaction effects identify whether the positive or negative effect of a given predictor significantly increases with time since the survey was launched.

We were facing two methodological constraints. First, we had a very large set of predictors, incurring the risk of multi-collinearity and unreliable coefficient estimates due to high variance. We addressed this challenge by running ridge regularization regression instead of standard (OLS) linear regression (59). Ridge regression, or L2 regularization, is a method of choice when analyzing data that contain a high number of predictors and/or that potentially suffer from multi-collinearity. Ridge regression adds a penalty to the coefficient estimates, shrinking less important estimates and making the variables less correlated, overall differentiating "important" from "less-important" predictors. Of note, ridge regression does not eliminate coefficients, as is the case in LASSO regression (L1 regularization).

Mathematically, ridge regression is adding a penalty parameter to the objective function of a standard linear model. Ridge regression aims to minimize ($||X\beta - y||^2 + \lambda ||\beta||^2$), X being the matrix of independent variables, β being a vector of their parameter estimates, y being the vector of the dependent variable, and λ (lambda) being the penalization parameter. While coefficients estimated by the ridge estimator have lower variance compared to the OLS estimator, they may also suffer from a higher bias. The usual practice is to minimize

the bias-variance trade-off by choosing an optimal penalty parameter using a cross-validation procedure (see below).

A second methodological constraint was the imbalance in the distribution of survey responses over the duration of lockdown (11,194 respondents in week 2; 5,008 in week 3; 629 respondents in week 4; 1,259 respondents in week 5; 394 respondents in week 6; 337 respondents in week 7; and 136 respondents in week 8). To address this caveat, we used a bootstrap down-sampling strategy. We ran the ridge algorithm 1,000 times after having down-sampled the data (with replacement) so that each lockdown week presented an equal number of observations, equal to the size of the minority class data (data from week 8). Random sampling with replacement was used to down-sample for the majority classes. Data from week 8 were also sampled with replacement but kept their original size. Each sample included N = 952 observations.

Using the R package *glmnet* (60), we trained each of the 1,000 samples using a k = 20 folds cross-validation procedure. Briefly, for each of the 20 folds, the procedure ran the ridge algorithm 100 times (each time with a different lambda value) on a training set including 95% of the data, and tested the predictive accuracy on an independent testing set including 5% of the data. The model with the best lambda value (i.e., where the R² was maximized) was then selected and ran on the entire sample.

Overall, we obtained 1,000 best penalty parameters lambdas that each time maximized an R^2 , as well as 1,000 random cases of parameter estimates for each predictor. For each parameter, we therefore obtained a distribution of these randomly generated coefficients, from which we extracted our average estimate B (defined as the median of the distribution) and 95% confidence interval (2.5 and 97.5 percentiles). Parameter estimates whose 95% confidence intervals did not include zero were deemed as significant.

Pre-processing involved the exclusion of "near zero-variance" predictors, and of highly correlated predictors. Specifically, if two variables had a correlation greater than 0.9, we removed the variable with the largest mean absolute correlation. Note that no methods such as weighting or propensity scores were used to adjust for the non-representativeness of the sample to the French population.

Analyses were conducted with R 4.0.1, and packages *glmnet* (60) and *caret* (61).

3. Results

3.1. Data description

A total of 18,957 participants had a complete questionnaire (Table 1). 76.7% were women. 26% were aged 16–29 years, 47.5% were aged 30–49 years, 26.4% were aged 50 years and older. The majority of respondents were employed (66.3%), in a relationship (63.9%), had at least 14 years of education (80.4%), and were living in an urban area (54.1%). 74.8% of participants had no past or current psychiatric history.

The overall mean WEMWBS total score was 49.2 (sd 8.2). There were variations depending on the week of lockdown, starting at 49.4 (sd 8.1) in week 2, then 49.7 (sd 7.9) in week 3, followed by a gradual decrease to 45.7 (sd 10.3) in week 8 (Table 1). Please refer to Table 1 for a description of other socio-demographic and health-related characteristics of the participants throughout the study period. Please

TABLE 1 Socio-demographic and health-related characteristics of the participants.

Variables	Week 2 (<i>N</i> = 11,194)	Week 3 (<i>N</i> = 5,008)	Week 4 (<i>N</i> = 629)	Week 5 (<i>N</i> = 1,259)	Week 6 (<i>N</i> = 394)	Week 7 (<i>N</i> = 337)	Week 8 (N = 136)	Total (N = 18,957
WEMWBS total score: mean (SD)	49.4 (8.1)	49.7 (7.9)	48.6 (8.8)	47.8 (8.7)	47.7 (9.7)	47.4 (8.9)	45.7 (10.3)	49.2 (8.2)
Sex	2 510 (22 50)	1 220 (24 70()	1(0 (25 40))	207 (22 (9/)	06 (24 400)	(0 (20 20/)	26 (26 50/)	4 412 (22 20)
Male	2,518 (22.5%)	1,238 (24.7%)	160 (25.4%)	297 (23.6%)	96 (24.4%)	68 (20.2%)	36 (26.5%)	4,413 (23.3%)
Female	8,676 (77.5%)	3,770 (75.3%)	469 (74.6%)	962 (76.4%)	298 (75.6%)	269 (79.8%)	100 (73.5%)	14,544 (76.7%)
Age								
16–29 y/o	3,350 (29.9%)	944 (18.8%)	123 (19.6%)	292 (23.2%)	117 (29.7%)	80 (23.7%)	30 (22.1%)	4,936 (26.0%)
30–49 y/o	5,274 (47.1%)	2,487 (49.7%)	294 (46.7%)	562 (44.6%)	171 (43.4%)	161 (47.8%)	64 (47.1%)	9,013 (47.5%)
50-74 y/o	2,570 (23.0%)	1,577 (31.5%)	212 (33.7%)	405 (32.2%)	106 (26.9%)	96 (28.5%)	42 (30.9%)	5,008 (26.4%)
In a relationship								
No	3,940 (35.2%)	1810 (36.1%)	238 (37.8%)	523 (41.5%)	140 (35.5%)	133 (39.5%)	62 (45.6%)	6,846 (36.1%)
Yes	7,254 (64.8%)	3,198 (63.9%)	391 (62.2%)	736 (58.5%)	254 (64.5%)	204 (60.5%)	74 (54.4%)	12,111 (63.9%)
Education				1				
Up to 12 years of education	1988 (17.8%)	736 (14.7%)	111 (17.6%)	171 (13.6%)	60 (15.2%)	51 (15.1%)	27 (19.9%)	3,144 (16.6%)
12 to 14 years of	1,498 (13.4%)	667 (13.3%)	93 (14.8%)	167 (13.3%)	59 (15.0%)	44 (13.1%)	19 (14.0%)	2,547 (13.4%)
education								,,,,,,,,,,,,,,,,,,,,,,,,,,,,,,,,,,,,,,,
14 years to	2,435 (21.8%)	1,020 (20.4%)	132 (21.0%)	249 (19.8%)	76 (19.3%)	53 (15.7%)	27 (19.9%)	3,992 (21.1%)
Bachelor level								
Bachelor to Masters	4,157 (37.1%)	1972 (39.4%)	241 (38.3%)	555 (44.1%)	153 (38.8%)	163 (48.4%)	53 (39.0%)	7,294 (38.5%)
Masters to PhD or	1,116 (10.0%)	613 (12.2%)	52 (8.3%)	117 (9.3%)	46 (11.7%)	26 (7.7%)	10 (7.4%)	1980 (10.4%)
above	1,110 (10.070)	015 (12.270)	52 (0.570)	117 (5.576)	10 (11.7 /0)	20 (7.770)	10 (7.170)	1500 (10.170)
Access to outdoor sp	pace							
No	2001 (17.9%)	787 (15.7%)	89 (14.1%)	226 (18.0%)	65 (16.5%)	52 (15.4%)	19 (14.0%)	3,239 (17.1%)
Yes	9,193 (82.1%)	4,221 (84.3%)	540 (85.9%)	1,033 (82.0%)	329 (83.5%)	285 (84.6%)	117 (86.0%)	15,718 (82.9%)
Work situation								
Employee	7,388 (66.0%)	3,415 (68.2%)	384 (61.0%)	840 (66.7%)	260 (66.0%)	212 (62.9%)	76 (55.9%)	12,575 (66.3%)
Self-employed	1,165 (10.4%)	536 (10.7%)	65 (10.3%)	117 (9.3%)	25 (6.3%)	29 (8.6%)	16 (11.8%)	1953 (10.3%)
Student	1,390 (12.4%)	441 (8.8%)	70 (11.1%)	156 (12.4%)	65 (16.5%)	40 (11.9%)	21 (15.4%)	2,183 (11.5%)
Retired	763 (6.8%)	446 (8.9%)	74 (11.8%)	94 (7.5%)	21 (5.3%)	26 (7.7%)	11 (8.1%)	1,435 (7.6%)
Other	488 (4.3%)	170 (3.4%)	36 (5.7%)	52 (4.1%)	23 (5.8%)	30 (8.9%)	12 (8.8%)	811 (4.3%)
Ever been locked	100 (1.570)	170 (3.176)	56 (5.776)	32 (1.170)	25 (5.670)	50 (0.570)	12 (0.070)	011 (1.570)
No	8,922 (79.7%)	4,044 (80.8%)	489 (77.7%)	966 (76.7%)	311 (78.9%)	269 (79.8%)	109 (80.1%)	15,110 (79.7%)
Yes	2,272 (20.3%)	964 (19.2%)	140 (22.3%)	293 (23.3%)	83 (21.1%)	68 (20.2%)	27 (19.9%)	3,847 (20.3%)
	2,272 (20.370)	904 (19.270)	140 (22.370)	293 (23.370)	05 (21.170)	08 (20.270)	27 (19.970)	5,647 (20.570)
Chronic medical pb	0 446 (04 40/)	4 100 (02 00/)	E22 (02 10/)	1 022 (02 00/)	210 (00 70/)	275 (01 (0/)	105 (77 20/)	15 000 (02 00/)
No	9,446 (84.4%)	4,199 (83.8%)	523 (83.1%)	1,033 (82.0%)	318 (80.7%)	275 (81.6%)	105 (77.2%)	15,899 (83.9%)
Yes Psychiatric history	1748 (15.6%)	809 (16.2%)	106 (16.9%)	226 (18.0%)	76 (19.3%)	62 (18.4%)	31 (22.8%)	3,058 (16.1%)
No	8,386 (74.9%)	3,850 (76.9%)	448 (71.2%)	898 (71.3%)	289 (73.4%)	216 (64.1%)	86 (63.2%)	14,173 (74.8%)
Past psychiatric history	1,602 (14.3%)	658 (13.1%)	101 (16.1%)	199 (15.8%)	49 (12.4%)	48 (14.2%)	21 (15.4%)	2,678 (14.1%)
Current	1,206 (10.8%)	500 (10.0%)	80 (12.7%)	162 (12.9%)	56 (14.2%)	73 (21.7%)	29 (21.3%)	2,106 (11.1%)

(Continued)

TABLE 1 (Continued)

Variables	Week 2 (<i>N</i> = 11,194)	Week 3 (<i>N</i> = 5,008)	Week 4 (<i>N</i> = 629)	Week 5 (<i>N</i> = 1,259)	Week 6 (<i>N</i> = 394)	Week 7 (<i>N</i> = 337)	Week 8 (<i>N</i> = 136)	Total (N = 18,957)
Area of living								
Urban area	6,192 (55.3%)	2,616 (52.2%)	317 (50.4%)	681 (54.1%)	203 (51.5%)	173 (51.3%)	71 (52.2%)	10,253 (54.1%)
Semi-rural area	2,373 (21.2%)	1,101 (22.0%)	158 (25.1%)	286 (22.7%)	98 (24.9%)	76 (22.6%)	34 (25.0%)	4,126 (21.8%)
Rural area	2,629 (23.5%)	1,291 (25.8%)	154 (24.5%)	292 (23.2%)	93 (23.6%)	88 (26.1%)	31 (22.8%)	4,578 (24.1%)
Having a pet					·			
No	5,845 (52.2%)	2,793 (55.8%)	351 (55.8%)	711 (56.5%)	215 (54.6%)	192 (57.0%)	84 (61.8%)	10,191 (53.8%)
Yes	5,349 (47.8%)	2,215 (44.2%)	278 (44.2%)	548 (43.5%)	179 (45.4%)	145 (43.0%)	52 (38.2%)	8,766 (46.2%)

refer to Supplementary Table 1 for a description of the remaining predictors.

3.2. Adjusted analysis

We then randomly down-sampled the data 1,000 times to have a balanced representation of each of the 7 lockdown weeks. We subsequently ran a ridge regression of the above-mentioned predictors on the WEMWBS total score in each of the 1,000 sampled data. Over the 1,000 samples, the range of the penalty parameter lambda was [0.32, 6.05], and the range of R^2 was [0.29, 0.46]. Mean R^2 was of 0.37. Below, we report significant main effects (overall effects over the study period) as well as significant temporal effects (positive and negative effects that increase with time spent in lockdown) for background characteristics, COVID-related factors and support/coping strategies.

3.2.1. Main effects

- Background socio-demographic and health-related characteristics that were significantly associated with decreased well-being over the study period were: having current psychiatric issues (B = -2.26; 95% CI: -3.82, -1.39); having past psychiatric problems (B = -1.27; 95% CI: -2.75, -0.38) (Figure 1, left panel and Supplementary Table 2). Background characteristics that were significantly associated with increased well-being were age (B = 0.71 for each additional 10 years of age; 95% CI: 0.47, 1.14); and social contacts (as measured by phone contacts: B = 0.36; 95% CI: 0.04, 0.69) (Figure 1, right panel and Supplementary Table 2).
- COVID-related factors that were significantly associated with decreased well-being over the study period were: worries about being in a precarious situation (B = -0.57; 95% CI: -1.22, -0.16); worries about having access to essential products (B = -0.37; 95% CI: -0.89, -0.04; Figure 2, left panel and Supplementary Table 3). COVID-related factors that were significantly associated with increased well-being were: satisfaction with COVID-related information (B = 0.60; 95%CI: 0.31, 0.97); agreement with lockdown measures (B = 0.60; 95%CI: 0.25, 1.04; Figure 2, right panel and Supplementary Table 3).
- Coping strategies associated with increased well-being over the study period were: resilience (B = 1.35; 95%CI: 0.75, 2.34); beliefs in a favorable outcome (B = 1.14; 95%CI: 0.48, 1.83); beliefs that lockdown has positive impacts on the individual

(B = 0.78; 95%CI: 0.16, 1.65; Figure 3, right panel and Supplementary Table 4). There were no coping strategies that had a significantly negative effect on well-being (Figure 3, left panel and Supplementary Table 4).

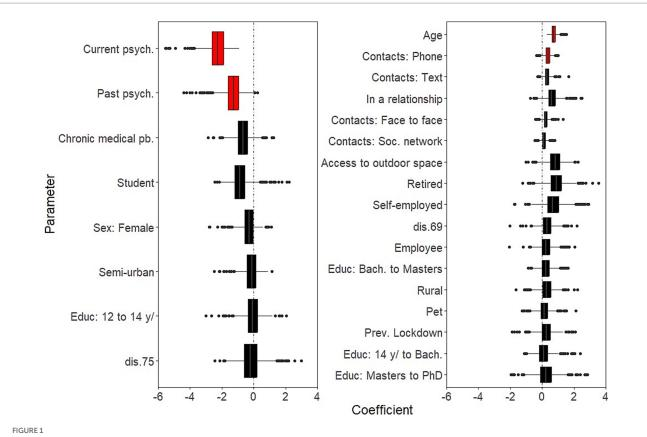
3.2.2. Temporal effects

Days in lockdown was a significant predictor of negative wellbeing (for 10 additional days since the survey was launched: B = -0.30, 95%CI: -0.62, -0.15). In addition:

- Background socio-demographic and health-related characteristics that showed significantly negative effects on wellbeing as time in lockdown progressed were: having current psychiatric issues (B = -0.37; 95%CI: -0.63, -0.04; Figure 4, left panel and Supplementary Table 5). There was no background characteristics that showed significantly positive effects on wellbeing as time in lockdown progressed (Figure 4, right panel and Supplementary Table 5).
- COVID-related factors that showed significantly negative effects on well-being as time in lockdown progressed were: worries about having access to PPE (B = -0.09; 95%CI: -0.18, -0.01) (Figure 5, left panel and Supplementary Table 6). There were no COVID-related factors that showed significantly positive effects on well-being as time in lockdown progressed (Figure 5, right panel and Supplementary Table 6).
- Coping strategies that showed significantly negative effects on well-being as time in lockdown progressed were: beliefs in a favorable outcome (B = 0.29; 95%CI: 0.04, 0.62); support by neighbors (B = 0.24; 95%CI: 0.04, 0.44); and collective actions (B = 0.23; 95%CI: 0.04, 0.46) (Figure 6, right panel and Supplementary Table 7). There were no significantly coping strategies that showed negative effects on well-being as time in lockdown progressed (Figure 6, left panel and Supplementary Table 7).

4. Discussion

Although social distancing did help to contain the spread of COVID-19, this strategy had a major impact on the population's mental health. This study aimed to investigate the effects of a large



Effects of background characteristics on mental well-being. Boxplots of the bootstrap estimates are displayed for all parameters. Boxplots visualize five summary statistics: the median, two hinges and two whiskers. The lower and upper hinges correspond to the first and third quartiles (the 25th and 75th percentiles). The upper whisker extends from the hinge to the largest value no further than 1.5 * IQR from the hinge (where IQR is the inter-quartile range, or distance between the first and third quartiles). The lower whisker extends from the hinge to the smallest value at most 1.5 * IQR of the hinge. Data beyond the end of the whiskers are plotted individually. Each estimate represents the effect of each predictor over the entire study period (7 weeks of lockdown). Average estimates (median of the bootstrap distribution) that are negative are on the left and those that are positive are on the right. Significant estimates (whose 95% confidence interval do not include zero) are in red. Legend. Bach., Bachelor level; dis., district; psych., psychiatric issues; pb., problem; Educ, Education; Soc., Social; Prev., Previous.

number of background characteristics, COVID-related factors, and coping strategies on mental well-being in a sample of the French population during seven of the 8 weeks of the first lockdown due to the COVID-19 pandemic.

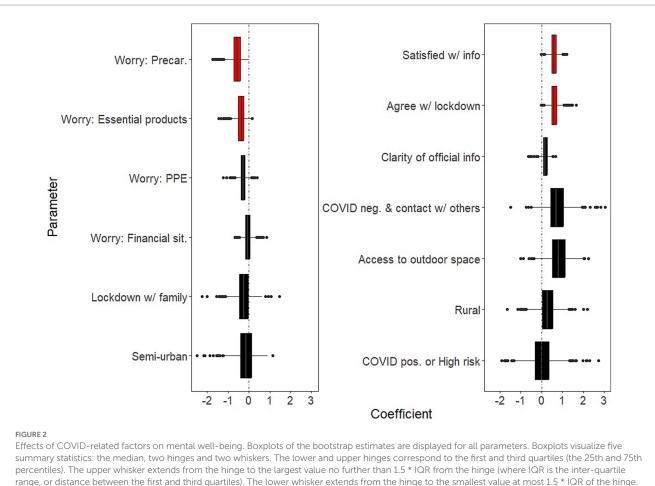
We found that factors that were significantly associated with decreased well-being over the study period were: having current and past psychiatric issues, having worries about being in a precarious situation and about having access to essential products. Factors that were significantly associated with increased well-being were: age, social contacts pre-pandemic period, satisfaction with COVID-related information, agreement with lockdown measures, resilience, beliefs in a favorable outcome and in positive impacts of lockdown on the individual.

Moreover, time in lockdown was associated with a decrease in well-being. Having current psychiatric issues and having worries about having access to personal protective equipment showed significantly negative effects on well-being as time in lockdown progressed. In contrast, coping by having positive beliefs about the future of the pandemic, being supported by neighbors, and being involved in collective actions showed significantly positive effects on well-being as time in lockdown progressed. Below, we discuss significant effects from these three categories of predictors (background characteristics, COVID-related factors, and coping strategies). We then discuss temporal effects, that is, positive and negative effects on well-being as time in lockdown progressed.

4.1. Background characteristics

We found that having less regular contacts with people before lockdown were associated with lower well-being whilst in lockdown. Loneliness has long been shown to be related to poor mental health outcomes (62), an increased risk of depression (63), but also increased physical health problems and mortality (64). Yet, while social distancing may have affected loneliness (29, 65), others have suggested that the effects of loneliness on mental well-being were for the most part precedent to lockdown (66, 67). This may explain why having less regular contact with people *whilst in lockdown* was not retrieved as a significant factor in our study.

Those with a current or past psychiatric illness may also be particularly sensitive to social distancing, as shown in previous reports (47). This may be due to excessive fear of the virus or to



summary statistics: the median, two hinges and two whiskers. The lower and upper hinges correspond to the first and third quartiles (the 25th and 75th percentiles). The upper whisker extends from the hinge to the largest value no further than 1.5 * IQR from the hinge (where IQR is the inter-quartile range, or distance between the first and third quartiles). The lower whisker extends from the hinge to the smallest value at most 1.5 * IQR of the hinge. Data beyond the end of the whiskers are plotted individually. Each estimate represents the effect of each predictor over the entire study period (7 weeks of lockdown). Average estimates (median of the bootstrap distribution) that are negative are on the left and those that are positive are on the right. Significant estimates (whose 95% confidence interval do not include zero) are in red. Legend. PPE, Personal Protective Equipment; Precar., Precariousness; sit., situation; info, COVID-related information; neg., negative; pos., positive.

increased difficulties to deploy diverting strategies to cope with life. This population may also be particularly exposed to the negative consequences of social distancing with their mental health teams.

Being of a young age also showed a negative effect on well-being. Time in lockdown may have negatively impacted young persons more than older adults as the former may have felt more constrained and less autonomous due to social and movement restrictions during the pandemic (68). Connecting with others is critical to psychological development (69–72), and any restrictions in social connectedness (e.g., due to social distancing) might alter well-being (73). Young persons may also be particularly affected by the pandemic, due to higher risks of economic difficulties (27). In addition, it has been shown that while older individuals were more concerned by COVID-19 at the very beginning of the pandemic, they were less worried about the virus during lockdown and changed their behavior to a lesser extent (74).

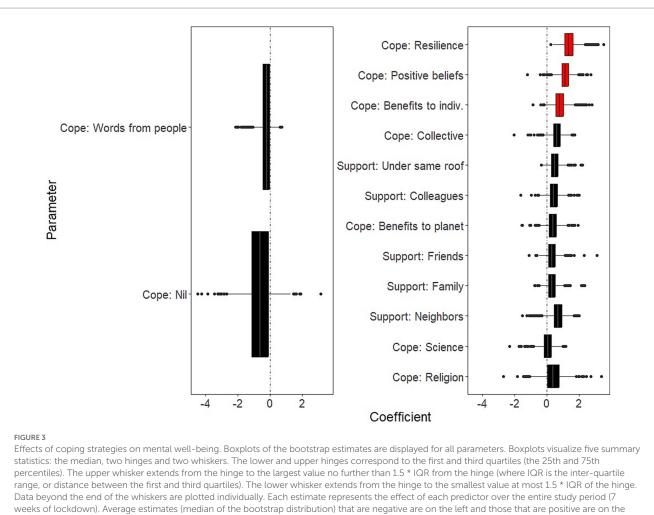
As mentioned in the Introduction, others have shown that female gender was associated with decreased well-being (15-17), yet this relationship did not turn out to be significant in our study. Differences in sample selection may explain these discrepancies, given that individuals from our sample have voluntarily chosen to be involved in

the study. Another potential explanation is that we investigated a large number of predictors that may be linked to gender (e.g., having psychiatric issues, worrying about being in a precarious situation or about having access to essential products). These in turn may have masked the effect of gender on well-being.

4.2. COVID-related factors

COVID-related policies resulted in citizens having to face the deterioration of economic conditions. Similarly to others, we showed that worries about the breakdown of supply chains of essential products or PPE, and worries about being in a precarious situation (e.g., due to work restrictions), were significantly associated with lower levels of well-being (35, 75). As obvious as they may seem, these findings underline the absolute necessity for policymakers to provide all efforts to ensure the supply of basic goods that are critical to one's survival and protection.

Disagreement with lockdown policies and dissatisfaction with information provided about the pandemic were also associated with lower well-being. At their most extreme, citizens with lower levels of well-being may demonstrate resentment and mistrust for



right. Significant estimates (whose 95% confidence interval do not include zero) are in red. Legend. indiv., the individual.

governments and policy makers (37, 75), that themselves are correlated with COVID-19 and generic conspiracy and pseudo-scientific beliefs (37, 76).

Interestingly, effects of COVID-related stressors may be moderated by personality traits such as extroversion or emotional reactivity, which themselves have been found to predict well-being during the COVID-19 pandemic (68, 75, 77). For instance, it was demonstrated that lifestyle disruptions due to COVID-lockdown was less detrimental to introverts than extroverts (68, 77), perhaps because the former were more adapted to lockdown life circumstances than the latter. Further investigation is needed to disentangle the effect of personality traits vs. contextual factors (e.g., economic risk, supply chains and agreement with policies) on overall levels of well-being.

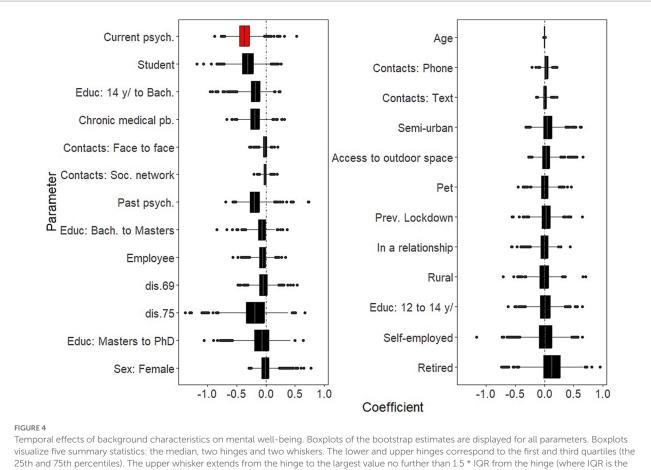
4.3. Coping strategies

In line with others, we found that coping strategies that specifically demonstrated an effect on well-being during lockdown involved collective actions (78) and having positive beliefs about the future (34). Research in Wuhan, China has shown that neighborhoods' social infrastructure (e.g., services provided by urban residents' committees and volunteer groups) provided social cohesion (78). In turn, such an

increased sense of community and connectedness may mitigate the decreased level of well-being observed during lockdown (78, 79) in promoting eudaimonic living (80).

Likewise, we showed that optimistic beliefs about the future of the pandemic improved well-being and quality of life. We also found virtuous effects of beliefs in positive impacts of lockdown on the individual: spending less on fuel, working from home, or staying home with their loved ones. In line with our findings, some have shown that hope, optimism and acceptance, along with other psychological resources such as gratitude of being, gratitude towards the world, and personal wisdom, increased the level of well-being during COVID (48). Of note, others have pointed that at their extremes, such psychological traits may also be somehow unrealistic and at the cost of underestimation of health risk (75, 81, 82).

Finally, those having skills to adapt to difficult situations (a.k.a. resilience) showed an obvious advantage in terms of well-being during lockdown. Resilience however is closely linked to the concept of agency, "the capacity to make choices and the power to act on those choices" (83), which by definition is seriously compromised during lockdown periods. Key domains in relation to successful coping whilst in lockdown were suggested to depend on actively and intentionally being involved in physical health, spiritual health, and social connection (29). In contrast, avoidant coping strategies, such as



inter-quartile range, or distance between the first and third quartiles). The lower whisker extends from the hinge to the smallest value at most 1.5 * IQR of the hinge. Data beyond the end of the whiskers are plotted individually. Each estimate represents the effect of each predictor for 10 days of lockdown. Average estimates (median of the bootstrap distribution) that are negative are on the left and those that are positive are on the right. Significant estimates (whose 95% confidence interval do not include zero) are in red. Legend. Bach., Bachelor level; dis., district; psych., psychiatric issues; pb., problem; Educ, Education; Soc., Social; Prev., Previous.

self-distraction, venting, denial, and emotional disengagement, were shown to be associated with negative health outcomes, such as increased loneliness (84).

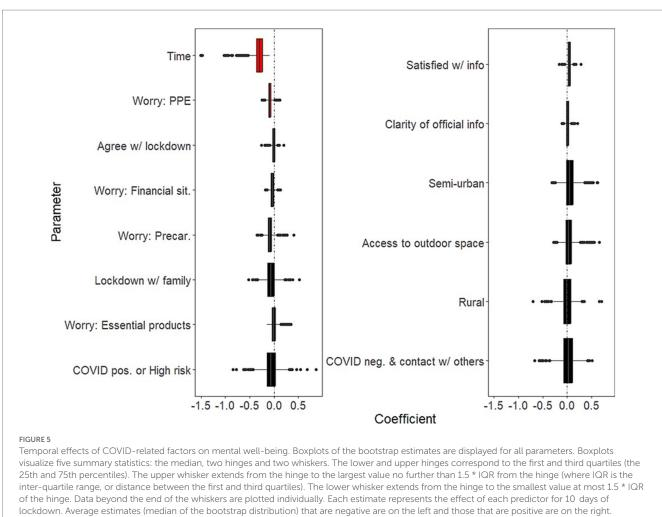
4.4. Temporal effects

Our analytical framework allowed to disentangle overall main effects from those that linearly changed with time spent in lockdown. We reasoned that the latter effects may be associated with the so-called "pandemic fatigue." According to the WHO, "pandemic fatigue is an expected and natural response to [...] the implementation of invasive measures" to curb the spread of the virus (53). Pandemic fatigue is "defined as de-motivation to follow recommended protective behaviors, emerging gradually over time and affected by a number of emotions, experiences and perceptions" (53). As suggested, lockdown may be both psychologically demanding and "cost accumulating," with gradual increase in psychological fatigue associated with physical distancing (85). In other words, one of the major contributors of pandemic fatigue may be the gradual deterioration of well-being as a result of lockdown policies (86). In our study, overall well-being deteriorated as time in lockdown progressed, and even more so after the seventh week of lockdown. Those factors that showed negative effects on well-being as time in lockdown progressed may therefore predispose or precipitate to pandemic fatigue: having current psychiatric issues and worrying about having access to PPE. By contrast, factors that showed positive effects on well-being as time in lockdown progressed may be protective of pandemic fatigue: having support from neighbors, coping by having positive beliefs about the future, coping by being involved in collective actions. We wish to encourage policymakers to better consider these factors to prevent any de-motivation to follow policies, in case more social distancing becomes necessary in the future.

4.5. Limitations and strengths

Our study has several limitations. First, individuals from our sample have voluntarily chosen to be involved in the study, therefore we cannot generalize our results to the French population. For instance, our sample is likely to under-estimate the mental health effects of lockdown, as those who are digitally excluded may be under-represented.

Second, participation dropped significantly after the second week of lockdown, and even more so after the third week. While we used a down-sample strategy to address this caveat, in an ideal situation we would not have observed such a dramatic drop of the number of observations.



Significant estimates (whose 95% confidence interval do not include zero) are in red. Legend. PPE, Personal Protective Equipment; Precar., Precariousness; sit., situation; info, COVID-related information; neg., negative; pos., positive.

Third, a longitudinal design investigating well-being pre- and postlockdown would have been more appropriate than a repeated crosssectional design investigating well-being during lockdown. While we cannot ascertain causality, our study still provides an interesting description of predictive factors of well-being during lockdown, and may be used as background knowledge for further research.

Fourth, our results may not be generalizable to other periods of COVID lockdowns. Indeed, passed the first wave, individuals may have gotten used to the pandemic and may have reacted differently to government restrictions. Therefore, our results need to be interpreted with respect to the *initial* lockdown period.

Fifth, our model only included main effects and first order interactions with time in lockdown. We were therefore unable to discuss potential interactions between predictors and non-linear temporal effects. For instance, the first announcement by the French government on 16 March set the duration of lockdown at 2 weeks. This was then extended on 27 March for another 2 weeks, before a final 4-week extension was announced on 13 April. This series of official announcements may have had an impact on mental wellbeing, which may have translated into non-linear temporal effects.

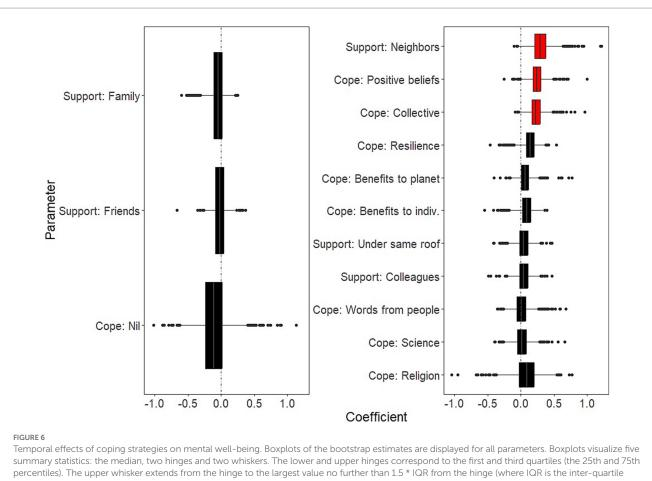
Sixth, psychological well-being was the only mental health-related construct assessed in this study. Therefore, our results should not be

interpreted with respect to other dimensions of well-being (e.g., physical or social well-being). Likewise, other psychopathological domains, such as the emergence of affective symptoms, were shown to be significantly impacted by the COVID-19 pandemic (5). It would have been interesting to perform our analysis on other psychopathological constructs to investigate whether background characteristics, COVID-related factors, and coping strategies, were differentially associated with well-being vs. other measures of mental health.

Our study also has a number of strengths. First, the number of observations was high. Second, we investigated a large number of predictors of various nature (background characteristics, COVIDrelated factors, coping strategies). Third, we reduced the risk of multicollinearity by running ridge regularization regression instead of standard (OLS) linear regression. Fourth, we palliated for the imbalance in the distribution of survey responses over the duration of lockdown using a bootstrap down-sampling strategy.

4.6. Conclusion

Despite those limitations, our data suggest that a substantial number of factors predicted deterioration of mental well-being over



summary statistics: the median, two hinges and two whiskers. The lower and upper hinges correspond to the first and third quartiles (the 25th and 75th percentiles). The upper whisker extends from the hinge to the largest value no further than 1.5 * IQR from the hinge (where IQR is the inter-quartile range, or distance between the first and third quartiles). The lower whisker extends from the hinge to the smallest value at most 1.5 * IQR of the hinge. Data beyond the end of the whiskers are plotted individually. Each estimate represents the effect of each predictor for 10 days of lockdown. Average estimates (median of the bootstrap distribution) that are negative are on the left and those that are positive are on the right. Significant estimates (whose 95% confidence interval do not include zero) are in red. Legend. indiv., the individual.

the first lockdown period due to the COVID-19 pandemic in France. Vulnerable populations were identified as young persons, people with less social contacts, and those having psychiatric issues. Unfortunately, there are risks of other pandemics like COVID-19 in the near future (87), with potential disastrous consequences on mental health. Our findings suggest that, in case of future lockdowns, financial and economic measures should protect those who are the most at risk of financial precariousness and at risk of not accessing basic goods. In addition, policy-makers should think of promoting other interventions, such as collective actions and local support (e.g., from neighbors). Not only would such interventions increase mental wellbeing during lockdown periods, and have positive spillover effects on related mental and physical health in the long-term. These interventions may also decrease the likelihood of pandemic fatigue and in turn, increase compliance to lockdown measures.

Data availability statement

The raw data supporting the conclusions of this article will be made available by the authors, without undue reservation.

Ethics statement

The requirement of ethical approval was waived by the research board of the Vinatier Hospital (Bron, France) for the studies involving humans. The studies were conducted in accordance with the local legislation and institutional requirements. The participants provided their written informed consent to participate in this study.

Author contributions

FH, EZ, and NF conceived and designed the study. AT ran the first set of analyses and wrote the first draft. GB performed a second set of analyses and wrote the second draft in response to the major comments made by the reviewers. All authors provided an interpretation of the data and critical revisions to the manuscript. All authors read and approved the submitted manuscript. All authors had full access to the data (including statistical reports and tables) in the study and take responsibility for the integrity of the data and the accuracy of the data analysis.

Conflict of interest

The authors declare that the research was conducted in the absence of any commercial or financial relationships that could be construed as a potential conflict of interest.

Publisher's note

All claims expressed in this article are solely those of the authors and do not necessarily represent those of their affiliated

References

1. Aknin LB, Andretti B, Goldszmidt R, Helliwell JF, Petherick A, De Neve J-E, et al. Policy stringency and mental health during the COVID-19 pandemic: a longitudinal analysis of data from 15 countries. *Lancet Public Health*. (2022) 7:e417–26. doi: 10.1016/ S2468-2667(22)00060-3

2. Butterworth P, Schurer S, Trinh T-A, Vera-Toscano E, Wooden M. Effect of lockdown on mental health in Australia: evidence from a natural experiment analysing a longitudinal probability sample survey. *Lancet Public Health.* (2022) 7:e427–36. doi: 10.1016/S2468-2667(22)00082-2

3. Prati G, Mancini AD. The psychological impact of COVID-19 pandemic lockdowns: a review and meta-analysis of longitudinal studies and natural experiments. *Psychol Med.* (2021) 51:201–11. doi: 10.1017/S0033291721000015

4. Wu T, Jia X, Shi H, Niu J, Yin X, Xie J, et al. Prevalence of mental health problems during the COVID-19 pandemic: a systematic review and meta-analysis. *J Affect Disord.* (2021) 281:91–8. doi: 10.1016/j.jad.2020.11.117

5. Amerio A, Lugo A, Stival C, Fanucchi T, Gorini G, Pacifici R, et al. COVID-19 lockdown impact on mental health in a large representative sample of Italian adults. J Affect Disord. (2021) 292:398–404. doi: 10.1016/j.jad.2021.05.117

6. Rolland B, Haesebaert F, Zante E, Benyamina A, Haesebaert J, Franck N. Global changes and factors of increase in caloric/salty food intake, screen use, and substance use during the early COVID-19 containment phase in the general population in France: survey study. *JMIR Public Health Surveill.* (2020) 6:e19630. doi: 10.2196/19630

7. Chan-Chee C, L. On CLasbeur L, Lecrique JM, Raude J, Arwidson P, et al. The mental health of the French facing the Covid-19 crisis: prevalence, evolution and determinants of anxiety disorders during the first two weeks of lockdown (CoviPrev study, 23-25 March and 30 March-1 April, 2020). *Bulletin Epidemiologique Hebdomadaire*. (2020) 13:260–9.

8. Haesebaert F, Haesebaert J, Zante E, Franck N. Who maintains good mental health in a locked-down country? A French nationwide online survey of 11,391 participants. *Health Place*. (2020) 66:102440. doi: 10.1016/j.healthplace.2020.102440

9. World Health Organization (2004). Promoting mental health: concepts, emerging evidence, practice: summary report. World Health Organization 67 p. Available at: https://apps.who.int/iris/handle/10665/42940 [Accessed April 15, 2023]

10. Huta V. An overview of hedonic and eudaimonic well-being concepts In: *The Routledge handbook of media use and well-being: International perspectives on theory and research on positive media effects.* eds. L Reinecke, MB Oliver (New York, NY, US: Routledge/Taylor & Francis Group), (2017). 14–33.

11. Ryff CD. Happiness is everything, or is it? Explorations on the meaning of psychological well-being. *J Pers Soc Psychol.* (1989) 57:1069–81. doi: 10.1037/0022-3514.57.6.1069

12. Ryan RM, Deci EL. On happiness and human potentials: a review of research on hedonic and eudaimonic well-being. *Annu Rev Psychol.* (2001) 52:141–66. doi: 10.1146/ annurev.psych.52.1.141

13. Tennant R, Hiller L, Fishwick R, Platt S, Joseph S, Weich S, et al. The Warwick-Edinburgh mental well-being scale (WEMWBS): development and UK validation. *Health Qual Life Outcomes.* (2007) 5:63. doi: 10.1186/1477-7525-5-63

14. Hillerås PK, Aguero-Torres H, Winblad B. Factors influencing well-being in the elderly. *Curr Opin Psychiatry*. (2001) 14:361–5. doi: 10.1097/00001504-200107000-00021

15. Connor J, Madhavan S, Mokashi M, Amanuel H, Johnson NR, Pace LE, et al. Health risks and outcomes that disproportionately affect women during the Covid-19 pandemic: a review. *Soc Sci Med.* (2020) 266:113364. doi: 10.1016/j.socscimed.2020.113364

16. Etheridge B, Spantig L. (2020). The gender gap in mental well-being during the Covid-19 outbreak: Evidence from the UK. ISER Working paper series.

17. Fiorillo A, Sampogna G, Giallonardo V, Vecchio VD, Luciano M, Albert U, et al. Effects of the lockdown on the mental health of the general population during the COVID-19 pandemic in Italy: results from the COMET collaborative network. *Eur Psychiatry.* (2020) 63:e87. doi: 10.1192/j.eurpsy.2020.89

organizations, or those of the publisher, the editors and the reviewers. Any product that may be evaluated in this article, or claim that may be made by its manufacturer, is not guaranteed or endorsed by the publisher.

Supplementary material

The Supplementary material for this article can be found online at: https://www.frontiersin.org/articles/10.3389/fpubh.2023.1234023/ full#supplementary-material

18. Ruiz MC, Devonport TJ, Josephine C-WC-H, Nicholls W, Cagas JY, Fernandez-Montalvo J, et al. A cross-cultural exploratory study of health behaviors and wellbeing during COVID-19. *Front Psychol.* (2021) 11:608216. doi: 10.3389/fpsyg.2020.608216

 Nobari H, Fashi M, Eskandari A, Villafaina S, Murillo-Garcia Á, Pérez-Gómez J. Effect of COVID-19 on health-related quality of life in adolescents and children: a systematic review. *Int J Environ Res Public Health*. (2021) 18:4563. doi: 10.3390/ijerph18094563

20. Kowal M, Coll-Martín T, Ikizer G, Rasmussen J, Eichel K, Studzińska A, et al. Who is the most stressed during the COVID-19 pandemic? Data from 26 countries and areas. *Appl Psychol Health Well-Being.* (2020) 12:946–66. doi: 10.1111/aphw.12234

21. Ambrosetti J, Macheret L, Folliet A, Wullschleger A, Amerio A, Aguglia A, et al. Impact of the COVID-19 pandemic on psychiatric admissions to a large Swiss emergency department: an observational study. *Int J Environ Res Public Health*. (2021) 18:1174. doi: 10.3390/ijerph18031174

22. Chen DT-H, Wang Y-J. Inequality-related health and social factors and their impact on well-being during the COVID-19 pandemic: findings from a national survey in the UK. *Int J Environ Res Public Health*. (2021) 18:1014. doi: 10.3390/ijerph18031014

23. D'alessandro D, Gola M, Appolloni L, Dettori M, Fara GM, Rebecchi A, et al. COVID-19 and living space challenge. Well-being and public health recommendations for a healthy, safe, and sustainable housing. *Acta Bio Medica Atenei Parm*. (2020) 91:61. doi: 10.23750/abm.v91i9-S.10115

24. Groot J, Keller A, Joensen A, Nguyen T-L, Nybo Andersen A-M, Strandberg-Larsen K. Impact of housing conditions on changes in youth's mental health following the initial national COVID-19 lockdown: a cohort study. *Sci Rep.* (2022) 12:1939. doi: 10.1038/s41598-022-04909-5

25. Millán-Jiménez A, Herrera-Limones R, López-Escamilla Á, López-Rubio E, Torres-García M. Confinement, comfort and health: analysis of the real influence of lockdown on university students during the COVID-19 pandemic. *Int J Environ Res Public Health.* (2021) 18:5572. doi: 10.3390/ijerph18115572

26. Mouratidis K, Yiannakou A. COVID-19 and urban planning: built environment, health, and well-being in Greek cities before and during the pandemic. *Cities*. (2022) 121:103491. doi: 10.1016/j.cities.2021.103491

27. Wathelet M, Duhem S, Vaiva G, Baubet T, Habran E, Veerapa E, et al. Factors associated with mental health disorders among university students in France confined during the COVID-19 pandemic. *JAMA Netw Open*. (2020) 3:e2025591. doi: 10.1001/jamanetworkopen.2020.25591

28. Smith L, Jacob L, Yakkundi A, McDermott D, Armstrong NC, Barnett Y, et al. Correlates of symptoms of anxiety and depression and mental wellbeing associated with COVID-19: a cross-sectional study of UK-based respondents. *Psychiatry Res.* (2020) 291:113138. doi: 10.1016/j.psychres.2020.113138

29. Tuason MT, Güss CD, Boyd L. Thriving during COVID-19: predictors of psychological well-being and ways of coping. *PLoS One.* (2021) 16:e0248591. doi: 10.1371/journal.pone.0248591

30. Branley-Bell D, Talbot CV. Exploring the impact of the COVID-19 pandemic and UK lockdown on individuals with experience of eating disorders. *J Eat Disord*. (2020) 8:44. doi: 10.1186/s40337-020-00319-y

31. Lewis KJ, Lewis C, Roberts A, Richards NA, Evison C, Pearce HA, et al. The effect of the COVID-19 pandemic on mental health in individuals with pre-existing mental illness. *BJPsych Open*. (2022) 8:e59. doi: 10.1192/bjo.2022.25

32. Zheng J, Morstead T, Sin N, Klaiber P, Umberson D, Kamble S, et al. Psychological distress in North America during COVID-19: the role of pandemic-related stressors. *Soc Sci Med.* (2021) 270:113687. doi: 10.1016/j.socscimed.2021.113687

33. Dawel A, Shou Y, Smithson M, Cherbuin N, Banfield M, Calear AL, et al. The effect of COVID-19 on mental health and wellbeing in a representative sample of Australian adults. *Front Psychol.* (2020) 11:579985. doi: 10.3389/fpsyt.2020.579985

34. Shanahan L, Steinhoff A, Bechtiger L, Murray AL, Nivette A, Hepp U, et al. Emotional distress in young adults during the COVID-19 pandemic: evidence of risk and resilience from a longitudinal cohort study. *Psychol Med.* (2022) 52:824–33. doi: 10.1017/S003329172000241X

35. Lee S. Subjective well-being and mental health during the pandemic outbreak: exploring the role of institutional trust. *Res Aging*. (2022) 44:10–21. doi: 10.1177/0164027520975145

36. Paolini D, Maricchiolo F, Pacilli MG, Pagliaro S. COVID-19 lockdown in Italy: the role of social identification and social and political trust on well-being and distress. *Curr Psychol.* (2022) 41:5652–9. doi: 10.1007/s12144-020-01141-0

37. Šrol J, Ballová Mikušková E, Čavojová V. When we are worried, what are we thinking? Anxiety, lack of control, and conspiracy beliefs amidst the COVID-19 pandemic. *Appl Cogn Psychol.* (2021) 35:720–9. doi: 10.1002/acp.3798

38. Fullana MA, Hidalgo-Mazzei D, Vieta E, Radua J. Coping behaviors associated with decreased anxiety and depressive symptoms during the COVID-19 pandemic and lockdown. J Affect Disord. (2020) 275:80–1. doi: 10.1016/j.jad.2020.06.027

39. McKee-Ryan F, Song Z, Wanberg CR, Kinicki AJ. Psychological and physical wellbeing during unemployment: a meta-analytic study. *J Appl Psychol.* (2005) 90:53–76. doi: 10.1037/0021-9010.90.1.53

40. Shechter A, Diaz F, Moise N, Anstey DE, Ye S, Agarwal S, et al. Psychological distress, coping behaviors, and preferences for support among New York healthcare workers during the COVID-19 pandemic. *Gen Hosp Psychiatry*. (2020) 66:1–8. doi: 10.1016/j.genhosppsych.2020.06.007

41. Fernández RS, Crivelli L, Guimet NM, Allegri RF, Pedreira ME. Psychological distress associated with COVID-19 quarantine: latent profile analysis, outcome prediction and mediation analysis. *J Affect Disord*. (2020) 277:75–84. doi: 10.1016/j. jad.2020.07.133

42. Chew QH, Wei KC, Vasoo S, Chua HC, Sim K. Narrative synthesis of psychological and coping responses towards emerging infectious disease outbreaks in the general population: practical considerations for the COVID-19 pandemic. *Singap Med J.* (2020) 61:350–6. doi: 10.11622/smedj.2020046

43. Genç E, Arslan G. Optimism and dispositional hope to promote college students' subjective well-being in the context of the COVID-19 pandemic. *J Posit Sch Psychol.* (2021) 5:87–96. doi: 10.47602/jpsp.v5i2.255

44. Ahrens KF, Neumann RJ, Kollmann B, Brokelmann J, von Werthern NM, Malyshau A, et al. Impact of COVID-19 lockdown on mental health in Germany: longitudinal observation of different mental health trajectories and protective factors. *Transl Psychiatry*. (2021) 11:392–10. doi: 10.1038/s41398-021-01508-2

45. Fancourt D, Steptoe A, Bu F. Trajectories of anxiety and depressive symptoms during enforced isolation due to COVID-19 in England: a longitudinal observational study. *Lancet Psychiatry.* (2021) 8:141–9. doi: 10.1016/S2215-0366(20)30482-X

46. Mangot-Sala L, Smidt N, Liefbroer AC. Changes in anxiety and depression symptoms during the Covid-19 lockdown in the Netherlands. The moderating role of pre-existing mental health, employment situation and alcohol consumption. *Soc Psychiatry Psychiatr Epidemiol.* (2023) in press:1–11. doi: 10.1007/s00127-023-02480-6

47. O'Connor RC, Wetherall K, Cleare S, McClelland H, Melson AJ, Niedzwiedz CL, et al. Mental health and well-being during the COVID-19 pandemic: longitudinal analyses of adults in the UK COVID-19 Mental Health & Wellbeing study. *Br J Psychiatry.* (2021) 218:326–33. doi: 10.1192/bjp.2020.212

48. Pellerin N, Raufaste E. Psychological resources protect well-being during the COVID-19 pandemic: a longitudinal study during the French lockdown. *Front Psychol.* (2020) 11:590276. doi: 10.3389/fpsyg.2020.590276

49. Stolz E, Mayerl H, Freidl W. The impact of COVID-19 restriction measures on loneliness among older adults in Austria. *Eur J Pub Health*. (2021) 31:44–9. doi: 10.1093/eurpub/ckaa238

50. Vloo A, Alessie RJM, Mierau JO, Boezen MH, Mierau JO, Franke L, et al. Gender differences in the mental health impact of the COVID-19 lockdown: longitudinal evidence from the Netherlands. *SSM - Popul Health.* (2021) 15:100878. doi: 10.1016/j. ssmph.2021.100878

51. Diener E, Chan MY. Happy people live longer: subjective well-being contributes to health and longevity. *Appl Psychol Health Well-Being*. (2011) 3:1–43. doi: 10.1111/j.1758-0854.2010.01045.x

52. Yaribeygi H, Panahi Y, Sahraei H, Johnston TP, Sahebkar A. The impact of stress on body function: a review. *EXCLI J*. (2017) 16:1057. doi: 10.17179/excli2017-480

53. World Health Organization (2020). Regional Office for Europe. Pandemic fatigue: reinvigorating the public to prevent COVID-19: policy framework for supporting pandemic prevention and management: revised version November 2020. World Health Organization. Regional Office for Europe 27 p. Available at: https://apps.who.int/iris/ handle/10665/337574 [Accessed September 23, 2021]

54. Eysenbach G. Improving the quality of web surveys: the checklist for reporting results of internet E-surveys (CHERRIES). *J Med Internet Res.* (2004) 6:e34. doi: 10.2196/jmir.6.3.e34

55. Trousselard M, Steiler D, Dutheil F, Claverie D, Canini F, Fenouillet F, et al. Validation of the Warwick-Edinburgh mental well-being scale (WEMWBS) in French psychiatric and general populations. *Psychiatry Res.* (2016) 245:282–90. doi: 10.1016/j. psychres.2016.08.050

56. Maheswaran H, Weich S, Powell J, Stewart-Brown S. Evaluating the responsiveness of the Warwick Edinburgh mental well-being scale (WEMWBS): group and individual level analysis. *Health Qual Life Outcomes*. (2012) 10:156. doi: 10.1186/1477-7525-10-156

57. Jacob L, Tully MA, Barnett Y, Lopez-Sanchez GF, Butler L, Schuch F, et al. The relationship between physical activity and mental health in a sample of the UK public: a cross-sectional study during the implementation of COVID-19 social distancing measures. *Ment Health Phys Act.* (2020) 19:100345. doi: 10.1016/j.mhpa.2020.100345

58. Winter T, Riordan BC, Pakpour AH, Griffiths MD, Mason A, Poulgrain JW, et al. Evaluation of the English version of the fear of COVID-19 scale and its relationship with behavior change and political beliefs. *Int J Ment Heal Addict*. (2023) 21:372–82. doi: 10.1007/s11469-020-00342-9

59. Friedman J, Hastie T, Tibshirani R. Regularization paths for generalized linear models via coordinate descent. J Stat Softw. (2010) 33:1–22. doi: 10.18637/jss.v033.i01

60. Friedman J, Hastie T, Tibshirani R, Narasimhan B, Tay K, Simon N, et al. (2023). glmnet: Lasso and Elastic-Net Regularized Generalized Linear Models. Available at: https://CRAN.R-project.org/package=glmnet [Accessed April 16, 2023].

61. Kuhn M, Wing J, Weston S, Williams A, Keefer C, Engelhardt A, et al. (2023). caret: Classification and Regression Training. Available at: https://CRAN.R-project.org/package=caret [Accessed April 16, 2023].

62. Leigh-Hunt N, Bagguley D, Bash K, Turner V, Turnbull S, Valtorta N, et al. An overview of systematic reviews on the public health consequences of social isolation and loneliness. *Public Health*. (2017) 152:157–71. doi: 10.1016/j.puhe.2017.07.035

63. Cacioppo JT, Hawkley LC, Thisted RA. Perceived social isolation makes me sad: 5-year cross-lagged analyses of loneliness and depressive symptomatology in the Chicago health, aging, and social relations study. *Psychol Aging*. (2010) 25:453–63. doi: 10.1037/a0017216

64. Holt-Lunstad J, Smith TB, Baker M, Harris T, Stephenson D. Loneliness and social isolation as risk factors for mortality: a meta-analytic review. *Perspect Psychol Sci J Assoc Psychol Sci.* (2015) 10:227–37. doi: 10.1177/1745691614568352

65. Hwang T-J, Rabheru K, Peisah C, Reichman W, Ikeda M. Loneliness and social isolation during the COVID-19 pandemic. *Int Psychogeriatr.* (2020) 32:1217–20. doi: 10.1017/S1041610220000988

66. Luchetti M, Lee JH, Aschwanden D, Sesker A, Strickhouser JE, Terracciano A, et al. The trajectory of loneliness in response to COVID-19. *Am Psychol.* (2020) 75:897–908. doi: 10.1037/amp0000690

67. Niedzwiedz CL, Green MJ, Benzeval M, Campbell D, Craig P, Demou E, et al. Mental health and health behaviours before and during the initial phase of the COVID-19 lockdown: longitudinal analyses of the UK household longitudinal study. J Epidemiol Community Health. (2021) 75:jech-2020-215060–231. doi: 10.1136/ jech-2020-215060

68. Anglim J, Horwood S. Effect of the COVID-19 pandemic and big five personality on subjective and psychological well-being. *Soc Psychol Personal Sci.* (2021) 12:1527–37. doi: 10.1177/1948550620983047

69. Choukas-Bradley S, Prinstein MJ. Peer relationships and the development of psychopathology In: M Lewis and KD Rudolph, editors. *Handbook of developmental psychopathology*. Boston, MA: Springer US (2014). 185–204.

70. Rubin KH, Bukowski WM, Bowker JC. Children in peer groups In: Handbook of child psychology and developmental science: online: John Wiley & Sons, Ltd (2015). 1–48.

71. Steinberg L, Morris AS. Adolescent Development. Annu Rev Psychol. (2001) 52:83–110. doi: 10.1146/annurev.psych.52.1.83

72. WHO (2004). The Importance of Caregiver-Child Interactions for the Survival and Healthy Development of Young Children: A Review. World Health Organ. Available at: https://scholar.google.com/scholar_lookup?hl=en&publication_year=2004&pages=%00 0empty%00&author=WHO&isbn=%00null%00&atitle=The+importance+of+caregiver-child+interactions+for+the+survival+and+healthy+development+of+young+childre n%3A+a+review [Accessed May 3, 2023].

73. Fegert JM, Vitiello B, Plener PL, Clemens V. Challenges and burden of the coronavirus 2019 (COVID-19) pandemic for child and adolescent mental health: a narrative review to highlight clinical and research needs in the acute phase and the long return to normality. *Child Adolesc Psychiatry Ment Health*. (2020) 14:20. doi: 10.1186/ s13034-020-00329-3

74. Barber SJ, Kim H. COVID-19 worries and behavior changes in older and younger men and women. *J Gerontol Ser B*. (2021) 76:e17-23. doi: 10.1093/geronb/gbaa068

75. Kohút M, Šrol J, Čavojová V. How are you holding up? Personality, cognitive and social predictors of a perceived shift in subjective well-being during COVID-19 pandemic. *Personal Individ Differ*. (2022) 186:111349. doi: 10.1016/j.paid.2021.111349

76. Biddlestone M, Green R, Douglas KM. Cultural orientation, power, belief in conspiracy theories, and intentions to reduce the spread of COVID-19. *Br J Soc Psychol.* (2020) 59:663–73. doi: 10.1111/bjso.12397

77. Wijngaards I, SCM SDZ, Burger MJ. Extraversion moderates the relationship between the stringency of COVID-19 protective measures and depressive symptoms. *Front Psychol.* (2020) 11:568907. doi: 10.3389/fpsyg.2020.568907

78. Miao J, Zeng D, Shi Z. Can neighborhoods protect residents from mental distress during the COVID-19 pandemic? Evidence from Wuhan. *Chin Sociol Rev.* (2021) 53:1–26. doi: 10.1080/21620555.2020.1820860

79. Lau AL, Chi I, Cummins RA, Lee TM, Chou K-L, Chung LW. The SARS (severe acute respiratory syndrome) pandemic in Hong Kong: effects on the subjective wellbeing of elderly and younger people. *Aging Ment Health.* (2008) 12:746–60. doi: 10.1080/13607860802380607

80. Ryan RM, Huta V, Deci EL. Living well: a self-determination theory perspective on eudaimonia. J Happiness Stud. (2008) 9:139–70. doi: 10.1007/s10902-006-9023-4

81. Dolinski D, Dolinska B, Zmaczynska-Witek B, Banach M, Kulesza W. Unrealistic optimism in the time of coronavirus pandemic: may it help to kill, if so—whom: disease or the person? *J Clin Med.* (2020) 9:1464. doi: 10.3390/jcm9051464

82. Shukla S, Mishra SK, Rai H. Optimistic bias, risky behavior, and social norms among Indian college students during COVID-19. *Personal Individ Differ*. (2021) 183:111076. doi: 10.1016/j.paid.2021.111076

83. PMNCH WHO (2023). Call for Expression of Interest for programme sessions as part of the Global Forum for Adolescents (GFA) in October 2023. Available at: https://pmnch.who.int/news-and-events/articles/item/call-for-expression-of-interest-for-programme-sessions-as-part-of-the-global-forum-for-adolescents-(gfa)-in-october-2023 (Accessed May 13, 2023).

84. Sampogna G, Giallonardo V, Del Vecchio V, Luciano M, Albert U, Carmassi C, et al. Loneliness in young adults during the first wave of COVID-19 lockdown: results from the multicentric COMET study. *Front Psychol.* (2021) 12:788139. doi: 10.3389/fpsyt.2021.788139

85. Petherick A, Goldszmidt R, Andrade EB, Furst R, Hale T, Pott A, et al. A worldwide assessment of changes in adherence to COVID-19 protective behaviours and hypothesized pandemic fatigue. *Nat Hum Behav.* (2021) 5:1145–60. doi: 10.1038/ s41562-021-01181-x

86. Taylor S, Rachor GS, Asmundson GJG. Who develops pandemic fatigue? Insights from latent class analysis. *PLoS One*. (2022) 17:e0276791. doi: 10.1371/journal.pone.0276791

87. Phillips CA, Caldas A, Cleetus R, Dahl KA, Declet-Barreto J, Licker R, et al. Compound climate risks in the COVID-19 pandemic. *Nat Clim Chang.* (2020) 10:586–8. doi: 10.1038/s41558-020-0804-2