

Karlsruhe Institute of Technology

Institute of Vehicle System Technology **Division Lightweight Engineering** Digitalisation in Lightweight Design

Development of a test method for characterization of the orientation dependent material properties of FFF structures

Frölich, F.^a | Bechtloff, L.^{a,b} | Scheuring, B.M.^b | Heuer, A.L.^b | Kärger, L.^a | Liebig, W.V.^b

^a Karlsruhe Institute of Technology (KIT), Institute for Vehicle Systems Technology, Rintheimer Querallee 2, Karlsruhe, 76131, Germany ^b Karlsruhe Institute of Technology (KIT), Institute for Applied Materials, Engelbert-Arnold-Straße 4, Karlsruhe, 76131, Germany

Motivation

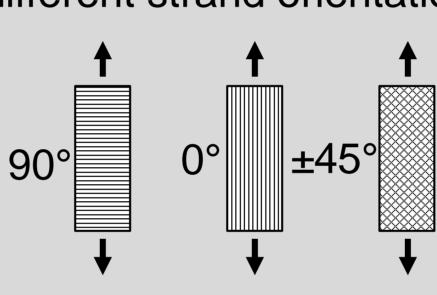
- There are several approaches for the preparation of specimens for the mechanical characterization of additively manufactured structures. [1-3]
- Due to inconsistent specimen preparation, the measured properties are difficult to compare.
- Studies are required to prepare the specimen that is representative of the structure to be tested.

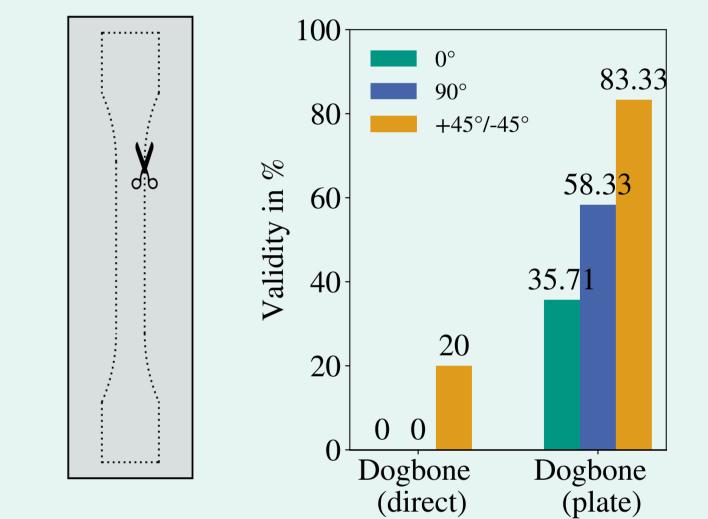
Formulated requirements for a representative test specimen

- The process-induced material orientation must be represented according to the structure under investigation.
- Process speed and the associated time interval between two deposited strands should be constant.
- To ensure a representative specimen, the scattering of experimental results should be minimized.
- Influences by possible preparation procedures should be minimized as far as possible.

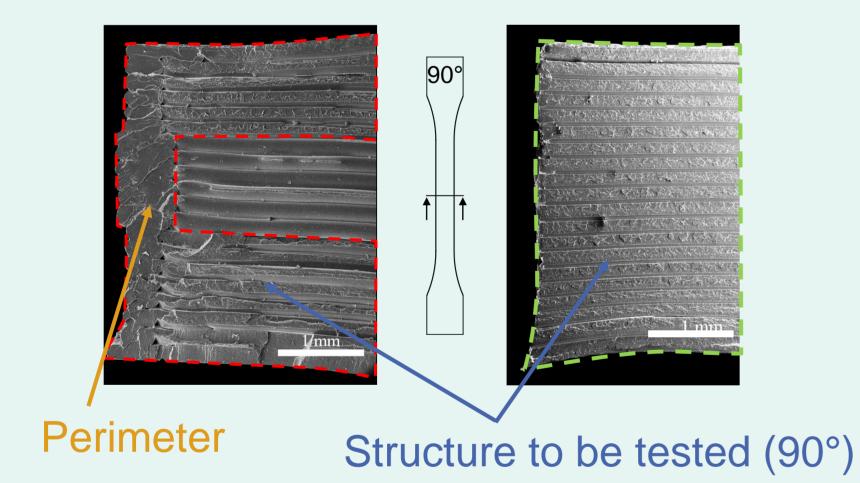
Material and Method

- Material: BASF Ultrafuse PLA filament.
- Specimen 1B according to DIN EN ISO 527-2 with 100% infill and different strand orientation.
- Printer: Ultimaker 2+.
- Cutting method: waterjet cutting.
- Tensile test with integrated GOM system for DIC measurements.





Directly printed vs. cut

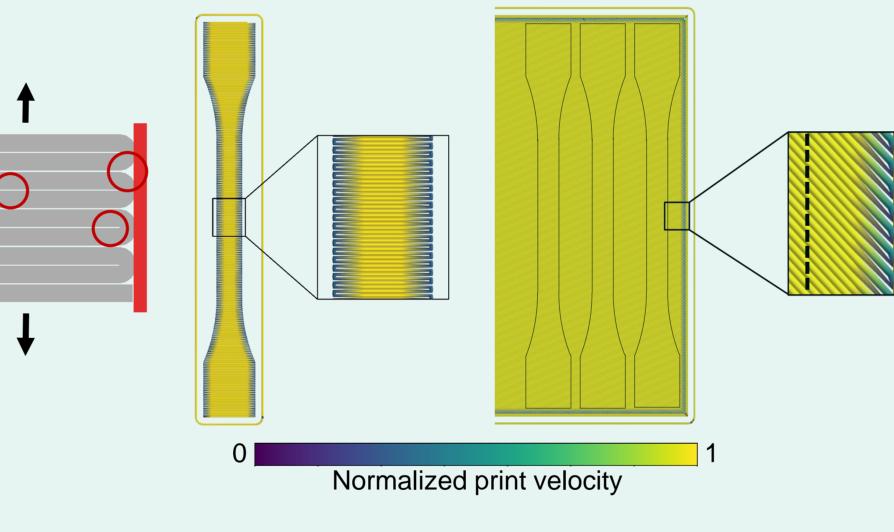


The perimeter leads to non-uniform loading.

Cut specimens allow the investigation of the


effects when loading specific infill structures.

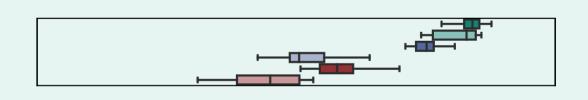
Cut specimens allow the study of local

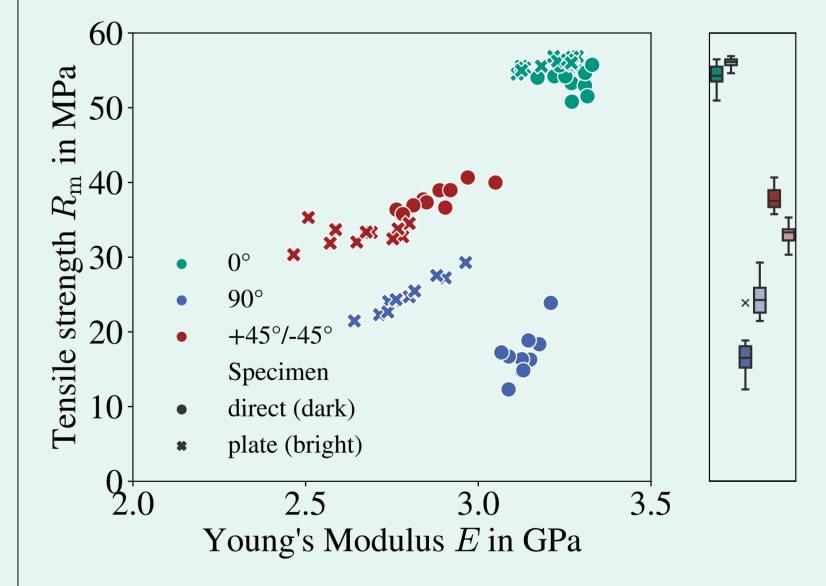


Directly printed specimens:

- Notch effect at the edge of the specimens.
- No constant printing speed.
- Varying degree of interfacial strength.
- Unidirectional section in cross section.

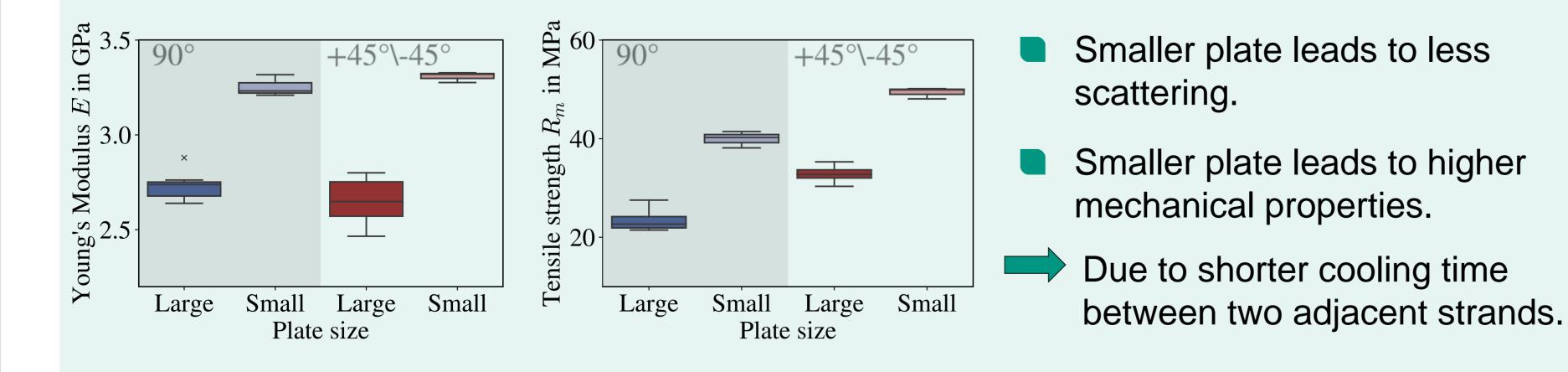






Large plate vs. Small plate Only valid tests were evaluated

Conclusion



Cut specimens allow experimental investigation of the structure under test within a component.

- Smaller plates result in a smaller scatter of the measured parameters.
- With this method, reproducible results can be obtained while maintaining process and preparation parameters.

Felix Frölich, M.Sc. felix.froelich@kit.edu www.fast.kit.edu/english/lbt

structure under test.

- [1] Gonabadi H, Yadav A, Bull SJ. The effect of processing parameters on the mechanical characteristics of PLA produced by a 3D FFF printer. International Journal of Advanced Manufacturing Technology 2020;111:695–709. Ramirez MA, Barocio E, Tsai JT, Pipes RB. Temperature-Dependent Mechanical Properties of Additive [2]
- Manufactured Carbon Fiber Reinforced Polyethersulfone. Applied Composite Materials 2022;29:2293–319. [3] Zhang Y, Choi JP, Moon SK. Effect of geometry on the mechanical response of additively manufactured polymer. Polymer Testing 2021;100.





KIT – The Research University in the Helmholtz Association