FUNGAL MICROBIOLOGY



Functional, not Taxonomic, Composition of Soil Fungi Reestablishes to Pre-mining Initial State After 52 Years of Recultivation

Julien Roy^{1,2} · Rüdiger Reichel³ · Nicolas Brüggemann³ · Matthias C. Rillig^{1,2}

Received: 16 March 2022 / Accepted: 9 June 2022 / Published online: 12 July 2022 @ The Author(s) 2022

Abstract

Open-cast mining leads to the loss of naturally developed soils and their ecosystem functions and services. Soil restoration after mining aims to restore the agricultural productivity in which the functions of the fungal community play a crucial role. Whether fungi reach a comparable functional state as in the soil before mining within half a century of recultivation is still unanswered. Here, we characterised the soil fungal community using ITS amplicon Illumina sequencing across a 52-year chronosequence of agricultural recultivation after open-cast mining in northern Europe. Both taxonomic and functional community composition showed profound shifts over time, which could be attributed to the changes in nutrient status, especially phosphorus availability. However, taxonomic composition did not reach the pre-mining state, whereas functional composition did. Importantly, we identified a positive development of arbuscular mycorrhizal root fungal symbionts after the initial three years of alfalfa cultivation, followed by a decline after conversion to conventional farming, with arbuscular mycorrhizal fungi being replaced by soil saprobes. We conclude that appropriate agricultural management can steer the fungal community to its functional pre-mining state despite stochasticity in the reestablishment of soil fungal communities. Nonetheless, conventional agricultural management results in the loss of plant symbionts, favouring non-symbiotic fungi.

Keywords Fungal functional guilds \cdot Nutrient stoichiometry \cdot Soil biodiversity loss \cdot Soil reclamation \cdot Succession \cdot Temporal dynamic

Introduction

Open-cast mining leads to the loss of soil and the important ecosystem functions and services soil provides [1], especially for agriculture. Reclamation strategies are key to reestablishing healthy soils [2]. While reclamation strategies are employed after these disturbances, it

One sentence summary: A field study across a 52-year agriculture recultivation chronosequence reveals that functional, not taxonomic, composition of soil fungi reaches pre-mining state and that non-symbiotic fungi are favoured against plant symbionts after decades of conventional agricultural management.

Julien Roy julien.roy@fu-berlin.de

- ¹ Institut Für Biologie, Ökologie Der Pflanzen, Freie Universität Berlin, 14195 Berlin, Germany
- ² Brandenburg Institute of Advanced Biodiversity Research, 14195 Berlin, Germany
- ³ Institute of Bio- and Geosciences, Forschungszentrum Jülich GmbH, Agrosphere (IBG-3), 52425 Jülich, Germany

is poorly studied whether fungal communities respond to soil management and reach pre-mining initial state. Soil fungi are a major component of the soil community supporting soil functions and plant productivity, which is key to maintain productive agriculture and food security [3–5]. For instance, fungi with saprotrophic ability participate in the decomposition of soil organic matter and thus control the recycling, release or retention of nutrients essential to plant nutrition. Fungi with mycorrhizal ability take up nutrients in soil and directly transfer these nutrients to plants through root associations. Fungi can also cause disease (pathotrophy) and directly decrease plant productivity. Finally, some fungi can also colonise roots without a mycorrhizal structure or disease symptoms and can perform symbiotic, parasitic and saprotrophic activity.

Improving the knowledge on the temporal trajectory of the soil fungal community following disturbance can deliver important insights into how soil functions driven by these organisms shift over time and how they can be steered to a desired state with local-scale management, such as plant recultivation and nutrient addition. How the soil fungal community changes over time at scales from decades to centuries to millennia can be addressed by studying chronosequences [6]. Chronosequences are landscapelevel sequences of soils for which a process has started at different points in time. Ideally, those different soils are spatially close to ensure a common species pool, on the same bedrock and in the same climate. Chronosequences provide important insights into how soil fungal diversity is linked to soil nutrient status, nutrient availability and soil development or degradation over time, which in turn offers opportunities to manipulate successional processes for restoration purposes [7].

During conventional agricultural land use, important changes in soil properties, such as nutrient availability, nutrient retention or soil aggregation, occur [8]. Fertilisation is a widespread practice to overcome limitation of plant productivity by nutrient availability. Nitrogen (N) and phosphorus (P) fertilisation affects fungal functional guilds differently [9]. For instance, the abundance, diversity and composition of arbuscular mycorrhizal (AM) fungi, a key group of root fungal symbionts involved in plant nutrition and resistance to abiotic and biotic stresses [10], depend on soil P or N limitation and their stoichiometric ratio [11–14] resulting in a mutualistic or parasitic outcome of the symbiosis [15]. Moreover, conventional tillage and pesticide application are conducted to reduce weed and the occurrence of fungal pathogens. These practices impose strong ecological and evolutionary selection on arbuscular mycorrhizal (AM) fungi [16] and fungal pathogens in agroecosystems (e.g. the selection for resistance, [17] with serious threats to crop yield and human health [5]. While tillage, fertilisers and pesticides have been repeatedly shown to strongly harm the AM fungal community [18–21], how multiple fungal functional guilds respond to such treatments and potentially replace each other is poorly known.

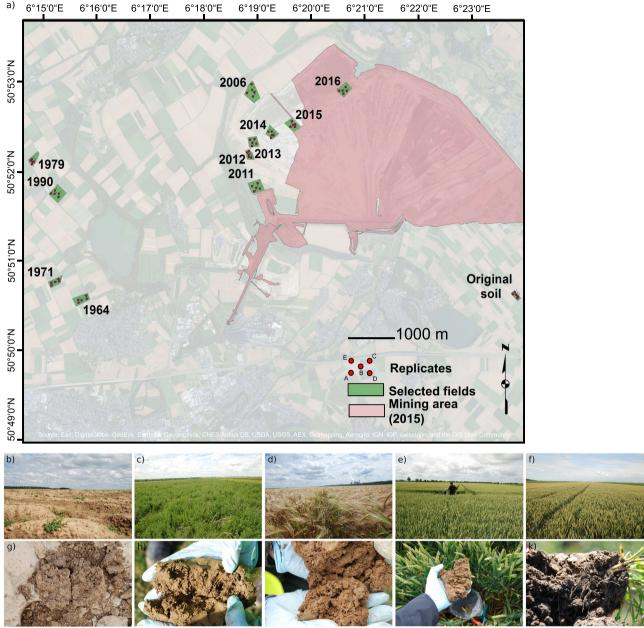
The comparison of the end-point of a chronosequence with the pre-disturbance state allows to test whether soil management can steer the ecosystem to a desirable state, or whether it is possible reach the pre-disturbance state, and to evaluate the degree of stochasticity in the reassembly of communities. Some studies have shown divergent community reassembly following disturbance in comparison with the pre-disturbance state [6]. On the other hand, the functional composition of these communities followed predictive reassembly [6] consistent with niche theory [22]. More studies in various ecological contexts need to be conducted to address predictability of the reassembly of communities and for soil fungal communities in particular.

Here, we analysed the taxonomic and functional guild composition of the soil fungal community using ITS amplicon Illumina sequencing across 52 years of agricultural recultivation after open-cast lignite mining in central Europe. We specifically addressed (1) how the soil fungal community changes over time in relation to soil nutrient status, nutrient availability and soil development or degradation over time and (2) the more general potential of soil management to steer the ecosystem to a desirable state and to reach the pre-disturbance state. Building on previous results at the same sites, we raised two hypotheses. First, we predicted that the taxonomic composition of the soil fungal community fails to reach the pre-mining state, as evidenced for soil bacteria [23], but that the fungal functional guild composition will, as predicted by niche theory [22]. Second, we hypothesised the replacement of AM fungi by soil saprotrophs [9, 12].

Methods

Chronosequence Description

The study sites correspond to agricultural fields located within an area of 25 km² ($6^{\circ}15'0'$) E to $6^{\circ}21'0'$ E and 50°50'5' N to 50°53'0' N) (Fig. 1a) of an open-cast lignite mine between Cologne, Aachen, Mönchengladbach and Düsseldorf [12, 23, 24]. Mean annual temperature and rainfall are 9.8 °C and 829 mm, respectively. The mean elevation above sea level is 124 ± 22 m. Soil is a loess loam. Lignite is extracted after removing the former field soil and subjacent bedrock layers by RWE Power AG (Essen, Germany) up to 200 m deep. During extraction, field soil and loess parent material are mixed and deposited at the backside of the mine. This substrate is used as the basis for agricultural recultivation (Fig. 1b, g). Recultivation starts after three months of settling of the dumped substrate and levelling by bulldozers. During the first three years, fields are permanently covered by alfalfa (Fig. 1c, h; freshly deposited substrate and alfalfa fields are hereafter referred to as "phase 1"). These fields never receive biocide treatments during this period but an initial fertilisation (30 kg per hectare of N, 30 kg per hectare of P₂O₅ and 30 kg per hectare of K_2O). At the end of phase 1, green waste compost is applied at a rate of 40 tons per hectare. Then, alfalfa permanent culture is converted to conventional agriculture. Conventional agricultural management is resumed with wheat or barley cropping for two years (hereafter referred to as "phase 2", winter barley at sampling time, Fig. 1d, i). In addition to 20 kg N from the previous alfalfa culture, an average amount of 41 kg N, 143 kg



6°15'0"E 6°16'0"E 6°17'0"E 6°18'0"E 6°19'0"E 6°20'0"E 6°21'0"E 6°22'0"E 6°23'0"E

Fig. 1 Spatial distribution of the selected fields across the recultivation chronosequence and images of the fields and of their respective soils across the different phases of the recultivation process. (a) Map of the selected fields across the chronosequence. The year since when the substrate has been deposited and the recultivation process started

is indicated. The red dots indicate the sampling points in each field. Fields cultivated since 2016 (b, g; beginning of phase 1), 2013 (c, h; end of phase 1), 2011 (d, i; phase 2), 1964 (e, j; end of phase 3) and original soil before mining (f, k)

P₂O₅ and 273 kg K₂O get available for plant production over four years from the applied compost. In addition, there is an average mineral fertilisation of 167 kg N, 150 kg P₂O₅ and 120 kg K₂O per hectare in order to raise the soil nutrients to the level of the soil before mining. Finally, fields are returned to farmers and conventionally managed following area typical agricultural practices and plant protection guidelines in accordance with the German Fertilizer Ordinance (hereafter referred to as "phase 3", Fig. 1e, j). The selected fields were ploughed to a soil depth of 30 cm and planted with winter wheat in the year of sampling. The previous crop rotation was dominated by winter barley, sugar beet or winter rapeseed. In the winter wheat seasons, the fields received on

average a mineral fertilisation of 198 kg N, 80 kg P_2O_5 and 60 kg K_2O per hectare. This three-phase recultivation process in the lignite mining area has not changed fundamentally over the last few decades, providing a chronosequence of fields recultivated for less than one year to 52 years, allowing to study the temporal dynamic of the soil fungal community under the conditions of this lignite mine. Other agricultural fields that have not been subject to extraction (hereafter referred to as "premining phase", Fig. 1f, k) reflect the original soil and fungal community state before mining to be compared to fields subject to the recultivation process.

Sample Collection

We surveyed 12 fields, one per year since recultivation, with increasing time since recultivation spanning the three recultivation phases and the pre-mining phase (Fig. 1). The sampling was performed in two different seasons, in winter (March 2016) and summer (June 2016). Sampling occurred within two days. Phase 1 fields correspond to fields restored in 2016, 2015, 2014 and 2013 (freshly deposited substrate in 2016 was available only in the summer season) at time of sampling. Phase 2 fields correspond to fields restored in 2012 and 2011 at time of sampling. Phase 3 fields correspond to fields restored in 2006, 1990, 1979, 1971 and 1964 at time of sampling. Pre-mining phase corresponds to one field that had not been subject to extraction. The average field size was ~6 ha. We sampled five soil replicates per field, keeping a minimum distance of 25 m from the borders: four samples from each field corner and one from its centre, with an average distance of 107 ± 26 m in between [12]. Each replicate contained five pooled soil cores of 10 cm depth and 6 cm diameter, which originated from a square of $5 \text{ m} \times 5 \text{ m}$ around the sampling GPS point. The resulting 115 soil samples were sieved to 2 mm and stored at -80 °C until DNA extraction. Nine soil physicochemical variables and potential emissions of two greenhouse gases were measured for each sample (details in [12]).

ITS2 Illumina Sequencing

Soil fungal community profiling follows established protocols [25]. Briefly, soil DNA was extracted from 0.25 g using the PowerSoil DNA isolation kit (MoBio Laboratories Inc., Carlsbad, CA, USA), following the manufacturer's instructions. The fungal ITS2 genomic region was amplified by PCR using the fITS7 (5'-GTGARTCATCGAATCTTT G-3') and the ITS4 primers (5'-TCCTCCGCTTATTGATAT GC-3') [26]. The purified equimolar-pooled amplicon library was sequenced using 300-bp paired-end Illumina MiSeq 2000 sequencing (Illumina Inc., San Diego, CA, USA) at the Berlin Centre for Genomics in Biodiversity Research (BeGenDiv, Berlin, Germany).

Bioinformatics Analyses

Denoised, chimaera-free, non-singleton amplicon exact sequence variants (ESVs) were obtained using the dada2 R package [27]. Taxonomic annotation of ESVs was performed using IDTAXA [28] in DECIPHER [29] against UNITE [30], keeping only fungal ESVs. Functional guilds of ESVs were retrieved using the FUNGuild database [31]. Raw reads are available at ENA under study project PRJEB51095. Fungal ESV sequences are available at ENA under accession numbers OV986018-OV989728. The dataset, including the ESV contingency table, the sample metadata and the taxonomic and functional annotation of ESVs, is available at figshare (https://doi.org/10.6084/m9.figshare.20160578).

Prior to statistical analysis of the fungal community composition, sequencing depth among samples was rarefied to 33,000 reads per sample. Four samples were removed due to too low sequencing depth, keeping a final total of 111 samples. To analyse the functional community composition, the guild annotation matrix was transformed to a 'trait' matrix in which, for each ESV, the membership of an ESV to a particular guild was coded present (1) or absent (0). Based on this trait matrix, we calculated the proportion of ESVs in each community that belong to a particular functional guild, that is, the community functional potential. The proportion of ESVs for each functional guild was weighted by the relative abundance of those ESVs in the community. Note that because a taxon can be attributed to more than one functional guild, the sum of the proportion of ESVs of each functional guild within a community does not sum up to 1.

Statistical Analyses

All statistical analyses were conducted in R [32]. The variation in soil physicochemical variables was analysed using principal component analysis using dudi.pca() in ade4 [33]. Community composition analyses were performed using vegan [34]. To analyse the variation in ESV and guild community composition, dissimilarities in ESV community composition and community functional potential were calculated using Bray-Curtis dissimilarity using vegdist(). Dissimilarities were visualised using NMDS ordination with metaMDS() and soil physicochemical variables were fitted to the scores of the communities in the NMDS space using envfit(). The proportion of variance in community dissimilarities attributed to recultivation phase, year of recultivation, season, was analysed using permutational multivariate ANOVA [35] using adonis2(). In addition, the relative importance (marginal R^2) of each soil physicochemical variable was calculated using permutational multivariate ANOVA. Finally, we performed an indicator species analysis to statistically support the selection of different ESVs across years, using multipatt() in indicspecies [36]. P-values were adjusted for multiple testing using the false discovery rate [37].

Results

We first performed a principal component analysis to visualise the changes in soil physicochemical parameters across recultivation phases and years within phases. In both winter and summer, soil physicochemical characteristics strongly differed between each phase of the recultivation (Fig. 2). Soil pH was more alkaline at the beginning of the recultivation (phase 1) while all other parameters were low. Ammonium (NH_4^+) and sulphate (SO_4^{2-}) soil content was higher after conversion to the barley cropping (phase 2). Soil water content (likely due to an increased water-holding capacity as result of organic matter enrichment), potassium (K) and total soil phosphorus (P) content were higher at the end of the chronosequence, after decades of conventional agriculture by local farmers (phase 3), and even more in the pre-mining field. The main differences between winter and summer was the NO₃⁻ soil content, higher in winter in phase 2, but higher in summer in phase 3 and pre-mining fields, probably reflecting the difference in the period of fertilisation between the fields managed by RWE company (phase 2) and the fields managed by local farmers (phase 3 and pre-mining fields). Soil greenhouse gas emission potential did not differ between seasons: N₂O and CO₂ potential emissions were higher in phase 3, and even more in the pre-mining field, compared to phases 1 and 2.

We recovered a total 2753 fungal ESVs. The NMDS ordination of Bray-Curtis community dissimilarities and variance partitioning analyses revealed that the ESV community composition successively and markedly shifted across phases, and across years of recultivation within phases (Fig. 3a, Table 1), indicating that management practices can steer the fungal community. This community turnover involved the replacement over time of the most abundant ESVs selected during each phase (Fig. 4). A few ESVs were abundant all across the chronosequence and in the pre-mining fields, but most of the ESVs were significantly more abundant in a phase than in others (Fig. 4c). The ESV community composition within fields converted to conventional agriculture (phase 3) converged towards the composition of the pre-mining community (Fig. 3a). However, according to our prediction of a stochastic reassembly of fungal taxa after mining, the ESV community composition of phase 3 fields, even of the older fields cultivated for 42 years, still differed from the pre-mining community (Fig. 3a, Table 1).

One thousand eighty three ESVs (68% of the ESVs, 64% of the reads) were assigned to a fungal functional guild. Restricting the NMDS analysis to ESVs with annotation to the Funguild database revealed similar patterns as observed based on all ESVs (Fig. S1), indicating reliable interpretation of the guild community composition. The NMDS ordination of Bray–Curtis community dissimilarities and variance partitioning analyses revealed that the functional guild composition, similarly to the ESV composition, successively and markedly shifted across the phases of the recultivation and across years within phases (Fig. 3b, Table 1). However, in contrast to the ESV community composition and according to our prediction

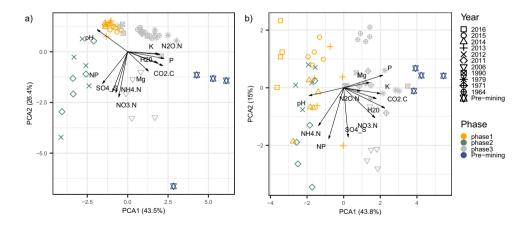


Fig. 2 Agricultural fields from different phases of the recultivation chronosequence have major differences in soil physicochemical properties. The figure depicts a biplot of a principal component analysis (PCA) of soil physicochemical variables, (a) in winter, (b) in summer. Symbols represent the year when recultivation started after mining

and soil deposition. Colours represent the main management phases of the recultivation process. Direction and length of the arrows represent the direction of increasing value and the contribution of the variable to the principal components, respectively. The percentage of explained variance for each axis is displayed

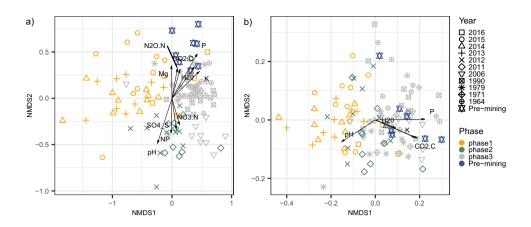


Fig. 3 The taxonomic and guild composition of the soil fungal community varies among agricultural fields of different phases of the recultivation chronosequence and correlates with soil physicochemical properties. The figure depicts an NMDS ordination of Bray-Curtis dissimilarities of (a) ESV and (b) functional guild community composition of soil fungi across the recultivation chronosequence. Symbols represent the year when recultivation started after mining

and soil deposition. Colours represent the main management phases of the recultivation process. The correlation with soil physicochemical variables is overlaid onto the ordination. Direction and length of the arrows indicate direction of increasing value of the variable and strength of the correlation with sample scores in the ordination, respectively. Significant correlations (p < 0.001) are displayed

Table 1PERMANOVA results of the effect of recultivation phase, year since recultivation, season and their interaction, and of the pairwise comparisons between phases of recultivation, on ESV and guild fungal community composition		Source of variance	Df	F.Model	R2	Pr(>F)
	ESV composition	Recultivation phase	3	10.8584	0.20029	0.001
		Year of recultivation	8	3.5125	0.17278	0.001
		Season	1	1.7488	0.01075	0.024
		Phase:Season	3	1.3655	0.02519	0.035
		Year:Season	7	1.1594	0.04990	0.111
	Pairwise	Phase 1-Phase 2		6.839369	0.1182476	0.001
		Phase 1-Phase 3		15.441706	0.1601144	0.001
		Phase 1-Pre-mining		6.331690	0.1396747	0.001
		Phase 2-Phase 3		7.810195	0.1030230	0.001
		Phase 2-Pre-mining		6.300644	0.1950625	0.001
		Phase 3-Pre-mining		5.702444	0.09241844	0.001
	Guild composition	Recultivation phase	3	17.5679	0.31681	0.001
		Year of recultivation	8	2.2153	0.10653	0.003
		Season	1	4.2558	0.02558	0.006
		Phase:Season	3	0.3789	0.00683	0.976
		Year:Season	7	0.6487	0.02729	0.913
	Pairwise	Phase 1-Phase 2		11.68684	0.1925761	0.0015
		Phase 1-Phase 3		38.35827	0.3268476	0.0015
		Phase 1-Pre-mining		16.15684	0.3039466	0.0015
		Phase 2-Phase 3		7.981042	0.1050399	0.0015
		Phase 2-Pre-mining		7.136813	0.2153742	0.0048
		Phase 3-Pre-mining		1.981383	0.03417275	0.084

Numbers in bold indicate p-values < 0.05

that the functional composition of the soil fungal community at the end of the chronosequence will be similar to the pre-mining state, there was no difference in guild composition between communities of the fields of phase 3 and of the pre-mining fields (Fig. 3b, Table 1).

A focused analysis of the functional potential of the fungal taxa revealed that AM fungi represented an increasing proportion of the fungal taxa over years after mining during phases 1 and 2 (Fig. 4a, b; Fig. 5). However, according to our second prediction, the proportion of AM fungal taxa gradually but

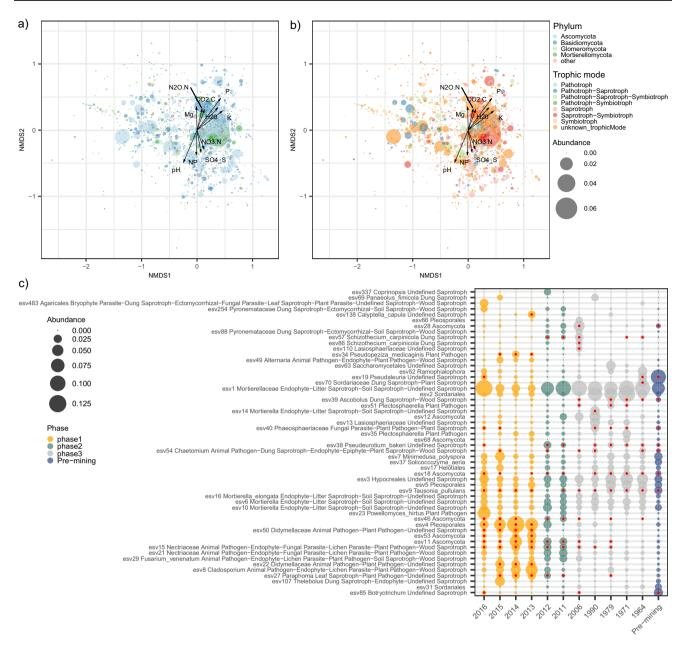


Fig. 4 Strong turnover of the most represented fungal taxa across the recultivation chronosequence. (a, b) ESV scores in the NMDS ordination of the ESV community composition (displayed in Fig. 3a), emphasising (a) phylum and (b) trophic mode of the ESVs. Point size represents ESV relative abundance in the entire dataset. The correlation (p < 0.001) with soil physicochemical variables is overlaid onto the ordination. Direction and length of the arrows indicate direction

strongly decreased after conversion to conventional agriculture (phase 3), to reach similar levels as in the pre-mining phase. Similarly, the proportion of fungal taxa with pathotrophic ability increased during the first phases of the recultivation but decreased after conversion to conventional agriculture, to reach similar levels as in the pre-mining phase (Fig. 4a, b; Fig. 5). In contrast, fungal taxa with saprotrophic ability and with

of increasing value of the variable and strength of the correlation with sample scores in the ordination, respectively. (c) Aggregated ESV relative abundance per year across the chronosequence, for the combination of the ten most represented ESVs per year. A red point indicates significant association (at p < 0.01) between an ESV and a year when recultivation had started. The taxonomic annotation at the lowest taxonomic rank and the guild annotation is displayed

endophytic ability increased in proportion, to reach a similar level as in the pre-mining state (Fig. 4a, b; Fig. 5).

The temporal change in the ESV and functional guild community composition between phases mirrored the change in soil properties, P, K and pH being the most important variables (Fig. 3, Table S1, Table S2), reflecting heavy NPK fertilisation in conventionally managed fields (phase 3 and

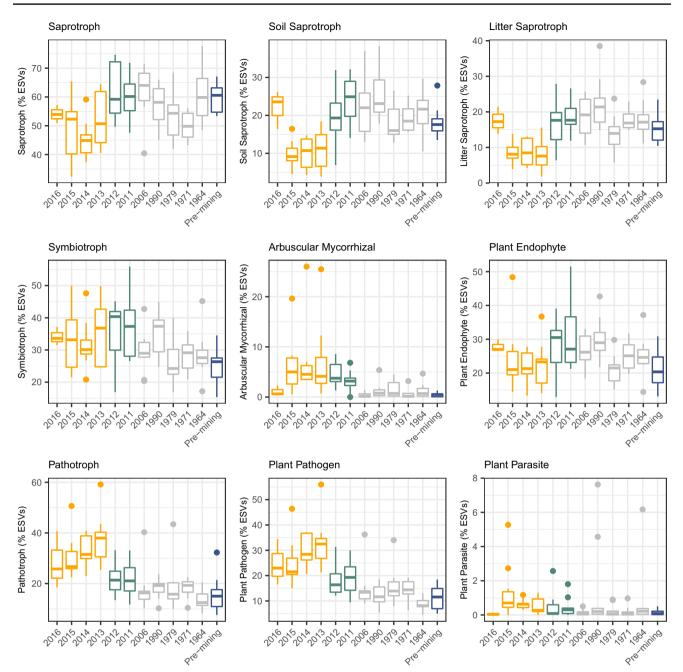


Fig. 5 The representativity of functional guilds varies across the recultivation chronosequence. The figure depicts the median and the 25%-75% quantiles of the proportion of ESVs per sample per year.

The colour of the boxes represent the phase of the recultivation chronosequence. Single dots denote outliers

pre-mining). The ESV and functional guild community compositions also correlated with CO_2 potential greenhouse gas emissions. However, only the ESV composition correlated with N₂O potential greenhouse gas emissions, consistent with its concomitant unique correlation with the NO₃⁻ soil content.

There was only weak evidence for a change in ESV and guild composition across the two seasons that did not compare to the profound change between phases or years across the chronosequence (Table 1).

Discussion

Soil chronosequences, in particular those in the context of agriculture, offer an interesting study case of how localscale management can steer or not the fungal community to its pre-mining state and how decades of conventional agriculture alter the soil fungal community. Here, by characterising the soil fungal community using ITS amplicon

221

sequencing across a 52-year chronosequence of agricultural recultivation after open-cast lignite mining of loess soil in Northern Europe, we show that functional, not taxonomic, composition reestablished the pre-mining state. We further reveal a shift in the soil fungal community as conventional agricultural practices proceed, resulting in the relative loss of plant symbionts, favouring fungi with a non-symbiotic lifestyle.

Dynamics of the Community over time and Functional Implications

The soil fungal community rapidly responded to soil management. During excavation, loess loam of former topsoil and loess parent material are mixed, resulting in a strong dilution of soil biological properties (e.g. bacterial abundance, [23]) and nutrients of the topsoil. This was well illustrated by multiple fungal guilds contributing a very low proportion of the taxa present after soil was freshly deposited. During the first three years, AM and other plant-interacting fungi rapidly contribute to a high proportion of the taxa present. This can be explained by alfalfa, an N-fixing leguminous and AM plant, supporting the growth of AM fungi in the nutrient-poor freshly deposited soil. In addition, other plant species established in the alfalfa fields over the first three years. This probably contributed to increasing the overall fungal diversity through host plant preference of soil fungi, or host effect on the soil fungal community, driven by diverse plant-host-specific modifications of the soil properties through root exudation and litter input [38], coevolution [39] and local adaptation [40]. Overall, the dynamic of the fungal community during the first three years of recultivation suggests a rapid recovery, or resilience, of the fungal community, especially AM fungi, as observed after severe drought events in natural grasslands in fertile Chernozem soil [41].

However, conversion of alfalfa fields after the initial phase of recultivation to conventional agriculture led to a decline of plant-interacting fungi over time, AM fungi in particular, but also of pathogens and other symbiotrophs in favour of soil and litter saprotrophs and of opportunistic plant root colonising fungi (endophytes). These results are consistent with previous results at these sites focusing on AM fungi [12], supporting the utility of universal ITS primers to study AM fungi in the context of the entire fungal community and a comparison across fungal guilds [41, 42]. The replacement of AM fungi by fungi weakly interacting with plants is likely the effect of fertilisation, as previously observed in natural grasslands [9], suggesting consistent effect of fertilisation across places and ecosystems. Other factors can explain the increasing proportion of saprotrophs, such as non-AM crops (e.g. sugar beet and rapeseed) during rotations. Overall, this suggests weakened plant-fungi interactions as agricultural soils accumulate nutrients. AM fungi have been found to contribute to grain yield [43], with grain yield and nutrient content correlating positively with AM fungal richness, even in conventionally managed fields [44]. In addition, AM fungi differ among clades in access to different resources and in their potential to sustain plants facing abiotic and biotic stresses [45, 46]. Therefore, the decreased proportion of AM fungal taxa in favour of fungi weakly interacting with plants suggests a reduced potential for crops to associate with beneficial or well-adapted fungi in regard to adverse and unpredictable climatic conditions.

Stochasticity in Taxonomic Composition and Reestablishment of the Functional Composition

The taxonomic composition of the soil fungal community after 52 years of recultivation converged with the pre-mining state but it did not reach it. It is possible that the community of the fields cultivated for more than 50 years is still a transitional community and that longer recultivation will finally result in the reestablishment of a community of similar taxonomic composition. This hypothesis is supported by differences in soil physicochemical characteristics between the fields of phase 3 and pre-mining fields. Yet, the available data point to a possible high stochasticity in the taxonomic composition reestablishment of the soil fungal community during the successional dynamic, at the highest taxonomic resolution. This result is consistent with previous results on the soil bacterial community at these sites [23], and other plant and soil communities [6].

In contrast, the functional potential of the soil fungal community of the field recultivated for the longest time period was similar to the pre-mining state. Thus, while species occurring at the end of the recultivation sequence differed from those of the pre-mining state, these species likely carried similar functional potential, in agreement with niche theory where functional traits are the basis for environmental selection [22]. This is also consistent with studies on bacteria and soil fungi showing variation in taxonomic community composition across space but strong convergence of their functions [47, 48]. Interestingly, the taxonomic and functional guild composition correlated with CO₂ potential emissions suggesting consequences of fungal community functional shift on ecosystem properties (i.e. respiration). At the increased resolution of ESV, community composition also correlated with N2O potential emissions, calling for increased functional resolution to better understand the link between fungal community composition and the N cycle, and its consequences on soil functions.

Notably, we observe that decades of conventional agriculture led to a soil fungal community depleted of multiple fungal functional guilds, being dominated by soil saprotrophs, a state that is obviously easier to reach compared to a functionally diverse soil fungal community. Therefore, it remains to be assessed whether a recovery of a taxonomically and functionally diverse soil fungal community is possible with reclamation strategies in other contexts (e.g. the recovery of a natural grassland or a forest after open-mining or pollution). The increase in the ESV proportions of multiple fungal guilds during the first phase of the recultivation suggests that a recovery is possible.

Conclusions

Both taxonomic and functional community composition showed profound shifts over time linked to soil nutrient content, reflecting the impact of heavy fertilisation. The rapidly increasing contribution of AM and other plant-interacting fungi rapidly to the richness of the soil fungal community during the first three years of alfalfa recultivation suggests a recovery, or resilience, of the fungal community, especially AM fungi, in the fertile loess soil, which probably contributed to the speed of the recovery. However, conversion to conventional agriculture led to a decline of AM fungi replaced by soil saprotrophs, suggesting a decreased potential for crops to rely on these important plant symbionts for nutrition and to face unpredictable adverse climatic conditions. Taxonomic composition analysed at the highest taxonomic resolution did not reach the pre-mining state even after more than 50 years of recultivation, but functional composition did. Thus, localscale management, under conditions comparable to those in this study, can steer the fungal community to its functional pre-mining state. But it remains to be assessed whether a recovery of a taxonomically and functionally diverse soil fungal community is possible with reclamation strategies in other contexts.

Supplementary Information The online version contains supplementary material available at https://doi.org/10.1007/s00248-022-02058-w.

Authors Contributions JR, MCR, NB and RR designed the research. RR selected field sites. JR and RR performed sampling. RR performed soil chemical analyses. JR performed molecular analyses, analysed data and wrote the first draft of the manuscript with inputs from all authors. MCR and NB contributed funding, laboratory facilities and reagents. All authors read and approved the final version of the manuscript.

Funding Open Access funding enabled and organized by Projekt DEAL. This research was financed by the German Federal Ministry of Education and Research (BMBF) initiative 'BonaRes—Soil as a sustainable resource for the bioeconomy' within the 'INPLAMINT—Increasing agricultural nutrient-use efficiency by optimizing plant-soil-microorganisms interactions' project (grant number: 031B0508B).

Data Availability Raw sequencing reads are available at ENA under study project PRJEB51095. Fungal ESV sequences are available at ENA under

accession numbers OV986018-OV989728. The ESV contingency table, the sample metadata and the taxonomic and functional annotation of ESVs, are available as .RDS R files at figshare (https://doi.org/10.6084/m9.figshare.20160578).

Declarations

Competing Interests The authors declare no conflict of interest.

Open Access This article is licensed under a Creative Commons Attribution 4.0 International License, which permits use, sharing, adaptation, distribution and reproduction in any medium or format, as long as you give appropriate credit to the original author(s) and the source, provide a link to the Creative Commons licence, and indicate if changes were made. The images or other third party material in this article are included in the article's Creative Commons licence, unless indicated otherwise in a credit line to the material. If material is not included in the article's Creative Commons licence and your intended use is not permitted by statutory regulation or exceeds the permitted use, you will need to obtain permission directly from the copyright holder. To view a copy of this licence, visit http://creativecommons.org/licenses/by/4.0/.

References

- Ghose MK (2004) Effect of opencast mining on soil fertility. J Sci Ind Res 63:1006–1009
- Ghose MK (1989) Land reclamation and protection of environment from the effect of coal mining operation. Min Technol 10:35–39
- Bardgett RD, Van Der PWH (2014) Belowground biodiversity and ecosystem functioning. Nature 515:505–511
- Van Der Heijden MGA, Bardgett RD, Van Straalen NM (2008) The unseen majority: Soil microbes as drivers of plant diversity and productivity in terrestrial ecosystems. Ecol Lett 11:296–310
- Wall DH, Nielsen UN, Six J (2015) Soil biodiversity and human health. Nature 528:69–76
- Walker LR, Wardle DA, Bardgett RD, Clarkson BD (2010) The use of chronosequences in studies of ecological succession and soil development. J Ecol 98:725–736
- Walker J, Reddell P (2007) Integrating restoration and succession. In: Walker LR, Walker J, Hobbs RJ (eds) Linking restoration and ecological succession. Springer, New York, USA, pp 69–89
- Bai Z, Caspari T, Ruiperez M, Batjes NH, Mäder P, Bünemann EK, De GR, Brussaard L, Xu M, So C et al (2018) Effects of agricultural management practices on soil quality: A review of long-term experiments for Europe and China. Agr Ecosyst Environ 265:1–7
- Leff JW, Jones SE, Prober SM, Barberán A, Borer ET, Firn JL, Harpole WS, Hobbie SE, Hofmockel KS, Knops JMH et al (2015) Consistent responses of soil microbial communities to elevated nutrient inputs in grasslands across the globe. Proc Natl Acad Sci 112:10967–10972
- 10. Smith SE, Read D (2008) Mycorrhizal Symbiosis, 3rd edn. Academic Press, San Diego CA
- Liu W, Jiang S, Zhang Y, Yue S, Christie P, Murray PJ, Li X, Zhang J (2014) Spatiotemporal changes in arbuscular mycorrhizal fungal communities under different nitrogen inputs over a 5-year period in intensive agricultural ecosystems on the North China Plain. FEMS Microbiol Ecol 90:436–453
- Roy J, Reichel R, Brüggemann N, Hempel S, Rillig MC (2017) Succession of arbuscular mycorrhizal fungi along a 52-year agricultural recultivation chronosequence. FEMS Microbiol Ecol 93:1–13

- 13. Treseder KK, Cross A (2006) Global distributions of arbuscular mycorrhizal fungi. Ecosystems 9:305–316
- Verbruggen E, Xiang D, Chen B, Xu T, Rillig MC (2015) Mycorrhizal fungi associated with high soil N: P ratios are more likely to be lost upon conversion from grasslands to arable agriculture. Soil Biol Biochem 86:1–4
- Johnson NC (2010) Resource stoichiometry elucidates the structure and function of arbuscular mycorrhizas across scales. New Phytol 185:631–647
- Verbruggen E, Kiers TE (2010) Evolutionary ecology of mycorrhizal functional diversity in agricultural systems. Evol Appl 3:547–560
- Lucas JA, Hawkins NJ, Fraaije BA (2015) The Evolution of Fungicide Resistance. Adv Appl Microbiol 90:29–92
- Schenck NC, Kinloch RA (1980) Incidence of Mycorrhizal Fungi on Six Field Crops in Monoculture on a Newly Cleared Woodland Site. Mycologia 72:445–456
- Jansa J, Wiemken A (2006) The effects of agricultural practices on arbuscular mycorrhizal fungi. Geol Soc London Spec Publ 266:89–115
- 20. Oehl F, Sieverding E, Ineichen K, M\u00e4der P, Boller T, Wiemken A, Ma P (2003) Impact of Land Use Intensity on the Species Diversity of Arbuscular Mycorrhizal Fungi in Agroecosystems of Central Europe. Appl Environ Microbiol 69:2816–2824
- Verbruggen E, Van Der Heijden MGA, Weedon JT, Kowalchuk GA, Rö-Ling WFM (2012) Community assembly, species richness and nestedness of arbuscular mycorrhizal fungi in agricultural soils. Mol Ecol 21:2341–2353
- Vellend M (2016) The theory of ecological communities (MPB-57). Princeton University Press, Princeton, NJ, USA
- Schmid CAO, Reichel R, Schröder P, Brüggemann N, Schloter M (2020) 52 years of ecological restoration following a major disturbance by opencast lignite mining does not reassemble microbiome structures of the original arable soils. Sci Total Environ 745:140955
- Reichel R, Mathias H, Brüggemann N (2017) Indication of rapid soil food web recovery by nematode-derived indices in restored agricultural soil after open-cast lignite mining. Soil Biol Biochem 115:261–264
- Rillig MC, Ryo M, Lehmann A, Aguilar-trigueros CA, Buchert S, Wulf A, Iwasaki A, Roy J, Yang G (2019) The role of multiple global change factors in driving soil functions and microbial biodiversity. Science 890:886–890
- Ihrmark K, Bödeker ITM, Cruz-martinez K, Friberg H, Kubartova A, Schenck J, Strid Y, Stenlid J, Brandström-Durling M, Clemmensen KE et al (2012) New primers to amplify the fungal ITS2 region – evaluation by 454-sequencing of artificial and natural communities. FEMS Microbiol Ecol 82:666–677
- Callahan BJ, Mcmurdie PJ, Rosen MJ, Han AW, Johnson AJ, Holmes SP (2016) DADA2: High-resolution sample inference from Illumina amplicon data. Nat Methods 13:581
- Murali A, Bhargava A, Wright ES (2018) IDTAXA: a novel approach for accurate taxonomic classification of microbiome sequences. Microbiome 6:1–14
- 29. Wright ES (2016) Using DECIPHER v2.0 to Analyze Big Biological Sequence Data in R. The R Journal 8:352–359
- 30. Nilsson RH, Larsson K, Taylor AFS, Bengtsson-palme J, Jeppesen TS, Schigel D, Kennedy P, Picard K, Oliver F, Tedersoo L et al (2019) The UNITE database for molecular identification of fungi : handling dark taxa and parallel taxonomic classifications. Nucleic Acids Res 47:259–264
- Nguyen NH, Song Z, Bates ST, Branco S, Tedersoo L, Menke J, Schilling JS, Kennedy PG (2016) FUNGuild: An open annotation

tool for parsing fungal community datasets by ecological guild. Fungal Ecol 20:241–248

- R Core Team (2021) R: A language and environment for statistical computing. R Foundation for Statistical Computing, Vienna, Austria. URL https://www.R-project.org/.
- Dray S, Dufour AB (2007) The ade4 Package: Implementing the Duality Diagram for Ecologists. J Stat Softw 22:1–20
- Oksanen J, Blanchet FG, Friendly M, Kindt R, Legendre P, McGlinn D, Minchin PR, O'Hara RB, Simpson GL, Solymos P, Stevens MHH, Szoecs E, Wagner H (2020) vegan: Community Ecology Package. R package version 2.5–7. https://CRAN.R-project.org/ package=vegan
- Anderson MJ (2001) A new method for non parametric multivariate analysis of variance. Austral Ecol 26:32–46
- De Cáceres M, Legendre P (2009) Associations between species and groups of sites: Indices and statistical inference. Ecology 90:3566–3574
- Benjamini Y, Hochberg Y (1995) Controlling the false discovery rate: a practical and powerful approach to multiple testing. J R Stat Soc B 57:289–300
- Wardle DA (2006) The influence of biotic interactions on soil biodiversity. Ecol Lett 9:870–886
- Lutzoni F, Nowak MD, Alfaro ME, Reeb V, Miadlikowska J, Krug M, Arnold AE, Lewis LA, Swofford DL, Hibbett D et al (2018) Contemporaneous radiations of fungi and plants linked to symbiosis. Nat Commun 9:5451
- Maciá-Vicente JG, Popa F (2022) Local endemism and ecological generalism in the assembly of root-colonizing fungi. Ecol Monogr 92:1–18
- 41. Fu W, Chen B, Rillig MC, Jansa J, Ma W, Xu C, Luo W, Wu H, Hao Z, Wu H, et al (2021) Community response of arbuscular mycorrhizal fungi to extreme drought in a cold-temperate grassland. New Phytol. https://doi.org/10.1111/nph.17692
- 42. Lekberg Y, Vasar M, Bullington LS, Sepp S-K, Antunes PM, Bunn R, Larkin BG, Öpik M (2018) More bang for the buck? Can arbuscular mycorrhizal fungal communities be characterized adequately alongside other fungi using general fungal primers? New Phytol 220:971–976
- Zhang S, Lehmann A, Zheng W, You Z, Rillig MC (2019) Arbuscular mycorrhizal fungi increase grain yields : a meta-analysis. New Phytol 222:543–555
- 44. Wahdan FSM, Reitz T, Heintz-Buschart A, Schädler M, Roscher C, Breitkreuz C, Schnabel B, Purahong W, Buscot F (2021) Organic agricultural practice enhances arbuscular mycorrhizal symbiosis in correspondence to soil warming and altered precipitation patterns. Environ Microbiol 23:6163–6176
- Maherali H, Klironomos JN (2007) Influence of phylogeny on fungal community assembly and ecosystem functioning. Science 316:1746–1748
- Powell JR, Parrent JL, Hart MM, Klironomos JN, Rillig MC, Maherali H (2009) Phylogenetic trait conservatism and the evolution of functional trade-offs in arbuscular mycorrhizal fungi. Proc R Soc B Biol Sci 276:4237–4245
- 47. Louca S, Polz MF, Mazel F, Albright MBN, Huber JA, Connor MIO, Ackermann M, Hahn AS, Srivastava DS, Crowe SA, et al (2018) Function and functional redundancy in microbial systems. Nat Ecol Evol. https://doi.org/10.1038/s41559-018-0519-1
- 48. Talbot JM, Bruns TD, Taylor JW, Smith DP, Branco S, Glassman SI, Erlandson S, Vilgalys R, Liao H, Smith ME et al (2014) Endemism and functional convergence across the North American soil mycobiome. Proc Natl Acad Sci 111:6341–6346