
ELSEVIER

## Contents lists available at ScienceDirect

# Journal of Affective Disorders

journal homepage: www.elsevier.com/locate/jad



# Research paper

# Uncovering key patterns in self-harm in adolescents: Sequence analysis using the Card Sort Task for Self-harm (CaTS)



E. Townsend <sup>a,\*</sup>, R. Wadman <sup>a</sup>, K. Sayal <sup>b</sup>, M. Armstrong <sup>c</sup>, C. Harroe <sup>d</sup>, P. Majumder <sup>c</sup>, P. Vostanis <sup>e</sup>, D. Clarke <sup>a</sup>

- <sup>a</sup> Self-Harm Research Group, School of Psychology, University Park, The University of Nottingham, Nottingham NG7 2RD, UK
- <sup>b</sup> Division of Psychiatry & Applied Psychology, School of Medicine, University of Nottingham, Nottingham NG7 2UH, UK
- <sup>c</sup> Child and Adolescent Mental Health Service, Nottinghamshire Healthcare NHS Foundation Trust, Thorneywood CAMHS, Porchester Rd, Nottingham NG3 6LF, UK
- <sup>d</sup> Harmless, 7 Mansfield Road, Nottingham NG1 3FB, UK
- <sup>e</sup> School of Neurosciences, Psychology and Behaviour, University of Leicester, Westcotes Drive, Leicester LE3 0QU, UK

# ARTICLE INFO

Article history: Received 4 March 2016 Accepted 3 July 2016 Available online 9 July 2016

Keywords: Self-harm Adolescence Sequence analysis Card sort Negative emotions Impulsivity

#### ABSTRACT

*Background:* Self-harm is a significant clinical issue in adolescence. There is little research on the interplay of key factors in the months, weeks, days and hours leading to self-harm. We developed the Card Sort Task for Self-harm (CaTS) to investigate the pattern of thoughts, feelings, events and behaviours leading to self-harm.

*Methods:* Forty-five young people (aged 13–21 years) with recent repeated self-harm completed the CaTS to describe their first ever/most recent self-harm episode. Lag sequential analysis determined significant transitions in factors leading to self-harm (presented in state transition diagrams).

Results: A significant sequential structure to the card sequences produced was observed demonstrating similarities and important differences in antecedents to first and most recent self-harm. Life-events were distal in the self-harm pathway and more heterogeneous. Of significant clinical concern was that the wish to die and hopelessness emerged as important antecedents in the most recent episode. First ever self-harm was associated with feeling better afterward, but this disappeared for the most recent episode. Limitations: Larger sample sizes are necessary to examine longer chains of sequences and differences in genders, age and type of self-harm. The sample was self-selected with 53% having experience of living in care.

Conclusions: The CaTs offers a systematic approach to understanding the dynamic interplay of factors that lead to self-harm in young people. It offers a method to target key points for intervention in the self-harm pathway. Crucially the factors most proximal to self-harm (negative emotions, impulsivity and access to means) are modifiable with existing clinical interventions.

© 2016 The Authors. Published by Elsevier B.V. This is an open access article under the CC BY-NC-ND license (http://creativecommons.org/licenses/by-nc-nd/4.0/).

#### 1. Introduction

Self-harm (self-poisoning or self-injury regardless of the intent associated with the act; Hawton et al., 2007) is a significant problem in adolescence which is strongly linked to death by suicide (Hawton et al., 2012). Around 40–60% of those who die by suicide have previously self-harmed meaning that their risk of suicide is hundreds of times higher than the general population (Owens et al., 2002). Suicide is the second largest cause of mortality in young people globally and so it is important to understand factors which lead to these behaviours (Townsend, 2014).

 $\textit{E-mail address:} \ ellen.townsend@nottingham.ac.uk \ (E.\ Townsend).$ 

Self-harm is a complex phenomenon and is not well understood. Research indicates that it is associated with multiple psychological, social and biological factors (Hawton et al., 2012; Townsend, 2014). However, the factors associated with self-destructive behaviour (Non-Suicidal Self-Injury) are commonly examined in isolation (or with a few other factors), over long time periods (commonly 12 months), which limits their predictive utility (Fox et al., 2015). Here we examine the dynamic interplay of thoughts, feelings, behaviours and events right up to the hour before self-harm. A dynamic approach to understanding the key factors associated with self-harmful behaviour has been called for in the literature (Milner et al., 2013).

In this study, we use sequence analysis, which allows us to examine which factors are most proximal to self-harm and which are more distal. It also permits systematic examination of the

<sup>\*</sup> Corresponding author.

antecedents and consequences of self-harmful behaviour. In order to conduct sequence analysis on the thoughts, feelings, events and behaviours that occur prior to (and following) self-harm we developed the Card Sort Task for Self-harm (CaTS). We assess the utility of this method by comparing first ever and most recent episodes of self-harm, as reported by young people. In addition to examining the relative frequency of each item (i.e. specific thoughts, feelings, events, behaviours), we sought to identify important sequences of items leading to self-harm. To this end, we employed a lag sequential analysis (Bakeman and Gottman, 1997; Faraone and Dorfman, 1987). Sequential statistics examine statistical dependencies between events over time in order to identify patterns in data sequences. These methods have been used in other areas of the social and behavioural sciences, particularly in examining interpersonal interactions such as marital conflict (Gottman, 1979), work-related violence (Beale et al., 1998) and rape (Fossi et al., 2005; Lawrence et al., 2010).

One study has examined the sequential structure of Self-Injurious Behaviours (SIB) in a residential setting with 53 individuals with severe behaviour disorder/neurodevelopmental disabilities (74% with 'profound mental retardation') (DeBoard Marion et al., 2003). Such habitual, repetitive behaviours in those with severe learning disability are considered to be distinct from self-harm and are commonly excluded from studies of self-harm in general population and mental health settings (see Haw et al., 2001, for an example). In the DeBoard Marion et al. (2003) sample, for example, 45 (84%) of the participants had five instances of SIB in a 40-h observation period and conditional probability calculations showed that the best predictor of SIB was an earlier episode of SIB (and not other environmental factors), thus demonstrating the utility of a sequential APPROACH. To our knowledge, a sequential approach has not been used to examine self-harm as defined in the present study.

The card sort task we have developed is similar to chain analysis used in Dialectical behaviour therapy (DBT). Chain analysis is a form of functional behavioural analysis which aims to help individuals identify sequences of cognitions, emotions and behaviours in order to assess and modify unhelpful responses such as self-harm or suicidal thinking (Dimeff and Koerner, 2007; Linehan, 1993). Chain analysis in DBT focuses on an individual and their environment. However, the use of sequence analysis with the card sort task allows us to systematically describe significant sequences related to self-harm across individuals.

The aim of this study was to provide a novel and more nuanced description of patterns of thoughts, feelings, events and behaviours experienced prior to self-harm. Sequence analysis allows us to explore and summarise cross-dependencies occurring in the interactive sequences of factors associated with self-harm. Importantly, the CaTS allows young people to describe their own experience of self-harm which means the factors they report are the ones most salient to them personally. This is important since the perceived motivations and factors leading to self-harm are known to differ between young people and professionals (Hawton et al., 1982).

Here we asked participants to describe their first ever and most recent episode of self-harm. We felt this comparison would be important since the pathway into the first ever self-harm episode would reflect the transition from thinking about self-harm (ideation) and acting upon these thoughts (enaction). The process of behavioural enaction in self-harm and suicide is poorly understood (Klonsky and May, 2014; O'Connor et al., 2012; May and Klonsky, 2016).

The present study, therefore, will elucidate the temporal dynamics of self-harm in order to uncover key-transitions in self-harm behaviour. These findings could have important clinical applications in terms of providing a tool to help a client understand

their journey into self-harm (behavioural enaction), which factors maintain their behaviour and what may help them with recovery.

#### 2. Method

# 2.1. Participants

Young people aged 11–21 years who had self-harmed in the past six months were eligible to take part in the study. Participants were recruited from Child and Adolescent Mental Health Services and Children's Social Care Services in the East Midlands and environs. They were also recruited in the community through a self-harm support organisation, secondary schools and social media thus making the study available nationally in England. Just over half of the participants had experienced residential or foster care.

Participants and (if under 16 years) carers were given information sheets, and the opportunity to ask questions, before providing informed consent. Consent from social workers was also obtained in the case of some of the looked-after young people (if under 16 and depending on the individual's statutory care placement). A comprehensive safeguarding and crisis management plan was in place. Ethical approval was obtained from the Social Care Research Ethics Committee and the School of Psychology Research Ethics Committee (University of Nottingham).

# 2.2. Demographic information

Participants were asked about their ethnicity, current education/employment status, age, gender and residential arrangements.

# 2.3. Self-harm frequency and method

To determine the frequency of self-harm participants were asked an open-ended question about the number of times they had self-harmed. Methods used were investigated through a checklist adapted from Gratz (2001).

# 2.4. Card Sort Task for Self-harm (CaTS)

The participants were given a set of 117 cards with thoughts, feelings, events, behaviours and self-harm supports/services printed on them. Seven cards relevant to after the self-harm episode ("afterwards") were also included. The full list of the CaTS items is provided in the supplementary material (Table S1). Example items include "I was not afraid of death", "I felt trapped", "I was a victim of a crime", "I was drunk", "I phoned a helpline which helped", and "I felt worse after self-harm". Items were drawn from self-harm research literature, and key contemporary theory and models. We included items from Williams (1997) Cry of Pain Theory (eg. entrapment – "I felt trapped") and O'Connor's (2011) Integrated Motivational Volitional Model (eg. future thoughts - "I felt very hopeless about the future") and life events ("I had an argument with my boyfriend/girlfriend"). From Joiner's (2005) Interpersonal Theory we included acquired capability ("I was not afraid of death"), burdensomeness ("I felt like a burden on people") and belonging. Items were also selected from recent observational and prospective studies of self-harm and suicidality in young people. For example, from O'Connor et al. (2012) we included exposure to self-harm in others "I knew someone who was selfharming" and from Glazebrook et al. (2015) attachment issues - "I was rejected by my parents".

The items were reviewed in consultation with the multidisciplinary research team comprised of experienced academics and clinicians in the field. They helped to generate the list of services and supports eg. "I received therapy which helped". We then discussed the items with an advisory group of young people with first-hand experience of self-harm who added some items such as "I moved to a different school". Finally, participants themselves had the option to add items if required and 11 cards were added during the study eg. "I talked to a boyfriend/girlfriend which helped". Cards were broadly grouped into the categories of "thoughts", "feelings", "events", "behaviours" and "supports and services". This was done for the sole purpose of presenting the cards to participants in manageable sets of smaller numbers and thus the categories should not be regarded as superordinate factors representing a model of the items.

Participants were asked to think about two specific self-harm incidents (first episode and then most recent episode) and to look through all the cards and 'select cards describing items (things) that you think were definitely important or significant in the six months leading up to that episode of self-harm' and to place them along the time line in the order in which they occurred. Participants were told that they could use as many or as few cards as they wanted but that the cards must be placed in a sequence (in order) across the timeline. The researcher remained in the room while the participants completed the task and answered any questions, such as clarifying what the meanings of certain cards were. Time stamp cards were provided (6 months before, 1 month before, 1 week before, 1 day before, 1 h before, self-harm, afterwards) to allow participants to arrange the cards in a sequence along a 6 month timeline. The cards were presented in their categories but in a shuffled order within each category. The participants completed CaTS in relation to their first episode of selfharm and then their most recent episode. The mean length of time spent completing the card sort task was 21.00 min (SD=7.44), with a range of 5-40 min. Once completed a photograph of the card sequences was taken (see Fig. 1 for an example). It should be noted that 42 participants completed the CaTS for their first episode of self-harm (two participants could not remember this episode sufficiently and one misunderstood the task) and 44 participants completed the CaTS for their most recent episode of self-harm (one participant did not want to do the task for a second

Participants were also asked to rate their current emotional state ("How are you feeling?") on a visual analogue scale (VAS) at the start and end of the session. It should be noted that the card sort task was completed after participants took part in a semi-structured interview about self-harm (reported elsewhere). The VAS was presented with numerical response options between 0 (worst possible emotional state, illustrated with a sad face) and 10 (best possible emotional state, illustrated with a happy face), with a neutral face (not sad or happy) at the midpoint of the scale. This was used to gauge whether participants experienced a change in well-being by taking part in the research (Biddle et al., 2013).



Fig. 1. The Card Sort Task for Self-harm (CaTS).

#### 3. Results

# 3.1. Participants

Forty-five participants were recruited, aged between 13 and 21 years (mean age of 17). The sample included 39 females and 6 males. Most participants (53.3%) were recruited in the community via a user-led support service, schools, community groups and adverts on social media. We recruited 33.3% via Child and Adolescent Mental Health Services and 13.3% via Children's Social Care. Most participants (78%) reported their ethnic group as White British. The majority (53.3%) were in further education (6th form and college), followed by secondary school (26.6%), higher education (13.3%), with 6.6% were no longer in education. Participants were recruited as part of a research project that targeted looked-after young people (who are in the care of the state), thus 24 (53.3%) participants had experience of being in residential or foster care.

# 3.2. Frequency of self-harm

All participants had repeated self-harm, and had also self-harmed in the last 6 months at the time of recruitment. The age of first episode of self-harm ranged from 7 to 16 years; with an average of four years since the onset of self-harm. When asked about frequency of self-harm behaviour only 20% could specify a precise number of episodes and these ranged from two to 21. The remaining participants described rates over time best characterised as periods of high frequency (daily) and low frequency (not for two months).

# 3.3. Method of self-harm

Cutting was the most commonly reported method of self-harm, followed by overdose. The percentage of participants reporting various methods of self-harm are given in Table 1.

# 3.4. Sequence analysis

Describing the frequency of the occurrence of items/events in the dataset is an obvious but important first step in sequence analysis (Bakeman and Gottman, 1997; Sharpe and Koperwas, 2003). We selected 14 high frequency cards for the first episode and 15 for the most recent episode of self-harm, to include as individual items in the sequence analysis (Table 2). The remaining

**Table 1**Self-harm methods reported by participants.

| Self-harm method (ever used)         | Percentage (frequency) |
|--------------------------------------|------------------------|
| Intentional cutting                  | 91.1% (41)             |
| Overdose                             | 60.0% (27)             |
| Scratching yourself                  | 44.4% (20)             |
| Punching yourself or a wall/window   | 33.3% (15)             |
| Banging your head                    | 31.1% (14)             |
| Burning yourself                     | 31.1% (14)             |
| Biting yourself                      | 24.4% (11)             |
| Preventing wounds from healing       | 22.2% (10)             |
| Sticking sharp objects into yourself | 20.0% (9)              |
| Pulling out your hair                | 15.5% (7)              |
| Rubbing glass on to your skin        | 11.1% (5)              |
| Poisoning yourself                   | 11.1% (5)              |
| Other                                | 28.9% (13)             |

Other self-harm methods include ligatures, self-strangulation, hanging, suffocation, friction burns, banging wrists together, pinching, pulling nails off, self-bruising, snapping elastic band on wrist, hitting self with objects, eating disorder, running out in front of cars, drinking too much, putting self into dangerous situations, drugs, smoking, fights, and risky behaviour.

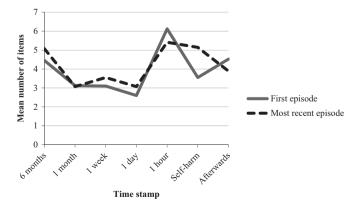
**Table 2**High frequency items for first and most recent episodes of self-harm.

| First episode of self-harm<br>Card/item               | Frequency | Most recent episode of self-harm<br>Card/item         | Frequency |
|---|-----------|---|-----------|
| I felt depressed and sad                              | 32        | I felt depressed and sad                              | 38        |
| I could not tell anyone how I was feeling             | 30        | I could not tell anyone how I was feeling             | 31        |
| I hated myself  | 28        | I isolated myself from others                         | 31        |
| I isolated myself from others                         | 28        | I hated myself  | 29        |
| I felt worthless                                      | 24        | I felt like a burden on people <sup>b</sup>           | 29        |
| I was not able to sleep                               | 24        | I felt I could not escape from feelings or situations | 28        |
| I could not trust anyone <sup>a</sup>                 | 23        | I felt worthless                                      | 27        |
| I was angry   | 23        | I felt very hopeless about the future <sup>b</sup>    | 26        |
| I felt better after self-harm <sup>a</sup>            | 23        | I was not able to sleep                               | 26        |
| I felt I could not escape from feelings or situations | 22        | I had access to the means to hurt myself              | 26        |
| I had access to the means to hurt myself              | 22        | I felt very anxious                                   | 25        |
| I did it on impulse without planning                  | 22        | I was angry   | 24        |
| I could not think of anything else to do <sup>a</sup> | 21        | I did it on impulse without planning                  | 24        |
| I felt very anxious                                   | 20        | I wanted to die <sup>b</sup>                          | 23        |
| •   |           | I was very agitated and restless <sup>b</sup>         | 23        |

<sup>&</sup>lt;sup>a</sup> High frequency item reaching criterion for first episode of self-harm only.

cards were divided into low frequency (LF) (those with a count of nine or less) and medium frequency (MF) (count of 10–20 for first episode and 10–22 for most recent episode). These cut-offs were determined by identifying distinctive changes in the gradient of the slope of the card frequencies using a diagram rather like a scree plot used in Exploratory Factor Analysis (Ferguson and Cox, 1993). In Factor Analytic studies researchers visually assess a plot of eigenvalues associated with a given component to determine which factors explain most variability in the data - the ideal pattern for this procedure being a steep curve. Here we visually assessed the slope of plots of card frequencies to determine cut-off points. It was necessary to limit the number of items included in the sequence analysis to ensure the number of cells in the transitional frequency matrix was manageable and that the data could be clearly described in a state transition diagram (Bakeman and Gottman, 1997). This allowed us to produce "frequency filtered" card sequences with a manageable numbers of items coded - an approach used in previous sequence analysis studies (DeBoard Marion et al., 2003). The frequencies for all items are given in the supplementary material (Table S2 and S3).

The mean number of cards used to describe first episode of self-harm was 27 (range=2–59) and 29 for the most recent episode (range=4–63). We also examined the number of cards used at each time point. For both episodes the number of cards selected peaked at one-hour before self-harm (Fig. 2). We note that the items used for this time-stamp were largely negative emotions



**Fig. 2.** Mean number of items used at each time stamp (first episode versus most recent).

(see Table S4). In contrast negative emotions feature less at the 6 month time stamp where life events dominated.

Eleven of the high frequency items were the same for both first and most recent episodes (see Tables S2 and S3 for high-frequency items specific to first or most recent episode). The high frequency items plus "medium frequency" and "low frequency" items were used in the frequency filtered sequence analysis, along with "6 months before" and "I self-harmed" (indicating the beginning and end of sequences).

#### 3.5. First episode of self-harm sequence analysis

The first episode and most recent episode sequences were analysed using lag sequence analysis. This involved determining the frequency of each possible discrete two-card sequence (antecedent – sequitur pairing) in the frequency filtered sequences, for example, how often did ("I felt very anxious") occur after ("I could not trust anyone"). These card pairing frequencies were then tabulated in a transition frequency matrix; a two-way contingency table with antecedent cards (lag 0) in rows and sequitur cards (lag 1) in columns. A chi-squared analysis was used as a statistical test of cross-dependency and standardised normal residuals (SNR) were used to identify which two-item transitions contributed disproportionately/more strongly to the sequential structure (Bakeman and Gottman, 1997). Individual transitions are of interest when their contribution (i.e. SNRs) reaches a criterion value thus indicating significant interdependence between two factors. A threshold value of > 2.0 was chosen so that the most important transitions could be clearly represented in a state transition diagram, although less stringent criterion values have been recommended (Colgan and Smith, 1978). In the state transition diagrams arrows represent links between two items  $(A \rightarrow B)$  which reached the critical value, representing two factors which are perceived as sequentially related, that is, B followed A more frequently than would be expected if no sequential pattern existed in the data (Bakeman and Gottman, 1997). Transitions with larger SNRs are indicated by wider arrows. In some cases longer strings of items appear in a state transition diagram eg.  $A \rightarrow B \rightarrow C$  and here it is tempting to assume that the higher order three-item sequence also holds. However, in order to test such higher order relationships larger samples are required and so we have focused on twoitem associations (hence we can say that the relationships  $A \rightarrow B$ and  $B \rightarrow C$  hold true, but not A through B to C). This is an established approach in the sequence literature (Bakeman and Gottman,

b High frequency item reaching criterion for most recent episode of self-harm only. (Other items reached criterion for both episodes.)

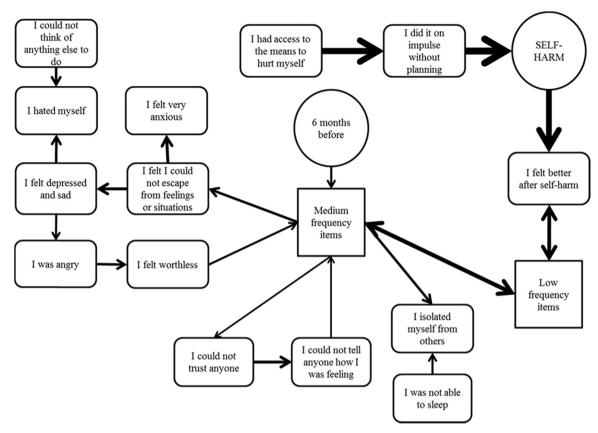


Fig. 3. State transition diagram for first episode of self-harm (transitions with larger SNRs are indicated by wider arrows). Note: high frequency cards represented as individual items, medium and low frequency items pooled.

1997) and is a useful tool for describing the dynamic interplay of factors we are investigating here.

For the first episode of self-harm, a chi square test indicated that the observed frequency of two-factor transitions was significantly different to that expected by chance:  $\chi 2$  (289)=733.64, p < .001. Thus, there was a significant (non-random) sequential structure in the transitional frequency matrix. The significant SNRs are given in Table S5 with these transitions represented in a state transition diagram in Fig. 3.

The only item that directly preceded the act of self-harm was "I did on impulse without planning", and this transition had the largest SNR. Therefore, participants did not share a common thought, feeling, event or behaviour immediately prior to their first episode of self-harm, other than self-harm being carried out on impulse without planning. In turn, this impulsivity was associated with the availability of means to self-harm.

A number of notable transitions occurred between different negative feelings, suggesting that the first episode of self-harm is preceded by a pattern of very difficult emotions. A behavioural transition occurred between not being able to sleep and isolating the self. There are also transitions between having no one to trust and having no one to tell, and in feeling better immediately after self-harm. Medium and low frequency items occur as single items in the diagram and have associations with a number of other items, indicating heterogeneity in the nature of the transitions leading to the first episode of self-harm. Medium frequency items follow the six-month start point, indicating variation in factors that are more distal to the first episode of self-harm.

#### 3.6. Most recent episode of self-harm

A transitional frequency matrix was created for the most recent episode (frequency filtered) card sequences. A chi square test indicated that the observed frequency of two-factor card transitions in the strings was significantly different to that expected by chance, indicating a significant sequential structure:  $\chi 2$  (324)=741.16, p < .001. Transitions for the most recent episode of self-harm with SNRs of over 2.0 are given in the supplementary material (Table S5). The transitions for most recent episode of self-harm meeting this critical value were represented in a state transition diagram in Fig. 4.

As with the first episode of self-harm, the only item to directly precede the most recent episode of self-harm was "I did it on impulse without planning". Interestingly, in contrast to the first episode analysis, self-hate now emerges immediately proximal to impulsivity, along with access to means. A pattern of negative emotions associated with self-harm was observed similar to the first ever episode, however, self-hate was now associated with worthlessness, which in turn was associated with hopelessness (which notably was absent in the first ever episode).

The "I wanted to die" item transitions to medium frequency items for the most recent episodes, but importantly this item was absent in the state transition diagram for first episodes of self-harm. Low frequency items follow the six-month start point, indicating variability in the factors more distal to the episode of self-harm.

#### 3.7. Emotional state VAS

The mean score on the emotional state VAS at the start of the session was 6.60 (SD=2.04), and at the end of the session was 6.69 (SD=1.90), t(44)=-.47, p=.640, suggesting that the participants did not experience a significant change in their emotional state having completed the task. Note that the scores were at the positive end of the scale.

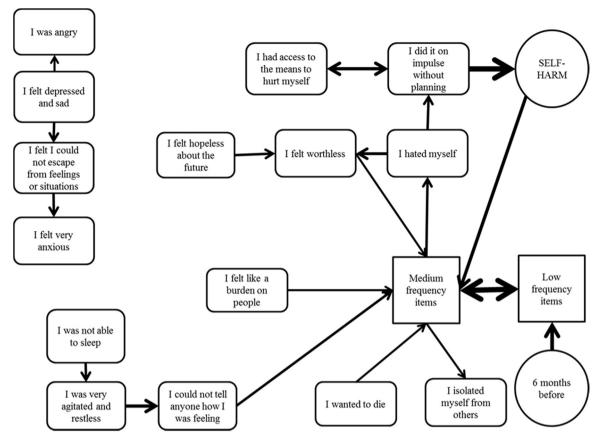


Fig. 4. State transition diagram for most recent episode of self-harm (transitions with larger SNRs are indicated by wider arrows).

## 4. Discussion

In this study, we have developed and assessed a novel task (the CaTS) and applied sequence analysis to investigate the factors that lead to an episode of self-harm in young people. We note that there was considerable overlap between the factors reported to be important leading up to a young person's first ever and most recent self-harm episode. The two most frequently used items for either self-harm episode were feeling depressed and sad and the thought that they could not tell anyone how they were feeling – although it was not clear whether this was because they did not have anyone they felt they could talk to, or if they could not adequately express how they were feeling.

The use of sequence analysis permits us to determine how thoughts, feelings, behaviours and events unfold over time in relation to an episode of self-harm. In particular, our analyses reveal a vortex of negative emotions, thoughts, impulsivity and availability of means to be most proximal to self-harm. Other factors such as life events tended to be reported as more distal in the temporal relationship with self-harm. We found that these factors varied widely between individuals, which is typical of the heterogeneity commonly seen in this population. These findings thus make a useful contribution to the research literature on the key factors associated with self-harmful behaviour in that different supports and services may be required at different points along the pathway of self-harm. Indeed, our findings map neatly onto the recently proposed Integrated Motivational-Volitional model of suicidal behaviour (IMV) proposed by O'Connor (2011). Here the dominance of life-events we see at six months fits the 'Pre-motivational Phase' of background factors and triggering events within the model. The experience of negative emotions fit within the 'Motivational phase' of ideation and intention formation. Finally, impulsivity and access to means are immediately proximal to selfharm and fit precisely within the 'Volitional Phase' of behavioural enaction in the IMV. Impulsivity here was characterised by the card which stated "I did it on impulse without planning", which could represent either trait impulsivity or behavioural state impulsiveness related to the act of self-harm. In the context of the present study it is not able to delineate which of these conceptualisations of impulsivity is most applicable, but, in the IMV model trait impulsivity is viewed as a key moderator in the volitional pathway (O'Connor, 2011).

Some of the variation between the state-transition diagrams between first and most recent episode may reflect that the first episode sequence describes the pathway from contemplating self-harm to actually engaging in self-harm (behavioural enaction). This suggests that using the CaTS could be a useful tool in exploring the process of enaction in more detail. Future studies could focus on those who have recently engaged in self-harm for the first time to 'zoom in' on the process of enaction. The CaTS could also be used to compare those that have thoughts of self-harm but do not go on to act on them. This would provide important data on engaging in behaviours other than self-harm and could elucidate what these may be. This would move us towards an understanding of why certain people in engage in self-harm rather than something else - an issue neglected in the field (Nock, 2009).

These findings have important clinical implications, as these key proximal factors are modifiable. Dealing with negative emotions, thoughts and impulsivity can be an integral part of psychosocial interventions (such as Problem Solving Therapy and Cognitive Behavioural Therapy) for which there is evidence of reducing distress in those who self-harm (Townsend et al., 2001). Removing the access to the means for self-harmful behaviour is possible and is also recommended, especially for people reporting suicide ideation (Cole-King et al., 2013).

Despite the predominance of similarity between the first ever

episode and the most recent episode of self-harm, there were some notable differences. Of particular concern was the finding that 'feeling better after self-harm' was used frequently in relation to first ever self-harm episodes, but not the most recent episode. Wanting to die and hopelessness were reported frequently in relation to most recent episodes of self-harm, but not the first episode. This describes a pattern of deterioration over time, whereby self-harm may have given relief early on for negative emotions and thoughts, but this functionality disappears over time and hopelessness and suicidal intent emerge. This fits with Joiner's notion of acquired capability espoused in his Interpersonal Theory of Suicidal Behaviour (eg. Joiner et al., 2009) where repeated selfharm dampens any fear associated with lethal acts. Further research on this issue is crucial given the recent systematic review by Edmondson et al. (2016) highlighting self-harm as a 'positive' experience (from first-hand accounts). Our findings also indicate that it is important to acknowledge that self-harmful behaviour is not static, instead it develops and evolves over time. A young person may begin self-harming without suicidal intent but this may emerge in later episodes. Thus, clinicians and others working with young people who self-harm should not make assumptions on intent and risk solely based on history rather than on regular monitoring and re-assessment.

The CaTS also permits the participant to build a picture of their own personal experience of self-harm from a wide array of possible influences. This is important and we note that a number of issues that have been reported recently in the literature do not feature with high frequency here such as the influence of social media (Daine et al., 2013).

# 4.1. Strengths and limitations

We have developed a novel, systematic method to investigate the key relationships between potential thoughts, feelings, events and behaviours associated with self-harm which describes sequential patterns over time. The method is easy to administer and flexible so that it can be used in a variety of settings to address different research questions. Although we have focused on young people the method can be easily used in other groups. Indeed, the sample studied here was predominately female which reflects prevalence of self-harm in both hospital (Bergen et al., 2010) and community (O'Connor et al., 2009) settings. However, in future studies using the CaTS it will be important to compare sequences generated by males and females given that males have a higher risk of dying by suicide after self-harm compared to females (Hawton et al., 2015).

In future, the CaTS could be used in clinical practice prospectively to map patterns and changes in self-harm over time. In weekly therapeutic sessions the CaTS time stamps could be altered to reflect the days/hours in the preceding week where a self-harm episode had occurred. This could have therapeutic value for supporting both client and therapist in understanding the process, and meaning of self-harm, and how this may change with therapeutic intervention. Anecdotally, young people really enjoyed doing the CaTS and reported it had given them new insights into their journey into self-harm.

Many clinicians feel that dealing with a client who is self-harming/suicidal is one of the greatest clinical challenges that they face (Slee et al., 2007). Starting a conversation about self-harm/suicidality and the psychological distress associated with these behaviours can be daunting for even the most experienced clinician. Encouraging clients to complete the CaTS at the start of a therapeutic session could help facilitate this conversation.

Given a larger sample size it would be interesting to examine differences in sequences generated between genders and different types of self-harm, and to examine factors that are protective against, or delay, repeated self-harm. As previously noted, larger sample sizes would allow us to examine longer chains of transitions between factors and explore differences in sequences in those with many years of self-harm compared to those who have just begun self-harming. With larger sample sizes the CaTS and sequence analysis also have the potential to investigate at what point people stop feeling better after self-harm and instead begin to feel suicidal and hopeless. This is important information for timing of appropriate interventions. Larger studies could also investigate the impact of imposing different cut-off points for frequency analysis and conduct sensitivity analyses to evaluate these.

For the most recent episode of self-harm, young people were describing an event that occurred recently (within the last six months), which should be relatively easy to recall. However, for the first ever episode we asked participants to recall an event that happened years ago. Nonetheless, the first time someone engages in self-harm is likely to be a particularly salient memory. Indeed, qualitative research demonstrates that people can recall rich and detailed information about previous self-harm (Sinclair and Green, 2005; Wadman et al., 2016). Nonetheless, in future research using the CaTS it will be important to compare our results with those with a recent first episode of self-harm.

#### 5. Conclusions

The CaTS and use of sequence analysis offers a systematic approach to understanding the dynamic interplay of factors that lead to self-harm in young people. It allows young people to describe their own personal journey into self-harm – indeed many reported enjoying doing the CaTS. The approach offers a method to target key points for intervention in the self-harm pathway. Crucially the factors most proximal to self-harm (negative emotions, impulsivity and access to means) are modifiable with existing interventions. Future research efforts should be targeted at using this approach in different populations, in clinical practice and in larger samples. The CaTS could also be used as a predictive tool in prospective research applying logistic/polynomial regression analyses or log-linear approaches. Finally, the CaTS could be modified to examine different behaviours such as binge-drinking, substance misuse/abuse and binge-eating.

# **Conflicts of interest**

None.

# Contributors

All authors contributed to the design of the study, the interpretation of results and article preparation. All authors have approved the final article.

# Acknowledgements

This report is independent research commissioned and funded by the UK Department of Health Policy Research Programme (The 'Listen-up!' project: understanding and helping looked-after young people who self-harm, PRR5-0912-11006). The views expressed in this publication are those of the author(s) and not necessarily those of the Department of Health. The Department of Health had no involvement in the design, data collection, analysis or writing of this report. We would like to thank our participants who generously gave their time, our advisory group of young people and staff from CAMHS, Social Care and Harmless who

worked with us to recruit young people to the study.

# Appendix A. Supporting information

Supplementary data associated with this article can be found in the online version at http://dx.doi.org/10.1016/j.jad.2016.07.004.

#### References

- Bakeman, R., Gottman, J.M., 1997. Observing Interaction: An Introduction to Sequential Analysis. Cambridge University Press, Cambridge.
- Beale, D., Cox, T., Clarke, D.D., Lawrence, C., Leather, P., 1998. Temporal architecture of violent incidents. J. Occup. Health Psychol. 3, 65–82.
- Bergen, H., Hawton, K., Waters, K., Cooper, J., Kapur, N., 2010. Epidemiology and trends in non-fatal self-harm in three centres in England, 2000 to 2007. Br. J. Psychiatry 197, 493–498.
- Biddle, L., Cooper, J., Owen-Smith, A., Klineberg, E., Bennewith, O., Hawton, K., Gunnell, D., 2013. Qualitative interviewing with vulnerable populations: individuals' experiences of participating in suicide and self-harm based research. J. Affect. Disord. 145, 356–362.
- Cole-King, A., Green, G., Gask, L., et al., 2013. Suicide mitigation: a compassionate approach to suicide prevention. Adv. Psychiatr. Treat. 19, 276–283.
- Colgan, P.W., Smith, T.J., 1978. Multidimensional contingency table analysis. In: Colgan, P.W. (Ed.), Quantitative Ethology. Wiley, New York.
- Daine, K., Hawton, K., Singaravelu, V., Stewart, A., Simkin, S., Montgomery, P., 2013. The power of the web: a systematic review of studies of the influence of the internet on self-harm and suicide in young people. PLoS One 8, e77555. http://dx.doi.org/10.1371/journal.pone.0077555.
- DeBoard Marion, S., Touchette, P.E., Sandman, C.A., 2003. Sequential analysis reveals a unique structure for self-injurious behaviour. Am. J. Ment. Retard. 108 (5), 301–313.
- Dimeff, L.A., Koerner, K., 2007. Overview of dialectical behavior therapy. In: Dimeff, L.A., Koerner, K. (Eds.), Dialectical Behavior Therapy in Clinical Practice: Applications Across Disorders and Settings. Guilford Press, New York, pp. 1–18.
- Edmondson, A.J., Brennan, C.A., House, A.O., 2016. Non-suicidal reasons for self-harm: a systematic review of self-reported accounts. J. Affect. Disord. 191, 109–117.
- Faraone, S.V., Dorfman, D.D., 1987. Lag sequential analysis: robust statistical methods. Psychol. Bull. 101, 312323.
- Ferguson, E., Cox, T., 1993. Exploratory factor analysis: a users guide. Int. J. Sel. Assess. 1, 84–94.
- Fossi, J.J., Clarke, D.D., Lawrence, C., 2005. Bedroom rape: sequences of sexual behavior in stranger assaults. J. Interpers. Violence 20, 1444–1466.
- Fox, K.R., Franklin, J.C., Ribeiro, J.D., Kleiman, E.M., Bentley, K.H., Nock, M.K., 2015. Meta-analysis of risk factors for nonsuicidal self-injury. Clin. Psychol. Rev. 42, 156–167. http://dx.doi.org/10.1016/j.cpr.2015.09.002.
- Glazebrook, K., Townsend, E., Sayal, K., 2015. The role of attachment style in predicting repetition of adolescent self-harm: a longitudinal study. Suicide and Life-Threatening Behavior 45 (6), 664–678. http://dx.doi.org/10.1111/sltb.12159.
- Gottman, J.M., 1979. Marital Interaction: Experimental investigations. Academic Press, New York.
- Gratz, K.L., 2001. Measurement of deliberate self-harm: preliminary data on the deliberate self-harm inventory. J. Psychopathol. Behav. Assess. 23 (4), 253–263.
- Haw, C., Hawton, K., Houston, K., Townsend, E., 2001. Psychiatric and personality disorders in deliberate self-harm patients. Br. J. Psychiatry 178, 48–54.
- Hawton, K., Bergen, H., Casey, D., Simkin, S., Palmer, B., Cooper, J., Kapur, N., Horrocks, J., House, A., Lilley, R., Noble, R., Owens, D., 2007. Self-harm in England: a

- tale of three cities. Multicentre study of self-harm. Soc. Psychiatry Psychiatr. Epidemiol. 42 (513–521). http://dx.doi.org/10.1007/s00127-007-0199-7.
- Hawton, K., Bergen, H., Cooper, J., Turnbull, P., Waters, K., Ness, J., Kapur, N., 2015. Suicide following self-harm: findings from the multicentre study of self-harm in England, 2000–2012. J. Affect. Disord. 175, 147–151.
- Hawton, K., Cole, D., O' Grady, J., Osborn, M., 1982. Motivational aspects of deliberate self-poisoning in adolescents. Br. J. Psychiatry 141, 286–291.
- Hawton, K., Saunders, K.E., O'Connor, R.C., 2012. Self-harm and suicide in adolescents. Lancet 379, 2373–2382. http://dx.doi.org/10.1016/S0140-6736(12) 60322-60325.
- Joiner, T., 2005. Why People Die by Suicide. Harvard University Press, United States of America.
- Joiner, T., Van Orden, K., Witte, T., Selby, E., Ribeiro, J., Lewis, R., Rudd, M.D., 2009. Main predictions of the interpersonal-psychological theory of suicidal behavior: empirical tests in two samples of young adults. J. Abnorm. Psychol. 118 (3), 634–646.
- Klonsky, E.D., May, A.M., 2014. Differentiating suicide attempters from suicide ideators: a critical frontier for suicidology research. Suicide Life-Threat. Behav. 44, 1–5.
- Lawrence, C., Fossi, J.J., Clarke, D., 2010. A sequential examination of offenders' verbal strategies during stranger rapes: the influence of location. Psychol. Crime Law 16. 381–400.
- Linehan, M.M., 1993. Cognitive-Behavioral Treatment of Borderline Personality Disorder. Guilford Press, New York.
- May, A.M., Klonsky, E.D., 2016. What distinguishes suicide attempters from suicide ideators? A meta-analysis of potential factors. Clin. Psychol.: Sci. Pract., In press
- Milner, A., Hjelmeland, H., Arensman, E., De Leo, D., 2013. Social-environmental factors and suicide mortality: a narrative review of over 200 articles. Sociol. Mind 3, 137–148.
- Nock, M., 2009. Why do people hurt themselves? New insights into the nature and functions of self-injury. Current Directions in Psychological Science 18 (2), 78–83.
- O'Connor, R.C., 2011. The integrated motivational-volitional model of suicidal behavior. Crisis 32, 295–298.
- O'Connor, R.C., Rasmussen, S., Miles, J., Hawton, K., 2009. Deliberate self-harm in adolescents: self-report survey in schools in Scotland. Br. J. Psychiatry 194, 68–72
- O'Connor, R.C., Rasmussen, S., Hawton, K., 2012. Distinguishing adolescents who think about self-harm from those who engage in self-harm. Br. J. Psychiatry 200 (4), 330–335.
- Owens, D., Horrocks, J., House, A., 2002. Fatal and non-fatal repetition of self-harm: systematic review. Br. J. Psychiatry 181, 193.
- Sharpe, T., Koperwas, J., 2003. Behavior and sequential analyses. Sage, London. Sinclair, J., Green, J., 2005. Understanding resolution of deliberate self-harm: qualitative interview study of patients' experiences. BMJ 330, 1112.
- Slee, N., Arensman, E., Garnefski, N., Spinhoven, P., 2007. Cognitive behavioural therapy for deliberate self-harm. Crisis 28 (4), 175–182.
- Townsend, E., 2014. Self-harm in young people. Evid.-Based Ment. Health . http://dx.doi.org/10.1136/eb-2014-101840.
- Townsend, E., Hawton, K., Altman, D.G., Arensman, E., Gunnell, D., Hazell, P., House, A., Van Heeringen, K., 2001. The efficacy of problem-solving treatments after deliberate self-harm: meta-analysis of randomised controlled trials with respect to depression, hopelessness and improvement in problems. Psychol. Med. 31, 979–988.
- Wadman, R., Clarke, D., Sayal, K., Vostanis, P., Armstrong, M., Harroe, C., Majumder, P., Townsend, E., 2016. An interpretative phenomenological analysis of the experience of self-harm repetition and recovery in young adults. J. Health Psychol. http://dx.doi.org/10.1177/1359105316631405, Published online before print March 6, 2016
- Williams, M., 1997. Suicide and Attempted Suicide. Penguin, London.