# **Current Biology**

Higher fundamental frequency in bonobos is explained by laryngeal morphology, not body size --Manuscript Draft--

| Manuscript Number:    | CURRENT-BIOLOGY-D-18-00853R1   |  |  |  |  |
|-----------------------|--|--|--|--|--|
| Full Title:           | Great ape with a tiny voice: higher fundamental frequency in bonobos is explained by laryngeal morphology, not body size |  |  |  |  |
| Article Type:         | Correspondence   |  |  |  |  |
| Corresponding Author: | Cathy Crockford<br>GERMANY   |  |  |  |  |
| First Author:         | Sven Grawunder   |  |  |  |  |
| Order of Authors:     | Sven Grawunder   |  |  |  |  |
|                       | Cathy Crockford  |  |  |  |  |
|                       | Zanna Clay   |  |  |  |  |
|                       | Ammie Kalan  |  |  |  |  |
|                       | Jeroen Stevens   |  |  |  |  |
|                       | Alex Stoessel  |  |  |  |  |
|                       | Gottfried Hohmann, PhD   |  |  |  |  |

# Great ape with a tiny voice: higher fundamental frequency in bonobos is explained by laryngeal morphology, not body size.

Sven Grawunder<sup>1,8,9</sup>, Cathy Crockford<sup>1,10</sup>, Zanna Clay<sup>2</sup>, Ammie K. Kalan<sup>1</sup>, Jeroen M.G. Stevens<sup>3,4</sup>, Alexander Stoessel <sup>5,6,7</sup>, \*Gottfried Hohmann<sup>1</sup>

Corresponding authors: Gottfried Hohmann, Catherine Crockford

\*Lead Contact

### In brief

A unique case of positive selection for high voices in both sexes of bonobo? Bonobos have loud calls with nearly double the fundamental frequency and half the vocal length of those of their sister species, chimpanzee, for males and females. Results show partial support of the self-domestication hypothesis.

Acoustic signals, shaped by natural and sexual selection, give insight into ecological and social selection pressures (e.g. Charlton and Reby 2016). Examining acoustic signals together with morphology can be particularly revealing. But this approach has rarely been applied to examine selection pressures in primates, where clues to the evolutionary trajectory of human communication may be found. Across vertebrate species, a close relationship exists between body size and acoustic parameters, such as formant dispersion and fundamental frequency (f0). Deviations from this acoustic allometry usually produce calls with a lower f0 than expected for the body size, often due to morphological adaptations in the larynx or vocal tract (Charlton et al. 2013). An unusual example of an obvious mismatch between fundamental frequency and body size occurs in humans' two closest living relatives, bonobos (*Pan paniscus*) and chimpanzees (*Pan troglodytes*). Although these two ape species overlap in body size (Morbeck and Zilhman 1989), bonobo calls have a strikingly higher f0 than corresponding calls from chimpanzees (de Waal 1988).

Here, we compare acoustic structures of calls from bonobos and chimpanzees in relation to their laryngeal morphology. Most populations of bonobos live in lowland forests of the central Congo basin whereas chimpanzees inhabit diverse habitats from dense lowland forest to open riverine forest and dry savannah.

To assess the extent of between-species differences in f0 we analyzed loud calls with the highest and lowest f0 for each species (high hoots and low hoots of bonobos, pant hoots and roars of chimpanzees) recorded from wild populations of both species (Table S1, Figure S1). Using linear mixed models to test for species and sex differences in the maximum f0 of calls, we found that bonobo vocalizations were close to one octave higher than corresponding chimpanzee calls (full vs null model results:  $\chi 2 = 176.73$ , df = 3, p<0.0000; Fig. 1, S2 and Table S2). In addition, sex differences were evident in the maximum f0 in chimpanzee but not bonobo calls, with chimpanzee males having a higher f0 than females (Fig. S3 and Table S2).

Across species, the strongest determinant of f0 is vocal fold length (Garcia et al. 2017; Titze et al. 2016). We measured the total vocal fold length tVFL, and effective vocal fold length eVFL (i.e. the anterior membranous portion of the VF that oscillates during vocalization) of larynxes from bonobos (N=7) and chimpanzees (N=7), obtained from zoo facilities (Fig. 1, Table S3) and compared them using unpaired two-tailed ttests. We derived morphometric measures from post mortem  $\mu$ CT scans of extracted larynxes (N=12), or from full body scans (N=2) acquired with a medical CT device. In bonobos, total vocal fold length as well as effective vocal fold length were significantly shorter than those of chimpanzees (tVFL bonobo 22.5 mm ±2.65 mm *versus* tVFL chimpanzee 33.7 ± 2.54, t(12)=8.1, p<0.001; eVFL bonobo 15.7 mm ±2.00 mm *versus* eVFLL26.8 mm ±2.67 mm, t(11)=8.5, p<0.001).

Yet, eVFL:tVFL ratios were similar in both species (p=0.083) which implies there are no significant shape differences in vocal fold anatomy. The f0 of a call is largely defined by the eVFL, the shorter the eVFL found in bonobos corresponds well with the higher f0, and both measures deviate markedly from the corresponding values of chimpanzees. Given that the relationship between f0 and VFL of other African apes is similar to that of the chimpanzees in our study (Garcia et al. 2017) suggests that the highf0 and the short vocal fold length of bonobos are derived traits.

Our results do not support several hypotheses that might account for species differences in f0. First, differences are unlikely a result of selection for efficient sound propagation in forest habitats where transmission of low f0 calls is more efficient than calls with a high f0 (Morton 1977). Whilst chimpanzees and bonobos both live in dense forest habitats, chimpanzees live also in more open habitat. However, across populations, chimpanzees do not show dramatic differences in maximum f0 (Mitani et al. 1992). Second, it has been proposed that loud calls with a high f0 may signal physical strength and endurance in males (Titze and Riede 2010). While strength may explain sex differences in loud calls of chimpanzees (Fedurek et al. 2016), where male calls reach a higher f0 than female calls (Fig. S3, Table S2), the f0 in corresponding bonobo calls is similar for males and females (Fig. S3; Table S2), suggesting that in bonobos signaling physical strength is not a sexually-selected trait.

The high f0 vocalizations and shorter larynxes in bonobos show partial consistency with the selfdomestication hypothesis, which implies the retention of juvenile traits and which has recently been applied to bonobos (Hare et al. 2012). However, in bonobos, high f0 is equally prominent in females and males, suggesting selection for high f0 has occurred in both sexes. Predictions of the self-domestication hypothesis may thus actually apply to both sexes. While acoustic body size exaggeration is well documented in various taxa of vertebrates, including primates (Garcia et al. 2017), the results of our study are novel in representing a case of positive selection for signaling diminution.

Our results show that high f0 calls in both male and female bonobos correspond to short vocal fold length and cannot be fully explained by acoustic hypotheses of environmental influence, sexual selection nor the self- domestication hypothesis. Future studies will need to determine what females and males gain from signalling with a high f0. One possibility is that high f0 determines physical strength and endurance in both sexes and that this gives individuals an advantage when communicating within or between groups, and may facilitate co-dominance between males and females. If this was the case, achieving higher f0 through strength implies the use of greater lung capacity. We suggest that reducing the size of the VFL to achieve higher f0 more likely mimics juvenile vocal quality. We suggest another possibility. Bonobos of both sexes are noticeably more tolerant and less violent to conspecifics than chimpanzees, both within and between groups. Thus, the high f0 may signal social tolerance or appeasement within and between groups.

#### References

- (1) Charlton BD, Reby D (2016) The evolution of acoustic size exaggeration in terrestrial mammals. Nat Com DOI:10.1038/ncomms12739
- (2) Charlton BD, Frey R, McKinnon AJ, Fritsch G, Fitch WT, Reby D (2013). Koalas use a novel vocal organ to produce unusually low-pitched mating calls. Cur Biol 23 R1035-R1036
- (3) de Waal FBM (1988). The communicative repertoire of captive bonobos (*Pan paniscus*), compared to that of chimpanzees. Behaviour 106: 183-251
- (4) Garcia M, Herbst CT, Bowling DL, Dunn JC, Fitch WT (2017). Acoustic allometry revisited: morphological determinants of fundamental frequency in primate vocal communication. Sci Rep DOI:10.1038/s41598
- Mitani JC, Hasegawa T, Gros-Louis J, Marler P, Byrne R (1992). Dialects in wild chimpanzees? Am J Primatol 27:233-243. (5)
- (6) Morbeck ME, Zihlman AL (1989). Body size and proportions in chimpanzees, with special reference to Pan troglodytes schweinfurthii from Gombe National Park, Tanzania. Primates 30:369-382
- (7) Morton ES (1977). On the occurance and significance of motivation-structural rules in some bird and mammal sounds. Am Nat 111:855-869(7)
- (8) Titze IR, Riede T (2010). A cervid vocal fold model suggests greater glottal efficiency in calling at high frequencies. PLoS Comp Biol Vol 6(8), e1000897
- (9) Titze I, Riede T, Mau T (2016). Predicting achievable fundamental frequency ranges in vocalization aross species. PLoS Comput Biol. 2016 Jun 16;12(6):e1004907. doi: 10.1371/journal.pcbi.1004907. eCollection 2016 Jun.
- (10) Fedurek, P., Slocombe, K. E., Enigk, D. K., Thompson, M. E., Wrangham, R. W., & Muller, M. N. (2016). The relationship between testosterone and long-distance calling in wild male chimpanzees. Behavioral ecology and sociobiology, 70(5), 659-672.
- (11) Hare B, Wobber V, Wrangham R (2012). The self-domestication hypothesis: evolution of bonobo psychology is due to selection against aggression. Animal Behav. 83:573-585.

# Author affiliations

<sup>1</sup> Department of Primatology, Max-Planck-Institute for Evolutionary Anthropology, Leipzig, Germany

<sup>2</sup> Durham University, Dept. Psychology, UK

<sup>3</sup> Centre for Research and Conservation, Royal Zoological Society of Antwerp, Antwerp, Belgium

<sup>4</sup> Behavioral Ecology and Ecophysiology Group, University of Antwerp, Wilrijk, Belgium

<sup>5</sup> Department Human Evolution, Max-Planck-Institute for Evolutionary Anthropology, Leipzig, Leipzig, Germany

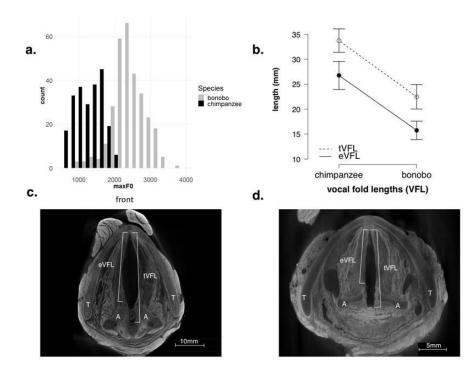
<sup>6</sup> Institute for Zoology and Evolutionary Research, Friedrich Schiller University Jena,

<sup>7</sup> Department of Archaeogenetics, Max Planck Institute for the Science of Human History, Jena, Germany

<sup>8</sup> Department of Human Behavior, Ecology and Culture, Max-Planck-Institute for Evolutionary Anthropology, Leipzig, Germany <sup>9</sup> Department of Linguistics, Kiel University, Kiel, Germany

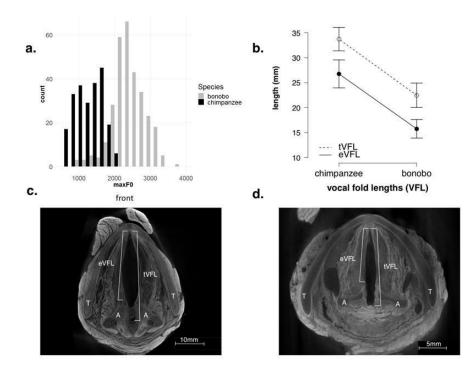
<sup>10</sup> Tai Chimpanzee Project, Centre Suisse de Recherches Scientifiques, Cote d'Ivoire

**Figure 1. Comparison of chimpanzee and bonobo vocalizations and vocal folds.** a) distribution of maximum fundamental frequency values for chimpanzees and bonobos; b) Measures of vocal fold length (VFL) per species: mean of total VFL (tVFL) and effective (anterior membranous) VFL (eVFL) with error bars showing a 95% confidence interval; c) Vocal folds shown in a transverse CT scan for female chimpanzee KAI and d) female bonobo JAS. Labels indicate the arytenoid cartilages (A) and the thyroid cartilage (T).



Figure

**Figure 1. Comparison of chimpanzee and bonobo vocalizations and vocal folds.** a) distribution of maximum fundamental frequency values for chimpanzees and bonobos; b) Measures of vocal fold length (VFL) per species: mean of total VFL (tVFL) and effective (anterior membranous) VFL (eVFL) with error bars showing a 95% confidence interval; c) Vocal folds shown in a transverse CT scan for female chimpanzee KAI and d) female bonobo JAS. Labels indicate the arytenoid cartilages (A) and the thyroid cartilage (T).



# Great ape with a tiny voice: higher fundamental frequency in bonobos isexplainedbylaryngeal morphology, notbodysize.

Sven Grawunder<sup>1</sup>, Cathy Crockford<sup>1</sup>, Zanna Clay<sup>2</sup>, Ammie K. Kalan<sup>1</sup>, Jeroen M.G. Stevens<sup>3</sup>, Alexander Stoessel<sup>4,5</sup>, Gottfried Hohmann<sup>1</sup>

## Supplementary information

### Methods

## (1) Sound recordings of loud calls

We included bonobos and chimpanzees from different field sites with existing audio recordings. To consider the variation of spectral distribution of the vocal repertoires of both species, we selected loud calls that are representative of the highest fundamental frequency (the bonobo high hoot and the chimpanzee pant hoot) as well as a loud call representing one of the lowest fundamental frequency (low hoot of bonobos and roars of chimpanzees). We followed Mitani and Gros-Louis (1995) to identify acoustic features likely to discriminate well between the species-typical loud calls, the bonobo high hoot and the chimpanzee pant hoot.

*Study sites, subjects, audio recordings*: Audio recordings of bonobo calls came from the Eyengo community at Lomoko (21°05'E, 00°50'N) collected by GH between 1990 and 1996, and from the West community at Lui Kotale (2°45.610'S, 20°22.723'E) collected by ZC in 2013 and 2014. At both sites, bonobos were fully habituated to the presence of researchers and recordings were made from close distances of 7-20m. The Lomako forest is characterised by terra firma with some swamp forest (Boubli et al 2004 whereas the LuiKotale forest includes also otherforest types such as natural secondary, temporarily and permanently inundated forest (Fruth 2011). Both sites are low altitude areas receiving high rainfall and moderate seasonal variation in climate (for Lomako see Boubli et al. 2004, for LuiKotale see Hohmann et al 2006, and Beaune et al. 2013). Calls from bonobos included those recorded during focal follows or ad libitum recordings. Bonobos emit loud calls in various contexts making context assignment often difficult (Hohmann and Fruth 1994, .Schamberg et al. 2016). At both sites, emission of loud calls increases in the late afternoon when dispersed party members coordinate their travel. The recordings from Lomako are biased to this time. However at LuiKotale, calls were collected more evenly throughout the day between dawn and dusk.

Chimpanzees calls were recorded from four communities of *Pantroglodytes verus*, in the Tai Forest, lvory Coast (see Boesch and Boesch-Achermann 2000 for geographic and climate details) between 1998-2001 (Period 1 by CC and Ilka Herbinger) and between 2011-2012 (Period 2 by Ammie Kalan), from individuals habituated to human presence. For the female analysis, due to low numbers of recordings for female pant hoots in Tai, we included female pant hoots from a second population, Sonso community, Budongo Forest, Uganda (*Pan troglodytes schweinfurthii*) collected by CC from 2008-2010 (see Reynolds 2005 for geographic and climate details). Likewise, due to the low rates at which all chimpanzees, especially females, produce low frequency roars, this analysis was conducted on male calls

only, and included roars from males from both Tai and Sonso communities. Tai Forest is a high rainfall, low altitude, mainly primary forest habitat whilst Budongo Forest is mid rainfall, higher altitude, secondary forest. The chimpanzees in all populations in this study are wholly forest-dwelling, suggesting that any acoustic adaptation to habitat will have been shaped by the tropical forest environment.

All calls were recorded ab libitum when the identity and context of calling could be clearly identified. To limit variability of pant hoot climax screams, CC selected those produced only during one context (travelling). Roars were included from two contexts: travel and intergroup encounter.

We included pant hoots from 18 male bonobos (N = 160 total male bonobo calls) and 16 male chimpanzees (N = 120 total male chimpanzee calls). For the analyses including females, we included 23 female bonobos (N = 143 total female bonobo calls) and 29 female chimpanzees (N = 105 total female chimpanzee calls). See **Table S1** for distribution of calls across groups and individuals.

| Species                 | Bonob<br>os | IC<br>s | <u> </u>     |           | Chim<br>es | panze  |        |    | IDs | Calls/I<br>D |
|-------------------------|-------------|---------|--------------|-----------|------------|--------|--------|----|-----|--------------|
| Group                   | Lomak<br>o  | LK      |              | Nort<br>h | Sout<br>h  | Middle | 5      | r  | ;0  |              |
|                         |             |         |              |           |            |        |        |    |     |              |
| Males:                  |             |         |              |           |            |        |        |    |     |              |
| High hoot/Pant          | 86          | 75 18   | ~            | 25        | 48         | 34     | 3<br>0 | -  | 17  | 9.1±8.       |
| hoot<br>Low hoots/Roars | 32          | 14 13   | 6<br>3 2±2.3 | 1         | 6          | -      | 1      | 15 | 10  | 5<br>1±1.47  |
|                         |             |         |              |           |            |        |        |    |     |              |
| Females:                |             |         |              |           |            |        |        |    |     |              |
| High hoot/Pant<br>hoot  | 94          | 49 24   | 6±3.3        | 65        | -          | 3      | -      | 37 | 29  | 3.6±2.<br>6  |

### Table S1. Distribution of calls across species, groups and individuals.

Legend: LK: Lui Kotale; Guir: Guiroutou. Chimpanzees: *P. t. versus*: Tai Forest Groups: north, south, middle, Guiroutou; *P. t. schweinfurthii*: Budongo Forest Group: Sonso. IDs: number of individuals that have contributed calls; Calls/ID: mean±SD calls per individual.

## (2) Acoustic analysis

We selected single call elements from the respective long calls with little background noise and without overlap from conspecific vocalisations. Loud calls are emitted as bouts with multiple units and for this comparison we selected one call unit per long call. In bonobos, high hoots are often introduced with whistles that have a higher fundamental frequency than high hoots (Schamberg et al. 2016). For this analysis, we selected the first unit of high hoot within a bout which tends to be lower in frequency than the following units (Hohmann and Fruth 1994). In chimpanzee panthoots, the f0 varies considerably within call bouts (Riede et al. 2007). We selected the climax scream with the highest fundamental frequency in each recording. Thus, whilst our selection criteria for calls across species was not identical, if anything it should minimize rather than accentuate species differences in f0, thus making our calculation of species, in chimpanzees, the roar, and in bonobos the low hoot call. As this call is rare in females of both species, this analysis was limited to males (**Fig. S1**).

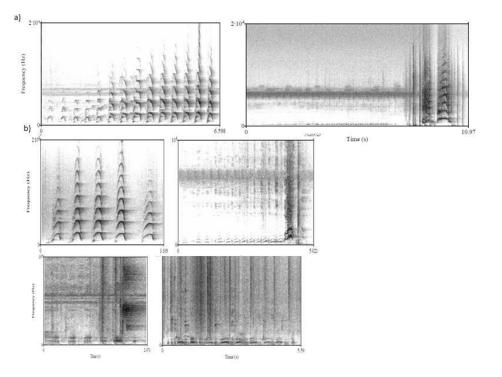
Sound recordings at Lomako were taken at a distance between 5 and 20 m, using a Sony tape recorder (DAT PCM-2000), Sennheiser directional microphone (ME88, module K3N), and Sony audio tapes (DT-60P). Audio-recordings were analyzed with a FFT digital real-time analyzer (MEDAV MOSIP 2000N-2.5) using a Hanning 512 window and a 10-kHz frequency scale. Measures of the fundamental frequency



were made on a 5-kHz scale with a Hanning 512 window, providing a sampling rate of 12.8 kHz and a frequency resolution of 25 Hz.

Sound recordings from LuiKotale bonobos were taken at distances of 7–20 m using a Marantz PMD661 solid-state recorder and a Sennheiser MKH816T directional microphone and (Microphone frequency response: 50–20,000 Hz, ±3.5 dB; sampling rate of 44.1 kHz, 16 bits accuracy). Structural analyzes were conducted with Praat acoustic analysis software (v6.0.16; Boersma & Weenink 2006) optimized for voice analysis with a Gaussian window, analysis window length 0.05s, 250 frequency steps, dynamic range 70 dB, 10kz frequency scale with a spectrogram view window 0–10 kHz). We performed pitch analysis using a script (SourceEditor) written by M. Owren (personal communication), and verified the generated values using the harmonic cursor. Spectral measurements were taken from the fundamental frequency (f0).

# $\label{eq:spectrograms} Figure {\tt S1.Spectrograms} showing typical examples of loud call types from each species and sex used in the analysis.$



Legend: Bonobo loud calls (left) and chimpanzee loud calls (right): a) bonobo male high hoots and chimpanzee male pant hoot climax respectively; b) bonobo female high hoot and chimpanzee female pant hoot climax respectively; c) bonobo male low hoot and chimpanzee male roars. a) frequency windows of 20,000Hz; b) and c) frequency windows of 10,000 Hz. Time (s) is shown on each X axis. For chimpanzee male and female calls in a) and b) the last vocal element is the climax element in each case (also visible are other phases of the pant hoot- the initial build up phase and then buttress drums overlapping with the climax phase in each case).

# (3) Statistical Analysis

To determine the discriminatory impact of species and sex differences on variation in the maximum fundamental frequency (f0), we ran linear mixed models for both high and low frequency loud calls. The



acoustic variable was the response variable in each model. The test predictor was species or sex. To control for the model containing more than one call per individual, individual identity was entered as a random factor (Schielzeth & Forstmeier 2009). To control for variation that may occur from individuals belonging to different groups, we also entered group as a random factor. Another reason to control for variation at the group level is that for some groups the acoustic measures were derived using slightly different methods. We used LMMs with Gaussian error structure and identity link using R version 3.2.5 (Team RC 2017) and function glmer of the package lme4 (Bates et al. 2014). We tested the significance of each fixed effect by comparing the full model (comprising all fixed and random effects) with a respective reduced model (not comprising the test predictor) using likelihood ratio tests (Dobson 2002). We only considered model estimates if the full-null model comparison was significant. We assessed model stability for all models by excluding the random effects one at a time and then comparing the estimates for these data with those for the full data set. This showed no influential subjects or groups.

| Predictor variable            | Bonob<br>B | 0   | Chimp     | )       | ß               | SE        | x2        | р           |
|-------------------------------|------------|-----|-----------|---------|-----------------|-----------|-----------|-------------|
|                               | -<br>mean  | sd  | C<br>mean | sd      |                 |           |           |             |
| High Hoots/Pant hoot s        | creams     |     |           |         |                 |           |           |             |
| Across Species:               |            |     |           |         |                 |           |           |             |
| Maximum F0 (Hz)               | 2478       | 466 | 1488      | 29<br>0 |                 |           |           |             |
| Intercept                     |            |     |           |         | 2401            | 122       | -         | -           |
| Species<br>(chimpanzee)       |            |     |           |         | -1380           | 139.<br>4 | 19.9      | <0.000<br>0 |
| Sex (male)                    |            |     |           |         | 118.3           | 70.3      | 2.7       | 0.099       |
| Bonobo only                   |            |     |           |         |                 |           |           |             |
| Intercept                     |            |     |           |         | 2421.<br>7      | 51        | -         | -           |
| Sex (male)                    |            |     |           |         | 82.2            | 73.7      | 1.12      | 0.54        |
| Chimpanzee only               |            |     |           |         |                 |           |           |             |
| Intercept                     |            |     |           |         | 887.2           | 75.6      | -         | -           |
| Sex (male)                    |            |     |           |         | 479.1           | 79        | 23.1      | <0.000<br>0 |
| <u>Low Hoots and</u><br>Roars |            |     |           |         |                 |           |           |             |
| Max F0                        | 425        | 86  | 289       | 49      |                 |           |           |             |
| Intercept                     |            |     |           |         | 427.3<br>1      | 18.2<br>9 |           |             |
| Species<br>(chimpanzee)       |            |     |           |         | -<br>127.9<br>8 | 28.5<br>8 | -<br>4.48 | 0.0001      |

Table S2. LMMs showing species and sex differences with respect to maximum fundamental frequency for high and low frequency loud calls.

~

Acoustic variables approximated normal distributions without requiring transformation. Full v null model results: High hoots and Pant hoot climax screams Maximum F0: 1) across species: Max F0:  $\chi^2 = 176.73$ , df = 3, p<0.0000; 2) Bonobos only:  $\chi^2 = 1.24$ , df = 2, p<0.543; Chimpanzees only:  $\chi^2 = 26.57$ , df = 2, p<0.0000. Subject and group identity were included as random factors in each model.

Low Hoots and Roars: Max F0:  $\chi 2 = 13.97$ , df = 1, p < 0.0000; Call Duration:  $\chi 2 = 0.45$ , df = 1, p = 0.5. Bold indicates P values below 0.05.

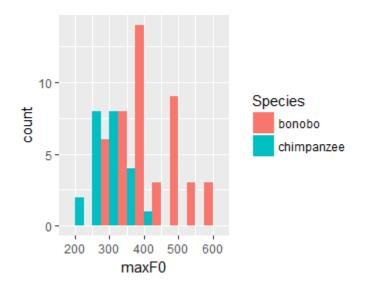
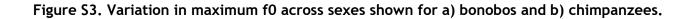
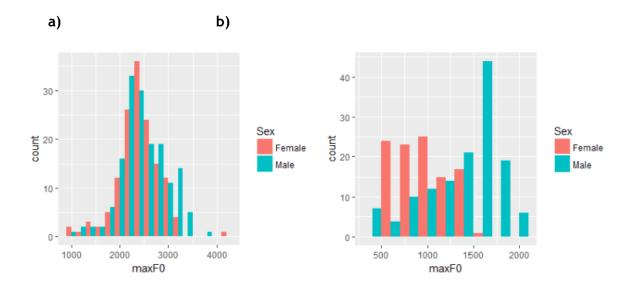


Figure S2. Low f0 loud calls comparison between bonobos (low hoots) and chimpanzees (roar).





## (4)Laryngeal Morphology

We selected parameters based on their putative functional relevance for registers (Figure 1). The cardinal parameter that has an immediate effect on register is the effective vocal fold (VF) length, that is, the anterior membranous portion of the VF (mVF). The anterior membranous VF length determines the effective oscillating tissue mass (Titze, 2000). Following similar studies on human larynx morphology e.g. by Eckel et al. (1994) and Jotz (2014) we included anterior and posterior vocal fold length as length of the entire glottis. Vocal fold length measures were taken always in the transverse plane with

reference to the base of the arytenoid cartilage as level between *processus vocalis* and insertion at the interior thyroid wall.

# (4) Subjects and samples

Analyses of laryngeal morphology are based on data from corpses of 7 chimpanzees (3 male/4 female) and 7 bonobos (5 male/2 female). Measures were taken either from samples that were stored frozen in the collections of the respective zoo facility, or from scans that had been produced by the zoo for other purposes. After extraction of the larynxes and before scanning, they were stored in Bouin' solution or in 4% Formaldehyd. All measurements were done by means of the *Avizo* visualization software (version 9.3 by FEI Visualization Sciences Group). If available the measures were taken from both sides (left/right), repeated twice for consistency and averaged over all for providing one measure per specimen.

| Individual | Species     | Sex    | Provenance   | Weight (kg) | Age (years) |
|------------|-------------|--------|--------------|-------------|-------------|
| HER        | Paniscus    | female | Stuttgart    | 35.5        | 38.00       |
| JAS        | Paniscus    | female | Planckendael | 26.7        | 8.00        |
| KAK        | Paniscus    | male   | Twycross     | 43.0        | 36.00       |
| KID        | Paniscus    | male   | Planckendael | 35.0        | 25.00       |
| KIR        | Paniscus    | male   | Romagne      | NA          | 24.00       |
| LUD        | Paniscus    | male   | Frankfurt    | 53.3        | 32.00       |
| LUS        | Paniscus    | male   | Wuppertal    | 42.0        | 34.00       |
| BRI        | Troglodytes | female | Leipzig      | 60.7        | 49.00       |
| СНО        | Troglodytes | female | Twycross     | 41.0        | 46.00       |
| KAI        | Troglodytes | female | Planckendael | NA          | 27.00       |
| NIK        | Troglodytes | female | Gossau       | NA          | NA          |
| FLI        | Troglodytes | male   | Planckendael | NA          | 45.00       |
| KAR        | Troglodytes | male   | Magdeburg    | 34.9        | 37.00       |
| MON        | Troglodytes | male   | Twycross     | 59.0        | 21.11       |

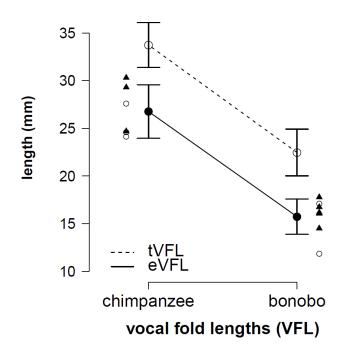
### Table S3. Information on the subjects used in this study.

Legend: Figures in the second last column are mean values of adult body weight (in kg) that were taken prior to the death and represent body weights when subjects were in healthy conditions. Figures in the last column refer to the chronologic age (in full years) of the subject at the time of death, or at the time when the scan was taken.

For specimens KAR and NIK, we used full body scans (voxel size 1mm) which were taken for medical care reasons. With the exception of one subadult female bonobo (JAS), all remaining subjects were adult when they died (age at time of scan:  $32.47 \pm 11.4$  yrs). Out of the 14 specimens available for this study, 11 scans were carried out on *post mortem* excised larynxes as 3D micro-CT-scans (18-42µm resolution) using *diondo d3* at MPI EVA, Leipzig.



Figure S4. Vocal fold length by sex per species. Same plot as shown in Fig. 1, here with individual eVFL measures illustrated in addition: Black triangles: males. Open circles: females.



### (5) Statistical Analysis

The current sample size allows only for statistical testing at the species level. The distribution of total VFL values in chimpanzees (33.7±2.54 mm) seems to be concordant with that presented by Garcia et al. (2017), although their specimen (38.25mm) appears at the upper tail of our sample. After visual checking for normality, mean comparisons were done by means of an unpaired Students t-test assuming similar variance based on Levene test. In order to adjust for multiple testing we report adjusted p-values using the family-wise error rate correction by Bonferroni, i.e. division by number of tests. (s. Table S3).

| Measure | df | Chimp<br>mean | chimp<br>sd | bonobo<br>mean | bonobo<br>sd | t value | adj p-val |
|---------|----|---------------|-------------|----------------|--------------|---------|-----------|
| eVFL    | 11 | 26.8          | 2.67        | 15.7           | 2.00         | 8.501   | < 0.001   |
| tVFL    | 12 | 33.7          | 2.54        | 22.5           | 2.65         | 8.122   | < 0.001   |

### References

Bates D, Maechler M, Bolker B, Walker S (2014). Ime4: Linear mixed-effects models using Eigen and S4. R package version 1.1-5

Beaune D, Bretagnolle F, Bollache L, Bourson C, Hohmann G, Fruth B)2013). Ecological services performed by the bonobo (Pan paniscus) : seed dispersal effectiveness in tropical forest. J Trop Ecol 29:367-380

Boersma P, Weenink D (2006) *Praat*: doing phonetics by computer (Version 4.3.01) [Computer *program*]

Boesch C, Boesch-Achermann (2000). The Chimpanzees of the Tai Forest Behavioral Ecology and Evolution. . Oxford University Press

Boubli JP, Eriksson J, Wich S, Hohmann G, Fruth B (2004) Mesoscale transect sampling of trees in the Lomako-Yekokora interfluvium, Democratic Republic of the Congo. Biodiv Conserv 13:2399-2417

Dobson AJ (2002) An introduction to generalized linear models. London, UK: Chapman and Hall. CRC

Eckel, H., Sittel, C., Zorowka, P., & Jerke, A. (1994). Dimensions of the laryngeal framework in adults. *Surgical and Radiologic Anatomy*, *16*(1), 31–36.

Fruth B (2011). The DBD in the Democratic Republic of Congo (DRC): the project "Cuvette Centrale as a reservoir of medicinal plants" in the process of implementation. Curare 34:51-62

Garcia, M., Herbst, C. T., Bowling, D. L., Dunn, J. C., & Fitch, W. T. (2017). Acoustic allometry revisited: morphological determinants of fundamental frequency in primate vocal production. *Scientific Reports*, *7*(1), 10450.

Hohmann G, Fruth B (1994). Structure and use of distance calls in wild bonobos (*Pan paniscus*). Int J Primatol 15:767-782

Hohmann G, Fowler A, Sommer V, Ortmann S (2006). Frugivory and gregariousness of Salonga bonobos and Gashaka chimpanzees: the influence of abundance and nutritional quality of fruit. In Hohmann G, Robbins MM< Boesch C eds) Feeding Evology in Apes and other Primates. , pp123-159

Jotz, G. P., Stefani, M. A., Pereira da Costa Filho, O., Malysz, T., Soster, P. R., & Leão, H. Z. (2014). A Morphometric Study of the Larynx. *Journal of Voice*, *28*(6), 668–672.

Mitani J, Gros-Louis J (1995). Species and sex differences in the screams of chimpanzees and bonobos. Int. J. Primatol. 16: 393-411.

Mundry R, Sommer C (2007) Discriminant function analysis with nonindependent data: consequences and an alternative. Anim Behav 74:965–976

Reynolds V (2005). The Chimpanzees of the Budongo Forest: Ecology, Behaviour, and Conservation. Oxford University Press.

Riede T, Clark Arcadi A, Owren MJ (2007). Nonlinear acoustics in the pant hoots of common chimpanzees (Pan troglodytes): vocalizing at the edge. J Acoust Soc Am 121:1758-1767

Schamberg I, Cheney DL, Clay Z, Hohmann G, Seyfarth RM (2016). Call combinations, vocal exchanges and interparty movement in wild Bonobos. Anim Beh 122:109-116

Schielzeth H, Forstmeier W (2009) Conclusions beyond support: overconfident estimates in mixed models. Behav Ecol, 20, 416-420

Team RC (2017) R: A language and environment for statistical computing. R Foundation for Statistical Computing, Vienna, Austria. 2016 Titze, I. R. (2000) Principles of voice production. National Center for Voice and Speech (2nd Edition).

8

#### Acknowledgements

Sincere thanks go to the staff of the zoos in Frankfurt am Main, Gossau (Walter Zoo), Leipzig, Magdeburg, Planckendael, Romagne (La Vallee de Singes), Stuttgart, Twycross, and Wuppertal for providing access to material for morphometric measures. Collection of audio-recordings in the field was strictly non-invasive and approved by the following authorities: The Ministry of Research and Environment of Côte d'Ivoire, Office Ivorien des Parcs et Reserves, the Ugandan Authorities (UWA, UNCST), and the Institut Congolais pour la Conservation de la Nature (ICCN). We thank the Royal Zoological Society of Antwerp (KMDA/RZSA), the Centre Suisse de Recherches Scientifiques, and the Budongo Conservation Field Station. This paper is number 5 in a series of studies conducted at the University of Antwerp, as part of the Bonobo Morphology Initiative 2016. For help with sample collection, sample preparation, and scanning we thank Jahmaira Archbold, Verena Behringer, Romain David, Barbara Fruth, Ilka Herbinger, Kerstin Mätz-Renzig, Sandra Nauwelaerts, David Plotzki, Isaac Schamberg, Heiko Temming, and Klaus Zuberbühler. We also thank two anonymous referees for their helpful and constructive comments on an earlier draft. The institutional support from Jean-Jaques Hublin and Zief Pereboom is gratefully acknowledged. This research was funded by the Max Planck Society. CC received funding from, the European Research Council (ERC) under the European Union's Horizon 2020 research and innovation programme (Grant Agreement No 679787). The work of GH in Lomako was supported by the Deutsche Forschungsgemeinschaft. ZC received funding from the

L.S.B. Leakey Foundation; the National Geographic Society: Committee for Research and Exploration Grant; the British Academy: Small Research Grants and from private donors associated with the British Academy and the Leakey Foundation.

#### **Author Contributions**

Conceptualization: G.H., S.G., A.S. Investigation: C.C., S.G. Resources: S.G., C.C., A.C., Z.C., A.K.K., J.M.G.S., G.H. Writing: G.H., S.G., C.C., Z.C. A.S, J.M.G.S.. Project administration: J.M.G.S, G.H. Supervision: G.H.

