

Secondary traumatic stress and work ability in death care workers: The moderating role of vicarious posttraumatic growth

Annalisa Grandio, Marco Rizzoo*, Lara Colombo

Department of Psychology, University of Turin, Turin, Italy

* marco.rizzo@unito.it



Check for updates

OPEN ACCESS

Citation: Grandi A, Rizzo M, Colombo L (2023) Secondary traumatic stress and work ability in death care workers: The moderating role of vicarious posttraumatic growth. PLoS ONE 18(7): e0289180. https://doi.org/10.1371/journal. pone.0289180

Editor: Kuo-Cherh Huang, Taipei Medical

University, TAIWAN

Received: February 7, 2023

Accepted: July 12, 2023

Published: July 27, 2023

Copyright: © 2023 Grandi et al. This is an open access article distributed under the terms of the Creative Commons Attribution License, which permits unrestricted use, distribution, and reproduction in any medium, provided the original author and source are credited.

Data Availability Statement: All relevant data are within the paper and its <u>Supporting Information</u> files

Funding: The author(s) received no specific funding for this work.

Competing interests: The authors have declared that no competing interests exist.

Abstract

Death care work consists of dealing with traumatic events frequently, if not daily. This type of exposure is considered characteristic of the profession and can lead to significant negative consequences such as secondary traumatic stress. However, sometimes positive changes can occur as a result of experiencing trauma, which is referred to as vicarious posttraumatic growth. The aim of the present study is to investigate the role of vicarious posttraumatic growth (VPTG) in the relationship between secondary traumatic stress (STS) and work ability (WA) in a sample of 231 death care workers in northern Italy. Regression analysis with interaction was performed using PROCESS. The results showed a negative association between STS and WA and a positive association between VPTG and WA. The interaction between STS and VPTG was also statistically significant. The moderating role of VPTG was partially confirmed by the analysis: at low and moderate VPTG levels, the conditional effect was negative and statistically significant, while at high VPTG, STS exposure had no significant and negative effect on WA, as if VPTG had some kind of protective role against STS. These results provide new insights into the role of VPTG in work environments with daily trauma exposure, such as death care.

Introduction

Death is a fundamental and inevitable aspect of life, yet dealing with it is a difficult task for many. Dealing with death means confronting our finitude as human beings, the uncertainty of how much time we have left, and the awareness of what will happen to the body we have inhabited when we have left it. Professionals in the field of death care are those who, despite the difficulty of the task, take charge of the entire process of caring for the body–from the moment of death to burial/ash scattering–and relieve the bereaved of some of the burden of loss; in this sense, they could be placed under the category of the helping professions.

Death care encompasses several services, including cremation services, funeral services (such as funeral directors, pallbearers), mortuary services (and forensic work) and cemetery services. Workers in all these areas are constantly exposed to the sight of coffins and/or corpses (in various states of decomposition) and the suffering of the bereaved due to the specific nature

of their work [1–7]. Overexposure to trauma and narratives of traumatic experiences can lead to secondary traumatic stress in workers. This type of exposure is considered a serious occupational risk, as trauma in the work context can lead to significant negative effects on psychophysical health, such as anxiety and depression [8]. Trauma work can also significantly affect workers' job performance [8] and reduce workers' perceptions of their ability to meet the mental and physical demands of the job [6]. It is important to note that individuals exposed to traumatizing situations at work can also experience positive outcomes. Vicarious posttraumatic growth is possible when the worker is able to find new meanings and develop personal growth after experiencing trauma.

The aim of this study is to examine the relationship between occupational trauma exposure, the capacity of death care workers to overcome traumatic events, and their perceptions of work ability in a currently under-researched work context, such as death care. The theoretical framework used is based on the Job Demands-Resources Theory, JD-R [9] and the Conservation of Resources Theory, COR [10-12]. The first model assumes that a balance between job demands and job and personal resources can reduce negative consequences (not only from a work perspective, such as disengagement, but also in terms of psychophysical health, such as exhaustion) and can have positive effects, e.g. in terms of employees' health, commitment and job satisfaction [9]. The importance of resources was widely studied and valued by Hobfoll, who argued that people tend to protect their resources and develop new ones, also because they can be useful protective factors during stressful events [12]. In this framework, it is also claimed that resources can mitigate the relationship between demands (threats) and negative outcomes, which is consistent with the assumptions of JD-R theory [13]. According to the JD-R and the theoretical framework of COR, exposure to trauma is a feature of death care and can therefore be considered a job demand. Vicarious posttraumatic growth is the result of a process of living through trauma that leads to the acquisition of a new and deeper view of the world. In this sense, it can be considered a very important resource in the death care, which can help to balance the job demands. Finally, workers' perception of their own ability to work is another resource that can be undermined by exposure to trauma at work, but at the same time can be enhanced if other resources such as vicarious posttraumatic growth are present.

Secondary traumatic stress

The literature on trauma and its effects-both short- and long-term-is extensive, but indirect exposure to trauma has only recently been studied. The term secondary traumatic stress (STS) was introduced to describe the negative effects experienced by those in close contact with trauma victims [14]. This category includes workers who are indirectly exposed to trauma because of the specific characteristics of their jobs, such as providing assistance to people who have been physically or psychologically abused, to victims of road, domestic or workplace accidents, and people grieving the loss of a loved one. Emergency workers [15], police officers [16], firefighters [17,18], social workers [19,20], mental health professionals [21,22] and death care workers [2,23], because of their constant exposure to trauma, are among the occupational groups at highest risk for secondary traumatic stress, which is considered a serious occupational risk. The symptomatology to which secondary traumatic stress is attributed is that of post-traumatic stress disorder (PTSD), the main features of which are intrusion-re-experiencing the traumatic material in an unwanted way-avoidance-avoiding emotions or stimuli related to the traumatic event-and arousal, i.e. increased physical excitement/tension [24].

It should be noted that the term secondary traumatic stress is used interchangeably with the term of vicarious traumatization [25]. Although they share some similar features, secondary traumatic stress refers more to "socio-emotional symptoms" [26] and it is associated with

PTSD symptoms [27], while vicarious traumatization is considered more of a change in mental patterns due to empathic work with trauma victims [28].

Several studies have shown that STS is related to negative psychophysical outcomes [29], such as anxiety, and depression [8]. Also, some sociodemographic characteristics seem to be related to STS, such as female gender, older age, and seniority [29]. Factors that play a protective role include social support, affective commitment and role clarity, and personal resources such as mindfulness and resilience [29]. Non-functional coping strategies for dealing with STS include instead denial, alcohol and tobacco use, and negative humor [29].

In one of the few studies of death care work STS scores were found to be higher in workers who had less frequent exposure to corpses [2]; STS scores were also higher in workers involved with bereaved families, along with higher scores for secondary traumatic self-efficacy and perceived gratitude, suggesting that these workers may have developed personal resources that can protect them from the negative effects of secondary trauma [2]. Another study of a sample of cemetery workers found that those workers most exposed to traumatic events at work (gravediggers and front office workers) had higher STS scores [23].

Work ability

The interest in work ability (WA) stems from occupational health research to "predict" work capacity in the aging population. One of the most commonly used definitions of the construct is that of Tuomi and colleagues, namely "How good is the worker at present, in the near future, and how able is he or she to do his or her work with respect to work demands, health, and mental resources?" ([30], p.67). In over 30 years of research on this construct, it has been widely demonstrated that WA is able to predict important aspects of occupational health, such as early retirement [31], disability, and mortality [32]. Recently, efforts have been made to promote WA to improve the quality of life of aging workers. Indeed, a good level of WA is associated with good psychophysical functioning in workers upon retirement [33]. It is important to note that work ability is not a personal characteristic of the worker, but is given by the interaction between job demands and the worker's personal resources [31]. Research on work ability has focused on various occupational groups, such as teachers [34-36], administrative employees [37], healthcare professionals [38,39], construction workers [40], bus drivers [41], and petrochemical industry employees [42]. Although work in the death care sector is both physically and emotionally demanding, only one study has been conducted. Cotrim and colleagues [6] investigated the psychosocial factors influencing WA in a sample of Portuguese cemetery workers. Compared to other occupational groups in the same country, such as municipal employees, WA scores were lower. The study also showed that burnout, temporary impairment, job satisfaction, and quality of leadership were predictors of WA along with age and general health. In general, few studies have focused on workers exposed to different types of trauma. Results showed lower scores for WA and PTSD symptoms compared to unexposed workers [43-45] and also a negative association between WA and fatigue, workload, and frustration [46].

Vicarious posttraumatic growth

The term "posttraumatic growth" (PTG) appeared for the first time in the mid-1990s in two works by Tedeschi and Calhoun [47,48]. Posttraumatic growth refers to the positive changes an individual experiences after an event *lived as* traumatic [49,50]. The emphasis on individual perception is a characteristic aspect of PTG. According to the definitions of the psychiatric classification systems, "trauma" is associated with life-threatening events and PTSD symptoms (see [51–53]), that is more focused on objective characteristics. Calhoun and Tedeschi [50], on

the other hand, also consider the subjective component and define trauma as "a highly stressful and challenging *life-altering event*" for a particular person ([50] p.8), thus contributing to a broader definition. This extended view is more appropriate as the definition of a traumatic experience can change over time and vary according to culture [50]. Posttraumatic growth can thus occur after a trauma–a crisis or very stressful event–that causes individuals to break their mental patterns, their known world, and create new patterns. The phenomenon consists of five areas: 1) a greater appreciation of life and a changed sense of priorities, 2) warmer relationships, 3) a greater sense of personal strength, 4) recognising new possibilities or paths for one's life, and 5) spiritual development (for those who are not religious, greater existential questions) [54]. The authors proposed an instrument, the Posttraumatic Growth Inventory (PTGI), to measure and quantify this type of personal growth [48], and more recently developed a short form (PTGI-SF) [55]. To date, this instrument, which has been translated and validated in many languages, is the most widely used to assess posttraumatic growth [50].

While many studies on PTG have been conducted on the general population in the context of the experience of various traumas, such as vehicle accidents survivors [56,57], cancer patients [58,59], bereaved parents [60], disaster survivors [61], refugees [62], prisoners of war [63,64], this phenomenon has also been studied in workers for some years. Certain work contexts are indeed characterized by a strong and frequent-sometimes daily-exposure to traumatic events, such as healthcare, emergency services, social work, death care or the police sector. When the experience of posttraumatic growth is associated with exposure to direct and indirect trauma, it is referred to as vicarious posttraumatic growth (VPTG). Professionals in the above fields work with people who have suffered trauma and are simultaneously affected by the same traumatic events [50]. As emerged from the systematic review by Manning-Jones and colleagues, some features of PTG are recognizable in VPTG, such as changes in life priorities and values, spiritual growth, increased personal growth and improved social relationships. Although VPTG falls under PTG-understood as an umbrella term-it should be noted that it has some distinctive features. The domain into which these unique changes fall is professional identity. In contexts where vicarious posttraumatic growth occurs, significant associations have been observed with higher job value [65], improved occupational skills [66] and, generally, a greater sense of professional competence [67]. Some factors that facilitate VPTG have also been identified. Empathy in the relationship with traumatized clients, for example, appears to help professionals feel the traumatic experience as if it were their own, which facilitates VPTG [67,68]. Positive affect and optimism also promote VPTG. An optimistic and positive outlook on life may more readily lead to recognition of positive outcomes after a vicarious trauma experience, as demonstrated in Linley and Joseph's study of a sample of funeral directors [69]. Interestingly, in the same study, the authors found that negative affect was also closely associated with VPTG, confirming that it is necessary to go through the traumatic experience in order to develop VPTG [69]. Another important factor is self-care, understood as coping strategies to maintain psychophysical wellbeing. Several studies have shown a positive association between VPTG and self-care activities such as exercise, healthy eating habits, hobbies and spiritual practices [67]. Regarding factors affecting the interpersonal domain, social support seems to promote coping and adaptation after trauma and reduce isolation and feelings of loneliness [67]. A final factor that may promote VPTG is time. It seems that the distress experienced by professionals working with trauma decreases over time, in favour of the development of greater personal growth, as if time allows the traumatic event to be integrated and new meanings to be found, thus favouring VPTG [67].

While VPTG has been studied in the context of helping professions, such as healthcare and emergency workers, there are currently few studies conducted in the death care work. The study by Linley and Joseph [69] found that positive changes following contact with death in

funeral directors were associated with positive attitudes towards life and social support. Another study looking at funeral work found a higher quality of family relationships, greater understanding of clients' grief, an approach to death as a natural and inevitable event, and a greater appreciation of life [70]. The positive impact of dealing with death and trauma at work was also found in military mortuary workers, who reported personal growth and improved coping skills as positive outcomes of mortuary experience [71].

Given the results found in the literature, it is of particular interest to delve deeper into the relationship between trauma exposure outcomes, work ability and vicarious posttraumatic growth in a neglected field such as the death care sector. According to the literature discussed so far and the theoretical framework of Job Demands-Resources Theory, JD-R [9] and Conservation of Resources Theory, COR [10–12], our model (see Fig 1) supports the following hypotheses:

Hypothesis 1 (H1): Secondary traumatic stress (STS) is negatively associated with work ability (WA).

Hypothesis 2 (H2): Vicarious posttraumatic growth (VPTG) has a moderating role in the relationship between secondary traumatic stress (STS) and work ability (WA).

Method

Participants and procedure

The present study was conducted in accordance with the guidelines of the Declaration of Helsinki (and subsequent revisions) and the ethical requirements of Italian legislation and approved by the Bioethics Committee of the University of Turin (protocol code no. 0598340).

The professional reference sector is complex in terms of organization and accessibility compared to other sectors, therefore a convenience sampling method was chosen and the sample size was not estimated in advance. The funeral agencies of the provincial capital and some neighboring municipalities, the mortuaries of the main provincial hospitals and the municipal mortuary, the provincial offices of the cemeteries and the provincial crematoria were contacted.

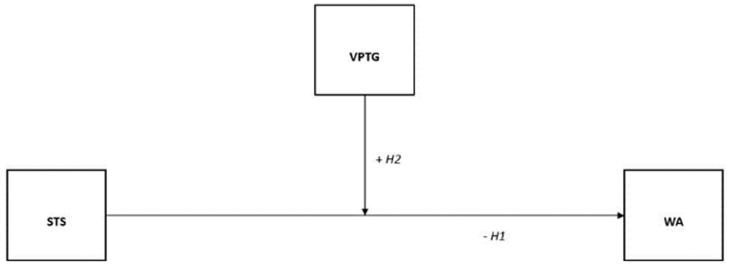


Fig 1. Conceptual model. Note. STS = Secondary Traumatic Stress; VPTG = Vicarious Posttraumatic Growth; WA = Work Ability.

https://doi.org/10.1371/journal.pone.0289180.g001

An ad hoc questionnaire was prepared and distributed in hard copy to participants at times and dates agreed with employers/managers who agreed to participate in the study. The questionnaire was accompanied by a sheet explaining the aims of the study and how the data would be processed (in accordance with EU Regulation 2016/679). To participate in the study, workers had to read and sign the consent form. The researcher attended the meetings and presented the research project and the objectives of the survey to clarify any doubts the participants might have. The response rate was 90% of the distributed questionnaires. The questionnaire did not provide for the collection of personal data and participants did not receive any compensation; in addition, the consent form signed by the participants was collected separately from the questionnaire so that it was not possible to trace it back to the individual participant.

A total of 259 participants completed the questionnaire. Five participants were excluded because they had not completed at least one of the scales under study. Eighteen participants were excluded because they could not answer the items on secondary traumatic stress because they did not interact with other people during their work. A multivariate test for outliers using the Mahalanobis distance also revealed five participants as outliers, who were then excluded from the analyses.

The final sample to test our hypotheses included 231 participants (70.1% males) aged 20 to 74 years (M = 45.3, SD = 12.2; one case was missing for this variable). The socio-demographic characteristics of the respondents are shown in <u>Table 1</u>. In terms of the profession reported by the participants, the majority worked in funeral services (132; 57.1%), followed by mortuary services (57; 24.0%), cremation services (37; 16.0%), and cemetery services (13; 5.1%). Since six participants worked in more than one service, the sum of these four areas of work exceeds the total number of the sample (cf. <u>Table 1</u>).

Measures

The measurement scales used in the study are all validated instruments with good consistency and reliability in the literature. The STS and WA have been used in previous research on death care [2,6,23]. The PTGI was selected because it has been used in samples of helping professions, such as emergency workers [72], that share similar characteristics (e.g. exposure to death and contact with the bereaved).

Secondary traumatic stress was measured with the 17 items of the Secondary Traumatic Stress Scale (STSS) developed by Bride and colleagues [27]. The instrument is composed of three subscales, intrusion, avoidance and arousal, but for the purposes of this study only the total score was used. Responses were on a 5-point Likert scale (0 = never; 4 = very often); an example item is "I avoided people, places, or things that reminded me of my work with clients". The total score of the original scale ranges from 17 to 85. A low or no STS is indicated by a score \leq 28, a mild level by scores between 28 and 37, a moderate level by scores between 38 and 43, a high level of STS by scores between 44 and 48, and a severe STS by scores \geq 49 [73]. In the original validation study, the Cronbach's α was .93, while in this study was .90.

Work ability was measured using the Work Ability Index-2 (WAI2) [74], a 2-item scale that asks workers to rate their perceived current work ability in relation to the physical and mental demands of their job on a 5-point Likert scale (0 = very poor; 4 = very good); the total score ranges from 0 to 8.

Vicarious posttraumatic growth was measured with the 10 items of the Posttraumatic Growth Inventory-Short Form [55,75] on a 6-point Likert scale (0 = not at all; 5 = very much); the total score ranges from 0 to 50; an example item is "I changed my priorities about what is important in life". As there is currently no specific measure to assess VPTG, most studies use

Table 1. Characteristics of the sample.

	N	%
Sex		
Female	69	29.9
Male	162	70.1
Marital status ^a		
Single	85	36.8
Married/Cohabiting	112	48.5
Separated/Divorced or Widowed	33	14.3
Children ^b		
Yes	131	56.7
No	96	41.6
Educational level ^c		
Middle school diploma	93	40.3
High school diploma	109	47.2
Associate degree or higher	28	12.1
Professional sector		
Funeral Services ^d	132	57.1
Cremation Services ^d	37	16.0
Mortuary Services ^d	57	24.7
Cemetery Services ^d	13	5.1

Note. N = 231.

https://doi.org/10.1371/journal.pone.0289180.t001

the same measure developed for direct trauma survivors [67]. When using the scale, reference is not made to personal specific trauma, but to traumatic exposure related to the person's occupation. The Cronbach's α was .89 in the original validation study, while in this study was .92.

Data analysis

Statistical analyses were performed using Statistical Package for the Social Sciences (SPSS 28.0), and a regression model with moderation was tested using Hayes PROCESS (version 4.1, model 1). In a preliminary phase, multiple imputation (MI) was performed after we determined that the data were not missing completely at random. The percentage of missing values for each scale studied ranged from 0.4% to 0.8%. To test our hypotheses, secondary traumatic stress (STS) was the independent variable, vicarious posttraumatic growth (VPTG) was the moderating variable and work ability (WA) was the dependent variable. Having children or not, job tenure, and exposure to bereaved clients (recoded as a dummy according to the median value of the ordinal variable) were used as control variables in the model, as they had been identified in previous studies [76,77] as possible confounders of the relationships under study.

To assess power for moderation analysis with a sample size of 231 and an alpha of 0.05, a post-hoc power analysis was performed using Gpower 3 software [78], with linear multiple regression, fixed model and R^2 deviation from zero. As recommended, a power of at least 0.80 is acceptable for social science [79].

^a 1 missing value

^b 4 missing values

^c 1 missing value.

^d 3 participants are both in funeral and cemetery services; 1 participant is both in mortuary and cemetery services; 2 participants are in both funeral, mortuary, and cemetery services.

Frequencies, means, and standard deviations were calculated to summarize the variables included in this study. Pearson correlation (r) was used to test the relationship between variables and results were interpreted according to Cohen's conventions [80]. Standardized coefficients (ß) and 95% confidence interval (CI) were calculated. The reliability of each scale was determined using the Cronbach's alpha coefficient with at least three items per scale.

The Johnson-Neyman technique was used to test for statistically significant interactions in the relationship between secondary traumatic stress and work ability. This technique was used to identify areas of significance in the moderator variable (vicarious posttraumatic growth).

Results

Preliminary results

Before testing the hypotheses under investigation, some preliminary analyses were performed. The normality assumptions of the regression model were tested. A graphical inspection of the residuals using the Q-Q plot and a scatterplot of the residuals to test homoscedasticity showed no relevant violations of the assumptions. In addition, the Durbin-Watson score (2.09) confirmed the independence of the residuals of the multiple regression models. A test for multicollinearity was performed and the VIF values were all below the cut-off of 5. To test for common method bias, Harman's single factor test method was used in an exploratory factor analysis. One factor, which included all variables examined, confirmed that the first factor extracted (eigenvalue > 1.0) explained 25.3% of the total variance, less than 40%, which could indicate method bias [81].

The bivariate correlation and descriptive statistics are shown in Table 2.

STS was not correlated with VPTG, while a negative correlation was found between STS and WA, VPTG was positively correlated with WA. Among the control variables, a significant negative correlation was found only between VPTG and exposure to bereaved clients (0 = exposure).

Regarding the results of the moderation model (see Fig 2), the hypotheses were partially confirmed.

The direct association between STS and WA was negative and statistically significant (B = -.75, S.E. = .15, 95% C.I. (-1.03, -.46), p < .001), confirming H1. The association between VPTG and WA was positive and statistically significant (B = .24., S.E. = .07, 95% C.I. (.10, .39), p < .01). The interaction between STS and VPTG was positive and statistically significant (B = .41., S.E. = .12, 95% C.I. (.17, .65), p < .01). Together, the variables accounted for approximately 20% of the variance, R2 = .20, F (6,219) = 9.3, p < .001. A non-significant association emerged between the control variables and WA.

Regarding the conditional effect of the interaction term, the Johnson-Neyman (see Fig 3), the technique showed that the effect of STS on WA was significant for values of VPTG below 0.90, which partially confirms H2. This implies that the effect of STS on WA is strongly negative when the moderator (VPTG) is low. When the moderator (VPTG) is high, the effect of STS on WA towards 0.

Discussion

The aim of the present study was to better understand the role of vicarious posttraumatic growth in workers who are continuously exposed to trauma at work. Given the lack of studies in the literature, the results obtained are particularly interesting and contribute to new knowledge about this occupational field.

The first hypothesis of the study (H1) states a negative relationship between secondary traumatic stress and work ability. As we have seen, secondary traumatic stress corresponds to the

Table 2. Mean, standard deviation, and bivariate correlations between scale study variables.

	М	SD	1	2	3	4	5	6
1. STS	0.70	0.59	_	-0.06	-0.36***	0.09	0.08	-0.11
2. VPTG	2.80	1.24		_	0.19**	0.17**	0.02	-0.19**
3. WA	6.23	1.39			_	0.01	-0.05	0.06
4. Job tenure	12.38	10.84				_	_	_
5. Children	_	_					_	_
6. Exposure to bereaved clients	_	_						_

Note. N = 231. STS = Secondary Traumatic Stress; VPTG = Vicarious Posttraumatic Growth; WA = Work Ability.

https://doi.org/10.1371/journal.pone.0289180.t002

symptomatological framework of PTSD and is experienced by people who live traumatic situations indirectly, for example through their work. Higher levels of activation, intrusive thoughts of traumatic memories and avoidance behaviours towards emotions or stimuli that remind people of traumatic events are symptoms that can make workers more vulnerable and affect their ability to work in the long term. This hypothesis was confirmed by the analyses, and although the association between STS and WA has not been examined in previous studies in the field of death care work, this finding is consistent with other studies in other professions that deal with trauma. For example, in the study by Bock and colleagues [8,82], nurses who reported more severe STS symptoms reported higher levels of depression, anxiety and work

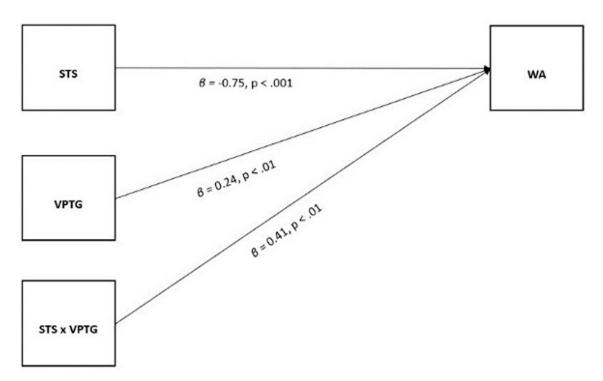


Fig 2. Results of the regression model with interaction effect. *Note.* STS = Secondary Traumatic Stress; VPTG = Vicarious Posttraumatic Growth; WA = Work Ability.

https://doi.org/10.1371/journal.pone.0289180.g002

^{***}p < 0.001

^{**}p < 0.01

^{*}p < 0.05.

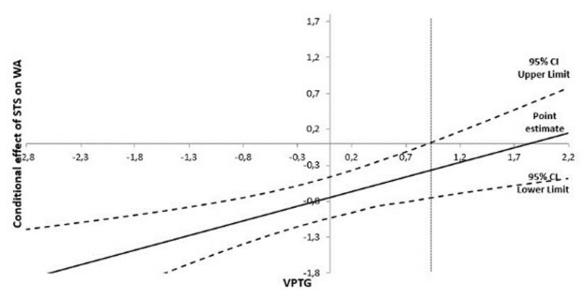


Fig 3. Results of Johnson-Neyman technique.

https://doi.org/10.1371/journal.pone.0289180.g003

stress, and lower work ability; and in another study of police officers working in child protection, work ability was a good predictor of secondary trauma [83].

Regarding the second hypothesis (H2), we have argued that vicarious posttraumatic growth plays a moderating role in the relationship between STS and WA. VPTG describes the set of positive changes that can occur as a result of experiencing traumatic events directly and indirectly. A distinguishing feature of the construct is the necessity of *living through* the traumatic experience: it is not possible to avoid it. With this in mind, it was necessary to consider symptoms related to working with trauma in the model. The results of the analysis partially confirmed the second hypothesis (H2). VPTG indeed seems to have a significant moderator role in the relationship between STS and WA when VPTG scores are low or moderate; its role as a moderator loses statistical significance when VPTG scores are higher. This result is interesting because it suggests the protective role of VPTG against STS. It underscores that stress related to traumatic experience loses significance when individuals have experienced growth. This finding is consistent with previous research on workplace trauma, which found that VPTG moderated the effects of STS in therapists who worked with trauma survivors [84]. The study highlights the stress-buffering effect of VPTG and suggests that higher VPTG may have helped therapists reinterpret challenging and threatening aspects of their work, leading to a lower experience of secondary traumatic stress [84]. Moreover, this result seems to be consistent with the definition of the VPTG construct; the kind of growth that VPTG leads to indeed includes a greater appreciation of life, a changed sense of priorities, and warmer relationships; all of these new achievements can contribute to living difficult work environments, such as those of trauma-work, in a more balanced way and consequently experiencing lower levels of stress. A greater sense of personal strength, typical of post-traumatic vicarious growth, may be another element that improves workers' perceptions of their ability to do their work in terms of available physical energy and required mental energies.

These results are also in line with the proposed theoretical framework. We have seen that occupational exposure to trauma is one of the typical work demands in death care. This psychosocial risk factor may lead to an increase in perceived work ability where there is growth of the individual. This confirms the protective role of resources in relation to job demands as

supported by the JD-R model, as well as the gain spiral created by acquiring new resource, as postulated by the COR model.

These findings highlight the importance of supporting personal growth processes in a work environment where individuals are constantly exposed to traumatic events.

Conclusions

Death care is a professional sector that has received little research attention, making it essential to better understand the protective factors that can maintain employee wellbeing.

The findings of the present study provide new insights into the role of vicarious posttraumatic growth in work environments with daily trauma exposure and suggest that workers who develop these positive changes may improve their wellbeing and their work ability.

These results are particularly interesting in light of recent events related to the COVID-19 situation, where workload and trauma exposure have increased exponentially, severely scarring all workers involved in the frontline management of the emergency, including death care workers [85,86]. Identifying the determinants of wellbeing in the workplace may allow targeted interventions to be designed, even at job induction, to provide workers with useful resources to cope with the negative consequences of the traumatic experience [87,88]. For example, supporting the vicarious posttraumatic growth process and raising awareness of the importance of personal and professional self-care practices may be useful interventions to enhance wellbeing in the workplace.

Although the present study has brought new insights to the field of death care research, it is also important to note its limitations. Firstly, the sample size is not very large and a convenience sample was used. In addition, due to of the cross-sectional design, it was not possible to test causal relationships between variables.

Some other information, such as socioeconomic status, health status, access to psychological, social, medical and structural resources, perceived severity of working with trauma survivors and personal trauma history, was not collected; future studies could also include these variables, which could play an interesting role in the proposed model. Furthermore, because the sample was not evenly distributed across professional groups, it was not possible to examine differences in the association between the model variables in the death care professional groups. Future studies could examine these differences. Another limitation is that the instrument used to measure secondary traumatic stress, namely the STSS, is based on the DSM-4 PTSD symptomatology. However, it is also important to note, that the literature argues that the DSM-4 symptoms can still approximately measure the DSM-5 diagnosis [89].

Finally, in the future it would be interesting to use samples from different countries to also investigate cross-cultural differences and to think about longitudinal models to also explore the dimensions of causality.

Supporting information

S1 File. Questionnaire. (PDF)

S1 Dataset. Dataset. (SAV)

Author Contributions

Conceptualization: Annalisa Grandi, Marco Rizzo, Lara Colombo.

Data curation: Annalisa Grandi, Marco Rizzo, Lara Colombo.

Formal analysis: Annalisa Grandi, Marco Rizzo, Lara Colombo.

Methodology: Annalisa Grandi, Marco Rizzo, Lara Colombo.

Project administration: Annalisa Grandi, Lara Colombo.

Supervision: Lara Colombo.

Writing - original draft: Annalisa Grandi, Marco Rizzo.

Writing – review & editing: Annalisa Grandi, Marco Rizzo, Lara Colombo.

References

- Roche N, Darzins S, Stuckey R. Funeral Industry Workers' Work Health and Safety in Australia and Ireland. Omega (United States). 2022. https://doi.org/10.1177/00302228221075289 PMID: 35379031
- Guidetti G, Grandi A, Converso D, Colombo L. Exposure to Death and Bereavement: An Analysis of the Occupational and Psychological Wellbeing of Funeral and Mortuary Operators. OMEGA—J Death Dying. 2022. https://doi.org/10.1177/00302228221130611 PMID: 36165618
- Pinheiro F, Fischer FM, Cobianchi CJ. Work of gravediggers and health. Work. 2012; 41: 5819–5822. https://doi.org/10.3233/WOR-2012-0962-5819 PMID: 22317698
- Sehgal M, Sethi KVK. Psychosocial Factors Contributing to Post Traumatic Growth. J Psychosoc Res. 2016: 11: 437–445.
- Keith PM. Feelings of Deprivation, Death Anxiety, and Depressive Symptoms among Funeral Directors. OMEGA—J Death Dying. 1997; 34: 107–115. https://doi.org/10.2190/xcev-320w-epm1-q470
- Cotrim T, Soares G, Ferreira P, Barnabé R, Teles J, Prata N. Measuring psychosocial factors and predicting work ability among cemetery workers. Work. 2020; 65: 111–119. https://doi.org/10.3233/WOR-193063 PMID: 31868717
- Goldenhar LM, Gershon R, Mueller C, Karkasian C, Swanson NA. Psychosocial work stress in female funeral service practitioners. Equal Oppor Int. 2001; 20: 17–38. https://doi.org/10.1108/ 02610150110786688
- 8. Bock C, Heitland I, Zimmermann T, Winter L, Kahl KG. Secondary Traumatic Stress, Mental State, and Work Ability in Nurses—Results of a Psychological Risk Assessment at a University Hospital. Front Psychiatry. 2020; 11: 298. https://doi.org/10.3389/fpsyt.2020.00298 PMID: 32395109
- Bakker AB, Demerouti E. Job Demands-Resources Theory. In: Chen PY, Cooper CL, editors. Wellbeing: A complete reference guide Volume 3 Work and Wellbeing. John Wiley & Sons, Ltd. New York; 2014. pp. 37–64. doi:10.1002/9781118539415.wbwell019.
- Hobfoll SE. Personal and Social Resources and the Ecology of Stress Resistance. In: Shaver P, editor. Review of personality and social psychology. Beverly Hills, CA: Sage; 1985. pp. 265–290.
- **11.** Hobfoll SE. Conservation of resources: a new attempt at conceptualizing stress. Am Psychol. 1989; 44: 513–524.
- Halbesleben JRB, Neveu JP, Paustian-Underdahl SC, Westman M. Getting to the "COR": Understanding the Role of Resources in Conservation of Resources Theory. J Manage. 2014; 40: 1334–1364. https://doi.org/10.1177/0149206314527130
- Xanthopoulou D, Bakker AB, Demerouti E, Schaufeli WB. The Role of Personal Resources in the Job Demands-Resources Model. Int J Stress Manag. 2007; 14: 121–141. https://doi.org/10.1037/1072-5245.14.2.121
- Figley CR, editor. Compassion Fatigue. Coping with Secondary Traumatic Stress Disorder in Those Who Treat the Traumatized. Routledge. New York; 1995.
- Argentero P, Setti I. Engagement and Vicarious Traumatization in rescue workers. Int Arch Occup Environ Health. 2011; 84: 67–75. https://doi.org/10.1007/s00420-010-0601-8 PMID: 21079988
- Acquadro Maran D, Zito M, Colombo L. Secondary Traumatic Stress in Italian Police Officers: The Role
 of Job Demands and Job Resources. Front Psychol. 2020; 11. https://doi.org/10.3389/fpsyg.2020.
 01435 PMID: 32676047
- Serrano-Ibáñez ER, Corrás T, del Prado M, Diz J, Varela C. Psychological Variables Associated With Post-Traumatic Stress Disorder in Firefighters: A Systematic Review. Trauma, Violence, Abus. 2022. https://doi.org/10.1177/15248380221082944 PMID: 35521996

- Bastug G, Ergul-Topcu A, Ozel-Kizil ET, Ergun OF. Secondary Traumatization and Related Psychological Outcomes in Firefighters. J Loss Trauma. 2019; 24: 143–158. https://doi.org/10.1080/15325024. 2018.1560898
- Wagaman MA, Geiger JM, Shockley C, Segal EA. The Role of Empathy in Burnout, Compassion Satisfaction, and Secondary Traumatic Stress among Social Workers. Soc Work. 2015; 60: 201–209. https://doi.org/10.1093/sw/swv014 PMID: 26173361
- Bride BE. Prevalence of secondary traumatic stress among social workers. Soc Work. 2007; 52: 63–70. https://doi.org/10.1093/sw/52.1.63 PMID: 17388084
- Buchanan M, Anderson JO, Uhlemann MR, Horwitz E. Secondary traumatic stress: An investigation of Canadian mental health workers. Traumatology (Tallahass Fla). 2006; 12: 272–281. https://doi.org/10. 1177/1534765606297817
- Robinson-Keilig RA. Secondary Traumatic Stress and Disruptions to Interpersonal Functioning Among Mental Health Therapists. J Interpers Violence. 2014; 29: 1477–1496. https://doi.org/10.1177/0886260513507135 PMID: 24288190
- Colombo L, Emanuel F, Zito M. Secondary Traumatic Stress: Relationship With Symptoms, Exhaustion, and Emotions Among Cemetery Workers. Front Psychol. 2019; 10: 1–11. https://doi.org/10.3389/fpsyg.2019.00633 PMID: 30967820
- 24. Figley C. Compassion Fatigue Toward a New Understanding of the Costs of Caring. In: Stamm BH, editor. Secondary Traumatic Stress Self-Care Issues for Clinicians, Researchers, and Educators (2nd edition). Sidran Press. Lutherville; 1999. pp. 3–28.
- Bourke ML, Craun SW. Coping with secondary traumatic stress: Differences between U.K. and U.S. Child Exploitation Personnel. Traumatology (Tallahass Fla). 2014; 20: 57–64. https://doi.org/10.1037/h0099381
- Craig CD, Sprang G. Compassion satisfaction, compassion fatigue, and burnout in a national sample of trauma treatment therapists. Anxiety, Stress Coping. 2010; 23: 319–339. https://doi.org/10.1080/10615800903085818 PMID: 19590994
- Bride BE, Robinson MM, Yegidis B, Figley CR. Development and Validation of the Secondary Traumatic Stress Scale. Res Soc Work Pract. 2004; 14: 27–35. https://doi.org/10.1177/1049731503254106
- 28. Pearlman LA, Saakvitne KW. Trauma and the therapist: Countertransference and vicarious traumatization in psychotherapy with incest survivors. New York, NY: W. W. Norton & Company; 1995.
- Greinacher A, Derezza-Greeven C, Herzog W, Nikendei C. Secondary traumatization in first responders: a systematic review. Eur J Psychotraumatol. 2019; 10. https://doi.org/10.1080/20008198.2018.1562840 PMID: 30719236
- Tuomi K, Ilmarinen J, Eskelinen L, Järvinen E, Toikkanen J, Klockars M. Prevalence and incidence rates of diseases and work ability in different work categories of of municipal occupations. Scand J Work Environ Health. 1991; 17: 67–74. https://www.jstor.org/stable/40965945.
- Tuomi K, Illmarinen J, Seitsamo J, Huuhtanen P, Martikainen R, Nygård C-H, et al. Summary of the Finnish research project (1981–1992) to promote the health and work ability of aging workers. Scand J Work Environ Health. 1997: 23: 66–71. PMID: 9247997
- **32.** Von Bonsdorff MB, Seitsamo J, Ilmarinen J, Nygård CH, Von Bonsdorff ME, Rantanen T. Work ability in midlife as a predictor of mortality and disability in later life: A 28-year prospective follow-up study. C Can Med Assoc J. 2011; 183: 235–243. https://doi.org/10.1503/cmaj.100713 PMID: 21282315
- Tuomi K, Huuhtanen P, Nykyri E, Ilmarinen J. Promotion of work ability, the quality of work and retirement. Occup Med (Chic III). 2001; 51: 318–324. https://doi.org/10.1093/occmed/51.5.318 PMID: 11473138
- Guidetti G, Viotti S, Bruno A, Converso D. Teachers' work ability: A study of relationships between collective efficacy and self-efficacy beliefs. Psychol Res Behav Manag. 2018; 11: 197–206. https://doi.org/10.2147/PRBM.S157850 PMID: 29861646
- Viotti S, Guidetti G, Sottimano I, Martini M, Converso D. Work ability and burnout: What comes first? A two-wave, cross-lagged study among early childhood educators. Saf Sci. 2019; 118: 898–906. https:// doi.org/10.1016/j.ssci.2019.06.027
- Viotti S, Guidetti G, Loera B, Martini M, Sottimano I, Converso D. Stress, work ability, and an aging workforce: A study among women aged 50 and over. Int J Stress Manag. 2017; 24: 98–121. https://doi.org/10.1037/str0000031
- Sottimano I, Guidetti G, Viotti S, Converso D. The interplay between Job Control, SOC Strategies, and age in sustaining work ability in a sample of administrative employees. Sustain. 2019; 11. https://doi.org/10.3390/su11051463

- Knezevic B, Milosevic M, Golubic R, Belosevic L, Russo A, Mustajbegovic J. Work-related stress and work ability among Croatian university hospital midwives. Midwifery. 2011; 27: 146–153. https://doi.org/ 10.1016/j.midw.2009.04.002 PMID: 19589631
- Marina Fischer F, Notarnicola Da Silva Borges F, Rotenberg L, Do Rosario Dias De Oliveira Latorre M, Santos Soares N, Lima Ferreira Santa Rosa P, et al. Work ability of health care shift workers: What matters? Chronobiol Int. 2006; 23: 1165–1179. https://doi.org/10.1080/07420520601065083 PMID: 17190703
- Alavinia SM, van den Berg TI, van Duivenbooden C, Elders LA, Burdorf A. Impact of work-related factors, lifestyle, and work ability on sickness absence among Dutch construction workers. Scand J Work Environ Health. 2009; 35: 325–333. https://www.jstor.org/stable/40967796. PMID: 19554244
- Kloimüller I, Karazman R, Geissler H, Karazman-Morawetz I, Haupt H. The relation of age, work ability index and stress-inducing factors among bus drivers. Int J Ind Ergon. 2000; 25: 497–502. https://doi.org/10.1016/S0169-8141(99)00035-9
- Mazloumi A, Rostamabadi A, Nasl Saraji G, Rahimi Foroushani A. Work ability index (WAI) and its association with psychosocial factors in one of the petrochemical industries in Iran. J Occup Health. 2012; 54: 112–118. https://doi.org/10.1539/joh.11-0150-oa PMID: 22333439
- **43.** Fichera GP, Sartori S, Costa G. Post-traumatic stress disorder following robbery at the workplace: a pilot study on 136 pharmacy workers. Med Lav. 2009; 100: 97–108.
- Klasan A, Madzarac G, Milosevic M, Mustajbegovic J, Keleuva S. Predictors of lower work ability among emergency medicine employees: The Croatian experience. Emerg Med J. 2013; 30: 275–279. https://doi.org/10.1136/emermed-2011-200780 PMID: 22573906
- 45. Tehrani N. Psychological well-being and workability in child abuse investigators. Occup Med (Chic III). 2018; 68: 165–170. https://doi.org/10.1093/occmed/kgy016 PMID: 29546431
- Rostamabadi A, Zamanian Z, Sedaghat Z. Factors associated with work ability index (WAI) among intensive care units' (ICUs') nurses. J Occup Health. 2017; 59: 147–155. https://doi.org/10.1539/joh.16-0060-OA. PMID: 28077822
- Tedeschi RG, Calhoun LG. Trauma & Transformation: Growing in the Aftermath of Suffering. Trauma & Transformation: Growing in the Aftermath of Suffering. London: SAGE; 1995. https://doi.org/10.4135/9781483326931
- Tedeschi RG, Calhoun LG. The posttraumatic growth inventory: Measuring the positive legacy of trauma. J Trauma Stress. 1996; 9: 455–471. https://doi.org/10.1007/BF02103658 PMID: 8827649
- **49.** Calhoun LG, Tedeschi RG. The Foundations of Posttraumatic Growth: New Considerations. Psychol Inq. 2004; 15: 93–102. https://doi.org/10.1207/s15327965pli1501 03.
- **50.** Tedeschi RG, Shakespeare-Finch J, Taku K, Calhoun LG. Posttraumatic Growth. Theory, Research, and Applications. New York: Routledge; 2018.
- APA. Diagnostic and statistical manual of mental disorders (3rd edition). Washington: American Psychiatric Association; 1980.
- APA. Diagnostic and statistical manual of mental disorders (4th edition). Washington: American Psychiatric Association; 1994.
- American Psychiatric Association. Diagnostic and statistical manual of mental disorders: DSM-5 (5th edition). Washington: American Psychiatric Publishing, Inc. Washington; 2013.
- 54. Tedeschi RG, Calhoun LG. Posttraumatic Growth: Conceptual Foundations and Empirical Evidence. Psychol Inq. 2004; 15: 1–18. https://doi.org/10.1207/s15327965pli1501
- 55. Cann A, Calhoun LG, Tedeschi RG, Taku K, Vishnevsky T, Triplett KN, et al. A short form of the post-traumatic growth inventory. Anxiety, Stress Coping. 2010; 23: 127–137. https://doi.org/10.1080/10615800903094273 PMID: 19582640
- 56. Wu KK, Leung PWL, Cho VW, Law LSC. Posttraumatic Growth After Motor Vehicle Crashes. J Clin Psychol Med Settings. 2016; 23: 181–191. https://doi.org/10.1007/s10880-016-9456-9 PMID: 27040687
- Nishi D, Matsuoka Y, Kim Y. Posttraumatic growth, posttraumatic stress disorder and resilience of motor vehicle accident survivors. Biopsychosoc Med. 2010; 4. https://doi.org/10.1186/1751-0759-4-7 PMID: 20573276
- 58. Danhauer SC, Case LD, Tedeschi R, Russell G, Vishnevsky T, Triplett K, et al. Predictors of posttraumatic growth in women with breast cancer. Psychooncology. 2013; 22: 2676–2683. https://doi.org/10.1002/pon.3298 PMID: 24136875
- Marziliano A, Tuman M, Moyer A. The relationship between post-traumatic stress and post-traumatic growth in cancer patients and survivors: A systematic review and meta-analysis. Psychooncology. 2020; 29: 604–616. https://doi.org/10.1002/pon.5314 PMID: 31834657

- Engelkemeyer SM, Marwit SJ. Posttraumatic Growth in Bereaved Parents. J Trauma Stress. 2008; 21: 344–346. https://doi.org/10.1002/jts.20338 PMID: 18553420
- Holgersen KH, Boe HJ, Holen A. Long-Term Perspectives on Posttraumatic Growth in Disaster Survivors. J ofTraumatic Stress. 2010; 23: 413–416. https://doi.org/10.1002/jts.20530 PMID: 20564376
- Powell S, Rosner R, Butollo W, Tedeschi RG, Calhoun LG. Posttraumatic growth after war: A study with former refugees and displaced people in Sarajevo. J Clin Psychol. 2003; 59: 71–83. https://doi.org/10. 1002/jclp.10117. PMID: 12508332
- 63. Erbes C, Eberly R, Dikel T, Johnsen E, Harris I, Engdahl B. Posttraumatic Growth among American Former Prisoners of War. Traumatology (Tallahass Fla). 2005; 11: 285–295. Available: https://medium.com/@arifwicaksanaa/pengertian-use-case-a7e576e1b6bf.
- Feder A, Southwick SM, Goetz RR, Wang Y, Alonso A, Smith BW, et al. Posttraumatic growth in former Vietnam prisoners of war. Psychiatry. 2008; 71: 359–370. https://doi.org/10.1521/psyc.2008.71.4.359 PMID: 19152285
- 65. Lonergan BA, O'Halloran MS, Crane SCM. The Development of the Trauma Therapist: A Qualitative Study of the Child Therapist's Perspectives and Experiences. Br Treat Cris Interv. 2004; 4: 353–366. https://doi.org/10.1093/brief-treatment/mhh027
- 66. Shamai M, Ron P. Helping direct and indirect victims of national terror: Experiences of israeli social workers. Qual Health Res. 2009; 19: 42–54. https://doi.org/10.1177/1049732308327350 PMID: 19029241
- **67.** Manning-Jones S, de Terte I, Stephens C. Vicarious posttraumatic growth: A systematic literature review. Int J Wellbeing. 2015; 5: 125–139. https://doi.org/10.5502/ijw.v5i2.8
- 68. Cohen K, Collens P. The Impact of Trauma Work on Trauma Workers: A Metasynthesis on Vicarious Trauma and Vicarious Posttraumatic Growth. Psychol Trauma Theory, Res Pract Policy. 2013; 5: 570–580. https://doi.org/10.1037/a0030388
- Linley PA, Joseph S. Positive and negative changes following occupational death exposure. J Trauma Stress. 2005; 18: 751–758. https://doi.org/10.1002/jts.20083 PMID: 16382431
- 70. Natsikou T, Damigos D, Mantzoukas S, Gouva M. Phenomenological Study for the Psychosocial Effect of Early and Repetitive Contact with Death on Funeral Directors 'Children. Int J Nov Res Healthc Nurs. 2016; 3: 24–34.
- Flynn BW, McCarroll JE, Biggs QM. Stress and Resilience in Military Mortuary Workers: Care of the Dead From Battlefield to Home. Death Stud. 2015; 39: 92–98. https://doi.org/10.1080/07481187.2014. 893463 PMID: 25140840
- 72. Shakespeare-Finch JE, Smith SG, Gow KM, Embelton G, Baird L. The Prevalence of Post-Traumatic Growth in Emergency Ambulance Personnel. Traumatology (Tallahass Fla). 2003; 9: 58–71. https://doi.org/10.1528/trau.9.1.58.21634
- 73. Bride BE, Radey M, Figley CR. Measuring compassion fatigue. Clin Soc Work J. 2007; 35: 155–163. https://doi.org/10.1007/s10615-007-0091-7
- 74. Ebener M, Hasselhorn HM. Validation of short measures of work ability for research and employee surveys. Int J Environ Res Public Health. 2019; 16: 3386. https://doi.org/10.3390/ijerph16183386 PMID: 31547466
- 75. Prati G, Pietrantoni L. Italian Adaptation and Confirmatory Factor Analysis of the Full and the Short Form of the Posttraumatic Growth Inventory. J Loss Trauma. 2014; 19: 12–22. https://doi.org/10.1080/ 15325024.2012.734203
- Thieleman K, Cacciatore J. Witness to suffering: Mindfulness and compassion fatigue among traumatic bereavement volunteers and Professionals. Soc Work (United States). 2014; 59: 34–41. https://doi.org/10.1093/sw/swt044 PMID: 24640229
- Bride BE, Jones JL, MacMaster SA. Correlates of secondary traumatic stress in child protective services workers. J Evid Based Soc Work. 2007; 4: 69–80. https://doi.org/10.1300/J394v04n03_05
- Faul F, Erdfelder E, Lang AG, Buchner A. G*Power 3: A flexible statistical power analysis program for the social, behavioral, and biomedical sciences. Behav Res Methods. 2007; 39: 175–191. https://doi. org/10.3758/BF03193146. PMID: 17695343
- 79. Cohen J. Statistical power analysis for the behavioral sciences. New York: Academic press; 2013.
- Cohen J. Set Correlation and Contingency Tables. Appl Psychol Meas. 1988; 12: 425–434. https://doi. org/10.1177/014662168801200410
- 81. Podsakoff PM, MacKenzie SB, Lee JY, Podsakoff NP. Common Method Biases in Behavioral Research: A Critical Review of the Literature and Recommended Remedies. J Appl Psychol. 2003; 88: 879–903. https://doi.org/10.1037/0021-9010.88.5.879 PMID: 14516251

- **82.** Bock C, Zimmermann T, Kahl KG. The impact of post-traumatic stress on the mental state of university hospital physicians—a cross sectional study. BMC Psychiatry. 2022; 22: 85. https://doi.org/10.1186/s12888-022-03719-3 PMID: 35114970
- Tehrani N. Psychological well-being and workability in child abuse investigators. Occup Med (Chic III). 2018; 68: 165–170. https://doi.org/10.1093/occmed/kqy016 PMID: 29546431
- 84. Samios C, Rodzik AK, Abel LM. Secondary traumatic stress and adjustment in therapists who work with sexual violence survivors: The moderating role of posttraumatic growth. Br J Guid Couns. 2012; 40: 341–356. https://doi.org/10.1080/03069885.2012.691463
- 85. Van Overmeire R, Van Keer RL, Cocquyt M, Bilsen J. Compassion fatigue of funeral directors during and after the first wave of COVID-19. J Public Health (Bangkok). 2021; 43: 703–709. https://doi.org/10. 1093/pubmed/fdab030 PMID: 33635314
- Van Overmeire R, Bilsen J. COVID-19: The risks for funeral directors. J Public Heal (United Kingdom). 2020; 42: 655. https://doi.org/10.1093/pubmed/fdaa089 PMID: 32618339
- 87. Grandi A, Guidetti G, Converso D, Bosco N, Colombo L. I nearly died laughing: Humor in funeral industry operators. Curr Psychol. 2021; 40: 6098–6109. https://doi.org/10.1007/s12144-019-00547-9
- Guidetti G, Grandi A, Converso D, Bosco N, Fantinelli S, Zito M, et al. Funeral and mortuary operators: The role of stigma, incivility, work meaningfulness and work–family relation to explain occupational burnout. Int J Environ Res Public Health. 2021; 18: 6691. https://doi.org/10.3390/ijerph18136691 PMID: 34206238
- 89. Rosellini AJ, Stein MB, Colpe LJ, Heeringa SG, Petukhova M V., Sampson NA, et al. Approximating a DSM-5 diagnosis of PTSD using DSM-IV criteria. Depress Anxiety. 2015; 32: 493–501. https://doi.org/ 10.1002/da.22364 PMID: 25845710