



# Will the Relaxation of COVID-19 Control Measures Have an Impact on the Chinese Internet-Using Public? Social Media-Based Topic and Sentiment Analysis

Yu Xin<sup>1</sup>, Xiaoshuang Tan<sup>2</sup> and Xiaohui Ren<sup>2\*</sup>

<sup>1</sup>Department of Science and Technology, West China Hospital, Sichuan University, Chengdu, Sichuan, China, <sup>2</sup>West China School of Public Health and West China Fourth Hospital, Sichuan University, Chengdu, Sichuan, China

**Objective:** In December 2022, the Chinese government announced the further optimization of the implementation of the prevention and control measures of COVID-19. We aimed to assess internet-using public expression and sentiment toward COVID-19 in the relaxation of control measures in China.

### **OPEN ACCESS**

**I** JPH

## Edited by:

Giovanni Spitale, University of Zurich, Switzerland

#### Reviewed by:

Atta Rehman, Shaheed Zulfiqar Ali Bhutto Medical University (SZABMU), Pakistan

> \*Correspondence: Xiaohui Ren renxiaohui@scu.edu.cn

This Original Article is part of the IJPH Special Issue "Digital Democracy and Emergency Preparedness: Engaging the Public in Public Health".

> Received: 09 April 2023 Accepted: 24 July 2023 Published: 10 August 2023

#### Citation:

Xin Y, Tan X and Ren X (2023) Will the Relaxation of COVID-19 Control Measures Have an Impact on the Chinese Internet-Using Public? Social Media-Based Topic and Sentiment Analysis. Int J Public Health 68:1606074. doi: 10.3389/ijph.2023.1606074 **Methods:** We used a user-simulation-like web crawler to collect raw data from Sina-Weibo and then processed the raw data, including the removal of punctuation, stop words, and text segmentation. After performing the above processes, we analyzed the data in two aspects. Firstly, we used the Latent Dirichlet Allocation (LDA) model to analyze the text data and extract the theme. After that, we used sentiment analysis to reveal the sentiment trend and the geographical spatial sentiment distribution.

## **Results:** A total of five topics were extracted according to the LDA model, namely, Complete liberalization, Resource supply, Symptom, Knowledge, and Emotional Outlet. Furthermore, sentiment analysis indicates that while the percentages of positive and negative microblogs fluctuate over time, the overall quantity of positive microblogs exceeds that of negative ones. Meanwhile, the geographical dispersion of public sentiment on internet usage exhibits significant regional variations and is subject to multifarious factors such as economic conditions and demographic characteristics.

**Conclusion:** In the face of the relaxation of COVID-19 control measures, although concerns arise among people, they continue to encourage and support each other.

Keywords: COVID-19, social-media, China, relaxation, control measures, sentiment

# INTRODUCTION

According to the statement made at the fourteenth meeting of the International Health Regulations (2005) Emergency Committee regarding the coronavirus disease (COVID-19) pandemic, COVID-19 still remains a dangerous infectious disease with the capacity to cause substantial damage to health and health systems [1]. Starting as a Public Health Emergency of International Concern (PHEIC), the pandemic has infected the world for more than 3 years. In the face of this highly infectious virus,

1

many countries have implemented several strict policy measures such as a variety of travel restrictions, lockdowns, and physical distancing measures to prevent transmission [2, 3].

The unique characteristics of pandemic virus infection indicate that the public are fearful about the spread of the virus in large populations [4]. This fear is a negative emotion that may cause widespread public fear and cause mental distress at the population level [5, 6]. At the same time, the public also has different responses to the PHEIC. Reflecting on the public health emergency management of COVID-19, the public in many countries believe that the pandemic had clear gaps in its processes for managing responses and resilience to pandemics [7, 8]. The negative public reaction is likely to affect the management of COVID-19. This seems to be the case of Italy, where as public trust in government organizations decreases, citizens protest once the government introduces new protective measures [9]. Therefore, the public response is crucial when they are faced with a PHEIC.

With the rapid development of the Internet, social media is an additional source of information that is widely considered by all groups in the face of emergencies [10, 11]. With the epidemic of COVID-19 and the change of relevant countermeasures, the public hope to vent or share their views on COVID-19 through social media. Simultaneously, the government and official organizations through social media release plenty of information, such as their response to public concerns, health knowledge promotion, and crisis management, to guide people to actively face COVID-19. In previous studies, the main methods of obtaining public responses were through questionnaires and social media [7, 8, 12]. Interestingly, these two methods are comparable [13].

Social media has a broad impact on public sentiment. Hussain et al. studied the attitudes of people residing in the United Kingdom and the United States toward the COVID-19 vaccine through Facebook and Twitter. Through the results of natural language processing and deep learning-based techniques, it was found that the overall positive sentiments of the UK and the US are more than 50% on average, and the public is optimistic about vaccine development, effectiveness, and trials [14]. Murimo et al. using data harvested from Twitter, extracted noteworthy topics including alcohol sale and consumption, staying at home, daily tracing statistics, police brutality, 5G, and vaccines conspiracy theories in September 2020 in South Africa [15]. Han et al. used social media to mine and analyze the relevant public opinion on COVID-19 in China in 2020 and found that there was synchronization between frequent daily discussions on microblogs and the outbreak trend of COVID-19 [13].

As China has a large population and relatively weak *per capita* medical resources, it initially had stricter control over the COVID-19 epidemic than other countries, such as case detection and management, lockdown and intercity travel prohibition, physical distancing, and personal protection [16]. On 7 December 2022, the joint prevention and control mechanism of the State Council of China held a press conference to introduce the further optimization and implementation of the epidemic prevention and control

measures, which also marked the relaxation of COVID-19 control measures in China [17]. However, this also means that China will face a significant amount of population infection and large consumption of medical resources, which is a huge challenge for the country. Furthermore, severe acute respiratory syndrome and psychological problems after suffering from COVID-19 have had a tremendous impact on the public [18, 19]. Therefore, there is a contradiction in respect to the above prevention and control measures that is being experienced by the public, which they are eager for freedom, but they are afraid of suffering from COVID-19.

Consequently, this study identified public opinion on the relaxation of COVID-19 prevention and control measures as expressed on social media and used microblog text data from the period from 7 December 2022, to 7 January 2023, to analyze internet-using public expression and sentiment toward COVID-19.

## **METHODS**

### **Ethical and Legal Considerations**

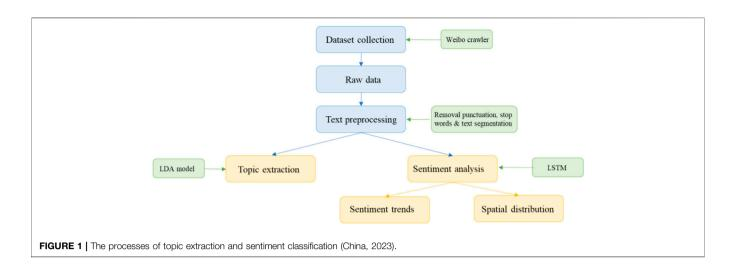
This study does not fall under the scope of the Ethical Review Methods for Life Sciences and Medical Research involving humans, jointly authorized by the National Health Commission, the Ministry of Education, the Ministry of Science and Technology, and the Administration of Traditional Chinese Medicine in China [20]. According to the above regulation article 32, research that employs publicly available data obtained legally or through non-intrusive observation of public acts, as well as research utilizing anonymized information, may be exempt from ethical review. Thus, we have taken appropriate measures to safeguard the information of the subjects involved in this study, as follows: 1) the Excel files retrieved from Weibo have been completely anonymized (they include only the content and address of the posts); 2) the original dataset has been destroyed. In subsequent analyses, we only used post content and location data. Therefore, the privacy of the people under study will not be disclosed.

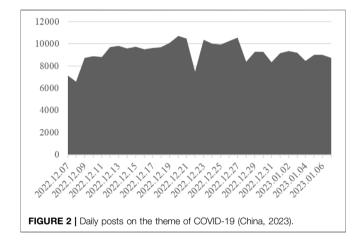
## **Study Design**

**Figure 1** shows the process framework of this study. This study used a user-simulation-like web crawler to collect raw data from Sina-Weibo and then processed the raw data, including the removal of punctuation, stop words, and text segmentation. After performing the above processes, we analyzed the data in two aspects. Firstly, we used the LDA model to analyze the text data and extract the theme, and then we used sentiment analysis to reveal the sentiment trend and the geographical spatial sentiment distribution.

## **Data Collection**

Our data were derived from Sina-Weibo (https://m.weibo.cn), often referred to as Weibo. Weibo is the most popular social platform in China, with 582 million monthly active users. We mainly used the scrappy-based web crawler to obtain content about COVID-19 in Weibo from the period from 07 December





2022, to 07 January 2023. A total of 295,876 pieces of data were obtained, including 8,025 with geographic locations (shown in **Figure 2**). The data extracted in this study included nickname, text, posting location, and release time by using the "scrapy" package in Python.

### **Data Preprocessing**

In text analysis, some words without practical meaning need to be deleted to improve the accuracy of the experimental outcomes. In this study, Baidu stop words and HIT stop words were mainly used to remove "meaningless" words from the content obtained from Weibo [13]. After removing the stop words, the next step was to segment the text. Chinese text needs a special word segmentation tool; thus, this study used the "jieba" package in Python to complete the segmentation of Chinese text.

#### **Topic Analysis**

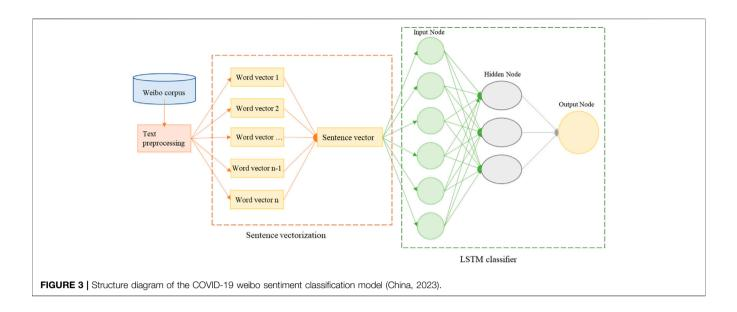
LDA is a kind of unsupervised machine learning technology, known as a three-layer (document-topic-word) Bayesian probability model [21, 22], which can be used to identify hidden topic information in large-scale document sets or corpora. The LDA generation process is as follows: 1) For each document, extract the subject distribution parameters; 2) For each topic, gain from the multi-distribution of the vocabulary on the subject; 3) For certain vocabulary in document, the subject is obtained according to the polynomial distribution [23].

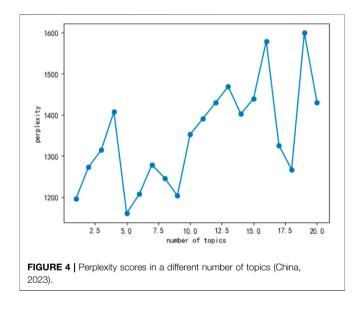
In this study, the "sklearn" package and the "pyLDAvis" package in Python were used. The "sklearn" package was mainly used for topic extraction of the text data, and the "pyLDAvis" package was used to visualize the result of the topic extraction. The amount of topic extraction was mainly based on the perplexity scores. Perplexity scores are the degree to which the model is generated from the corpus [23].

#### Sentiment Analysis

The character of Weibo information is that of short texts, which include fewer words and use words more irregularly than traditional long texts. Therefore, LSTM (Long Short-Term Memory) was used in this study for sentiment classification. Compared with the Convolutional Neural Network (CNN), LSTM can consider the semantic association between contexts [24]. The LSTM model built in this study is shown in **Figure 3**. After text preprocessing, the word vector model was used to represent the semantics of the text as a numeric vector, and then the word vector was used to obtain the sentence vector. The LSTM model consists of three components, including input layer, hidden layer, and output layer, on the basis of which the time information was considered. Subsequently, the model was compiled, trained, evaluated, and applied [25, 26].

The metrics of evaluating performance for LSTM contain accuracy, precision, recall, and F1-score. Accuracy is the proportion of the predicted correct number of the total number of microblogs. Precision, known as positive predictive value, is the proportion of positive/negative microblogs that are correctly predicted by the model over all positive/negative predictions. Recall, known as sensitivity, is the proportion of positive/negative microblogs that are correctly predicted by the model over all positive/negative microblogs. F1-score is a primary metric that combines precision and recall.





# RESULTS

## **Topic Modeling**

According to **Figure 4**, the perplexity score is lowest when the number of topics is five. Therefore, five topics were obtained in this study. **Figure 5** shows the visualization of the selected LDA model, where the image on the left side shows the distribution of the five topics, and the right side represents the top 30 most highlighted terms of the selected topic. The blue bar shows the overall term frequency in the dataset, and the red bar represents the estimated term frequency in the selected topic.

**Table 1** shows the five topics obtained in this study: 1) The 3year epidemic control has ended, and everyone is witnessing this historic moment in China. 2) After the release from epidemic control, the supplies of nucleic acid antigen, vaccination, treatment, and other medical materials and resources are discussed. 3) Symptoms after infection are mainly systemic, and the most prominent are throat, head, nasal cavity, taste, and other symptoms. 4) Due to the sudden relaxation of COVID-19 control measures in China, domestic authoritative media and hospitals have begun to popularize relevant suggestions for the public. 5) The public, whether sick or not, have all kinds of fears about COVID-19. Therefore, Weibo serves as a platform that offers the public an outlet to express their emotions. This study found that although people are worried about the deregulation of COVID-19 control, they encourage and help each other.

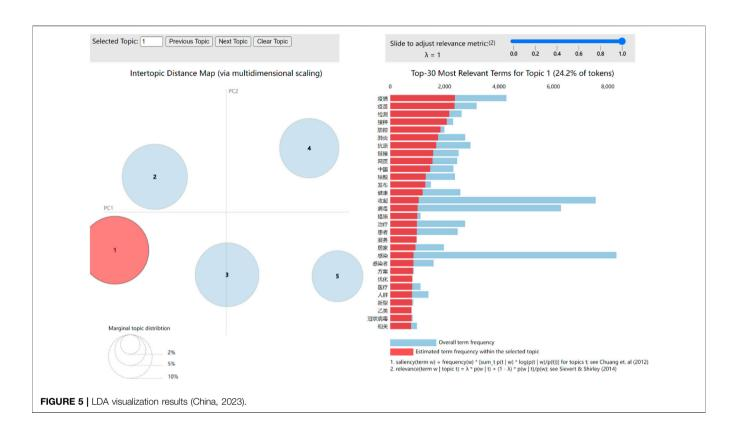
## The Sentiment Trend in the Sample of "COVID-19 Topic Posts"

The results of the data preprocessing and text segmentation show that 15,7505 microblogs were marked as positive labels, 11,0706 were negative, and the rest of them were marked as neutral. **Supplementary File S1** shows the metrics of performance for LSTM. The results show that the accuracy of sentiment analysis in this study was 75%.

**Supplementary File S2** shows the ratio of positive and negative microblogs from 7 December 2022, to 7 January 2023. In this Figure, more people expressed positive microblogs than negative. However, there are differences in the trend between the above two lines. Before 21 December 2022, it can be seen that the positive rate had an obvious downward trend, while the negative rate had an obvious upward trend, but the trend was similar after December 21.

## Spatial Distribution of Sentiment Information in the Sample of "COVID-19 Topic Posts"

Excluding non-cities and non-autonomous regions, 7,820 microblogs with the region were obtained in this study, of which the top five cities are shown in **Supplementary File S3**.



Торіс	Topic label	10 representative words selected from the top 20 most salient words
1	Complete liberalization	三年(3 years), 放开(Release), 结束(End),人类(Human), 疫情(epidemic), 希望(Hope), 生活(Life), 感染(Infection), 病毒(Virus) 口罩(Respirator)
2	Resource supply	疫苗(Vaccine), 接种(Inoculation), 防控(Prevention and Control), 抗原(Antigen test), 核酸(Nucleic acid), 健康(Health), 治 疗(Treatment), 发布(Announcement), 措施(Measurement), 中国(China)
3	Symptom	感冒(Cold), 症状(Symptom), 嗓子(Throat), 浑身难受(Feel uncomfortable), 头疼(Headache), 味觉(Gustation), 高烧(High fever), 鼻塞(Rhinobyon), 睡不着(Sleepless), 退烧(Coolify)
4	Knowledge	央视网(China Central Television), 专家(Specialist), 医院(Hospital), 医生(Doctor), 康复(Recovery), 患者(Patient), 需要(Need) 建议(Suggestion), 防护(Protection), 用药(Medications)
5	Emotional Outlet	后遗症(Sequela), 难受(Uncomfortable), 大姨妈(Menstruation), 不想(In no mood), 上班(Working), 折磨(Torment), 早日康 复(Grow recovery), 妈妈(Mom), 宝宝(Baby), 啊啊啊(Ah, ah, ah)

Among microblogs with geographical locations, Beijing had the largest number of microblogs, followed by Shanghai, Chengdu, Guangzhou, and Shenzhen.

**Supplementary File S4** shows the spatial distribution of sentiment information in the sample of "COVID-19" topic microblogs. **Supplementary File S4A** shows the distribution of the total number of microblogs. It can be seen from the map that the regions with more microblogs were concentrated in the east and less in the west. To ensure the accuracy of the research, we eliminated cities or autonomous regions with fewer than 10 microblogs in the analysis of positive and negative proportions. However, in **Supplementary File S4B**, **C**, this study found that Weibo with a higher positive and negative proportion was more diffuse.

## DISCUSSION

This study has established a topic extraction and classification model to mine the topics and sentiments of COVID-19-related microblogs. After the end of the 3 years of strict epidemic control in China, a large number of microblogs expressed their feelings about it.

As seen from the results of the topic extraction, the five topic labels were Complete liberalization, Resource supply, Symptom, Knowledge, and Emotional Outlet. These five topics are closely related to the relaxation of COVID-19 control measures, mainly reflected in both individual and government aspects. From an individual point of view, with the sudden release from the COVID-19 prevention and control measures, the public rushed to hoard medical supplies, resulting in a shortage of resources in a short period, and at the same time, various symptoms appeared after a large-scale infection, which needed to be shared and vented. Government and official organizations promote the dissemination of positive emotions, indicating that governments can better fulfill their role as crisis communicators by leveraging such media networks [27]. While publicizing through the media, the Chinese government also actively produces medical supplies. China has had different management systems for COVID-19 in different periods. This research focuses on the expression after the release from the COVID-19 management controls. However, Shi et al., who examined Weibo posts from 1 December 2019 to 30 April 2020, found that the sudden outbreak of the COVID-19 epidemic brought "fear" to the public, and their topics focused on traffic measures, materials, and social relationships [28]. Li et al. found that discussion topics among the internet-using public at the beginning of the pandemic included the causative agent of the disease, changing epidemiological characteristics of the outbreak, public reaction to the outbreak control, and response measures [29]. Under the normalization of the COVID-19 epidemic, the topics changed to infection and death caused by the COVID-19 epidemic, control of personnel with positive nucleic acid tests, and persistence of the COVID-19 epidemic, etc. [30]. Therefore, at the different stages of the COVID-19 epidemic, the topics discussed by the internetusing public have been different.

In this study, the LSTM model was used to classify the sentiment of Weibo texts with an accuracy of 75%. The trends of the Weibo positive rate curve and the negative rate curve were found to be different. In the early days of the relaxation of COVID-19 control measures, the internet-using public expressed more positive emotions. It may be that after the end of 3 years of epidemic control, the public felt joyful and excited. The rapid spread of COVID-19 caused widespread infection among the public, resulting in various painful symptoms and more negative emotions [22, 31]. Nonetheless, the proportion of positive sentiment remained higher than that of negative sentiment, which is consistent with the findings of Zhang et al. This may be attributed to the public's efforts to improve their physical condition by reducing susceptibility and enhancing recovery speed [29, 32, 33]. The spatial distribution results of the sentiment analysis show that the cities with the largest number of microblogs were large cities with large populations, especially Beijing and Shanghai, which may be because the public in large cities tend to use social media to express their thoughts and experiences [34]. The level of microblog activity in the eastern region surpassed that of the western region, which can be potentially attributed to the latter's superior economic development and greater familiarity with social media for online interaction [35].

## REFERENCES

1. World Health Organization. Statement on the Fourteenth Meeting of the International Health Regulations (2005) Emergency Committee Regarding the Coronavirus Disease (COVID-19) Pandemic (2023). Available from: Nevertheless, this study has some limitations. First, it was based on text obtained from microblogs, which may introduce selection bias as relevant information cannot be accessed for groups that do not publish online. Second, we only used crawled text information and did not include video and image information. Third, the low proportion of Weibo texts containing location information resulted in the insufficient analysis of spatial distribution characteristics. Despite these limitations, this study contributes to the perspectives of the PHEIC demonstrated on social media by presenting a reliable approach.

#### Conclusion

This study used microblog text data from the period of the relaxation of COVID-19 control measures in China. We have proposed a model for topic extraction and sentiment classification, which demonstrates the accuracy and feasibility of these methods in analyzing public sentiment toward health events on the internet.

A total of five topics were extracted according to the LDA model, namely, Complete liberalization, Resource supply, Symptom, Knowledge, and Emotional Outlet. This suggests that social media can sense public perceptions of COVID-19 and can be used as a way to measure internet-using public sentiment. Furthermore, the sentiment analysis indicated that while the percentages of positive and negative microblogs fluctuated over time, the overall quantity of positive microblogs exceeded that of negative ones. Meanwhile, the geographical dispersion of the studied internet-using public exhibited significant regional variations and was subject to multifarious factors such as economic conditions and demographic characteristics.

## **AUTHOR CONTRIBUTIONS**

Methodology, YX; Software, YX; Writing—original draft, YX; Writing—review and editing, XR and XT. All authors contributed to the article and approved the submitted version.

## CONFLICT OF INTEREST

The authors declare that they do not have any conflicts of interest.

## SUPPLEMENTARY MATERIAL

The Supplementary Material for this article can be found online at: https://www.ssph-journal.org/articles/10.3389/ijph.2023.1606074/ full#supplementary-material

https://www.who.int/news/item/30-01-2023-statement-on-the-fourteenthmeeting-of-the-international-health-regulations-(2005)-emergencycommittee-regarding-the-coronavirus-disease-(covid-19)-pandemic (Accessed February 6, 2023).

2. Saunes IS, Vrangbæk K, Byrkjeflot H, Jervelund SS, Birk HO, Tynkkynen LK, et al. Nordic Responses to COVID-19: Governance and Policy Measures in the

Early Phases of the Pandemic. *Health Policy* (2022) 126(5):418–26. doi:10. 1016/j.healthpol.2021.08.011

- Unruh L, Allin S, Marchildon G, Burke S, Barry S, Siersbaek R, et al. A Comparison of 2020 Health Policy Responses to the COVID-19 Pandemic in Canada, Ireland, the United Kingdom and the United States of America. *Health Policy* (2022) 126(5):427–37. doi:10.1016/j.healthpol.2021.06.012
- Ahorsu DK, Lin C Y, Imani V, Saffari M, Griffiths MD, Pakpour AH. The Fear of COVID-19 Scale: Development and Initial Validation. *Int J Ment Health Addict* (2020) 20(1):1537–45. doi:10.1007/s11469-020-00270-8
- Perkins AM, Corr PJ. Anxiety as an Adaptive Emotion. In: Parrott WG, editor. *The Positive Side of Negative Emotions*. New York: The Guilford Press (2014). p. 37–54.
- Harper CA, Satchell LP, Fido D, Latzman RD. Functional Fear Predicts Public Health Compliance in the COVID-19 Pandemic. Int J Ment Health Addict (2021) 19:1875–88. doi:10.1007/s11469-020-00281-5
- Oosthuizen J, Stoneham M, Hannelly T, Masaka E, Dodds G, Andrich V. Environmental Health Responses to COVID 19 in Western Australia: Lessons for the Future. *Int J Environ Res Public Health* (2022) 19(15):9393. doi:10.3390/ ijerph19159393
- Alam E, Al Abdouli K, Khamis AH, Bhuiyan HU, Rahman KA. Public Trust in COVID-19 Prevention and Responses Between January and May 2020 in Bangladesh. *Risk Manag Healthc Pol* (2021) 14:4425–37. doi:10.2147/RMHP. S327881
- Lowen M. Covid: Protests Take Place Across Italy Over Anti-Virus Measures (2020). Available from: https://www.bbc.com/news/world-europe-54701042 (Accessed December 16, 2020).
- De Albuquerque JP, Herfort B, Brenning A, Zipf A. A Geographic Approach for Combining Social Media and Authoritative Data Towards Identifying Useful Information for Disaster Management. *Int J Geogr Inf Sci* (2015) 29: 667–89. doi:10.1080/13658816.2014.996567
- Kuchler T, Russel D, Stroebel J. JUE Insight: The Geographic Spread of COVID-19 Correlates With the Structure of Social Networks as Measured by Facebook. J Urban Econ (2022) 127:103314. doi:10.1016/j.jue.2020.103314
- Gourisaria MK, Chandra S, Das H, Patra SS, Sahni M, Leon-Castro E, et al. Semantic Analysis and Topic Modelling of Web-Scrapped COVID-19 Tweet Corpora Through Data Mining Methodologies. *Healthcare (Basel)* (2022) 10(5):881. doi:10.3390/healthcare10050881
- Han X, Wang J, Zhang M, Wang X. Using Social Media to Mine and Analyze Public Opinion Related to COVID-19 in China. *Int J Environ Res Public Health* (2020) 17(8):2788. doi:10.3390/ijerph17082788
- Hussain A, Tahir A, Hussain Z, Sheikh Z, Gogate M, Dashtipour K, et al. Artificial Intelligence-Enabled Analysis of Public Attitudes on Facebook and Twitter Toward COVID-19 Vaccines in the United Kingdom and the United States: Observational Study. J Med Internet Res (2021) 23(4):e26627. doi:10.2196/26627
- Garba SM, Lubuma JM, Tsanou B. Modeling the Transmission Dynamics of the COVID-19 Pandemic in South Africa. *Math Biosci* (2020) 328:108441. doi:10.1016/j.mbs.2020.108441
- Li Z, Chen Q, Feng L, Rodewald L, Xia Y, Yu H, et al. Active Case Finding With Case Management: The Key to Tackling the COVID-19 Pandemic. *Lancet* (2020) 396(10243):63–70. doi:10.1016/S0140-6736(20)31278-2
- Ministry of Commerce People's Republic of China. Press Conference of the Joint Prevention and Control Mechanism of the State Council of China (2022). Available from: http://www.gov.cn/xinwen/gwylflkjz217/index.htm (Accessed March 29, 2020).
- Ran MS, Gao R, Lin JX, Zhang TM, Chan SKW, Deng XP, et al. The Impacts of COVID-19 Outbreak on Mental Health in General Population in Different Areas in China. *Psychol Med* (2022) 52(13):2651–60. doi:10.1017/S0033291720004717

- Wu Q, Wang H, Cai J, Li Y, Zhang H, et al. Vaccination Effects on Post-Infection Outcomes in the Omicron BA.2 Outbreak in Shanghai. *Emerg Microbes Infect* (2023) 12(1):e2169197. doi:10.1080/22221751.2023.2169197
- 20. National Health Commission. National Health Commission, the Ministry of Education, the Ministry of Science and Technology and the Administration of Traditional Chinese Medicine, Measures for the Ethical Review of Life Science and Medical Research Involving Humans (2023). Available from: https:// www.gov.cn/zhengce/zhengceku/2023-02/28/content\_5743658.htm (Accessed February 18, 2023).
- Blei DM, Ng AY, Jordan MI. Latent Irichlet Allocation. J Machine Learn Res (2003) 3:993–1022.
- Griffiths TL, Steyvers M. Finding Scientific Topics. Proc Natl Acad Sci USA (2004) 101:5228–35. doi:10.1073/pnas.0307752101
- Xie T, Qin P, Zhu L. Study on the Topic Mining and Dynamic Visualization in View of LDA Model. *Mod Appl Sci* (2018) 13(1):204–13. doi:10.5539/mas. v13n1p204
- Zhang C, Li QX, Cheng X. Text Sentiment Classification Based on Feature Fusion. Revue d'Intelligence Artificielle (2020) 34(4):515–20. doi:10.18280/ria. 340418
- Hochreiter S, Schmidhuber J. Long Short-Term Memory. Neural Comput (1997) 9(8):1735–80. doi:10.1162/neco.1997.9.8.1735
- Qian Q, Huang M, Lei J, Zhu X. Linguistically Regularized LSTMs for Sentiment Classification. arXiv. arXiv:1611.03949 (2016). Available from: https://arxiv.org/abs/1611.03949 (Accessed November 12, 2016).
- Šķestere L, Darģis R. Agenda-Setting Dynamics During COVID-19: Who Leads and Who Follows? Soc Sci (2022) 11(12):556. doi:10.3390/socsci11120556
- Shi W, Zeng F, Zhang A, Tong C, Shen X, Liu Z, et al. Online Public Opinion During the First Epidemic Wave of COVID-19 in China Based on Weibo Data. *Humanit Soc Sci Commun* (2022) 9:159. doi:10.1057/s41599-022-01181-w
- Li J, Xu Q, Cuomo R, Purushothaman V, Mackey T. Data Mining and Content Analysis of the Chinese Social Media Platform Weibo During the Early COVID-19 Outbreak: Retrospective Observational Infoveillance Study. *JMIR Public Health Surveill* (2020) 6(2):e18700. doi:10.2196/18700
- Zhang F, Tang Q, Chen J, Han N. China Public Emotion Analysis Under Normalization of COVID-19 Epidemic: Using Sina Weibo. Front Psychol (2023) 9(13):1066628. doi:10.3389/fpsyg.2022.1066628
- Dillard AJ, Meier BP. Getting COVID-19: Anticipated Negative Emotions are Worse Than Experienced Negative Emotions. *Soc Sci Med* (2023) 320:115723. doi:10.1016/j.socscimed.2023.115723
- Huang X, Liang C, Li M, Chen H, Li Z, Ruan Q, et al. Refocus on Immunogenic Characteristics of Convalescent COVID-19 Challenged by Prototype SARS-CoV-2. Vaccines (Basel) (2023) 11(1):123. doi:10.3390/vaccines11010123
- Wang M, Yi J, Jiang W. Study on the Virulence Evolution of SARS-CoV-2 and the Trend of the Epidemics of COVID-19. *Math Methods Appl Sci* (2022) 45(11):6515–34. doi:10.1002/mma.8184
- 34. Abesinghe S, Kankanamge N, Yigitcanlar T, Pancholi S. Image of a City Through Big Data Analytics: Colombo From the Lens of Geo-Coded Social Media Data. *Future Internet* (2023) 15(1):32. doi:10.3390/fi15010032
- Inversini A, Williams NL, Rega I, Samakovlis I. Modelling Twitter Conversations in #favela Towards the Conceptualization of the eVoice of the Unheard. J Inf Commun Ethics Soc (2020) 18(4):529–51. doi:10.1108/JICES-09-2019-0101

Copyright © 2023 Xin, Tan and Ren. This is an open-access article distributed under the terms of the Creative Commons Attribution License (CC BY). The use, distribution or reproduction in other forums is permitted, provided the original author(s) and the copyright owner(s) are credited and that the original publication in this journal is cited, in accordance with accepted academic practice. No use, distribution or reproduction is permitted which does not comply with these terms.