Efficient ARQ Retransmission Schemes for Two-Way Relay Networks

Quoc-Tuan Vien, Le-Nam Tran, and Huan X. Nguyen

Abstract—In this paper¹, we investigate different practical automatic repeat request (ARQ) retransmission protocols for twoway wireless relay networks based on network coding (NC). The idea of NC is applied to increase the achievable throughput for the exchange of information between two terminals through one relay. Using NC, throughput efficiency is significantly improved due to the reduction of the number of retransmissions. Particularly, two improved NC-based ARQ schemes are designed based on go-back-N and selective-repeat (SR) protocols. The analysis of throughput efficiency is then carried out to find the best retransmission strategy for different scenarios. It is shown that the combination of improved NC-based SR ARQ scheme in the broadcast phase and the traditional SR ARQ scheme in the multiple access phase achieves the highest throughput efficiency compared to the other combinations of ARQ schemes. Finally, simulation results are provided to verify the theoretical analysis.

Index Terms—Two-way relay network, network coding, ARQ protocol.

I. Introduction

Recently, there has been a growing interest in relaying techniques for wireless systems with the aim of throughput enhancement and quality improvement by exploiting the spatial diversity gains [2]–[5]. Relays can be used not only to improve the service quality and link capacity for local users which are located near the source but also to enhance the coverage and throughput for remote users [6], [7]. Motivated by these benefits, the relay-assisted communications are incorporated in some wireless standard bodies such as cellular [8], ad hoc [9], sensor [10], ultra-wideband body area [11], and storage [12] networks. Generally, we can classify a data transmission in relay networks into two categories: one-way or two-way relay channel. One-way relay channel considers unidirectional communication where a source terminal sends data to a destination through the relay. Several cooperation strategies were proposed for one-way relay channel such as discussed in [2], [4]. On the other hand, two-way relay channel refers to a scenario where two parties want to exchange information

Manuscript received January 14, 2011, revised March 26, 2011.

The material in this paper was presented in part at the 18th International Conference on Software, Telecommunications and Computer Networks (Soft-COM 2010), Split-Bol, Croatia, Sept. 2010.

- Q.-T. Vien is with School of Engineering & Computing, Glasgow Caledonian University, Glasgow G4 0BA, United Kingdom. Email: quoctuan.vien@gcu.ac.uk.
- L.-N. Tran is with Signal Processing Laboratory, ACCESS Linnaeus Center, KTH Royal Institute of Technology, SE-100 44 Stockholm, Sweden. Email: lnt@kth.se
- H. X. Nguyen is with School of Engineering and Information Sciences, Middlesex University, The Burroughs, London NW4 4BT, United Kingdom. Email: h.nguyen@mdx.ac.uk.
 - ¹This paper was partly presented in SoftCOM 2010 conference (see [1]).

with each other. Hence, the relay can be used to improve the performance of both transmissions simultaneously. The two-way communication channel was first investigated by Shannon with the derivation of inner and outer bounds on the capacity region [13].

Network coding (NC) [14], [15] has emerged as a new coding paradigm to increase the system throughput for communication networks. NC allows intermediate nodes (relays) to mix signals received from multiple links for subsequent transmissions, e.g., using XOR operator to mix two signals from two terminals. Many NC-based schemes have been proposed to improve dramatically the network throughput of some particular relay topologies, such as relay-assisted bidirectional channels [16], [17], broadcast channels [18], [19], multicast channels [20], [21], and unicast channels [22], [23]. Here, we investigate the application of NC to two-way relay channels which have recently interested many studies, e.g., [24]–[29]. An end node in two-way relay channels can decode the signals from another node by XORing its known signal with the combined signals received from the relay.

In addition to the improvement of throughput of relay communications using NC techniques, the reliability of data transmission should be taken into consideration, especially in wireless environment with deep fade and background noise. Basically, reliable information transmission over error-prone channels such as wireless medium employs a retransmission mechanism via a standard automatic repeat request (ARQ) protocol [30], where, if a packet cannot be decoded, it is discarded and retransmitted again. The theoretical limits of ARQ systems in two-way communication were first investigated by Shannon [13], who demonstrated that the feedback could improve the reliability of a memoryless channel at all rates below its capacity although it could not increase the channel capacity. The most common basic schemes of ARQ include stop-and-wait (SW), go-back-N (GBN), and selective repeat (SR). Here, we consider the retransmission schemes for two-way wireless relay networks based on NC. In fact, ARO protocols with NC were generally studied in [31] and applied to other system models such as broadcast channel in [18], multicast transmission in [21]. The principle of NC applied to ARQ schemes is that the sender may XOR the disjoint corrupted packets of different receivers together and retransmit them to all the involving receivers.

The existing ARQ strategies for NC-based wireless system do not lend themselves to practical applications since they were developed with some ideal assumptions. For example, the ARQ scheme for broadcasting in [18] can be viewed as a SR ARQ scheme with infinite buffer at the sender and receivers.

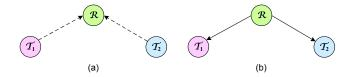


Fig. 1. Two-way relay channel: (a) MA phase and (b) BC phase.

In this paper, we consider the retransmission protocol of twoway relay networks including two end nodes and a relay node. Different ARQ strategies are thoroughly presented for the comparison between the non-NC based schemes and NCbased schemes. The applicability of traditional ARQ protocols such as SW, GBN and SR is discussed in the context of NC-based two-way relay channel. The information exchange between two end nodes can be divided into two distinct phases: multiple access (MA) phase when two nodes send their data to relay, and broadcast (BC) phase when relay broadcasts the combined packet to both nodes. The traditional ARQ approaches can be easily applied to the MA phase because the relay receives signals from end nodes independently. In BC phase, the relay XORs the erroneous packets and broadcasts the combined packets to both end nodes. In this phase, we firstly study the NC-based SW ARQ scheme as the simplest form of ARQ retransmission strategies. Then, in order to obtain the benefits of NC, two improved schemes, namely NC-based GBN ARQ and NC-based SR ARQ, are designed and explained in details. For comparison purpose, we also analyse the performance of ARQ systems on NC-based twoway wireless relay networks in terms of throughput efficiency. The simulation results show that the better performance is achieved with our proposed schemes comparing with the traditional non-NC retransmission schemes and the theoretical analysis is consistent with numerical throughput efficiency.

The rest of this paper is organized as follows: In Section II, we describe the system model and ARQ strategies of the two-way wireless relay networks. The throughput efficiency is analyzed in Section III for each ARQ retransmission scheme. We present the numerical results in Section IV and Section V concludes this paper.

II. SYSTEM MODEL AND ARQ STRATEGIES

We consider a topology with two terminal nodes \mathcal{T}_i , i=1,2, and one relay node \mathcal{R} as shown in Fig. 1. The exchange of information between \mathcal{T}_1 and \mathcal{T}_2 is assisted by \mathcal{R} with the assumption that \mathcal{T}_1 cannot communicate directly with \mathcal{T}_2 . The nodes are assumed to operate in half-duplex mode, i.e. they cannot transmit and receive simultaneously. In two-way relay networks, the data exchange consists of two consecutive phases: multiple access (MA) phase and broadcast (BC) phase.

First, in the MA phase, \mathcal{T}_1 and \mathcal{T}_2 send their own packets to \mathcal{R} until the packets are received successfully (at \mathcal{R}). When \mathcal{R} detects errors in a packet, \mathcal{R} requests the corresponding node to retransmit the erroneous packet. In reality, several ARQ retransmission mechanisms were developed for lossy channels such as SW, GBN, and SR. The choice of an ARQ scheme depends on the deployment scenario and application. In order to apply NC, the relay has to wait until it receives

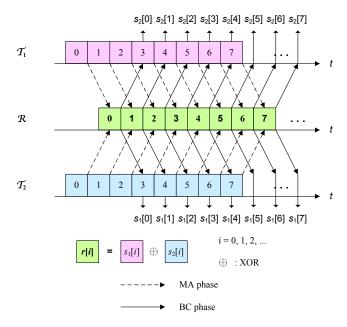


Fig. 2. Two-way relay channel with NC.

two correct packets from both nodes \mathcal{T}_1 and \mathcal{T}_2 . Without loss of generality, we assume that \mathcal{T}_1 and \mathcal{T}_2 wish to exchange K packets, denoted by $s_1[i]$ and $s_2[i]$, i=0,...,K-1, respectively. The two-way relay communications with NC is illustrated in Fig. 2. When \mathcal{R} receives and decodes two packets from \mathcal{T}_1 and \mathcal{T}_2 successfully, it forms a new packet by XORing the bits of the received packets, which is given by

$$r[i] = s_1[i] \oplus s_2[i], i = 0, ..., K - 1,$$
 (1)

where \oplus denotes the XOR operator.

Then, in the BC phase, the XOR packets r[i], i=0,...,K-1, are broadcasted to both terminal nodes. Assuming successful transmissions in BC phase, each node extracts its interested packets by XORing r[i] with its own packets

$$\hat{s}_2[i] = r[i] \oplus s_1[i], i = 0, ..., K - 1, \tag{2}$$

$$\hat{s}_1[i] = r[i] \oplus s_2[i], i = 0, ..., K - 1.$$
 (3)

When a packet is found to contain errors or lost at \mathcal{T}_i , \mathcal{R} is forced to resend the packet. Suppose r[0] and r[2] are erroneously detected at \mathcal{T}_1 and \mathcal{T}_2 , respectively. We assume that the packet number is known at all nodes. Without NC, the relay retransmits r[0] to \mathcal{T}_1 and r[2] to \mathcal{T}_2 , one after the other. Thus, the number of retransmissions for \mathcal{R} is two. With NC-based ARQ, \mathcal{R} broadcasts a new packet $r[0] \oplus r[2]$. As a result, it reduces the number of retransmissions to one. The above example demonstrates how NC can increase the bandwidth efficiency. For the comparison of different ARQ protocols with or without NC which can be applied to the BC phase, let us consider an example as illustrated in Fig. 3.

- *Memoryless ARQ*: As shown in Fig. 3(a), this is the simplest scheme where the relay merely retransmits the combined packet until it receives acknowledgements (ACKs) from two terminals.
- Typical ARQ: In this scheme, the relay only retransmits the lost packet which has not been correctly received in

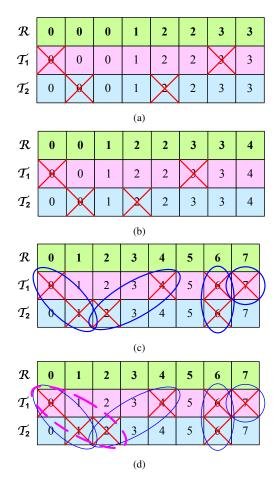


Fig. 3. BC phase with: (a) Memoryless ARQ, (b) Typical ARQ, (c) NC-based ARQ, and (d) Improved NC-based ARQ.

any previous time slot of both terminals. As illustrated in Fig. 3(b), this scheme is better than scheme A in terms of bandwidth usage in the scenario the packet is lost in the current time slot, but it was received correctly in the previous time slot.

- NC-based ARQ: Instead of sending immediately the lost packet, the relay in this scheme maintains a list of lost packets and waits until K packets have been received. After that, the relay forms new packets by XORing the lost packets from two terminals and broadcasts these combined packets. Based on the correctly decoded packet, the terminal can recover the lost packet by XORing this correct packet with the XOR packet. If the combined packet is lost, it will be retransmitted until two terminals receive this packet with no error. Fig. 3(c) shows an example of this scheme. The lost packets of \mathcal{T}_1 and \mathcal{T}_2 are $\{r[0], r[4], r[6], r[7]\}$ and $\{r[1], r[2], r[6]\}$, respectively. In the retransmission phase, the combined packets for retransmission are $r[0] \oplus r[1]$, $r[2] \oplus r[4]$, r[6], and r[7]. Hence, we only need to retransmit 4 packets, compared to 5 retransmissions without NC.
- Improved NC-based ARQ: A dynamic change of the combined packets based on the correctly received packets at the terminals is considered to improve the throughput efficiency of NC-based ARQ scheme due to the retrans-

mission of the same combined packets. Let us consider Fig. 3(d) with the same lost packets as Fig. 3(c) for NC-based retransmission. Suppose that the combined packets $r[0] \oplus r[1]$ and $r[2] \oplus r[4]$ are lost at \mathcal{T}_1 and \mathcal{T}_2 in the first retransmission, respectively. Thus, \mathcal{T}_1 and \mathcal{T}_2 cannot recover packet r[0] and r[2], respectively. Instead of retransmitting these two lost combined packets as NC-based ARQ scheme, \mathcal{R} can transmit only $r[0] \oplus r[2]$, i.e., 1 retransmission is reduced.

Theoretically, we can apply the above ARQ protocols in the BC phase. However, the latency in the transmission should be considered in practice. In what follows, we describe different practical ARQ retransmission mechanisms in the BC phase in the context of NC.

- 1) Scheme A NC-based SW ARQ: This is the simplest form of ARQ retransmission strategies. The relay sends one XOR packet at a time and wait for ACKs from both terminals. Scheme A produces a low bandwidth efficiency since the relay does not send any further packets in the waiting period.
- 2) Scheme B Improved NC-based GBN ARQ: In this scheme, \mathcal{R} maintains a window of N packets (window size) that can be sent continuously without receiving ACKs from \mathcal{T}_1 and \mathcal{T}_2 . With traditional GBN ARQ, the nodes only accept packets in order. If a packet is erroneous at T_i , T_i will send a non-acknowledgement (NACK) signal to R and reject all subsequent packets until the missing packet is received. However, in order to get the benefit of NC, we develop a modified GBN ARQ in our improved NC-based GBN ARQ scheme where a window is required at both \mathcal{T}_1 and \mathcal{T}_2 . The idea of this window design for both terminals means that if a packet is erroneous at \mathcal{T}_i , \mathcal{T}_i will try to receive some more following packets from R until it receives a second erroneous packet. When the second error happens, \mathcal{T}_i rejects all subsequent packets. Upon receiving NACKs from \mathcal{T}_1 and/or \mathcal{T}_2 , the relay creates new packets by XORing the erroneous packets and broadcasts these XOR packets. We illustrate the operation of NC-Based GBN ARQ in Fig. 4(a) with a window size of 8 packets. In this example, suppose the packets $\{r[1], r[3], r[6], r[7]\}$ and $\{r[2], r[5], r[6]\}$ are not successfully decoded at \mathcal{T}_1 and \mathcal{T}_2 , respectively. At first, \mathcal{T}_1 receives packet r[1] with error, but \mathcal{T}_2 receives this packet with no error. Next, \mathcal{T}_1 successfully receives r[2] and saves this in its buffer. Since \mathcal{T}_1 receives r[3] with error, it ignores all the subsequent packets. At \mathcal{T}_2 , it receives erroneous r[2]. It also tries to receive r[3] and r[4]. After that, it ignores all following packets received from \mathcal{R} since r[5] has error. Thus, in the retransmission phase, the sequence of retransmitted packets are $\{a = r[1] \oplus r[2], r[3], r[4], r[5], ...\}$.
- 3) Scheme C Improved NC-based SR ARQ: The relay in scheme B re-sends multiple packets when errors or losses occur. Thus, it shows a poor efficiency performance, especially when the packet error rate (PER) is small. In NC-based SR ARQ, \mathcal{R} continues to send a number of packets in its window even after a frame loss. Each node maintains a receive window of sequence numbers that can be accepted. Only the corrupted packets are repeated. Then, the relay continues the transmission sequence where it left off instead of repeating any subsequent correctly received packets. Let

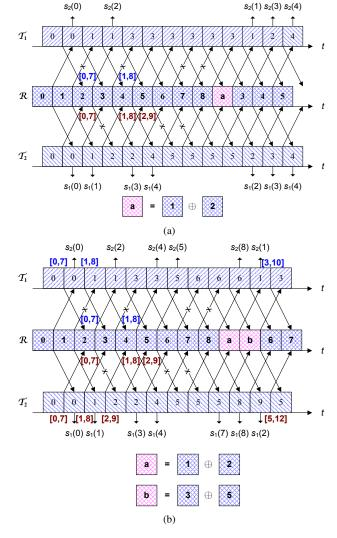


Fig. 4. BC phase with: (a) Improved NC-based GBN ARQ, (b) Improved NC-based SR ARQ,

us demonstrate the operation of this scheme in Fig. 4(b) by examining a specific example. Similarly, we assume the packets $\{r[1], r[3], r[6], r[7]\}$ and $\{r[2], r[5], r[6]\}$ are corrupted at \mathcal{T}_1 and \mathcal{T}_2 , respectively. The window size of all nodes is 8 packets. After the relay empties its window, it re-sends packets $\{a=r[1]\oplus r[2], b=r[3]\oplus r[5], r[6], r[7], r[9], r[10], \ldots\}$.

III. THROUGHPUT EFFICIENCY ANALYSIS

In this section, we study the throughput efficiency of NC-based two-way relay system over several ARQ retransmission protocols where throughput efficiency η is defined as the ratio of the total number of data bits to the average number of transmitted bits.

A. Scheme A

In MA phase, the number of transmissions that successfully delivers a packet to the relay \mathcal{R} from the terminal \mathcal{T}_i , i=1,2, follows a geometric distribution with parameter $1-P_{r_i}$, where P_{r_i} is defined as the PER of the link $\mathcal{T}_i \to \mathcal{R}$. Here, P_{r_i} is calculated by

$$P_{r_i} = 1 - (1 - p_{r_i})^N, (4)$$

where p_{r_i} denotes the bit error rate (BER) of the link $\mathcal{T}_i \to \mathcal{R}$ and N is the number of bits in a packet. Thus, the average number of transmissions is computed as

$$n_i^{MA} = \frac{1}{1 - P_{r_i}}. (5)$$

Let us define R_{t_i} as the transmission rate in bit per second (bps) of each terminal. The required time to transmit one packet of N bits from terminal \mathcal{T}_i to \mathcal{R} using SW ARQ is given by

$$t_{p_i}^{MA} = \frac{N\left(1 + \frac{2(t_{prop} + t_{emis})R_{t_i}}{N}\right)}{R_{t_i}},$$
 (6)

where t_{prop} and t_{emis} are defined as propagation and emission delay in seconds, respectively. Thus, the required transmission time of terminal \mathcal{T}_i is

$$t_{r_i}^{MA} = t_{p_i}^{MA} n_i^{MA}. (7)$$

In order to apply NC, the relay should wait until it receives successfully data from both terminals, i.e., after $\max\{t_{r_1}^{MA}, t_{r_2}^{MA}\}$. Therefore, the number of bits received at $\mathcal R$ is

$$N_{\mathcal{R}} = \max\{R_{t_1} t_{r_1}^{MA}, R_{t_2} t_{r_2}^{MA}\}.$$
 (8)

In BC phase using scheme A, the number of required transmissions that both terminals simultaneously receive a packet with no error follows a geometric distribution with parameter $(1-P_{t_1})(1-P_{t_2})$, where P_{t_i} is defined as PER of the link $\mathcal{R} \to \mathcal{T}_i$ and is calculated by

$$P_{t_i} = 1 - (1 - p_{t_i})^N, (9)$$

where p_{t_i} denotes the BER of the link $\mathcal{R} \to \mathcal{T}_i$. Thus, the average number of required transmissions to transmit a correct packet from \mathcal{R} to both \mathcal{T}_1 and \mathcal{T}_2 is given by

$$n_A^{BC} = \frac{1}{(1 - P_{t_1})(1 - P_{t_2})}. (10)$$

With SW ARQ protocol, the required time to transmit one packet from \mathcal{R} to \mathcal{T}_i , i = 1, 2, is equally given by

$$t_{p_A}^{BC} = \frac{N\left(1 + \frac{2(t_{prop} + t_{emis})R_r}{N}\right)}{R_r},\tag{11}$$

where R_r [bps] is the transmission rate of relay. Thus, the required transmission time of \mathcal{R} is

$$t_{r_A}^{BC} = t_{p_A}^{BC} n_A^{BC}, (12)$$

and the number of transmitted bits at $\ensuremath{\mathcal{R}}$ is

$$N_{\mathcal{T}} = R_r t_{r_A}^{BC}. (13)$$

Therefore, the throughput efficiency when using SW ARQ in MA phase and scheme A in BC phase is computed as Eq. (14) (see below), where M is the number of data bits each terminal wants to exchange.

From now on, we use (14) as a general formula of throughput efficiency for other following schemes. We observe that $M,\ R_{t_i},\ n_i^{MA},\ i=1,2,$ and R_r are unchanged. Thus, the analysis is simplified to determine $t_{p_i}^{MA},\ n_X^{BC},$ and $t_{p_X}^{BC}$ depending on the type of ARQ retransmission protocol X, where $X\in\{A,B,C\}$, in BC phase.

$$\eta_{A} = \frac{2M}{N_{\mathcal{R}} + N_{\mathcal{T}}} \\
= \frac{2M}{\max\{R_{t_{1}}t_{p_{1}}^{MA}n_{1}^{MA}, R_{t_{2}}t_{p_{2}}^{MA}n_{2}^{MA}\} + R_{r}t_{p_{A}}^{BC}n_{A}^{BC}} \\
= \frac{2M}{N\max\{\frac{1 + \frac{2(t_{prop} + t_{emis})R_{t_{1}}}{N}}{1 - P_{r_{1}}}, \frac{1 + \frac{2(t_{prop} + t_{emis})R_{t_{2}}}{N}}{1 - P_{r_{2}}}\} + N\frac{1 + \frac{2(t_{prop} + t_{emis})R_{r}}{N}}{(1 - P_{t_{1}})(1 - P_{t_{2}})}}, (14)$$

B. Scheme B

In MA phase, when using GBN ARQ, the average time to transmit one packet from terminal \mathcal{T}_i to \mathcal{R} is given by

$$t_{p_i}^{MA} = \frac{N\left(1 + (W_s - 1)P_{r_i}\right)}{R_{t_i}},\tag{15}$$

where W_s denotes the window size indicating the range of packets that the terminal is allowed to transmit.

In BC phase using improved NC-based ARQ, with sufficiently large buffer size, the average number of transmissions to transmit a packet to both terminals can be approximated to the average number of transmissions to transmit a packet to the terminal with larger packet error probability. Thus,

$$n_B^{BC} = \frac{1}{1 - \max\{P_{t_1}, P_{t_2}\}}. (16)$$

Using GBN ARQ, the average time to transmit one packet from \mathcal{R} to \mathcal{T}_i , i = 1, 2, is given by

$$t_{p_{B_i}}^{BC} = \frac{N\left(1 + (W_s - 1)P_{t_i}\right)}{R_r}. (17)$$

And the average time to transmit one packet from the relay to both terminals is

$$t_{p_B}^{BC} = \max\{t_{p_{B_1}}^{BC}, t_{p_{B_2}}^{BC}\}. \tag{18}$$

Therefore, the throughput efficiency is computed as Eq. (19) (see below).

C. Scheme C

In MA phase, when using SR ARQ, the average time to transmit one packet from terminal \mathcal{T}_i to \mathcal{R} is given by

$$t_{p_i}^{MA} = \frac{N}{R_t}. (20)$$

In BC phase, with improved NC-based ARQ protocol, n_C^{BC} is similarly given by (16).

Using SR ARQ, the average time $t_{p_{C_i}}^{BC}$ to transmit one packet from \mathcal{R} to $\mathcal{T}_i,~i=1,2,$ is given by

$$t_{p_{C_i}}^{BC} = \frac{N}{R_r}. (21)$$

And the average time to transmit one packet from the relay to both terminals is

$$t_{p_C}^{BC} = t_{p_{C_i}}^{BC}, i = 1, 2. (22)$$

Therefore, the throughput efficiency is computed as

$$\eta_C = \frac{2M}{N \max\{\frac{1}{1 - P_{r_1}}, \frac{1}{1 - P_{r_2}}\} + \frac{N}{1 - \max\{P_{t_1}, P_{t_2}\}}}.$$
 (23)

Remark 1. Scheme C achieves the highest throughput efficiency while that of scheme A is the lowest. For the comparison, let us assume that

$$\frac{2(t_{prop} + t_{emis})R_{t_1}}{N} \approx \frac{2(t_{prop} + t_{emis})R_{t_2}}{N}$$
$$\approx \frac{2(t_{prop} + t_{emis})R_r}{N} \approx W_s - 1.$$

From (14) and (19), it can be seen that $\eta_B > \eta_A$ since $(W_s-1)P_{r_i} < \frac{2(t_{prop}+t_{emis})R_{t_i}}{N}, i=1,2, \ (W_s-1)\max\{P_{t_1},P_{t_2}\} < W_s-1 = \frac{2(t_{prop}+t_{emis})R_r}{N}, \ \text{and} \ 1-\max\{P_{t_1},P_{t_2}\} > (1-P_{t_1})(1-P_{t_2}).$ Similarly, from (23) and (19), we can also observe that $\eta_C > \eta_B$ since $W_s > 1$. Thus,

$$\eta_C > \eta_B > \eta_A. \tag{24}$$

Remark 2. While schemes B and C require a higher computational complexity at the relay node due to the NC operation in the retransmission and a buffer window of size W_s at all nodes, scheme A is the simplest ARQ strategy with no computation at the relay and only one packet in the buffer of all nodes. Specifically, N additional XOR operations are required for each combination in schemes B and C since each packet includes N bits.

IV. NUMERICAL RESULTS

In this section, Monte Carlo simulation results of throughput efficiency for different ARQ schemes in different phases - MA phase, BC phase, and whole system - are shown in Figs. 5, 6, and 7, respectively. The packet size is assumed to be 1024 bits, including 1000 data bits and 24 error checking bits, i.e., N=1024 and M=1000. The fraction $[2(t_{prop}+t_{emis})R_{t_i}]/N$, i=1,2, is assumed to be (W_s-1) . The window size W_s is set to be 10.

Fig. 5 shows the simulation and theoretical results of throughput efficiency as a function of BER in the MA phase with SW, GBN, and SR ARQ retransmission schemes. In this phase, NC is not applied in the retransmission. The BERs of the MA links from the source to the relay are set to be equal to each other, i.e., $p_{r_1} = p_{r_2} = \text{BER}$. We observe that with the same parameters in good channel condition (i.e., low BER), the throughput efficiency of the SR ARQ protocol is always higher than that the GBN ARQ protocol, and both protocols outperform the SW ARQ protocol. Additionally, the simulation results show that they are consistent with the theoretical analysis.

Fig. 6 shows the results of throughput efficiency in the BC phase of proposed schemes and traditional non-NC schemes.

$$\eta_B = \frac{2M}{N \max\{\frac{1 + (W_s - 1)P_{r_1}}{1 - P_{r_1}}, \frac{1 + (W_s - 1)P_{r_2}}{1 - P_{r_2}}\} + N \frac{1 + (W_s - 1)\max\{P_{t_1}, P_{t_2}\}}{1 - \max\{P_{t_1}, P_{t_2}\}}}.$$
(19)

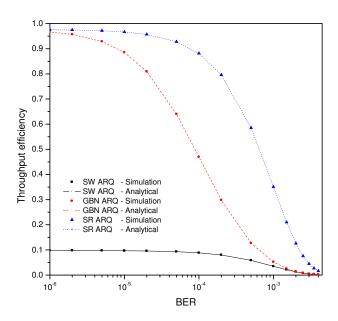


Fig. 5. Throughput efficiency of MA phase.

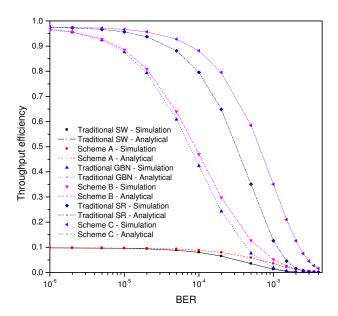


Fig. 6. Throughput efficiency of BC phase.

The BERs of two terminal nodes are set to be equal to each other, i.e. $p_{t_1} = p_{t_2} = \text{BER}$. We observe that the throughput efficiency of improved NC-based SR ARQ is higher than that of improved NC-based GBN ARQ, and again these two protocols outperform the SW ARQ protocol. With NC, the proposed schemes are shown to be better than the traditional non-NC schemes for all ARQ retransmission protocols in terms of throughput efficiency thanks to the reduction in the number of retransmissions. The simulation and theoretical results are again proved to be consistently matched.

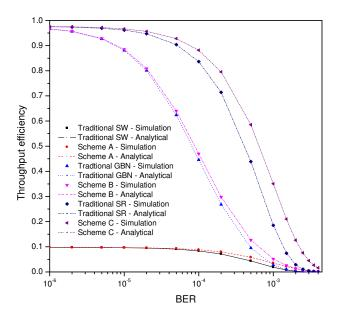


Fig. 7. Throughput efficiency of two-way relay network considering both MA and BC phase.

Fig. 7 shows the results of throughput efficiency when considering the whole system (i.e., including both MA and BC phases). The observation is quite similar to the scenario of BC phase when we combine the retransmission techniques and ARQ protocols in BC phase with ARQ protocols in MA phase. This also confirms the statement (24) in Remark 1.

In summary, we observe through simulation results that the higher throughput efficiency is achieved with improved techniques based on NC. However, there is a trade-off between the throughput efficiency and the complexity due to the requirement of buffer size and NC process.

V. CONCLUSION

In this paper, we design ARQ retransmission strategies for network coding based two-way wireless relay networks. Different retransmission techniques with three basic ARQ protocols are studied through the comparison of throughput efficiency. We found that the best strategy in the sense of throughput efficiency is the scheme where the improved NC-based SR ARQ is applied in BC phase and the SR ARQ protocol is used in MA phase. With this combination, better throughput efficiency is obtained when compared with the traditional non-NC schemes, however, at the expense of higher complexity due to additional signal processing of using NC and the requirement of buffer at the transmitter/receiver.

REFERENCES

[1] Q.-T. Vien, L.-N. Tran, and H. X. Nguyen, "Network coding-based ARQ retransmission strategies for two-way wireless relay networks," in *Proc. IEEE SoftCOM 2010*, Split, Croatia, Sep. 2010, pp. 180–184.

- [2] A. Sendonaris, E. Erkip, and B. Aazhang, "User cooperation diversity -Part I. System description," *IEEE Trans. Commun.*, vol. 51, no. 11, pp. 1927–1938, Nov. 2003.
- [3] A. Sendonaris, E. Erkip, and B. Aazhang, "User cooperation diversity -Part II. Implementation aspects and performance analysis," *IEEE Trans. Commun.*, vol. 51, no. 11, pp. 1939–1948, Nov. 2003.
- [4] J. Laneman, D. Tse, and G. Wornell, "Cooperative diversity in wireless networks: Efficient protocols and outage behavior," *IEEE Trans. Inf. Theory*, vol. 50, no. 12, pp. 3062–3080, Dec. 2004.
- [5] J. Laneman and G. Wornell, "Distributed space-time-coded protocols for exploiting cooperative diversity in wireless networks," *IEEE Trans. Inf. Theory*, vol. 49, no. 10, pp. 2415–2425, Oct. 2003.
- [6] K. Loa, C.-C. Wu, S.-T. Sheu, Y. Yuan, M. Chion, D. Huo, and L. Xu, "IMT-advanced relay standards [WiMAX/LTE update]," *IEEE Commun. Mag.*, vol. 48, no. 8, pp. 40–48, Aug. 2010.
- [7] Y. Yang, H. Hu, J. Xu, and G. Mao, "Relay technologies for WiMax and LTE-advanced mobile systems," *IEEE Commun. Mag.*, vol. 47, no. 10, pp. 100–105, Oct. 2009.
- [8] I. Garcia, K. Sakaguchi, and K. Araki, "Cell planning for cooperative transmission," in *Proc. IEEE WCNC'08*, Las Vegas, USA, Mar. 2008, pp. 1769–1774.
- [9] S. Moh, "Two cooperation models and their optimal routing for cooperative diversity in wireless ad hoc networks," in *Proc. IEEE ISWCS'08*, Reykjavik, Iceland, Oct. 2008, pp. 57–61.
- [10] L. Sun, T. Zhang, L. Lu, and H. Niu, "Cooperative communications with relay selection in wireless sensor networks," *IEEE Trans. Consum. Electron.*, vol. 55, no. 2, pp. 513–517, May 2009.
- [11] Y. Chen, J. Teo, J. Lai, E. Gunawan, K. S. Low, C. B. Soh, and P. Rapajic, "Cooperative communications in ultra-wideband wireless body area networks: Channel modeling and system diversity analysis," *IEEE J. Sel. Areas Commun.*, vol. 27, no. 1, pp. 5–16, Jan. 2009.
- [12] A. Dimakis, V. Prabhakaran, and K. Ramchandran, "Decentralized erasure codes for distributed networked storage," *IEEE Trans. Inf. Theory*, vol. 52, no. 6, pp. 2809–2816, Jun. 2006.
- [13] C. Shannnon, "Two-way communication channels," in *Proc. 4th Berkeley Symp. Math. Statist. Probab.*, vol. 1, 1961, pp. 611–644.
- [14] R. Ahlswede, N. Cai, S.-Y. Li, and R. Yeung, "Network information flow," *IEEE Trans. Inf. Theory*, vol. 46, no. 4, pp. 1204–1216, Jul. 2000.
- [15] R. Koetter and M. Medard, "An algebraic approach to network coding," IEEE/ACM Trans. Netw., vol. 11, no. 5, pp. 782–795, Oct. 2003.
- [16] M. Ju and I.-M. Kim, "Error performance analysis of BPSK modulation in physical-layer network-coded bidirectional relay networks," *IEEE Trans. Commun.*, vol. 58, no. 10, pp. 2770–2775, Oct. 2010.
- [17] J. M. Park, S.-L. Kim, and J. Choi, "Hierarchically modulated network coding for asymmetric two-way relay systems," *IEEE Trans. Veh. Technol.*, vol. 59, no. 5, pp. 2179–2184, Jun. 2010.
- [18] D. Nguyen, T. Tran, T. Nguyen, and B. Bose, "Wireless broadcast using network coding," *IEEE Trans. Veh. Technol.*, vol. 58, no. 2, pp. 914–925, Feb. 2009.
- [19] C. Fragouli, J. Widmer, and J.-Y. Le Boudec, "Efficient broadcasting using network coding," *IEEE/ACM Trans. Netw.*, vol. 16, no. 2, pp. 450–463, Apr. 2008.
- [20] Y. Chen and S. Kishore, "On the tradeoffs of implementing randomized network coding in multicast networks," *IEEE Trans. Commun.*, vol. 58, no. 7, pp. 2107–2115, Jul. 2010.
- [21] P. Fan, C. Zhi, C. Wei, and K. Ben Letaief, "Reliable relay assisted wireless multicast using network coding," *IEEE J. Sel. Areas Commun.*, vol. 27, no. 5, pp. 749–762, Jun. 2009.
- [22] Y. Liu, W. Chen, J. Ji, and J. Zhang, "Network-coded cooperation for multi-unicast with non-ideal source-relay channels," in *Proc. IEEE ICC* 2010, Cape Town, South Africa, May 2010, pp. 1–5.
- [23] J. Liu, D. Goeckel, and D. Towsley, "Bounds on the throughput gain of network coding in unicast and multicast wireless networks," *IEEE J. Sel. Areas Commun.*, vol. 27, no. 5, pp. 582–592, Jun. 2009.
- [24] S. Katti, D. Katabi, W. Hu, H. Rahul, and M. Medard, "The importance of being opportunistic: Practical network coding for wireless environments," in *Proc.* 43rd Allerton'05, Montecillo, Illinois, USA, Sep. 2005.
- [25] S. Zhang, S. C. Liew, and P. P. Lam, "Hot topic: Physical-layer network coding," in *Proc. 12th ACM MobiCom'06*, New York, USA, Sep. 2006, pp. 358–365.
- [26] S. Katti, S. Gollakota, and D. Katabi, "Embracing wireless interference:

- Analog network coding," in *Proc. ACM SIGCOMM'07*, Kyoto, Japan, Aug. 2007, pp. 397–408.
- [27] S. Katti, H. Rahul, W. Hu, D. Katabi, M. Medard, and J. Crowcroft, "XORs in the air: Practical wireless network coding," *IEEE/ACM Trans. Netw.*, vol. 16, no. 3, pp. 497–510, Jun. 2008.
- [28] J. Zhang, K. Ben Letaief, P. Fan, and K. Cai, "Network-coding-based signal recovery for efficient scheduling in wireless networks," *IEEE Trans. Veh. Technol.*, vol. 58, no. 3, pp. 1572–1582, Mar. 2009.
- [29] R. Louie, Y. Li, and B. Vucetic, "Practical physical layer network coding for two-way relay channels: Performance analysis and comparison," *IEEE Trans. Wireless Commun.*, vol. 9, no. 2, pp. 764–777, Feb. 2010.
- [30] S. S. L. Chang, "Theory of information feedback systems," *IEEE Trans. Inf. Theory*, vol. 2, no. 3, pp. 29–40, Sep. 1956.
- [31] J. Kumar Sundararajan, D. Shah, and M. Medard, "ARQ for network coding," in *Proc. IEEE ISIT'08*, Toronto, Canada, Jul. 2008, pp. 1651– 1655.



Quoc-Tuan Vien received his BS degree from Ho Chi Minh City University of Technology, Vietnam, in 2005, and his MS degree from Kyung Hee University, Korea, in 2009, all in radio engineering. From 2005 to 2007, he was with Fujikura Fiber Optics Vietnam Company as a production-system engineer. He is currently working towards the PhD degree at Glasgow Caledonian University, Glasgow, UK, with a research studentship in broadband wireless systems. Since 2010, he has worked as a research and teaching assistant within the School of Engineering

and Computing at Glasgow Caledonian University. His research interests include MIMO systems and techniques, cooperative communications, and physical layer network coding.



Le-Nam Tran received the B.S. degree from Ho Chi Minh National University of Technology, Vietnam in 2003, the M.Sc and PhD degrees from Kyung Hee University, Seoul, Korea in 2006 and 2009, respectively, all in electrical engineering. He received the Best Paper Award from IITA in August 2005. From September 2009 to August 2010, he was a full-time lecturer at Kyung Hee University, Seoul, Korea. Since September 2010, he has been with Signal Processing Laboratory, Royal Institute of Technology (KTH), Stockholm, Sweden. His research interests

include mobile communication systems, equalization techniques, spread spectrum and CDMA schemes, multiuser MIMO systems.



Huan X. Nguyen (M'06) received his BSc from Hanoi University of Technology, Hanoi, Vietnam in 2000 and his PhD from the University of New South Wales, Sydney, Australia in 2007. During 2000-2003, he was with Vietnam Television where he focused on designing a terrestrial digital television network. In 2007, he joined the Institute of Advanced Telecommunications, Swansea University, Swansea, UK as a Research Officer. From 2008 to 2010, he was a Lecturer at the School of Engineering and Computing, Glasgow Caledonian University,

Glasgow, UK. He is currently a Senior Lecturer at School of Engineering and Information Sciences, Middlesex University, London, UK. His research interests include MIMO techniques, multi-carrier systems, and relay communications.