Boise State University

ScholarWorks

Geosciences Faculty Publications and Presentations

Department of Geosciences

4-4-2023

New U-Pb Geochronology for the Central Atlantic Magmatic Province, Critical Reevaluation of High-Precision Ages and Their Impact on the End-Triassic Extinction Event

Alisson L. Oliveira Boise State University

Mark D. Schmitz Boise State University

Corey J. Wall Boise State University

James L. Crowley
Boise State University

Antomat A. Macêdo Filho *Universidade de São Paulo*

See next page for additional authors

Publication Information

Oliveira, Alisson L.; Schmitz, Mark D.; Wall, Corey J.; Crowley, James L.; Macêdo Filho, Antomat A.; and Hollanda, Maria Helena B. M. (2023). "New U-Pb Geochronology for the Central Atlantic Magmatic Province, Critical Reevaluation of High-Precision Ages and Their Impact on the End-Triassic Extinction Event". *Scientific Reports*, *13*, 5485. https://doi.org/10.1038/s41598-023-32534-3

٠ د ام م	
Authors	M D
disson L. Oliveir	a, Mark D. Schmitz, Corey J. Wall, James L. Crowley, Antomat A. Macêdo Filho, and Ma
Helena B. M. Hol	daliud

scientific reports



OPEN New U-Pb geochronology for the Central Atlantic Magmatic Province, critical reevaluation of high-precision ages and their impact on the end-Triassic extinction event

Alisson L. Oliveira^{1,2⊠}, Mark D. Schmitz², Corey J. Wall², James L. Crowley², Antomat A. Macêdo Filho¹ & Maria Helena B. M. Hollanda¹

The end-Triassic extinction (ETE) event represents one of the 'big five' episodes of mass extinction. The leading hypothesis for the cause of the ETE is the intrusion of voluminous magmas of the Central Atlantic Magmatic Province (CAMP) into carbon-rich sediments of two South American sedimentary basins, around 201.5 Ma. The timing of dikes and sills emplacement, however, must be considered in light of age models from CAMP rocks occurring in North America. In this work, we present new highprecision ages for critical samples in NE Brazil (201.579 ± 0.057 Ma) and Canada (201.464 ± 0.017 Ma), in order to evaluate how the South and North American magmatic events compare at the 100-ka level, and to the ETE timing. We also discuss inter-laboratory reproducibility of high-precision CAMP ages, including the ²³⁰Th disequilibrium corrections that are made to zircon U-Pb dates. Our findings in this newly discovered extension of the CAMP large igneous province in NE Brazil support the hypothesis that the CAMP may be responsible for the ETE through the triggering of greenhouse gas release from magma-evaporite interactions (contact metamorphism) in the South American basins.

The Central Atlantic Magmatic Province (CAMP)¹ may have contributed to environmental changes that are demonstrably related to one of the 'big five' episodes of mass extinction^{2,3}, the end-Triassic extinction event (ETE). Causality between the ETE event and the CAMP continues to be a topic of scientific debate and discussion²⁻¹¹ within the broader context of whether and how large igneous provinces (LIPs) contribute to mass extinctions¹².

Establishing a sequence of magmatic and biotic events for the end-Triassic is challenging, as many stratigraphic sections with important fossil and biogeochemical proxy data for the ETE are marine, while most accessible CAMP lavas and intrusions are preserved in terrestrial strata. The work of Ref.⁴ and Ref.⁷ in the western North American Cordillera and Pucara Basin of Peru presents a rare opportunity to directly date marine successions that preserve biota and a carbon isotope excursion considered to reflect the onset of the marine ETE. Direct comparisons of CAMP rocks to the terrestrial ETE have been made in the Argana Basin (Morocco), Newark Basin (USA) and Fundy Basin (Canada), where most emplaced CAMP magmas post-date the continental extinction interval^{4-6,13}. The aforementioned studies have established the synchrony of the marine extinction $(201.51 \pm 0.15 \text{ Ma})^7$ with the age for the continental ETE $(201.564 \pm 0.015 \text{ Ma})^6$.

Notwithstanding this global extinction synchrony, the main hypothesis of the CAMP igneous event having a causal link to the extinction is based upon the dating of intrusions into the hydrocarbon-rich Amazonas and Solimões intracratonic basins in northern Brazil^{2,3,8–10}. The continental ETE timing is derived from orbitally tuning (via Astronomic Time Scales—ATS) sediments interbedded between CAMP flows⁶ dated by the chemical abrasion isotope dilution thermal ionization mass spectrometry (CA-IDTIMS)¹⁴. The North Mountain Basalt

¹Instituto de Geociências, Universidade de São Paulo, Rua Do Lago 562, São Paulo, SP 05508-080, Brazil. ²Department of Geosciences, Boise State University, 1910 University Drive, Boise, ID 83725, USA. [™]email: alisson_oliveira@hotmail.com

(NMB) is a critical CAMP extrusive in the Fundy Basin dated by multiple works^{2,4,6,10} and, based on the ATS model of Ref.⁶, is considered to be older than the continental ETE.

Still, the precise parsing of time around the Triassic-Jurassic boundary (TJB) and the end-Triassic extinction challenges the current state-of-the-art of CA-IDTIMS U-Pb zircon geochronology at the precision necessary to resolve the relative timing of the two events and necessitates careful consideration of systematic uncertainties that are normally of minor significance. One example is the 230 Th disequilibrium correction 15 ; in general, this correction is of minor significance if the uncertainties of the data are large enough (i.e., the resulting change in the date is negligible within the measured date error), if Th is not present in large proportions in the magma to account for important variation, or if the zircons are old enough that radiogenic ingrowth overwhelms the magnitude of the daughter product disequilibrium. These are not the case for zircon CA-IDTIMS dating of Mesozoic mafic LIPs with high-precision dates (weighted mean ages around 0.03% 2 σ -uncertainties $^{15-17}$) from single crystals that have high Th/U ratios 10 . In this vein, the analysis of independent reference materials in concert with unknown samples plays an important role in assessing the accuracy and inter-comparability of data produced via measurements in different laboratories.

In this work, we further test the CAMP-ETE causality hypothesis by presenting a high-precision CA-IDTIMS U-Pb zircon age for a previously undated CAMP dike swarm in NE-Brazil¹⁸. The Senador Pompeu dike is representative of a ~ 360 km long dike swarm hosted in the Precambrian basement of the Borborema Province, located ~ 1500 km eastward of the Amazonas Basin and exhibiting similar geochemical and isotopic characteristics to low-Ti magmas of the CAMP¹⁸⁻²⁰. Overall, the Senador Pompeu dikes (Fig. 1) differs from other neighboring Equatorial Atlantic Magmatic Province (EQUAMP) dikes by having higher MgO (>6 wt.%), lower contents of incompatible trace elements (Sr < 250 ppm), more radiogenic Nd isotope signatures (eNd > -1.5) and higher Ti/Zr ratios¹⁸. Within the Borborema Province, two dikes have been interpreted as part of the CAMP by geochemical and geochronological proxies, the Senador Pompeu and the Santa Quitéria dikes¹⁸. These two dike occurrences have a strong correlation to smaller dikes and two sills recently charted in the southeastern and northeastern border of the Parnaíba basin^{18,19,21}. The largest proportion (ca 295 km) is hosted in the Precambrian basement, while ca. 65 km is underneath Paleozoic sedimentary units in the basin 18,22 (Fig. S1-A). This new dike swarm, together with the Lavras da Mangabeira basalts²³, represents the easternmost occurrence of the CAMP magmatism in South America (Fig. 2), extending the province outcropping border approximately 800 km further east in South America. We present this result together with new high-precision dates of the North Mountain Basalt (NMB) and discuss the state of high-precision geochronology for the CAMP and a re-evaluation

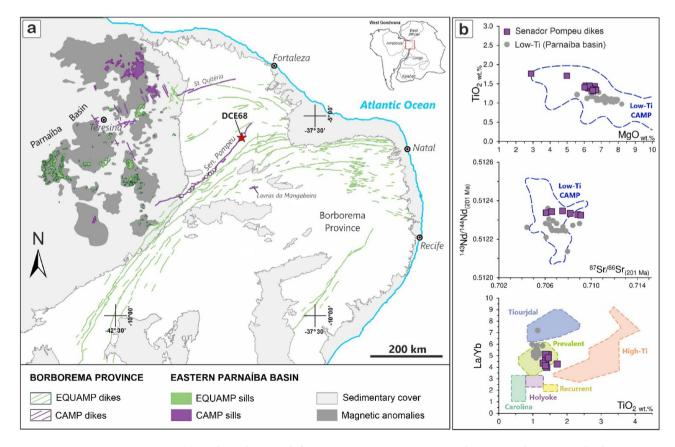


Figure 1. (a) Geological map with focus on Mesozoic LIPs in NE South America, the Equatorial Atlantic Magmatic Province³⁵—EQUAMP (~133.3 Ma, Cretaceous) and the Central Atlantic Magmatic Province¹—CAMP (~201.5 Ma Triassic) (modified from Ref.¹⁸). The dated sample (DCE68) of the Senador Pompeu dike swarm is highlighted by a red star. (b) Geochemical and isotopic aspects of Senador Pompeu dikes and CAMP Parnaíba basin sills (from Ref.¹⁸). Low-Ti fields and magma types from Ref.⁴⁵.

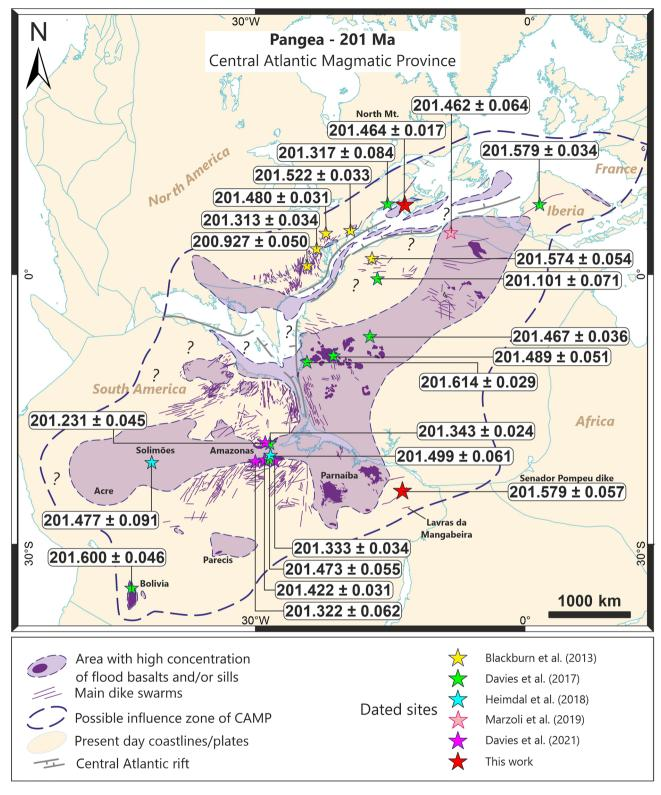


Figure 2. Reconstruction map of the Central Atlantic area during the Triassic-Jurassic Boundary (based on combined models of Ref.⁶⁵). Position of sills, flows and dikes are shown with locations of critical samples dated by the CA-ID TIMS method (2 σ uncertainty). New ages for the North Mountain Basalt (Canada) and the Senador Pompeu dike (NE Brazil) are presented. Previously dated samples^{2,3,6,10} were recalculated to new ²³⁰Th disequilibrium corrections. Map created using software GPlates v2.3 (https://www.gplates.org/) and ArcGis Software Package version 10.3.1 (http://desktop.arcgis.com/en/arcmap/).

of its relation to the ETE, particularly in light of consonant ²³⁰Th disequilibrium corrections for the database of extant U-Pb zircon ages. Moreover, we used the 100 Ma EARTHTIME synthetic U/Pb solution (ET100)²⁴ to demonstrate that the accuracy of our dating experiments is in accordance with other laboratories worldwide²⁵. For this study, both the ET100 and the NMB sample serve in the role of reference samples for comparison with other published data around the TJB and ETE.

Methodology

Our North Mountain Basalt zircon crystals are derived from the same sample (NMB03) dated by Ref.⁴, Ref.⁶ and Ref.^{2,10}. The zircon separation for NMB03 followed a conventional procedure of rock crushing, milling, magnetic and density concentrations, from which reasonably large crystals (>150 μ m) were selected for dating. The Senador Pompeu dike sample (DCE68) followed the chemical dissolution method of Ref.²⁶ for zircon concentration that allowed a recovery of small crystals (<80 μ m) that were not recoverable by conventional separation procedures.

Single crystal U-Pb zircon CA-IDTIMS analyses were done at the Isotope Geology Laboratory at Boise State University, following a modification of the chemical abrasion method of Ref. 14. Annealing of NMB03 crystals was done at 900 °C for 60 h in a muffle furnace; the DCE68 sample was annealed under the same conditions during the chemical dissolution separation. Zircons were then chemically abraded in individual 300 µL Teflon PFA microcapsules in 120 μL of 29 M HF with a trace of dilute HNO₃ in a single aggressive step for 12 h at 180 or 190 °C. After chemical abrasion, the residual grains were rinsed, reloaded into microcapsules, and spiked with the EARTHTIME^{27,28} mixed ET2535 tracer solution. The spiked grains were then totally dissolved (29 M HF at 220 °C for 48 h) and re-equilibrated (6 M HCl at 180 °C for 12 h) in Parr vessels, after which U and Pb were separated using an anion-exchange chromatographic procedure modified from Ref.²⁹, eluted together and dried with 2 μL of 0.05 N H₃PO₄. Pb and U were loaded on a single outgassed Re filament in 2 μL of a silicagel/phosphoric acid mixture³⁰. U and Pb isotopic measurements were made on Isotopx Phoenix or Isoprobe-T multicollector thermal ionization mass spectrometers equipped with an ion-counting Daly detector for single collector analysis of Pb isotopes, and Faraday cups with $10^{12}-\Omega$ resistors for static multicollection of uranium isotopes. U and Pb mass fractionation were corrected using the known ratios (202 Pb/ 205 Pb = 0.999239 ± 0.0265% 1 σ), 233 U/ 235 U = 0.995062 \pm 0.0054% 1 σ) of the ET2535 tracer solution. All common Pb in the zircon analyses was attributed to laboratory blank based upon numerous total procedural blank measurements. Although there is some intrinsic ²⁰⁴Pb within the ET100 solution we follow other published literature in assigning all apparent common Pb to laboratory blank. Experiments show that this assumption does not introduce significant bias in the calculated apparent ²⁰⁶Pb/²³⁸U date of the solution. ²⁰⁶Pb/²³⁸U ratios and dates for zircon analyses were corrected for initial 230 Th disequilibrium using a Th/U $_{[magma]}$ based upon measured whole rock host basalt compositions. No ²³⁰Th correction was applied to ET100 solution analyses.

U–Pb dates and uncertainties for each analysis were calculated using the algorithms of Ref. with a 235 U/ 205 Pb ratio of $100.233 \pm 0.05\%$ (1σ). All age calculations are based on the decay constants of Ref. and the terrestrial 235 U/ 238 U of Ref. The quoted age error includes analytical uncertainties of counting statistics, spike subtraction and Pbc correction, and is appropriate in comparisons with other 206 Pb/ 238 U ages obtained with the EARTHTIME spike. If used in comparison with ages derived from other U–Pb methods or decay schemes (e.g., 40 Ar/ 39 Ar), the uncertainty in the spike U/Pb ratio and the 238 U decay constant must be considered. Therefore, the errors for individual analyses are in the form of \pm X [Y/Z], where X is analytical uncertainty, Y is the tracer uncertainty (used for comparison with other U–Pb methods), and Z is the combined analytical, tracer, and 238 U decay constant uncertainty (i.e., 0.106%). Y and Z must be added to X in quadrature. All errors are reported as 2 σ ; the probability of fit of sample variance to a normal distribution expected from analytical errors was assessed using the reduced chi-squared, or mean squared weighted deviations (MSWD) statistic 34 .

Results

ET100. Twenty aliquots of the ET100 solution²⁴ were prepared with a range of radiogenic ²⁰⁶Pb (Pb*) contents from 1118.1 to 6.5 pg. All aliquots were equilibrated with the ET2535 tracer and purified by anion exchange chromatography following the same protocol used for zircon analysis. Analyses of > 800 pg of Pb* were measured by multicollector Faraday–Daly measurements, where the Faraday–Daly gain was controlled by analyzing the ²⁰⁵Pb isotope on both collectors. All other ET100 analyses (i.e., < 100 pg of Pb*) followed the same analytical protocol used for unknown zircons (i.e., using the Daly detector for Pb isotopes and Faraday cups for U isotopes). A weighted mean ²⁰⁶Pb/²³⁸U date of 100.168 ± 0.012 [0.032/0.112] Ma (n = 6, MSWD = 1.35) was calculated from the large (i.e., > 800 pg) Pb* aliquots. When considering only the solutions with less than 100 pg of Pb*, which are more comparable in Pb* and analytical protocol for the CAMP zircons, a ²⁰⁶Pb/²³⁸U date of 100.188 ± 0.010 [0.031/0.112] Ma (n = 14, MSWD = 1.26) was obtained (Supplementary File Table 1, Fig. 3). The two results cannot be distinguished at the 95% confidence interval, and provide a first approximation of the ~ 0.01% limits of analytical resolution using our U–Pb isotope dilution techniques.

North Mountain Basalt. Sixteen single crystals from the NMB03 sample were analyzed (Supplementary File Table 1). We used two different mass spectrometers and two different chemical abrasion temperatures to compare different dating protocols. From the 16 analyses, 9 were done by abrasion at 180 °C from which 8 were analyzed on the Isoprobe-T and 1 on the Phoenix spectrometer; the other 7 analyses were treated at 190 °C, where 3 were analyzed on the Isoprobe-T and 4 on the Phoenix spectrometer. The differing chemical abrasion temperatures and mass spectrometers were used to assess Pb loss, dead-time corrections, and reproducibility of data. The experiments, however, did not render systematically different results. Of the 16 individual grains analyzed, 13 yielded concordant and equivalent isotope ratios from which we calculated a weighted mean date

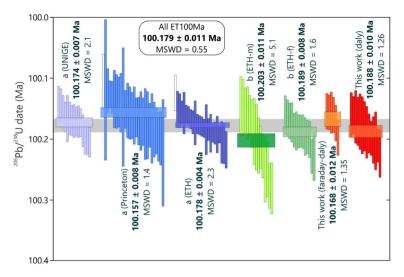


Figure 3. Compilation of ET100Ma solution $^{206}\text{Pb}/^{238}\text{U}$ apparent ages using the ET2535 spike (from a—Ref. 25 , b—Ref. 38 and this work). Blank boxes represent outliers not included in weighted mean age calculations. Different laboratories are discriminated in parenthesis, as well as Pb analyses measured by electron multipliers (m), Faraday cups (f), Daly photomultiplier (d) or a combination of methods (f-d). The grey bar through the middle of the plot is centered on 100.179 ± 0.011 Ma, which illustrates a $\pm 0.011\%$ variation between laboratories.

of 201.464 ± 0.017 Ma [0.1/0.24] Ma (MSWD = 1.28; Figs. 4, 5). Another 3 analyses were slightly but resolvably older, compatible with previous reports^{2,6,10}.

Senador Pompeu dike. Sample DCE68, a low-Ti tholeiite from the Senador Pompeu dike (Supplementary file) was initially presumed to be part of the *ca* 133 Ma EQUAMP³⁵ due to its outcropping proximity. However, geochemical, and isotopic signatures revealed that CAMP rocks were intermingled in the EQUAMP area^{18–20}. A total of seven single crystals were analyzed, where one was considerably younger and treated as biased by Pb* loss. A weighted mean age of 201.579 ± 0.057 [0.083/0.23] Ma (MSWD=2.1) was calculated from the six concordant crystals (Supplementary File Table 1, Fig. 6).

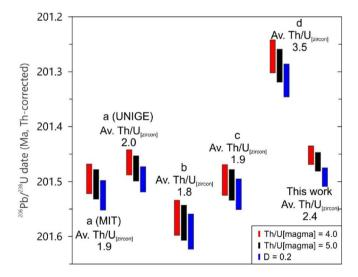


Figure 4. $^{206}\text{Pb}/^{238}\text{U}$ weighted mean ages for the NMB03 sample using different Th/U $_{[\text{magma}]}$ correction values. (a)—Ref. 4 , (b)—Ref. 6 ; (c)—Ref. 2 ; (d)—Ref. 10 and this work. Note that depending on the Th/U $_{[\text{zircon}]}$ value (expressed as average) and the weighted mean age error, a different correction may imply in discordant ages for the same analysis. Ages from Ref. 4 were also recalculated from previous EARTHTIME tracer calibration based on the corrections made by Ref. 7 .

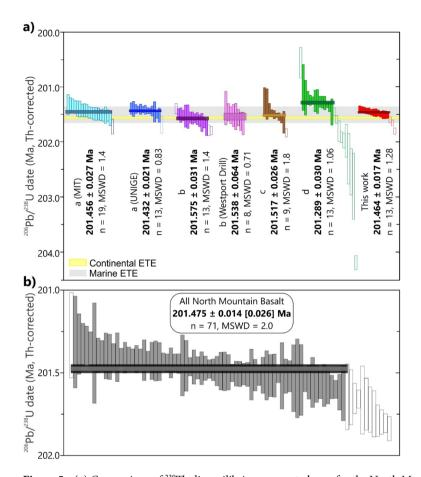


Figure 5. (a) Comparison of 230 Th disequilibrium-corrected ages for the North Mountain Basalt (NMB03+Westport Drill core). All original data published by (a)—Ref.⁴, (b)—Ref.⁶; (c)—Ref.²; (d)—Ref.¹⁰ and this work were corrected using a common Th/U magma ratio of 5.0 ± 0.5 (based on values from Ref.⁴⁹. Ages from Ref.⁴ were recalculated from previous EARTHTIME tracer calibration based on the corrections made by Ref.⁷. Blank boxes represent outlier crystals not included in weighted mean age calculations. Continental and marine ETE timing are from Ref.⁶ and Ref.⁷, respectively. (b) Compilation of all analyses for a best estimate weighted mean age for the North Mountain Basalt, outlier crystals were removed by failing a modified version of the Thompson's Tau rejection test. The uncertainty is shown as the weighted mean standard error, and also the inflated in quadrature by 0.011% dispersion from the ET100 U–Pb solution threshold in brackets.

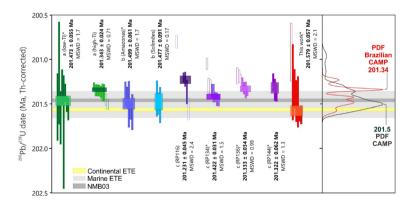


Figure 6. Revised ages for South American CAMP rocks corrected to the same Th/U value of 5.0 ± 0.5 . (a)—Ref.²; (b)—Ref.³; (c)—Ref.¹⁰ and this work. Continental and marine ETE timing are from Ref.⁶ and Ref.⁷, respectively. Age for the NMB03 sample is the same shown in Fig. 5b. Asterisk (*) indicates samples from low-Ti (<2%wt. TiO₂) magma types, presumed as causers of the end-Triassic extinction (ETE) event. PDF (probability density functions) curves are derived from U–Pb ages, black is relative to the entire CAMP magmatism (minus South American samples), red is derived from South American CAMP dates shown in this figure.

Discussion

Assessment of inter-laboratory U–Pb isotope ratio reproducibility. The synthetic ET100 U–Pb solution is an effective reference standard for assessing the reproducibility of both sample-spike equilibration and mass spectrometric techniques in isotope dilution thermal ionization mass spectrometry²⁵. The results presented by Ref.²⁵ for three different laboratories (100.173±0.003 Ma) exemplify how the ET100 solution is a generally optimal reference material to check the repeatability and accuracy of a dating experiment, however, it also highlights the necessity of highly controlled analytical conditions. We applied the same sample preparation protocols to the ET100 solution as used in U–Pb isolation from zircon, including high temperature and pressure heating, multiple phase transformations (chlorides and fluorides), and ion chromatographic separation in order to promote sample-spike equilibration and ionization behavior in the mass spectrometer source comparable to U–Pb zircon analyses.

The apparent age of 100.179 ± 0.011 Ma (MSWD = 0.55) for the ET100 solution obtained here (Fig. 3) agrees within errors with other published ages for this solution that used the ET535 spike (100.202 ± 0.018 Ma³⁶; 100.209 ± 0.038 Ma³⁷), and with a more precise and accurate dating experiment (100.189 ± 0.008 Ma³⁸) that used the ET2535 spike. A detailed compilation of results for the ET100 solution from Ref.²⁵, Ref.³⁸ and this work (Fig. 4) quantifies the variance of results between laboratories, which can be calculated considering the experiments' weighted means and standard errors or their full probability density functions. The latter are irresolvable for the seven experiments illustrated in Fig. 4, while the former technique does exhibit excess variance over analytical uncertainties, as assessed via the reduced chi-squared statistic, or mean squared weighted deviation (MSWD = 9.3) for this compilation. When this excess variance is accommodated by multiplying the ensemble standard error by the square root of the MSWD, then both strategies arrive at a similar metric of external reproducibility between ET100 solution experiments (and thus inter-laboratory reproducibility) of 0.011% at the 95% confidence interval.

Intercalibration of high-precision ages for the CAMP. The 230 Th-disequilbrium or 'Th/U correction' is a necessary step in precise and accurate 238 U- 206 Pb geochronology of Phanerozoic zircons. For the end-Triassic samples under consideration, the Th/U correction is of similar magnitude to the calculated standard error of their ages. The Th/U correction is computed via the ratio of the mineral/melt partition coefficients (D) for Th and U^{39,40}. Theoretically, if the partition coefficient ratio (D_{Th/U}) is invariant then the correction is of constant magnitude and systematic uncertainty. Such is not the case for natural magnatic systems, however, because D_{Th} and D_U vary depending on fO₂, melt composition, H₂O saturation and more $^{41-43}$. If partition coefficients are not invariant, then Th/U corrections are made using the measured Th/U of the zircon itself and an assumption for the Th/U of the liquid from which the zircon crystallized (Th/U_[magma]), which together proxy the effective mineral/melt partition coefficient. The Th/U_[magma] is generally assumed to be constant during zircon crystallization.

Most studies of CAMP zircon geochronology have applied the constant $Th/U_{[magma]}$ assumption for ²³⁰Th-disequilbrium based upon observations and modeling of Th/U variations in magmas⁶. However, we note that some recent studies have used a constant experimental $D_{Th/U}$ between zircon and magma of $0.2^{2,10}$. For comparison, calculating a $Th/U_{[magma]}$ ratio from the $Th/U_{[zircon]}$ measured during CA-IDTIMS analyses with a $D_{Th/U}$ value of 0.2 results in an average $Th/U_{[magma]}$ value of 17.4^{10} for the hypothetical CAMP magmatic liquids. This ratio is much higher than the Th/U ratio of most silicate magmas $(2-6)^{15}$, including the range of Th/U from 2.0 to 6.8 recorded in over 500 samples of CAMP lavas, diabases, and their differentiates that range from <50 to >70 wt.% SiO_2^{44-46} . This inconsistency suggests that the zircon $D_{Th/U}$ for more evolved granitic liquids is not applicable to the evolution of mafic systems—a conclusion also reached for mid-ocean ridge gabbros 47,48 . A similar notion was also made by Ref.⁶, that stated that $Th/U_{[magma]}$ compositions of 4.0 should be viewed as minimum values, but ratios much higher than 6.5 are unlikely to occur. Experimental studies have documented a strong dependence of D_U on fO_2 and corresponding variations in $D_{Th/U}^{42}$, which may be particularly relevant to mafic intrusive magmatic differentiates 47 . We conclude from the current state of experimental and observational petrology that the constant $D_{Th/U}$ assumption is likely to produce more systematic bias in the 230 Th-disequilbrium correction than the constant $Th/U_{[magma]}$ assumption in mafic systems.

The Th/U [magma] ratio used for low-Ti CAMP rocks in most geochronological studies has been around $4.0^{3,4,6}$. We calculated a Th/U [magma] ratio of 5.03 ± 0.50 (n = 11) from whole-rock analyses three different flow sequences characterized at the Digby area (Nova Scotia) as indicative of this ratio for the NMB⁴⁹. This Th/U is comparable to the aforementioned broader literature for CAMP intrusives. Using a Th/U [magma] value of 5.0 ± 0.5 for our NMB03 analysis, the Th/U-corrected weighted mean date is 201.464 ± 0.017 Ma. However, when using a Th/U [magma] ratio of 4.0 ± 0.5 or a D [zircon-magma] value of 0.2 (av. Th/U [magma] = 11.1), the calculated dates change to 201.452 ± 0.018 Ma and 201.492 ± 0.017 Ma, respectively. Similar results are also seen for other NMB03 dating experiments (Fig. 4). Consequently, comparing ages calculated from different Th/U corrections might produce apparent dispersion that could be misinterpreted as of geological significance at the level of temporal resolution sought for the ETE (i.e., tens of ka). For this reason, we harmonized the Th/U correction for all published NMB and Brazilian CAMP zircons, using the equations of Ref. 39 and Ref. 40, where the various $\frac{206}{Pb}$ Tatios and Th/U [zircon] and Th/U [magma] ratios are obtained from published values in the original paper (when applicable), and the $\lambda 238$ and $\lambda 230$ values are based on the decay constants of Ref. 32 and Ref. 50. We used the equation in supplementary Table 2 to recalculate the Th/U corrections of every published single crystal date to a common Th/U [magma] ratio of 5.0 ± 0.5 (based on values from Ref. 49).

The resulting NMB03 weighted mean $^{206}\text{Pb}/^{238}\text{U}$ ages from Ref.⁶, Ref.^{2,10}, Ref.⁴ and this work are not all concordant (Fig. 5) despite being derived from the same sample. Single crystal dates range from 200.568 ± 0.276 Ma to 204.187 ± 0.129 Ma and the calculated weighted mean ages vary from 201.289 ± 0.030 Ma to 201.575 ± 0.031 Ma. As all of these measurements utilize a common EARTHTIME spike calibration, and are derived from the same

rock volume, we have aggregated the analyses into a single distribution for the purpose of deriving an improved estimate of the eruption and crystallization of the North Mountain Basalt. The data of Ref. ¹⁰ contains many crystals tailing to younger dates typical of unmitigated Pb loss; for this reason, we removed this data set from further consideration. Slightly to significantly older xenocrysts are reported in all studies of the NMB and were discussed by Ref. ¹⁰ within the context of predicted zircon saturation in the basaltic magma. We used the modified Thompson Tau test ⁵¹ to objectively remove a single younger outlier, and the tail of older outliers, to arrive at an updated crystallization and eruption age for the NMB of 201.475 ± 0.014 Ma (MSWD = 2.0, n = 71, 95% confidence interval; Fig. 5). When the systematic interlaboratory variance of 0.011% from the aforementioned ET100 solution experiments is considered, the resulting NMB age is 201.475 ± 0.026 Ma (Fig. 5). Adding this systematic variance to other dates (such as CAMP dates) could also imply in larger errors that might incur closely unconcordant dates to overlap, which can have potentially significant consequences.

The selection of crystals to include in weighted mean age calculation is also critical⁵². If LIPs zircons crystalizing from mafic melts are formed from evolved fractionated liquids¹⁰ or elevated oxygen fugacity melts⁴⁷, the derived dates should reflect late-stage crystallization close to the emplacement time of the igneous body. Ref.¹⁰ propose that the older crystals represent time of emplacement more accurately in the mafic LIPs setting, since the extremely high U (and Th) contents found on these zircons incur severe radiation damage and likely Pb loss after crystallization. Apparently younger crystals thus may contain a residual bias from unleached U-rich domains even after chemical abrasion. We followed the proposed model of Ref.¹⁰ and calculate a weighted mean age from the oldest zircons, considering the one younger crystal as an outlier; this approach was used for all South American samples (Fig. 6).

End-Triassic extinction event and South American CAMP ages reconsidered. The ETE event is marked by at least three carbon isotope excursions (CIE)⁸. These CIEs were hypothesized to be the product of intense volatile degassing from contact metamorphism of sills intruding carbon-rich sediments and evaporites in the Amazonas and Solimões intracratonic basins^{3,9}. A total gas buildup of *ca* 88,000 Gt CO₂ has been estimated, and the volume of gases released into the atmosphere could account for most of the observed carbon anomalies around the TJB. Mantle-derived carbon is considered unlikely to cause the observed CIEs, while extremely depleted biogenic CH₄ is not needed to replicate the modeled necessary thermogenic degassing⁸. Even so, the contribution of volcanic toxic gases and thermogenic carbon released from sediments-sills interactions are the likely causes of the catastrophic environmental perturbation that ultimately led to the mass extinction event observed at the end of the Triassic Period^{3,8,9,53-55}.

The Parnaíba Basin presents a similar feature to the other two Brazilian basins, where mafic sills can extend continually for 200 km, have an estimated maximum thickness of ca 500 m 56,57 , and intrude the Canindé (fine sandstone, siltites and black shales), Serra Grande (sandstone and shales), and Balsas (clastic-evaporitic complex) groups 57 . The Pimenteiras Formation (Canindé Group) has more than 500 m in thickness and is composed of dark shales rich in organic matter 58,59 , where total organic carbon reaches up to 16.60 wt.%, while rock–eval pyrolysis was measured to a high of 51.43 mm HC/g 59 . Additionally, vitrinite reflectance values show an increase in T max (451 °C) and the presence of talc, chlorite and illite can be associated with the thermal influence of igneous intrusions 58,59 . Overall, there is a direct correlation between hydrocarbon generation and magmatic events in the Parnaíba Basin $^{56,58-60}$.

In models calling upon South American CAMP magmatism as the main source of paleoenvironment disturbance in the end-Triassic crisis, the ETE must be synchronous or younger than the CAMP intrusions into those sedimentary strata. The magma types of the CAMP are often grouped as low- (< 2%wt. TiO_2) or high-Ti (> 2%wt. TiO_2), and overall, it remains evident that the low-Ti type is synchronous to the high-Ti type 10 , but the slightly older pulse is currently only represented by low-Ti rocks (Fig. 6). The Senador Pompeu dike from the CAMP in NE Brazil represents one of the easternmost occurrences of this LIP in South America and is analogous to the low-Ti 'Prevalent' CAMP type (petrological characteristics available are as Supplementary File) widespread in the Amazonas and Solimões basins 3,18 . Recent ages published by $Ref.^{2,10}$ and $Ref.^{3}$ (with recalculated Th/U corrections, Fig. 6, Supplementary File Table 2) indicate emplacement between 201.499 ± 0.061 to 201.231 ± 0.045 Ma for the Brazilian CAMP magmatism, generally younger than the continental ETE (201.564 ± 0.015 Ma 6). In contrast, our Senador Pompeu dike age of 201.579 ± 0.057 Ma is slightly older than other dated Brazilian CAMP intrusions in the Solimões and Amazonas basins (Figs. 2 and 6), while also being coeval with the marine (201.51 ± 0.15 Ma 7) and terrestrial ETE timing. This new dated CAMP occurrence, together with the Tarabuco sill in Bolivia, represents the first episodes of the CAMP magmatism in South America (see the probability density functions in Fig. 6).

Several dike swarms are mapped in the surrounding basement of the Parnaíba Basin (Fig. 1), but when those dikes reached pre-existing sedimentary layers, they were apparently arrested to form layered intrusions, since rare dikes and abundant sills 57,62 occur in the Parnaíba Basin. Therefore, dike swarms (here, chronologically represented by the Senador Pompeu dike) likely represents a complex plumbing system that fed sills in the Parnaíba Basin, similar to other Paleozoic intracratonic basins of South America 3,60,63 . Thus, the recent finding of the Senador Pompeu dike suggests that there may be additional as yet undated early low-Ti magmatism in the South American sedimentary basins. The samples dated by Ref. at the Amazonas and Solimões basins have single crystal dates that are synchronous to the continental ETE timing, but the overall weighted mean age (at the 2 σ level) just barely position them at the same age interval as the extinction. If the CAMP magmatism is indeed responsible for the major climatic changes in the TJB, it seems evident that the first magmatic pulse is the only episode that predates the current extinction timing, which is similar to other LIP-related mass extinction driving mechanisms 64 , and a conclusion also reached by Ref. and 2 .

Even so, almost all North American samples⁶ post-date the CIE and extinction intervals. The NMB, which was considered slightly older than the ETE⁶, now post-dates it by almost 80 ka, while most dated samples in the Amazonas Basin² are similarly younger than the ETE. Nonetheless, the earliest CAMP intrusions, including our new Senador Pompeu dike and the Tarabuco sill in South America, the Kakoulima intrusion in Guinea, the Argana sill in Morocco, and the Messejena dike in Iberia, all located at the eastern border of the province are synchronous with the ETE at a resolution of ≤ 100 ka. This first pulse, however, is not the major magmatic emplacement episode of the province, shown by the number of dated rocks in the CAMP province that indicates a more prominent volume on the second peak, around 201.52 Ma (Fig. 6). Therefore, degassing of sediments in Brazilian intracratonic basins, such as the Parnaíba, Amazon and Solimões^{2,3,8,9,56,59}, could have all joined forces to play a role in the End-Triassic crisis, but it remains necessary to establish the widespread occurrence of the first CAMP magmatic pulse that seems to account for most of the greenhouse gases released around the ETE and TJB.

Conclusions

We report a precise age of a newly discovered low-Ti CAMP dike swarm in NE Brazil and present a recalculation of all high-precision U–Pb zircon CAMP ages using a single Th/U correction scheme based on a mafic magma composition. The 201.579 ± 0.057 Ma Senador Pompeu dike in NE Brazil represents one of the oldest occurrences of the CAMP in South America, and its synchrony with the ETE supports the hypothesis that intrusions into the hydrocarbon-rich sedimentary Brazilian basins may have been the trigger for climatic and biotic upheaval around the Triassic-Jurassic boundary, even though this magmatic pulse is still underrepresented in the current Brazilian CAMP database. Moreover, we show how a controlled interlaboratory analytical routine and 230 Th disequilibrium corrections can impact high resolution interpretations and should be considered thoroughly when applying the CA-IDTIMS method to derive results at the < 0.03% 2 σ uncertainty level.

Data availability

All data generated or analysed during this study are included in this published article (and its Supplementary Information files).

Received: 3 December 2022; Accepted: 29 March 2023 Published online: 04 April 2023

References

- 1. Marzoli, A. et al. Extensive 200-million-year-old continental flood Basalts of the Central Atlantic Magmatic Province. Science 1979(284), 616–618 (1999).
- 2. Davies, J. H. F. L. et al. End-Triassic mass extinction started by intrusive CAMP activity. Nat. Commun. 8, 1-8 (2017).
- 3. Heimdal, T. H. et al. Large-scale sill emplacement in Brazil as a trigger for the end-Triassic crisis. Sci. Rep. 8, 1–12 (2018).
- 4. Schoene, B., Guex, J., Bartolini, A., Schaltegger, U. & Blackburn, T. J. Correlating the end-Triassic mass extinction and flood basalt volcanism at the 100 ka level. *Geology* 38, 387–390 (2010).
- 5. Whiteside, J. H., Olsen, P. E., Eglinton, T., Brookfield, M. E. & Sambrotto, R. N. Compound-specific carbon isotopes from Earth's largest flood basalt eruptions directly linked to the end-Triassic mass extinction. *Proc. Natl. Acad. Sci. U S A* 107, 6721–6725 (2010).
- 6. Blackburn, T. J. et al. Zircon U-Pb geochronology links the end-triassic extinction with the Central Atlantic Magmatic Province. Science 1979(340), 941–946 (2013).
- 7. Wotzlaw, J. F. *et al.* Towards accurate numerical calibration of the late triassic: Highprecision U-Pb geochronology constraints on the duration of the Rhaetian. *Geology* **42**, 571–574 (2014).
- 8. Heimdal, T. H., Jones, M. T. & Henrik, H. S. Thermogenic carbon release from the Central Atlantic magmatic province caused major end-Triassic carbon cycle perturbations. *Proc. Natl. Acad. Sci. U S A* 117, 11968–11974 (2020).
- 9. Heimdal, T. H. et al. Evidence for magma-evaporite interactions during the emplacement of the Central Atlantic Magmatic Province (CAMP) in Brazil. Earth Planet Sci. Lett. 506, 476–492 (2019).
- Davies, J. H. F. L. et al. Zircon petrochronology in large igneous provinces reveals upper crustal contamination processes: new U-Pb ages, Hf and O isotopes, and trace elements from the Central Atlantic magmatic province (CAMP). Contrib. Miner. Petrol. 176, 1–24 (2021)
- 11. Marzoli, A. et al. Comment on 'Synchrony between the Central Atlantic magmatic province and the Triassic-Jurassic mass-extinction event? By Whiteside et al.' (2007). Palaeogeogr. Palaeoclimatol. Palaeoecol. 262, 189–193. https://doi.org/10.1016/j.palaeo.2008.01.016 (2008).
- 12. Ernst, R. E. & Youbi, N. How Large Igneous Provinces affect global climate, sometimes cause mass extinctions, and represent natural markers in the geological record. *Palaeogeogr. Palaeoclimatol. Palaeoecol.* 478, 30–52 (2017).
- 13. Whiteside, J. H., Olsen, P. E., Kent, D. V., Fowell, S. J. & Et-touhami, M. Synchrony between the Central Atlantic magmatic province and the Triassic—Jurassic mass-extinction event?. *Palaeogeogr. Palaeoclimatol. Palaeoecol.* 244, 345–367 (2007).
- 14. Mattinson, J. M. Zircon U-Pb chemical abrasion ('CA-TIMS') method: Combined annealing and multi-step partial dissolution analysis for improved precision and accuracy of zircon ages. *Chem. Geol.* 220, 47–66 (2005).
- Schoene, B. U-Th-Pb Geochronology. in Treatise on Geochemistry: Second Edition 341–378 (2014). https://doi.org/10.1016/B978-0-08-095975-7.00310-7.
- Schmitz, M. D. Radiogenic Isotope Geochronology. The Geologic Time Scale 2012 vols 1–2 (Felix M. Gradstein, James G. Ogg, Mark Schmitz and Gabi Ogg. Published by Elsevier B.V, 2012).
- Schmitz, M. D., Singer, B. S. & Rooney, A. D. Radioisotope Geochronology. in Geologic Time Scale 2020 193–209 (BV, 2020). https://doi.org/10.1016/b978-0-12-824360-2.00006-1.
- 18. Macêdo Filho, A. A. & Hollanda, M. H. B. M. Petrogenesis of Mesozoic giant dike swarms and geodynamical insights about Gough flavors near the Equatorial Atlantic margin (NE South America). *Lithos* 413, 106611 (2022).
- Oliveira, A. L., Hollanda, M. H. B. M., Siqueira, R. & Macêdo Filho, A. A. Using a 'speedy' unspiked K-Ar methodology to investigate age patterns in giant mafic dike swarms. Geol. Soc. Lond. Spec. Publ. 518, 285–300 (2022).
- Macêdo Filho, A. A. et al. Correlations among large igneous provinces related to the West Gondwana breakup: A geochemical database reappraisal of Early Cretaceous plumbing systems. Geosci. Front. 14, 101479 (2023).
- 21. Oliveira, A. L., Pimentel, M. M., Fuck, R. A. & Oliveira, D. C. Petrology of Jurassic and Cretaceous basaltic formations from the Parnaíba Basin, NE Brazil: Correlations and associations with large igneous provinces. Geological Society Special Publication vol. 472 (Cratonic Basin Formation: A Case Study of the Parnaíba Basin of Brazil., 2018).

- Melo, A. C. C., de Castro, D. L., Fraser, S. J. & Macêdo Filho, A. A. Using self-organizing maps in airborne geophysical data for mapping mafic dyke swarms in NE Brazil. J. Appl. Geophys. 192, 104377 (2021).
- de Min, A. et al. The Central Atlantic Magmatic Province (CAMP) in Brazil: Petrology, Geochemistry, 40Ar/39Ar Ages, Paleomagnetism and Geodynamic Implications. Geophys. Monogr. Ser. 136, 91–128 (2003).
- 24. Condon, D. et al. EARTHTIME: Isotopic Tracers and Optimized Solutions for High-Precision U-Pb ID-TIMS Geochronology. in American Geophysical Union, Fall Meeting vol. 2007 V41E-06 (2007)
- Schaltegger, U. et al. Long-term repeatability and interlaboratory reproducibility of high-precision ID-TIMS U-Pb geochronology. J. Anal. At. Spectrom. https://doi.org/10.1039/d1ja00116g (2021).
- Oliveira, A. L., Schmitz, M. D., Wall, C. J. & Hollanda, M. H. B. M. A bulk annealing and dissolution-based zircon concentration method for mafic rocks. Chem. Geol. 597, 120817 (2022).
- 27. Condon, D. J., Schoene, B., McLean, N. M., Bowring, S. A. & Parrish, R. R. Metrology and traceability of U-Pb isotope dilution geochronology (EARTHTIME tracer calibration part I). *Geochim. Cosmochim. Acta* 164, 464–480 (2015).
- McLean, N. M., Condon, D. J., Schoene, B. & Bowring, S. A. Evaluating uncertainties in the calibration of isotopic reference materials and multi-element isotopic tracers (EARTHTIME Tracer Calibration Part II). Geochim. Cosmochim. Acta 164, 481–501 (2015).
- 29. Krogh, T. E. A low-contamination method for hydrothermal decomposition of zircon and extraction of U and Pb for isotopic age determinations. *Geochim. Cosmochim. Acta* 37, 485–494 (1973).
- Gerstenberger, H. & Haase, G. A highly effective emitter substance for mass spectrometric Pb isotope ratio determinations. Chem. Geol. 136, 309–312 (1997).
- 31. Schmitz, M. D. & Schoene, B. Derivation of isotope ratios, errors, and error correlations for U-Pb geochronology using 205Pb-235U-(233U)-spiked isotope dilution thermal ionization mass spectrometric data. *Geochem. Geophys. Geosyst.* 8, 1–20 (2007).
- 32. Jaffey, A. H., Flynn, K. F., Glendenin, L. E., Bentley, W. C. & Essling, A. M. Precision measurement of half-lives and specific activities of 235U and 238U. *Phys. Rev. C* 4, 1889–1906 (1971).
- 33. Hiess, J., Condon, D. J., McLean, N. & Noble, S. R. 238U/235U systematics in terrestrial uranium-bearing minerals. Science 1979(335), 1610–1614 (2012).
- Wendt, I. & Carl, C. The statistical distribution of the mean squared weighted deviation. Chem. Geol. Isotope Geosci. Sect. 86, 275–285 (1991).
- 35. Hollanda, M. H. B. M. et al. The mesozoic equatorial Atlantic Magmatic Province (EQUAMP): A new large Igneous Province in South America. In *Dyke Swarms of the World: A Modern Perspective* (eds Srivastava, R. et al.) 87–110 (Springer, 2019). https://doi.org/10.1007/978-981-13-1666-1.
- Rocholl, A., Schaltegger, U., Gilg, H. A., Wijbrans, J. & Böhme, M. The age of volcanic tuffs from the Upper Freshwater Molasse (North Alpine Foreland Basin) and their possible use for tephrostratigraphic correlations across Europe for the Middle Miocene. Int. J. Earth Sci. 107, 387–407 (2018).
- 37. Augland, L. E. et al. The main pulse of the Siberian Traps expanded in size and composition. Sci. Rep. 9, 18723 (2019).
- 38. von Quadt, A. *et al.* High-precision zircon U/Pb geochronology by ID-TIMS using new 1013 ohm resistors. *J. Anal. At. Spectrom.* 31, 658–665 (2016).
- 39. Schärer, U. The effect of initial 230Th disequilibrium on young U-Pb ages: the Makalu case, Himalaya. *Earth Planet Sci. Lett.* **67**, 191–204 (1984).
- McLean, N. M., Bowring, J. F. & Bowring, S. A. An algorithm for U-Pb isotope dilution data reduction and uncertainty propagation. Geochem. Geophys. Geosyst. 12, (2011). ©2012 American Geophysical Union.
- 41. Nardi, L. V. S. et al. Zircon/rock partition coefficients of REEs, Y, Th, U, Nb, and Ta in granitic rocks: Uses for provenance and mineral exploration purposes. Chem. Geol. 335, 1–7 (2013).
- 42. Burnham, A. D. & Berry, A. J. An experimental study of trace element partitioning between zircon and melt as a function of oxygen fugacity. *Geochim. Cosmochim. Acta* 95, 196–212 (2012).
- 43. Wang, X., Griffin, W. L., Chen, J., Huang, P. & Li, X. U and Th contents and Th/U ratios of zircon in felsic and mafic mamatic rocks: Improved zircon-melt distribution coefficients. *Acta Geol. Sin.* 85, 164–174 (2011).
- 44. Marzoli, A. et al. The Central Atlantic Magmatic Province (CAMP) in Morocco. J. Petrol. 60, 945–996 (2019).
- 45. Marzoli, A. et al. The Central Atlantic Magmatic Province (CAMP): A review. In *The Late Triassic World* 46th edn (ed. Tanner, L. H.) 91–125 (Topics in Geobiology, 2018). https://doi.org/10.1007/978-3-319-68009-5_4.
- 46. Gottfried, D., Froelich, A. J. & Grossman, J. N. Geochemical data for Jurassic diabase associated with early Mesozoic basins in the eastern United States: Gettysburg basin and vicinity, Pennsylvania and Maryland. USGS Number. Ser. Open-File Rep. 91–322, 1–56 (1991).
- 47. Hayman, N. W. et al. Accretion and oxidation of a superfast-spread axial melt lens: TIMS and SIMS zircon analyses of the IODP Hole 1256D gabbros. Lithos 348–349, 105184. https://doi.org/10.1016/j.lithos.2019.105184 (2019).
- 48. Rioux, M., Bowring, S., Cheadle, M. & John, B. Evidence for initial excess 231Pa in mid-ocean ridge zircons. *Chem. Geol.* 397, 143–156 (2015).
- 49. Papezik, V. S., Greenough, J. D., Colwell, J. A. & Mallinson, T. J. North Mountain basalt from Digby, Nova Scotia: Models for a fissure eruption from stratigraphy and petrochemistry (Canada). Can. J. Earth Sci. 25, 74–83 (1988).
- 50. Cheng, H. et al. The half-lives of uranium-234 and thorium-230. Chem. Geol. 169, 17-33 (2000).
- 51. Thompson, W. R. On a criterion for the rejection of observations and the distribution of the ratio of deviation to sample standard deviation. *Ann. Math. Stat.* **6**, 214–219 (1935).
- 52. Keller, C. B., Schoene, B. & Samperton, K. M. A stochastic sampling approach to zircon eruption age interpretation. *Geochem. Perspect. Lett.* **8**, 31–35 (2018).
- 53. Callegaro, S. *et al.* Microanalyses link sulfur from large igneous provinces and Mesozoic mass extinctions. *Geology* **42**, 895–898 (2014).
- 54. Capriolo, M. et al. Massive methane fluxing from magma-sediment interaction in the end-Triassic Central Atlantic Magmatic Province. Nat. Commun. 12, 5534 (2021).
- 55. Capriolo, M. et al. Deep CO2 in the end-Triassic Central Atlantic Magmatic Province. Nat. Commun. 11, 1-11 (2020).
- 56. de Miranda, F. S. *et al.* Atypical igneous-sedimentary petroleum systems of the Parnaíba Basin, Brazil: Seismic, well logs and cores. *Geol. Soc. Spec. Publ.* **472**, 341–360 (2018).
- 57. de Castro, D. L., Oliveira, D. C. & Hollanda, M. H. B. M. Geostatistical interplay between geophysical and geochemical data: Mapping litho-structural assemblages of Mesozoic Igneous activities in the Parnaíba Basin (NE Brazil). *Surv. Geophys.* **39**, 683–713 (2018).
- 58. Mussa, A., Kalkreuth, W., Mizusaki, A. M. P., Bicca, M. M. & Bojesen-Koefoed, J. A. Geochemical characterization of the organic matter in the Devonian Pimenteiras Formation, Parnaiba Basin, Brazil—implications for depositional environment and the potential of hydrocarbon generation. *J. Pet. Sci. Eng.* 201, 108461 (2021).
- 59. Mussa, A. et al. Evaluation of the hydrocarbon generation potential of the pimenteiras formation, Parnaiba Basin (Brazil) based on total organic carbon content and Rock-Eval pyrolysis data. Energy Explor. Exploit. 39, 693–716 (2021).
- 60. Thomaz Filho, A., Mizusaki, A. M. P. & Antonioli, L. Magmatism and petroleum exploration in the Brazilian Paleozoic basins. *Mar. Pet. Geol.* 25, 143–151 (2008).

- 61. de Fernandes, M. L. B., de Sá, E. F. J., de Vasconcelos, P. M. & Córdoba, V. C. Structural controls and 40Ar/39Ar geochronological data of basic dike swarms in the eastern domain of the Parnaíba Basin, Northeast Brazil. J. South Am. Earth Sci. 101, 102601 (2020).
- 62. Merle, R. et al. 40Ar/39Ar ages and Sr-Nd-Pb-Os geochemistry of CAMP tholeites from Western Maranhão basin (NE Brazil). Lithos 122, 137–151 (2011).
- 63. Cioccari, G. M. & Mizusaki, A. M. P. Sistemas Petrolíferos Atípicos Nas Bacias Paleozoicas Brasileiras-Uma Revisão atypical petroleum systems in Brazilian Paleozoic Basins-a review. Revis. Geociências UNESP 38, 367–390 (2019).
- Burgess, S. D., Muirhead, J. D. & Bowring, S. A. Initial pulse of Siberian Traps sills as the trigger of the end-Permian mass extinction. Nat. Commun. 8, 164 (2017).
- 65. Müller, R. D. et al. A global plate model including lithospheric deformation along major rifts and orogens since the triassic. *Tectonics* 38, 1884–1907 (2019).

Acknowledgements

ALO acknowledges Brazilian agencies Coordination of Superior Level Staff Improvement (CAPES) for financial support during a one-year research scholarship (88887.371122/2019-00) at Boise State, and the National Council for Scientific and Technological Development (CNPq) for his PhD scholarship at the University of São Paulo. MDS acknowledges funding for the analytical infrastructure of the Boise State Isotope Geology Laboratory through NSF Major Research Instrumentation grants EAR-0521221, EAR-1337887, and EAR-1920336, and NSF EAR Instrumentation and Facilities Program grant EAR-0824974. MHBMH is thankful to the CNPq for the research fellowship no. 303201/2019-3. AAMF acknowledges the São Paulo Research Foundation for his PhD scholarship (2017131300). This article is part of ALO PhD dissertation and contribution No. 10 of the EQUAMP project, funded by the São Paulo Research Foundation (FAPESP), Grant 2017/08423-9.

Author contributions

A.L.O. performed half of the dating experiments, interpreted the data, and wrote the manuscript. M.D.S. interpreted the data, contributed to the manuscript preparation and writing. C.J.W. contributed to the manuscript preparation and writing. J.L.C. produced half of the dating experiments and reviewed the manuscript. M.H.B.M.H. sampled the dated rocks and reviewed the manuscript. A.A.M.F. prepared Fig. 1, edited all other figures and reviewed the manuscript. All authors contributed to the final draft of this manuscript.

Competing interests

The authors declare no competing interests.

Additional information

Supplementary Information The online version contains supplementary material available at https://doi.org/10.1038/s41598-023-32534-3.

Correspondence and requests for materials should be addressed to A.L.O.

Reprints and permissions information is available at www.nature.com/reprints.

Publisher's note Springer Nature remains neutral with regard to jurisdictional claims in published maps and institutional affiliations.

Open Access This article is licensed under a Creative Commons Attribution 4.0 International License, which permits use, sharing, adaptation, distribution and reproduction in any medium or format, as long as you give appropriate credit to the original author(s) and the source, provide a link to the Creative Commons licence, and indicate if changes were made. The images or other third party material in this article are included in the article's Creative Commons licence, unless indicated otherwise in a credit line to the material. If material is not included in the article's Creative Commons licence and your intended use is not permitted by statutory regulation or exceeds the permitted use, you will need to obtain permission directly from the copyright holder. To view a copy of this licence, visit http://creativecommons.org/licenses/by/4.0/.

© The Author(s) 2023