Check for updates

OPEN ACCESS

EDITED BY Fawad Ul Hassan, Balochistan University of Information Technology, Pakistan

REVIEWED BY Bibhuti Bhusan Mandal, Indian Institute of Technology Kharagpur, India Barkat Ullah, Central South University, China

*CORRESPONDENCE Li Ning ⊠ nl96979@163.com

SPECIALTY SECTION

This article was submitted to Occupational Health and Safety, a section of the journal Frontiers in Public Health

RECEIVED 16 November 2022 ACCEPTED 09 March 2023 PUBLISHED 11 July 2023

CITATION

Zhao H, Dou H, Yong X, Liu W, Yalimaimaiti S, Yang Y, Liang X, Sun L, Liu J and Ning L (2023) Construction and validation of a musculoskeletal disease risk prediction model for underground coal miners. *Front. Public Health* 11:1099175. doi: 10.3389/fpubh.2023.1099175

COPYRIGHT

© 2023 Zhao, Dou, Yong, Liu, Yalimaimaiti, Yang, Liang, Sun, Liu and Ning. This is an openaccess article distributed under the terms of the Creative Commons Attribution License (CC BY). The use, distribution or reproduction in other forums is permitted, provided the original author(s) and the copyright owner(s) are credited and that the original publication in this journal is cited, in accordance with accepted academic practice. No use, distribution or reproduction is permitted which does not comply with these terms.

Construction and validation of a musculoskeletal disease risk prediction model for underground coal miners

Haili Zhao¹, Hong Dou², Xianting Yong¹, Wei Liu², Saiyidan Yalimaimaiti¹, Ying Yang¹, Xiaoqiao Liang¹, Lili Sun³, Jiwen Liu¹ and Li Ning¹*

¹College of Public Health, Xinjiang Medical University, Urumqi, China, ²Xinjiang Uygur Autonomous Region Third People's Hospital, Urumqi, China, ³The Fifth Affiliated Hospital, Xinjiang Medical University, Urumqi, China

Objective: To understand the prevalence among underground coal miners of musculoskeletal disorders (MSDs), analyze the risk factors affecting MSDs, and develop and validate a risk prediction model for the development of MSDs.

Materials and methods: MSD questionnaires were used to investigate the prevalence of work-related musculoskeletal disorders among 860 underground coal miners in Xinjiang. The Chinese versions of the Effort-Reward Imbalance Questionnaire (ERI), the Burnout Scale (MBI), and the Self-Rating Depression Inventory (SDS) were used to investigate the occupational mental health status of underground coal miners. The R4.1.3 software cart installation package was applied to randomly divide the study subjects into a 1:1 training set and validation set, screen independent predictors using single- and multi-factor regression analysis, and draw personalized nomogram graph prediction models based on regression coefficients. Subject work characteristic (ROC) curves, calibration (Calibrate) curves, and decision curves (DCA) were used to analyze the predictive value of each variable on MSDs and the net benefit.

Results: (1) The prevalence of MSDs was 55.3%, 51.2%, and 41.9% since joining the workforce, in the past year, and in the past week, respectively; the highest prevalence was in the lower back (45.8% vs. 38.8% vs. 33.7%) and the lowest prevalence was in the hips and buttocks (13.3% vs. 11.4% vs. 9.1%) under different periods. (2) Underground coal miners: the mean total scores of occupational stress, burnout, and depression were 1.55±0.64, 51.52±11.53, and 13.83±14.27, respectively. (3) Univariate regression revealed a higher prevalence of MSDs in those older than 45years (49.5%), length of service > 15years (56.4%), annual income <\$60,000 (79.1%), and moderate burnout (43.2%). (4) Binary logistic regression showed that the prevalence of MSDs was higher for those with 5-20years of service (OR=0.295, 95% CI: 0.169-0.513), >20years of service (OR=0.845, 95% CI: 0.529-1.350), annual income ≥\$60,000 (OR=1.742, 95% CI: 1.100-2.759), and severe burnout (OR=0.284, 95% CI: 0.109-0.739), and that these were independent predictors of the occurrence of MSDs among workers in underground coal mine operations (p < 0.05). (5) The areas under the ROC curve for the training and validation sets were 0.665 (95% CI: 0.615-0.716) and 0.630 (95% CI: 0.578-0.682), respectively, indicating that the model has good predictive ability; the calibration plots showed good agreement between the predicted and actual prevalence of the model; and the DCA curves suggested that the predictive value of this nomogram model for MSDs was good.

Conclusion: The prevalence of MSDs among workers working underground in coal mines was high, and the constructed nomogram showed good discriminatory ability and optimal accuracy.

KEYWORDS

underground coal miners, occupational stress, occupational job burnout, depression, musculoskeletal disorders, nomogram

1. Introduction

The U.S. Department of Labor defines work-related musculoskeletal disorders (MSDs) as injuries or diseases of muscles, nerves, tendons, joints, cartilage, and intervertebral discs associated with exposure to risk factors in the workplace (1). These diseases not only affect the quality of life of workers but also impose a significant economic burden on society (2). Musculoskeletal disorders affect millions of European workers and are the leading health problem at work in the European Union. China is one of the richest countries in the world in terms of coal resources, with diverse geological formations, complex mining conditions, and a wide albeit uneven distribution of resources, with more coal in the north and west and less in the south and east of the country (3). In the coal mining industry, MSDs have become one of the main problems affecting the health of coal miners due to the complex mining conditions, harsh working environment, poor working conditions, and high physical load of workers (4). It is known that patients with MSDs in occupational groups often have psychological problems (5). But few scholars have focused on the effects of occupational stress, occupational job burnout, and depression on MSDs in coal miners, and to our knowledge, there are no prediction models on the risk of MSDs in underground coal miners (6-8). A comprehensive understanding of MSDs could provide insights into the factors of MSDs for early identification of high-risk groups. This could be used to effectively predict the occurrence of MSDs and provide early intervention, thereby effectively reducing the prevalence and mortality of MSDs in coal miners. Therefore, this study aimed to understand the prevalence and influencing factors of MSDs in underground coal miners in Xinjiang, China, and to establish a personalized nomogram to provide a theoretical basis for the targeted health promotion of underground coal miners.

2. Materials and methods

2.1. Object of the study

In this study, 950 underground coal miners working at two coal mining companies in Urumqi and Kashgar (two cities in Xinjiang, China) were randomly selected from August to October 2021 using the whole group sampling method. (1) Inclusion criteria: those who had worked for 1 year or more, and those who had not taken antidepressants and other drugs within the last week. (2) Exclusion criteria: those with serious organic diseases, and those with psychiatric or genetic histories. In total, 950 questionnaires were distributed, and 860 valid questionnaires were returned, for an effective rate of 90.53%.

2.2. Research methodology

2.2.1. Socio-demographic characteristics

General demographic characteristics of the workers were collected, such as age, length of service, education, job type, shift status, annual income, smoking, and drinking.

2.2.2. Occupational tension questionnaire

The Chinese version of the Effort-Reward Imbalance Questionnaire (ERI) was used to evaluate the current situation of occupational tension among coal miners. ERI > 1 means high pay, low reward; ERI = 1 refers to a balanced pay–reward state; ERI < 1 means low pay, high reward; and the larger the ratio of ERI, the higher the level of occupational tension. The total score of work engagement is such that the higher the score of the total entry, the heavier the workload.

2.2.3. Burnout situation questionnaire

The Maslach Burnout Inventory (MBI), revised by Yongxin Li, was used to evaluate the current situation of burnout among coal miners. The critical values of the three latitudes of the scale were 25, 11, and 16, and burnout was divided into four levels based on these critical values: zero burnout (the scores of all three latitudes were less than the critical values), mild burnout (the scores of any one latitude were greater than or equal to the critical values), moderate burnout (the scores of any two latitudes were greater than or equal to the critical values), and high burnout (the scores of all three latitudes were greater than the critical values).

2.2.4. Depression status questionnaire

The Self-Rating Depression Scale (SDS) was adopted from the Center for Epidemiologic Studies Depression Scale developed by Sirodff in 1977. Generally, a score of 16 is used as the threshold value. A total score \geq 16 indicates depressive symptoms, which are divided into four degrees according to the score: no depressive symptoms (<16), mild depression (16–19), moderate depression (20–23), and major depression (>23).

2.2.5. Occupational skeletal disorders scale

The Dutch Musculoskeletal Disorders Questionnaire (MSDs) was used. MSDs were considered to have developed when the disease lasted for more than 24 consecutive hours and MSD symptoms were present in one of the nine sites.

2.2.6. Quality control

After the completion of the questionnaire and a unified review by the investigators, invalid data such as missing answers, wrong answers, etc. were eliminated and the data were carefully checked for double entries in the database.

2.3. Analysis methods

The data were entered into the Epidata 3.0 database, and SPSS 25.0 software was used to organize and analyze the data. The

measurement data were statistically described by $X \pm S$ when conforming to the normality test. A *t*-test was used for comparison of means between two groups. One-way ANOVA was used for comparison of means between multiple groups, and the LSD method was used for a two-way comparison of means between groups. The measurement data were described by [*n* (%)], and the Chi-squared test was used for the comparison of rates. Factors with p < 0.05 in the one-way factor analysis of variance were included in the binary logistic regression equation. Factors with p < 0.05 in the binary logistic regression analysis were used for forest plotting using Graphpad prism 9.0, and for

TABLE 1 General demographic characteristics among underground coal miners [n (%)].

Factors	Total (<i>n</i> =860)	Train (<i>n</i> =430)	Validation (<i>n</i> =430)	χ²	P value
Age(years)					
≤35	204 (23.7)	107 (24.9)	97 (22.6)	1.051	0.591
35-45	264 (30.7)	134 (31.2)	130 (30.2)	-	
>45	392 (45.6)	189 (44.0)	203 (47.2)		
Working_years					
≤5	182 (21.2)	96 (22.3)	86 (20.0)	0.800	0.670
5-15	266 (30.9)	129 (30.0)	137 (31.9)		
>15	412 (47.9)	205 (47.7)	207 (48.1)		
Educational degree					
Junior high school and below	494 (57.4)	242 (56.3)	252 (58.6)	0.759	0.684
High school, secondary vocational school, technical secondary school, college	334 (38.8)	173 (40.2)	161 (37.4)		
Bachelor degree or above	32 (3.7%)	15 (3.5)173	17 (4.0%)	-	
Type of work					
First-line work	749 (87.1)	376 (87.4)	373 (86.7)	0.093	0.760
management	111 (12.9)	54 (12.6)	57 (13.3)	-	
Working_shift					
Day shift	241 (28.0)	125 (29.1)	116 (27.0)	3.606	0.307
Two shifts	187 (21.7)	89 (20.7)	98 (22.8)		
Three shifts	423 (49.2)	209 (48.6)	214 (49.8)		
Four shifts	9 (1.0)	7 (1.6)	2 (0.5)		
Annual_income					
≤60000	619 (72.0)	315 (73.3)	304 (70.7)	0.698	0.404
>60000	241 (28.0)	115 (26.7)	126 (29.3)		
BMI					
Low	8 (0.9)	2 (0.5)	6 (1.4)	9.027	0.029
Normal	388 (45.1)	214 (49.8)	174 (40.5)	-	
Overweight	383 (44.5)	178 (41.4)	205 (47.7)		
Obesity	81 (9.4)	36 (8.4)	45 (10.5)		
Smoke					
Yes	377 (43.8)	205 (47.7)	172 (40.0)	5.143	0.023
No	483 (56.2)	225 (52.3)	258 (60.0)		
Drink					
Yes	346 (40.2)	179 (41.6)	167 (38.8)	0.651	0.420
No	514 (59.8)	251 (58.4)	262 (61.2)		

Body parts	Since joining the work(%)	Last year(%)	Last week(%)
Neck	138 (32.1)	120 (27.9)	102 (23.7)
Shoulder	128 (29.8)	109 (25.3)	88 (20.5)
Back	94 (21.9)	87 (20.2)	75 (17.4)
Elbow	76 (17.7)	65 (15.1)	59 (13.7)
Waist	197 (45.8)	167 (38.8)	145 (33.7)
Wrist	76 (17.7)	70 (16.3)	60 (14.0)
Hips and buttocks	57 (13.3)	49 (11.4)	39 (9.1)
Knee	133 (30.9)	122 (28.4)	90 (20.9)
Ankle foot	77 (17.9)	68 (15.8)	51 (11.9)
χ^2	192.986	150.637	128.176
P-value	<0.001	<0.001	<0.001

TABLE 2 Comparison of prevalence of MSDs among underground coal miners [n (%)].

the construction and evaluation of a nomogram using R studio 4.1.3. The test level $\alpha = 0.05$.

3. Results

3.1. Study participants

The study population comprised 860 underground coal mine workers, including 430 in the training set and 430 in the validation set Table 1.

3.2. Prevalence of MSDs

The results showed that the prevalence of MSDs among the underground coal miners was 55.3%, 51.2%, and 41.9% since joining the workforce, in the past year, and in the past week, respectively. The highest prevalence of MSDs was in the lower back (45.8% vs. 38.8% vs. 33.7%) and the lowest prevalence was in the hip and buttock (13.3% vs. 11.4% vs. 9.1%). All differences were statistically significant (p < 0.05) Table 2.

3.3. Occupational tension, burnout, and depression

The mean total scores of occupational tension, burnout, and depression among underground coal mine workers were 1.55 ± 0.64 , 51.52 ± 11.53 , and 13.83 ± 14.27 , respectively. Occupational tension scores were statistically different (p < 0.05) between the scores of underground coal mine workers of different ages and job types: those aged 45 years and older had higher occupational tension scores than younger workers, and managers had higher occupational tension scores were statistically significant (p < 0.05) among coal miners in terms of age, experience, education, job type, shift situation, and economic income. Specifically, the scores of workers 35-45 years old and those >45 years old were higher than those under 35 years old; the scores of those with >15 years of experience were higher than those with ≤ 5 years and those

with 5–15 years of experience; the scores of workers with a bachelor's degree or above were lower than the other two groups. Moreover, the scores of first-line workers were higher than those of managers, and the scores of the two-shift and three-shift groups were higher than those of the fixed-day shift. Depression scores were statistically significant (p<0.05) among coal miners of different ages and job types, and the differences were all statistically significant (p<0.05): i.e., those >45 years old scored higher than those under 35 years old; those with >15 years of experience scored higher than the those with \leq 5 years of experience and those with 5–15 years of experience; and first-line workers scored higher than managers Table 3.

3.4. Annual prevalence of MSDs among underground coal miners

The results of the analysis of the training set data showed that the differences in the annual prevalence of MSDs between different coal miners in terms of age, shift work, annual income, and burnout were statistically significant (p < 0.05). The prevalence of MSDs was higher among those >45 years old (49.5%), length of service of >15 years (56.4%), annual income <\$60,000 (79.1%), and moderate burnout (43.2%) Table 4.

3.5. Binary logistic regression of the prevalence of MSDs

Binary logistic regression analysis with the occurrence of MSDs as the dependent variable and the factors with significant differences (p < 0.05) in the univariate analysis in Table 4 as the independent variables revealed that the prevalence of MSDs was lower among underground coal mine operation workers with 5–20 years of service compared to those with <5 years of service (OR = 0.295, 95% CI: 0.169–0.513); the prevalence of MSDs was higher in coal miners with an annual income of >\$60,000 compared to those with an annual income of \leq \$60,000 (OR = 1.742, 95% CI: 1.100–2.759); MSD prevalence was lower in those with severe burnout compared to those with zero burnout (OR = 0.284, 95% CI: 0.109–0.739; Table 5; Figure 1).

TABLE 3 Occupation stress, occupation job burnout and depression scores among underground coal miners (X \pm S).

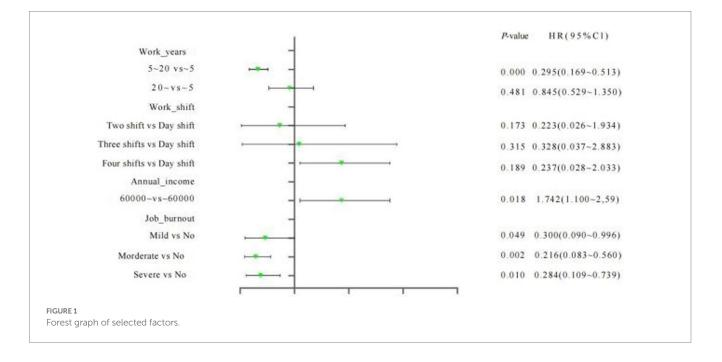
Factors	Train	Occupational stress	Occupational job burnout	Depressed
Age(years)				
≤35	107	1.72±0.75	47.83 ± 10.14	11.25 ± 12.36
35-45	134	1.62±0.63	51.46±11.22 ¹	12.99 ± 14.62
>45	189	$1.40 \pm 0.55^{2.3}$	53.66 ± 12.00^2	$15.88 \pm 14.78^{\scriptscriptstyle 2}$
t/F		9.987	9.045	3.995
<i>p</i> -value		<0.001	<0.001	0.019
Working_years				
≤5	96	1.52±0.63	47.75±9.93	11.32 ± 12.44
5-15	129	1.66±0.71	49.65±11.90	12.53 ± 13.18
>15	205	1.49 ± 0.59	54.46±11.28 ^{2,3}	$15.81 \pm 15.46^{2.3}$
t/F		2.676	14.313	4.054
<i>p</i> -value		0.070	<0.001	0.018
Educational degree				
Junior high school and below	242	1.53 ± 0.66	51.40 ± 11.87	13.577 ± 14.63
High school, secondary vocational school, technical secondary school, college	173	1.56 ± 0.62	52.46 ± 10.84	14.84 ± 14.00
Bachelor degree or above	15	1.79±0.43	42.67±10.51 ^{2,3}	6.33 ± 8.33
t/F		1.232	5.100	2.561
<i>p</i> -value		0.293	0.006	0.078
Type of work				
First-line work	376	1.52 ± 0.62	52.18 ± 11.40	14.81 ± 14.67
Management	54	1.77 ± 0.73	46.93 ± 11.53	6.98 ± 8.32
t/F		-2.696	3.164	5.748
<i>p</i> -value		0.007	0.002	< 0.001
Working_shift				
Day shift	125	1.57 ± 0.68	50.78 ± 11.61	14.78 ± 15.12
Two shifts	89	1.58 ± 0.74	$54.29 \pm 11.93^{\rm 1}$	15.99 ± 14.04
Three shifts	209	1.53 ± 0.58	50.99 ± 11.08^{2}	12.49 ± 13.55
Four shifts	7	1.35 ± 0.53	45.43 ± 14.26	9.29 ± 19.10
t/F		0.419	2.717	1.727
<i>p</i> -value		0.740	0.044	0.161
Annual_income				
≤60,000	315	1.55 ± 0.63	51.80 ± 12.04	13.78 ± 14.27
>60,000	115	1.54 ± 0.67	50.77 ± 10.03	13.97 ± 14.31
t/F		0.192	0.893	-0.120
<i>p</i> -value		0.848	0.373	0.904
ВМІ				
Low	2	1.55 ± 0.29	40.00±22.63	3.00 ± 4.24
Normal	214	1.52 ± 0.62	51.33±11.37	13.89 ± 14.74
Overweight	178	1.57±0.68	52.13±11.88	14.03 ± 13.84
Obesity	36	1.59 ± 0.60	50.28 ± 10.19	13.06 ± 14.02
t/F		0.259	0.993	0.431
<i>p</i> -value		0.855	0.396	0.731
Smoke				
Yes	205	1.54 ± 0.66	51.76±11.07	14.58 ± 14.54
No	225	1.55 ± 0.63	51.31±11.96	13.14 ± 14.01
t/F		-0.224	0.403	0.348
<i>p</i> -value		0.823	0.687	0.297
Drink				
Yes	179	1.51 ± 0.62	52.26 ± 10.54	13.58±14.07
No	251	1.57±0.66	50.99±12.18	14.01 ± 14.43
t/F		-1.010	1.127	-0.310
p-value		0.313	0.261	0.757

TABLE 4 Annual prevalence of MSDs among underground coal miner [n (%)].

Eactors	Train	WSD	s(%)	.2		
Factors	Train	Yes(n=220) No(n=210)		χ²	<i>p</i> -value	
Age(years)						
≤35	107	42 (19.1)	65 (31.0)	9.286	0.010	
35-45	134	69 (31.4)	65 (31.0)			
>45	189	109 (49.5)	80 (38.1)			
Norking_years						
≤5	96	27 (12.3)	69 (32.9)	27.805	< 0.001	
5-15	129	69 (31.4)	60 (28.6)			
>15	205	124 (56.4)	81 (38.6)		-	
Educational degree						
Junior high school and below	242	114 (51.8)	128 (61.0)	3.729	0.155	
High school, secondary vocational school, technical secondary school, college	173	97 (44.1)	76 (36.2)			
Bachelor degree or above	15	9 (4.1)	6 (2.9)		-	
Type of work		, ()	- (/			
First-line work	376	191 (86.8)	185 (88.1)	0.160	0.690	
Management	54	29 (13.2)	25 (11.9)	0.100	0.090	
Working_shift	54	27 (13.2)	25 (11.2)			
Day shift	125	61 (27.7)	64 (30.5)	6.177	0.103	
Two shifts	89	52 (23.6)	37 (17.6)	0.177	0.105	
Three shifts					_	
	209	101 (45.9)	108 (51.4)		_	
Four shifts	7	6 (2.7)	1 (0.5)			
Annual_income						
≤60,000	315	174 (79.1)	141 (67.1)	7.829	0.005	
>60,000	115	46 (20.9)	69 (32.9)			
3MI						
Low	2	1 (0.5)	1 (0.5)	2.800	0. 423	
Normal	214	101 (45.9)	113 (53.8)		_	
Overweight	178	99 (45.0)	79 (37.6)		_	
Obesity	36	19 (8.6)	17 (8.1)			
Smoke						
Yes	205	100 (45.5)	105 (50.0)	0.890	0.346	
No	225	120 (54.5)	105 (50.0)			
Drink						
Yes	179	98 (44.5)	81 (38.6)	1.578	0.209	
No	251	122 (55.5)	129 (61.4)			
Occupational stress						
<1	51	25 (11.4)	26 (12.4)	3.152	0. 207	
=1	14	4 (1.8)	10 (4.8)			
>1	365	191 (86.8)	174 (82.9)			
Occupational job burnout						
No	27	15 (6.8)	12 (5.7)	20.747	< 0.001	
Mild	195	82 (37.3)	113 (53.8)			
Moderate	174	95 (43.2)	79 (37.6)			
Severe	34	28 (12.7)	6 (2.9)			
Depression						
No	273	140 (63.6)	133 (63.3)	0.416	0.937	
Mild	21	12 (5.5)	9 (4.3)			
Moderate	33	17 (7.7)	16 (7.6)			
Severe	103	51 (23.2)	52 (24.8)			

TABLE 5 Risk predictors for MSDs for underground coal miners.

	Comparison group	control group	β	SE	Wald χ^2	P-value	OR(95% <i>Cl</i>)
Intercept			0.039	0.179	0.047	0.829	1.039
Age(years)	35-45	≤35	-0.154	0.304	0.257	0.612	0.857 (0.473~1.555)
	>45		-0.160	0.242	0.438	0.508	0.852 (0.530~1.369)
Working_years	5-20	≤5	-1.167	0.323	13.092	0.000	0.311 (0.165~0.586)
	>20		-0.21	0.251	0.232	0.630	0.886 (0.542~1.450)
Annual_income	>60,000	≤60,000	0.615	0.233	6.940	0.008	1.849 (1.170~2.922)
Occupational job burnout	Mild	No	-1.164	0.608	3.661	0.056	0.312 (0.095~1.029)
	Moderate		-1.523	0.485	9.848	0.002	0.218 (0.084~0.565)
	Severe		-1.206	0.485	6.177	0.013	0.299 (0.116~0.775)



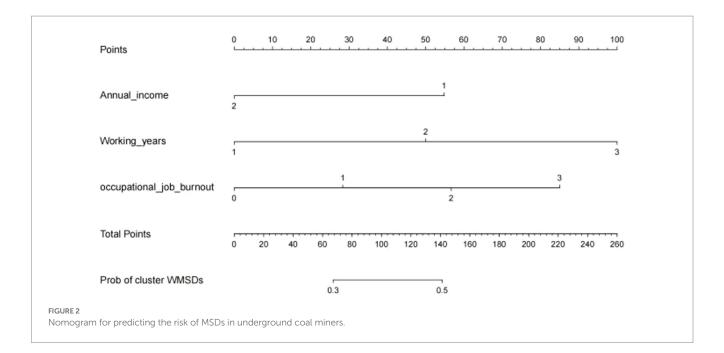
3.6. Construction and validation of nomogram model

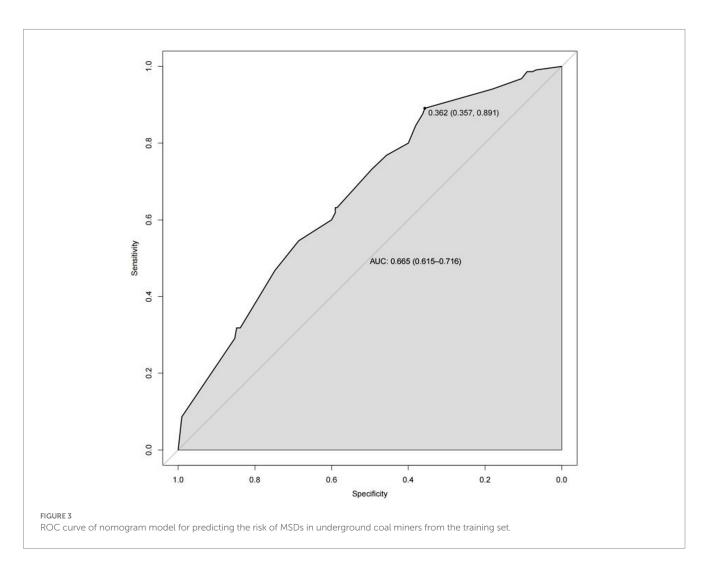
Based on the results of multi-factor logistic regression analysis, the obtained independent predictors were incorporated into the prediction model in order to build an individualized nomogram graph prediction model for MSDs in underground coal mine workers (Figure 1). For example, for coal miners with 2 years of service, an annual income of >\$60,000, and moderate burnout, the probability of having MSDs is approximately 0.42. After external validation, the nomogram model was found to have good discriminatory power, with the area under the work characteristic curve (AUC) of 0.665 (95% CI: 0.615–0.716) and 0.630 (95% CI: 0.578–0.682) for the training set and validation set, respectively. According to the calibration curve results, the prediction probability of the training set was close to the standard curve, with an accuracy of 0.90 and a mean absolute error of 0.02. The prediction probability of the validation set

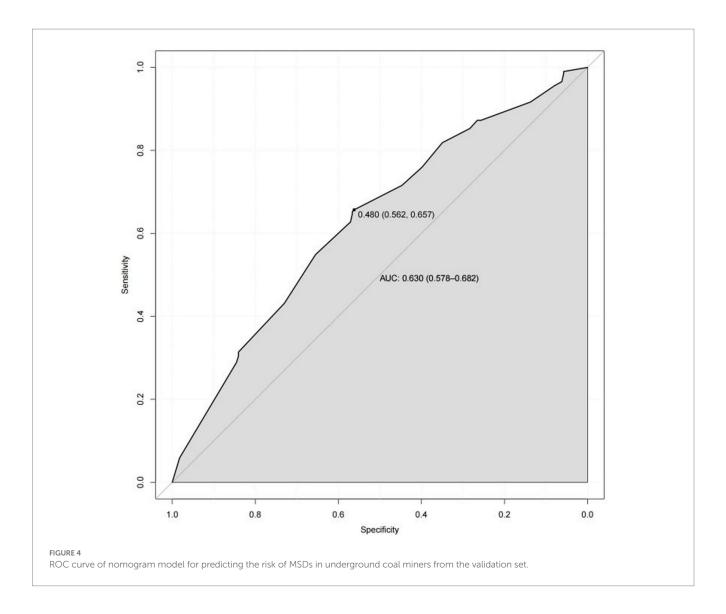
was close to the standard curve, with an accuracy of 0.80 and a mean absolute error of 0.004, suggesting good calibration and discrimination of the model. The DCA curve suggested that model had good predictive value for the predictive value of MSDs (Figures 2–8).

4. Discussion

With the accelerated pace of life, people are suffering from stress from many aspects of family, work, and life. These factors seriously threaten the mental health of occupational populations. Occupational psychological problems (occupational stress, burnout, depression, etc.) in occupational populations have become the focus of research in recent years (9–11). The top three occupational groups with the highest standardized prevalence of MSDs are aircrew, medical personnel, and vegetable shed workers, in that order (12). Previous studies found that



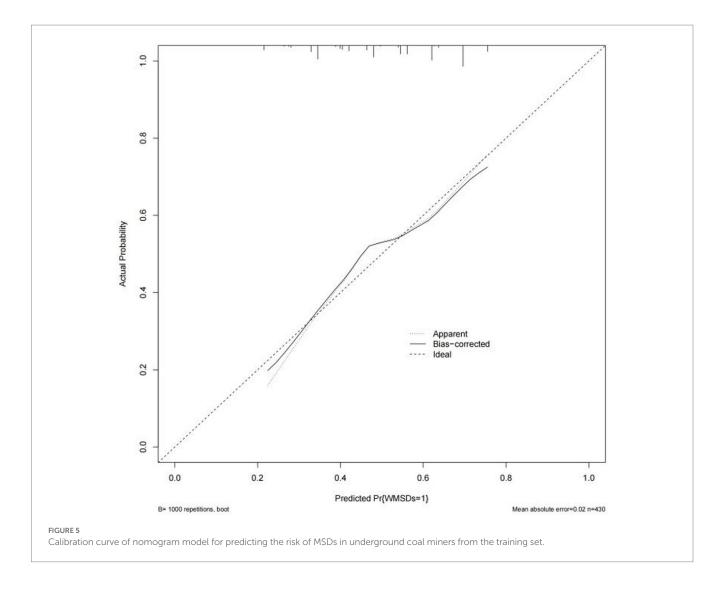




the prevalence of MSDs in Chinese airline crew members was 86% (13), 47.4%–85.5% for medical personnel (14, 15), 84.04% for vegetable shed workers (16), and 65.58% for coal miners (9). In the present study, the prevalence of MSDs among underground coal mine workers was found to be 55.3%, 51.2%, and 41.9% since joining the workforce, in the last year, and in the last week, respectively. Our results are slightly lower than the results of previous studies (17), and this difference may be because our study included only male samples. Low back pain was the main site of pain in MSDs among coal miners in different periods, which is consistent with the findings of Dong et al. (18). Because of the complex occupational hazards involved in coal mining, the posture of standing, lifting, squatting, or sitting during the operation can cause tension, discomfort, or pain in the lumbar region. Thus, coal miners mainly present with lumbar pain.

Coal miners are prone to occupational psychological problems such as burnout, which can lead to alienation from relatives and friends, and to extreme behavior (19). Psychological factors often increase the prevalence of chronic diseases and psychological disorders, and they have a great impact on the physical and mental health and work efficiency of underground coal miners (20–22). The occupational stress states of medical personnel and firefighters lead to higher symptoms of MSDs (23, 24). The results of the current study did not indicate any effect of occupational stress on MSDs, which is consistent with the findings of Indian scholars (25). Therefore, the effect of the ERI on MSDs in coal miners needs further validation (26). Studies have found that burnout can increase the prevalence of hypertension, anxiety, and depression, which can also lead to the development of MSDs (27, 28). Therefore, psychological guidance for coal miners may reduce the occurrence of MSDs.

We found that length of service, annual income, and burnout were all associated with the prevalence of MSDs among coal miners. Compared with those with <5 years of service, coal miners with 5–20 years of service had a lower prevalence of MSDs. This may be due to the fact that with more experience, workers find a suitable working position, effectively reducing the prevalence of



MSDs. We also found that workers with a higher annual income worked more, and had a higher prevalence of MSDs. Compared with coal miners with zero burnout, the prevalence of MSDs was higher in those with mild, moderate, and severe burnout. Burnout had a lower prevalence of MSDs, which is inconsistent with previous results (29, 30) but consistent with the results of Ge Hua's study (31). This may be due to the fact that burned-out coal miners are less motivated to work, resulting in fewer activations of the musculoskeletal system and thus protecting them from developing MSDs.

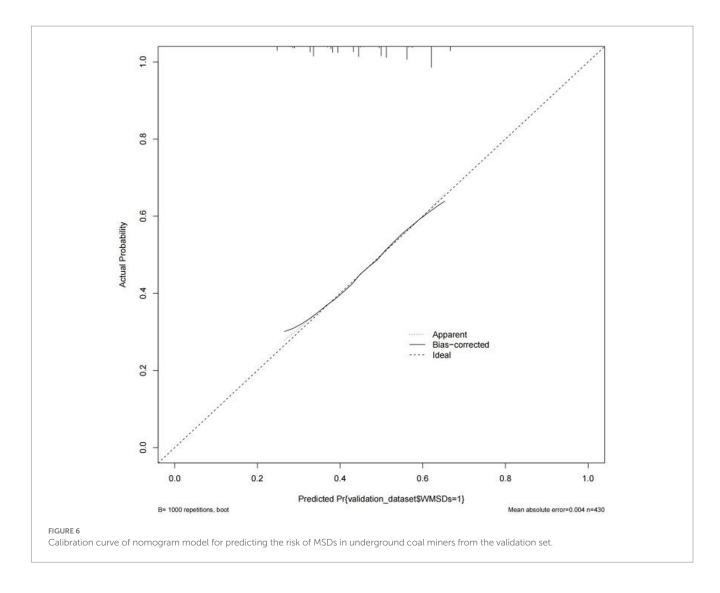
In this study, a nomogram was established based on the results of binary logistic regression analysis to obtain three independent predictors (i.e., years of service, annual income, and burnout). These factors can be used to determine the probability of the corresponding risk of developing MSDs among coal miners by calculating the total score of the risk factors. Compared with other predictive models, the nomogram can provide better, personalized prediction and risk assessment in a more intuitive and visual way. This study has good efficacy in terms of discrimination, calibration, and clinical benefit, indicating that the nomogram constructed in this study is important for analyzing the risk of developing MSDs in underground coal miners.

5. Conclusion

This study found that a nomogram established by three predictors of work experience, annual income, and burnout status has potential clinical application regarding the prevalence of MSDs among workers in underground coal mines. Future multicenter trials are still needed to verify the reliability and applicability of the model.

5.1. Theoretical and practical implications of the study

The problem of MSDs among underground workers in coal mines is of concern, due to the specificity of the operating environment. Our study monitored the occupational psychological



data of underground workers in coal mines and explored the influence of occupational psychology on the prevalence of MSDs. We analyzed the occupational psychological data of underground coal mine workers in Xinjiang, identified the independent predictors of MSDs among underground coal mine workers, and constructed a prediction model of MSDs through the nomogram to provide a theoretical basis for the implementation of related policies at a later stage.

5.2. Strengths and limitations of this study

The model was developed based on data regarding the occupational psychology and prevalence of MSDs in 860 study participants, to effectively identify potential occupational health risk factors.

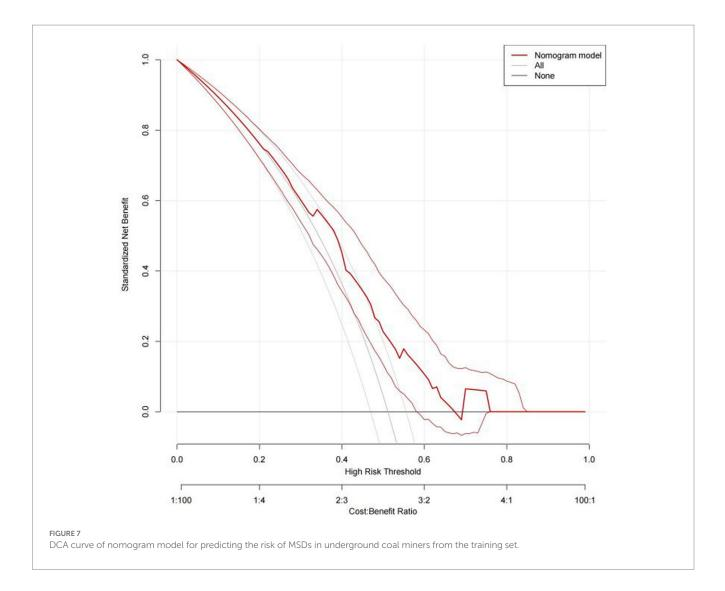
(1) Innovation: To our knowledge, this study was the first to use a nomogram to predict the prevalence of MSDs among underground workers in coal mines. (2) The risk of MSDs can be predicted individually for each underground coal mine worker. (3) This study was a cross-sectional study, and it was not possible to determine the causal relationship between occupational psychology and the occurrence of MSDs. (4) The study was limited to coal miners in Xinjiang. If possible, a multicenter trial should be conducted to refine this model.

Data availability statement

The original contributions presented in this study are included in the article/Supplementary material, further inquiries can be directed to the corresponding author.

Ethics statement

Written informed consent was obtained from the individual(s) for the publication of any potentially identifiable images or data included in this article.



Author contributions

LN and HZ developed the research plan. HD, WL, YY, XL, and LS collected and managed the data. HZ and SY completed the data analysis. HZ and LN drafted the manuscript. JL and XY checked and revised the manuscript. All authors contributed to the article and approved the submitted version.

Funding

Funding was from the Natural Science Foundation of Xinjiang Uygur Autonomous Region (2020D01C177) and the Natural Science Foundation of Xinjiang Uygur Autonomous Region (2020D01C152) and the "14th Five-year" Key Discipline (Plateau discipline)-Public Health and Preventive Medicine (Xinjiang Uygur Autonomous Region, China).

Acknowledgments

We are grateful to the investigators and respondents in this study. We are also grateful to LN for her support.

Conflict of interest

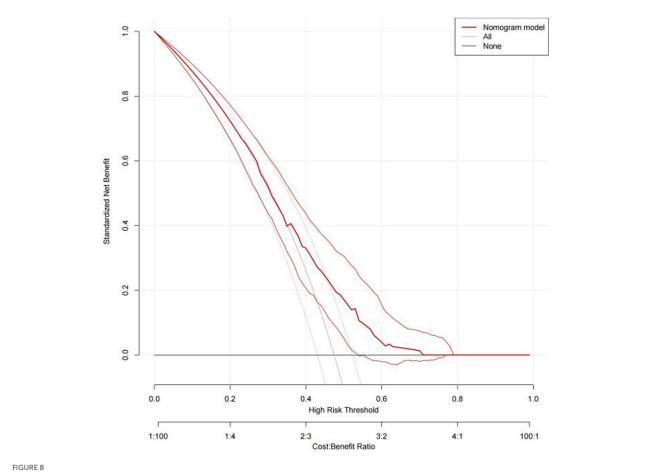
The authors declare that the research was conducted in the absence of any commercial or financial relationships that could be construed as a potential conflict of interest.

Publisher's note

All claims expressed in this article are solely those of the authors and do not necessarily represent those of their affiliated organizations, or those of the publisher, the editors and the reviewers. Any product that may be evaluated in this article, or claim that may be made by its manufacturer, is not guaranteed or endorsed by the publisher.

Supplementary material

The Supplementary material for this article can be found online at: https://www.frontiersin.org/articles/10.3389/fpubh.2023.1099175/ full#supplementary-material



DCA curve of nomogram model for predicting the risk of MSDs in underground coal miners from the validation set.

References

1. Barr AE, Barbe MF. Inflammation reduces physiological tissue tolerance in the development of work-related musculoskeletal disorders. *J Electromyograph Kinesiol.* (2004) 14:77–85. doi: 10.1016/j.jelekin.2003.09.008

2. Morse TF, Dillon C, Warren N, Levenstein C, Warren A. The economic and social consequences of work-related musculoskeletal disorders: the Connecticut upperextremity surveillance project (CUSP). *Int J Occup Environ Health*. (1998) 4:209–16. doi: 10.1179/oeh.1998.4.4.209

3. Yang H, Ning S, Ding L, Liu Z. "research on the current situation and countermeasures of China's coal industry in the new era." (in chinese), China coal. *Geology*. (2021) 33:44–8. doi: 10.3969/j.issn.1674-1803.2021.S.09

4. Huang L, Guo S, Long L. Occupational musculoskeletal disorders among coal miners in a city and their correlation with occupational stress. *Industr Hygiene Occup Dis.* (2019) 45:460-462+465. doi: 10.13692/j.cnki.gywsyzyb.2019.06.012

5. Hao P, Li Y, Wu S, Yang X. [Investigation and analysis of work-related occupational musculoskeletal disorders and associated risk factors of manufacturing workers]. Zhonghua Lao Dong Wei Sheng Zhi Ye Bing Za Zhi 2020) 38:187–192. doi: 10.3760/cm a.j.cn121094-20181204-00527

6. Apurna Kumar G, Ashis B, Nearkasen C. Relationships of working conditions and individual characteristics to. *J Occup Health*. (2004) 46:470–80. doi: 10.1539/ joh.46.470

7. Yi X, Yang J, Gao X, Li F. The relationship between occupational stress, mental health and work ability of coal chemical workers in Xinjiang. *Front Psych.* (2022) 13:903534. doi: 10.3389/fpsyt.2022.903534

8. Yu M, Li J. Psychosocial safety climate and unsafe behavior among miners in China: the mediating role of work stress and job burnout. *Psychol Health Med.* (2020) 25:1465–3966. doi: 10.1080/13548506.2019.1662068

9. Deng H, He D, Li F. Factors influencing job burnout and musculoskeletal disorders among coal miners in the Xinjiang Uygur autonomous region. *Pain Res Manag.* (2021) 2021:1–8. doi: 10.1155/2021/6629807

10. Xue L, Yang X, Sun X, Xue Q, Ma X, Liu J. Associations of musculoskeletal disorders with occupational stress and mental. *BMC Public Health*. (2021) 21:1327. doi: 10.1186/s12889-021-11379-3

11. Younan L, Clinton M, Fares S, El Jardali F, Samaha H. The relationship between work-related musculoskeletal disorders, chronic occupational fatigue, and work organization: a multi-hospital cross-sectional study. *J Adv Nurs*. (2019) 75:1667–77. doi: 10.1111/jan.13952

12. Li X, Sun X, Liu J. The relationship between job burnout and depression symptoms and work-related musculoskeletal disorders in a coal mine worker in Xinjiang. *Environ Occup Med.* (2022) 39:625–31. doi: 10.11836/JEOM22025

13. Rau P-LP, Tsao L, Dong L, Liu X, Ma L, Wang J. General and passenger-relevant factors of work-related musculoskeletal disorders (WMSDs) among Chinese female flight attendants. *Work*. (2020) 66:861–9. doi: 10.3233/WOR-203231

14. Wang J, Cui Y, He L, Xu X, Yuan Z, Jin X, et al. Work-related musculoskeletal disorders and risk factors among Chinese medical staff of obstetrics and gynecology. *Int J Environ Res Public Health.* (2017) 14:562. doi: 10.3390/ijerph14060562

15. Zhang Y, Duffy JF, de Castillero ER, Wang K. Chronotype, sleep characteristics, and musculoskeletal disorders among hospital nurses. *Workplace Health Safety*. (2018) 66:8–15. doi: 10.1177/2165079917704671

16. Yang S, Ma W, Zhu X, Zhou X, He W. Effect of greenhouse operation on occupational musculoskeletal diseases of vegetable growers. *China J Industr Med.* (2020) 33:483–6. doi: 10.13631/j.cnki.zggyyx.2020.06.001

17. Yong X Correlation between physical and mental health status of coal miners in Xinjiang and musculoskeletal injury and its intervention, (in chinese), Doctoral Thesis, (2021) Xinjiang Medical University.

18. Dong Y, Jin X, Wang J, Maimaiti N, He L, Wang F, et al. Study on the associations of individual and work-related factors with low Back pain among manufacturing workers based on logistic regression and structural equation model. *Int J Environ Res Public Health.* (2021) 18:1525. doi: 10.3390/ijerph18041525

19. Yaoqin L, Zhe Z, Yan H, Rui B, Liu J. Effects of occupational hazards on job stress and mental health of factory. *Biomed Res Int.* (2020) 2020:1754897. doi: 10.1155/2020/1754897

20. Koh SB. The work related psychosocial factor and disease among health professional. J Korean Med Assoc. (2010) 53:467-73. doi: 10.5124/jkma.2010.53.6.467

21. Liu L, Lie W, Jie C. Prevalence and associated factors of depressive symptoms among Chinese. *Biomed Res Int.* (2014) 2014:987305. doi: 10.1155/2014/987305

22. Sarwal G, Tobias G, Taylor DC, Misskey JD, Hsiang YN. Survey of Canadian vascular surgeons and trainees finds work-related musculoskeletal pain and discomfort is common. *J Vasc Surg.* (2022) 75:1431–6. doi: 10.1016/j.jvs.2021.09.048

23. Hammig O. Work- and stress-related musculoskeletal and sleep disorders among health professionals: a cross-sectional study in a hospital setting in Switzerland. *BMC Musculoskelet Disord*. (2020) 21:319. doi: 10.1186/s12891-020-03327-w

24. Soteriades ES, Psalta L, Leka S, Spanoudis G. Occupational stress and musculoskeletal symptoms in firefighters. *Int J Occup Med Environ Health.* (2019) 32:341–52. doi: 10.13075/ijomeh.1896.01268

25. Li J, Yang WJ, Cheng YW, Siegrist J, Cho SI. Effort-reward imbalance at work and job dissatisfaction in Chinese healthcare workers: a validation study. *Int Arch Occup Environ Health.* (2005) 78:198–204. doi: 10.1007/s00420-004-0581-7

26. An J-M, Kim J, Yoon S, Woo K-H, Cho S-Y, Kim K, et al. Association of worklife balance with occupational injury and work-related musculoskeletal pain among Korean workers. *Annals Occup Environ Med.* (2020) 32:e20–0. doi: 10.35371/ aoem.2020.32.e20

27. Lu Y, Zhang Z, Gao S, Yan H, Zhang L, Liu J. The status of occupational burnout and its influence on the psychological health of factory workers and miners in Wulumuqi, China. *Biomed Res Int.* (2020) 2020:1–12. doi: 10.1155/2020/6890186

28. Mohammadi G. Association Between Prevalence Of Self-Reported Musculoskeletal Disorders And General Health Among Iranian Oil Refinery Workers. *J Musculoskelet Res.* (2020) 23:2050002. doi: 10.1142/S0218957720500025

29. Ahn YH, Lee S, Kim SR, Lim J, Park SJ, Kwon S, et al. Factors associated with different levels of daytime sleepiness among Korean construction drivers: a cross-sectional study. *BMC Public Health.* (2021) 21:2014. doi: 10.1186/s12889-021-12062-3

30. Le Borgne M, Boudoukha AH, Petit A, Roquelaure Y, Jeoffrion C. Burnout and work-related low-back pain: interpersonal dimensions as significant risk factors. *Ann Med Psychol.* (2019) 177:243–9. doi: 10.1016/j.amp.2017.09.015

31. Hua Ge Research on occupational epidemiology and unsafe behavior of copper and nickel miners (in chinese), Doctoral Thesis, (2018) Xinjiang Medical University.