

Indian Journal of Traditional Knowledge Vol 22(1), January 2023, pp 57-62 DOI: 10.56042/ijtk.v22i1.51840



An open label hepatoprotective activity of *Jawārish bisbāsā* in central obesity patients

Misbahuddin Azhar^{a,*}, Sadia Ayub^a, Rashidul Islam Ansari^a, Nighat Anjum^b, Anirban Rej^b & Asim Ali Khan^b

aRegional Research Institute of Unani Medicine (RRIUM), Shah Jahan Manzil, Near AMU Riding Club, Aligarh

bCentral Council for Research in Unani Medicine (CCRUM), Headquarters, New Delhi

*E-mail: ccrum619@gmail.com

Received 30 June 2021; revised 20 September 2022; accepted 14 October 2022

Liver plays a major role in metabolism and excretion of xenobiotics. Liver dysfunction is a major health problem that challenges health care professionals, pharmaceutical industry and drug regulatory agencies. The most common symptoms are fatigue and discomfort in abdomen while in patients who are obese with BMI > 25, about one third have metabolic syndromes. The present clinical research was conducted in Regional Research Institute of Unani Medicine, Aligarh. The patients under trial were selected from GOPD of institute for obesity and it was observed that out of total registered patients' approx 28% have elevated liver enzymes from its normal range without any sign and symptom of hepatitis etc. Total 23 patients were selected from the study whose liver enzymes (SGOT, SGPT and ALP) were high at the baseline. Unani pharmacopoeial drug Jawārish bisbāsā 7 g daily was prescribed with lukewarm water in the morning and evening empty stomach for 8 weeks. At the end of study the result were compared with base line. It was observed that Jawārish bisbāsā significantly reduced the liver enzymes, e.g. SGOT, SGPT, Alkaline Phosphatase in comparison to baseline values. It may be concluded that Jawārish bisbāsā showed hepatoprotective effect in this clinical study.

Keywords: Clinical validation, Hepatoprotective, *Jawārish bisbāsā*, Unani medicine

IPC Code: Int Cl.²³: A61K 36/00, A61K 9/00, A61P 1/16

Liver is one of the largest exocrine gland of human body and the chief site for intense metabolism and excretion. It has a surprising role in the maintenance, performance and regulating homeostasis of the body. It is involved with almost all the biochemical pathways to growth, immunity, nutrients, energy requirement and reproduction. The major functions of the liver are metabolism of food, detoxification, secretion of bile and storage of vitamin and metabolism of drugs. Thus, to maintain a healthy liver is a crucial factor for overall health and well-being. However, when it is continuously and variedly exposed to environmental toxins, chemicals like CCl₄, drug habits, alcohol, infections and autoimmune disorders, prescribed (antibiotics, chemotherapeutic agents) cum over-the-counter drugs can eventually lead to various liver ailments like hepatitis, cirrhosis and alcoholic liver disease¹⁻³.

Abnormal liver enzyme levels may signal liver damage or alteration in bile flow. Liver enzyme alteration may be either the accompanying biochemical picture in a patient with symptoms or signs suggestive of liver disease or an isolated, unexpected finding in a patient who has undergone a wide range of laboratory tests for a non-hepatic disease or for minor, vague complaints. The latter situation is a common clinical scenario today because of the routine incorporation of hepatic tests in automated blood chemistry panels⁴.

Unani System of Medicine (USM) believes that the metabolism plays an important role for keeping an individual healthy. Most of the diseases are generated from the malfunctioning of digestives organs. Liver is the chief organ for metabolism of our food and drugs, all the medicine are metabolizes in the liver. Unani physicians emphasize on the metabolism and keep the liver as one of the for life. vital organ That why they advocated keep the liver healthy for good health⁵⁻¹⁰. Unani classical literature is full of mono and poly-herbal hepatoprotective¹¹, cardioprotective¹², neuroprotective 17-18. nephroprotective¹³⁻¹⁶, antihyperlipedemic¹⁹, antileshmanial²⁰⁻²¹, antipsoriatic²², lithotriptic²³ and antidiabetic²⁴ preparations. Therefore, many Unani single plant origin drugs are tested for its

potential antioxidant and hepatoprotective liver damage in experimental animal model²⁵. Simultaneously Unani medicine gives good results in RCT on various dieases²⁶.

The Central Council for Research in Unani Medicine (CCRUM) is an apex autonomous research organization, functioning under the Ministry of AYUSH, Government of India. The research programme of the CCRUM comprises of clinical research including RCT and validating the Unani medicines and therapies, which have been in use for centuries²⁷. RRIUM, Aligarh is one of the important clinical research institutes, more than fifteen validation of pharmacopoeial programme are running at the centre²⁸.

Jawārish bisbāsā is a classical Unani Pharmacopeial formulation indicated for zof-e-mida (functional dyspepsia) zof-e-hazm (indigestion), bawaseer-i-amya (non bleeding piles), nafakh-s-shikam (flatulence) and ghasyan (nausea) due its action muqawwi-e-mida (gastrotonic), kasir-e-riyah (carminative) daf-e-qai (antiemetic)²⁹. In experimental study, it was found safe in 90 days repeated oral dose toxicity on Wistar albino rats³⁰.

Objectives of the study

To observe the hepatoprotective activity of Unani pharmacopeial formulation *Jawārish bisbāsā* in central obesity patients.

Materials and Methods

A clinical validation study on Jawārish bisbāsā in cases of central obesity was conducted at RRIUM, Aligarh. In this clinical validation study total 173 patients were screened, out of which 129 were enrolled in the study. Total 49 cases were dropout for various reasons in achieveing the target of 80 complete cases³¹. Total 23 patients from the completed 80 cases of above said clinical validation study were selected whose SGOT, SGPT, Serum Alkaline Phosphatase were high but not a significant for any pathological condition. All the patients were having high levels of liver markers but not of limit to develop any clinical sign and symptoms of hepatotoxicity. As per the mentioned protocol, patients with the raised liver enzymes to 2.5 folds to the normal limit was allowed to enroll in the study. In enrolled cases, total 23 patients have raised liver enzymes but less than 2.5 folds of their normal values.

Ethical clearance and consent

The study was cleared by Institutional Ethics committee F.No. 5-11/2011-12/RRI/ALG/Tech/150 and registered under CTRI with REF/2018/08/021125AU at

RRIUM, Aligarh. At the time of registration of human subjects a written consent was taken before enrolment in the study. All the human subjects were informed in advance regarding the test drug (*Jawārish bisbāsā*), dosage, time of intake, number of follow-ups, laboratory investigations and diet chart.

Type and location of study

An open label non comparative clinical validation study was conducted on central obesity patients at GOPD of RRIUM, Aligarh.

Duration of treatment

Duration of treatment was 8 weeks.

Test drug, route of administration and dose

The test drug (a pharmacopoieal preparation) Jawārish bisbāsā was given to all the patients 7 g twice a day with lukewarm water in empty stomach in the morning and evening for 8 weeks with fortnightly follow-up. The laboratory investigation was done at baseline, on first follow-up and at the end of the study. In the present presentation serological raised liver markers were taken and analyses for the hepatoprotective activity.

Statistical analysis

The values of different biochemical investigations were compared from Baseline to last follow-up. Results were statistically evaluated by applying Student's paired t test. The result was expressed as the Mean±SD. The data were analysed on Statistical Analysis System (SAS) (version 9.4) and Ms Excel 2019.

Results and Discussion

The study population comprised between 20-50 years of age. However the maximum incidence was found to be between 30-40 years of age followed by 20-30 years and than above 40 years of age. In age group of 20 to 30, years the male patients are more than the females. While in age group of 30-40 years females patients are more in comparison to male and in age group of more than forty years the male are more in comparison to female as shown in Fig. 1.

In this observation 61% patients were non vegetarians 35% were taking mixed diet and only 4% were vegetarians. This shows that the liver enzymes were high in non-vegetarians and mixed diet group as compared to vegetarian group as shown in Fig. 2.

According to religious status it is observed that 32% were Hindu and 68% were Muslim in the total sample size of study as shown in Fig. 3.

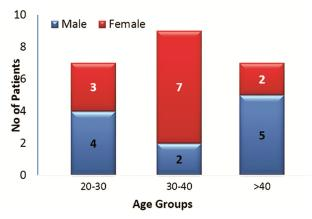


Fig. 1 — Age and sex wise distribution of patients

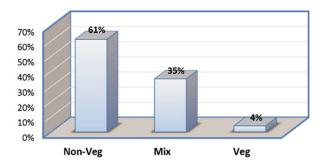


Fig. 2 — Distribution of patients according to their dietary status

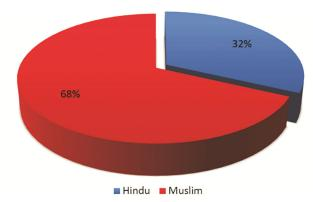


Fig. 3 — Religion wise distribution of patients

Temperament of an individual is an important aspect according to Unani philosophy. Physicians take into consideration for examination and prescription for any disease⁵. It is observed that maximum patients were from *Damvi* (Sanguine) temperament followed by *Balghami* (phlegmatic), *Safaravi* (bilious) and *Saudavi* (melancholic) 43%, 39%, 13% & 4% respectively as shown in Fig. 4.

It is observed that maximum were homemaker then service class followed by student and labour community 30%, 17% & 9% respectively. Whereas business class community were only 4% as shown in Fig. 5.

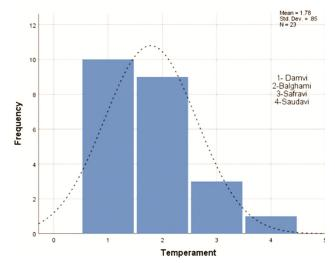


Fig. 4 — Distribution of patients according to temperament

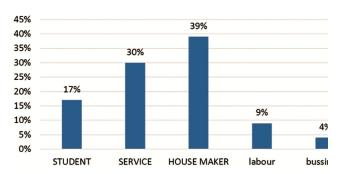


Fig. 5 — Distribution of patients according to occupation

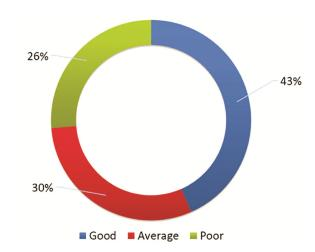


Fig. 6 — Distribution of patients according to socio-economic status

All patients were observed for their socio-economic status and it was observed that maximum patients from good socio-economic status followed by average and poor 43%, 30% and 26% respectively as shown in Fig. 6.

Table 1 — Effect of Jawārish bisbāsā on liver enzymes							
Name of Parameter	Mean \pm S.D.						
	AT Baseline	1st Follow-up	After Treatment	95% Confidence Interval of the difference (BL vs AT)	Changes	t-statistics	p-value
SGOT IU/L	58.52 ± 15.12	42.63 ± 17.17	29.82 ± 2.19	28.71 (20.76, 36.65)	\downarrow	7.49	<0.001*
SGPT IU/L	67.01 ± 23.16	51.78 ± 22.67	40.52 ± 20.85	26.47 (19.74, 33.21)	\downarrow	8.15	<0.001*
ALP IU/L	130.66 ± 29.79	90.67 ± 34.58	85.72 ± 25.41	44.93 (31.92, 57.95)	\downarrow	7.16	<0.001*
S.BILI mg/dl	0.91 ± 0.33	0.56 ± 0.25	0.52 ± 0.27	0.39 (0.26, 0.52)	\downarrow	6.4	<0.001*
*Statistically significant							

All the liver parameters were analyses at 95% confidence interval of difference from baseline to end of the study. As it is evident from the above tables that the mean serum bilirubin was 0.91 mg/dL before starting the treatment and after the treatment of 8 weeks with Jawārish bisbāsā there was change in decrease of 64% (0.56 mg/dL) in comparison to the base line. The mean SGOT was 58.52 IU/L at baseline and become 29.82 IU/L at the end of the study. Similarly mean SGPT was 67.01 IU/L at baseline and it become 40.52 IU/L after 8 weeks of treatment with the test drug. The ALP (Serum Alkaline Phosphatase) also reduces in compression to base line from 130.66 IU/L to 44.93 IU/L. All the changes from baseline to the end of the study are statistically significant of p<0.001. The changes in all the liver parameters showed that the drug is hepatoprotective as shown in Table 1.

This decrease in liver enzymes in comparison to baseline levels may be due to the ingredients of Jawārish bisbāsā mentioned as in Unani classical literature mutayyab-e-dehan (mouth freshener), kasir-eriyah (carminative), hazim (digestive), daf-e-qai wa gasyan (anti emetic), muqawwi-e-qalb (cardiotonic), moharrik-e-qalb (cardiac stimulant), daf-e-taffun munaffis-e-balgham (antiseptic), (expectorant), moharrik (stimulant), mushtahi (appetizer), muqawwi-edeimagh wa asaab (nervine tonic), mudir-e-baul (diuretics), mudir-e-haiz (emonogogue), Mukhaddir (sedative), musakkin (analgesic), tiryaq-e-samoom (antidote)³²⁻³⁵. The ingredient of *Jawārish bisbāsā* such as Heel kalan (Amomum subulatum)³⁶, Bisbasa (Myristica fragrans Houtt.)³⁷ Saleekha (Cinnamomum cassia Blume.)³⁸ Heel Khurd (Elettaria cardamomum (L) Maton)³⁹ Zanjabeel (Zingiber officinale Rosc.)⁴⁰ Daarchini (Cinnamomum zeylanicum Asaaroon (Asarum europaeum Linn.) Filfil siyah (Piper nigrum Linn.)⁴² Qaranfal (Syzygium aromaticum (L.) Merr.)⁴³ showed hepatoprotective activity in different animal models. All these experiments proved the claims of Unani scholars as mentioned in literature.

The improvement in liver enzymes in comparison to baseline to end of the study may be due the complex effect as action mentioned in Unani classical literature and the hepatoprotective activity showed in different experimental models. This is the first ever claim of hepatoprotection of *Jawārish bisbāsā* in any clinical study.

Conclusion

On the basis of above results and discussion it can be concluded that Jawārish bisbāsā is effective in decreasing the liver enzymes markers in human studies. It is the first study for claiming its hepatoprotoective effect in clinical trial for Jawārish bisbāsā in a human subject treating for central obesity. Jawārish bisbāsā in a sugar based preparation of unani pharmacopeia. According to a survey of WHO India is going to be capital of diabetes mellitus and every fifth Indian will have type II DM in the near future⁴⁴. Due to this problem unani scientists may think on alterative dosage form for different disease. Earlier some dosage form of classical unani formulations have been modified and found safe in safety evaluation⁴⁵. It may be suggested a full-proof hepatoprotective research may be done on large sample size especially for hepatoprotection in hepatotoxic cases. Therefore, it can be concluded that the Jawarish bisbasa can be safely used for the management of hepatitis however a study on larger sample size is required to elucidate the other pharmacological action and probable mechanism of action of Jawārish bisbāsā.

Acknowledgement

The authors are thankful to laboratory staff of the institute for technical support.

Conflicts of Interest

There are no conflicts of interest.

Author's Contributions

All the authors have made an ample role to the idea of the article, acquisition, analysis and interpretation of the data for the script.

References

- Jameson J L, Fauci A S, Kasper D L, Hauser S L, Longo D L, et al., Harrison's Principles of Internal Medicine, 17th Ed., Vol.-II, (McGraw Hill Company, New York), 2008, 1934-1946.
- 2 Golwalla A F & Golwalla S A, Medicine for Students, ed. XIX, (Indian Printing Works, Mumbai) 2000, p. 23, 24, 27-33.
- Boon N A, Colledge N R, Walker B R & Hunter J A A, Davidson's Principles and Practices of Medicine, 20th ed., (Churchill Livingstons, New York), 2006, 942-950.
- 4 Siddiqui M M H, Sultana A & Siddiqui M Y, Effect of kabdeen in Warm-e-Kabid Vairoosi (Viral hepatitis), *Indian J Tradit Know*, 4 (4) (2005) 416-418.
- 5 Ibn Rushd, Kitabul Kulliyat, (urdu translation) (Central council for research in Unani medicine publication, New Delhi), 1980, 105-111.
- 6 Ibn Sina, Al Qanoon Fit Tib, vol-III (part-2), Munshi Nawal Kishore, Lucknow, 1932, 6-14.
- 7 Tabri AHAM, Moaljat e Buqratia, Vol-III, (urdu translation), (Central Council for Research in Unani Medicine (CCRUM) Publication, New Delhi), 1997, 211-225.
- 8 Tabri R, *Firdaus ul Hikmat*, (Urdu translation by Rasheed Ashraf Nadvi), Munshi Nawal Kisore, 1924, 206-210.
- 9 Razi Z, *Kitab Al Mansuri Fi al-Tibb*, (urdu translation), (CCRUM publication, New Delhi), 1991, 362-366.
- 10 Kabeeruddin M, Sharaah Asbab urdu Tarjuma Kabir, Vol-II, (Daftar Al Maseeh, Karol Bagh, Delhi), 1916, 302-334.
- 11 Baghbanan H S, Sharifian A, Esmaeili S, & Minaei B, Hepatoprotective Herbs, Avicenna View point, *Iran Red Crescent Med J*, 16 (1) (2014) e12313.
- 12 Azhar M U, Anjum N & Quddusi N, Pharmacologically active cardioprotective plants at a glance, *Hamdard Med*, 58 (1) (2015) 51-83.
- 13 Azhar M U, Javed K & Jafri M A, Plant with nephroprotective activity, *Hamdard Med*, 48 (4) (2005) 33-43.
- 14 Azhar M U, Anjum N, Quddusi N, Akhtar J, Akram U, et.al, Pharmacologically active nephroprotective plants-a review, Hamdard Med, 56 (2) (2013) 56-76.
- 15 Azhar M U, Akhtar F, Aslam M, Anwer M, Tajuddin, et al., Nephroprotective activity of some herbal preparations, Hamdard Med, 49 (1) (2005) 110-115.
- 16 Alam MMA, Javed K & Jafri MA, Effect of revand (*Rheum emodi*) on renal functions in rats, *J Ethnopharmacol*, 96 (1-2) (2005) 121-125.
- 17 Roy S & Awasthi H, Herbal medicines as neuroprotective agent: a mechanistic approach, *Int J Pharm Pharm Sci*, 9 (11) (2017) 1-7.
- 18 Akram U, Azhar M U, Akhtar J, Kumar P & Ahmad S, Overview of *Faalij-e-dimaghi* (cerebral palsy) & its *Usool-e-ilaaj* (line of treatment) in unani medicine-a holistic approach, *Indian J Unani Med*, 4 (2) (2011) 93-97.

- 19 Akram M, Akhtar S, Azhar M U & Ahmad M, Role of unani medicine in hyperlipidaemia, *Indian J Unani Med*, 1 (1) (2008) 22-28.
- 20 Azhar M U, Quddusi N, Anjum N, Siddiqui K M & Siddiqui M K, Kala-azar (leishmaniasis) and its management in unani medicine, Hippocratic J Unani Med, 5 (2) (2010) 51-56.
- 21 Alam M, Mustehasan, Khan H U & Azhar M U, A scientific recent trend for the management and treatment of filariasis (daul feel), World J Pharm Res, 8 (8) (2019) 384-397.
- 22 Azhar M U, Quddusi N, Parveen S, Tajuddin, Siddiqui K M, et.al., Daa-us-sadaf (psoriasis) and role of herbal drugs, Hamdard Medicus, 53 (1) (2010) 51-57.
- 23 Ahmad Z, Azhar M U, Leeque M A & Rifaqat, Concept of urinary stone formation in unani medicine-a review, *Int J Unani Integ Med*, 3 (1) (2019) 41-44.
- 24 Hamiduddin, Siddiqui M A, Ali W, Jahangeer G & Ali A, Unani formulations for management of diabetes: An overview, Int J Green Pharm, 12 (4) (Suppl) (2018) S769-S783.
- 25 Ahmad B, Khan N A, Ahmad G & Inamuddin M, Hepatoprotective effect of the seed of *Cassia sophera* Linn var *purpurea* roxb against CCl4 induced hepatic damage in albino rats, *Pharmacogn Mag*, 1 (2) (2005) 68.
- 26 Alam K, Nawab M & Kazmi M H, A randomized controlled Clinical study to evaluate efficacy and safety of a topical unani formulation in management of *Nar Farsi* (Eczema), *Indian J Tradit Know*, 20 (3) (2021) 644-654.
- 27 Anonymous, Unani System of Medicine, The Science of Health and Healing, Department of AYUSH, Ministry of Health and Family Welfare Publication, New Delhi, 2013, 75.
- 28 Anonymous, Annual Report-2017-18, CCRUM publication, 2019, 34-38, 60-69.
- 29 Anonymous, National formulary of Unani Medicine, vol-II, part-I, Central council for research in Unani Medicine, (Department of AYUSH, Ministry of Health & Family Welfare, Government of India), 2006, 98-99.
- 30 Urooj M, Reddy M A, Alam M, Kazmi M H & Husain G M, 90-days Repeated Oral Dose Toxicity Study on *Jawārish Bisbāsā* (A Polyherbal Unani Formulation), Toxicology International, 25 (4) (2018) 224-231.
- 31 Azhar M U, Ansari R I, Ayub S, Anjum N & Rej A, A study on patients drop-out in Unani pharmacopeial validation of an antiobesity drug, J Pharmacovigil Drug Saf, 18 (1) (2021) 1-6.
- 32 Ali S S, *Unani Advia e Mufrada*, first edition, (Urdu tarqqi Bureau, Delhi), 1979; 26,40,152-153,174-175,208-209, 246-247.
- 33 Rafiquddin M, Kunzul advia mufrada, (Sarfaraz House, Muslim University publication, Aligarh), 1985, 76-78, 83-84, 341-342, 508-510, 517-519, 686-688.
- 34 Kabiruddin M, Makhzan-ul-Mufradat al maroof Khawasul Advia, (National fine Printing Press, Hyderabad), 1955, 72, 84-86,279-281,517-518.
- 35 Ghani N, Khazainul Advia, Vol-II, IV, V, (Barqi press, Lahore), 1917, 37-39, 69-70, 142-145, 95-100, 390-391, 168-171, 264-258.
- 36 Parmar M Y, Shah P A, Thakkar V T, Al-Rejaie S S & Gandhi T R, Hepatoprotective effect of *Amomum subulatum* roxb seeds on carbon tetrachloride-induced liver damage in rats, *IOSR J Pharm*, 2 (5) (2012) 38-43.

- 37 Dkhil M A, Abdel Moneim A E, Hafez T A, Mubaraki M A, Mohamed W F, *et.al.*, *Myristica fragrans* kernels prevent paracetamol-induced hepatotoxicity by inducing antiapoptotic genes and NRF2/HO-1 pathway, *Int J Mol Sci*, 20 (4) (2019) 993.
- 38 Moselhy S S & Ali H K, Hepatoprotective effect of cinnamon extract against carbon tetrachloride induced oxidative stress and liver injury in rats, *Biol Res*, 42 (1) (2009) 93-98.
- 39 Chacko N, Thomas A, Shastry C S & Shetty P, Hepatoprotective activity of *Elettaria cardamomum* against paracetamol induced hepatotoxicity, *Int J Pharm Pharm Sci*, 4 (3) (2012) 611-613.
- 40 Atta A H, Elkoly T A, Mouneir S M, Kamel G, Alwabel N A, et.al., Hepatoprotective effect of methanol extracts of Zingiber officinale and Cichorium intybus, Indian J Pharm Sci, 72 (5) (2010) 564-570.

- 41 Eidi A, Mortazavi P, Bazargan M & Zaringhalam J, Hepatoprotective activity of cinnamon ethanolic extract against CCl₄-induced liver injury in rats, *EXCLI Journal*, 11, (2012) 495-507
- 42 Nirwane A M & Bapat A R, Effect of methanolic extract of *Piper nigrum* fruits in ethanol-CCl4 induced hepatotoxicity in Wistar rats, *Der Pharmacia Lettre*, 4 (3) (2012) 795-802.
- 43 Kazi S, Abbasi P & Arain A A, Syzygium aromaticum: a potential hepatoprotective agent, J Sheikh Zayed Med Coll, 7 (2) (2016) 956-959.
- 44 WHO. Global report on diabetes. Geneva: World Health Organization, 2016.
- 45 Husain G H, Ahmed S S, Azhar M U, Siddiqui J I, Waheed M A, et.al., Comparative toxicity study on classical and modified version of *Jawarish Jalinoos* (a traditional unani formulation) in rats, *Integr Med Res*, 6 (1) (2017) 66-78.