#### Check for updates

#### **OPEN ACCESS**

EDITED BY Erica Woodahl, University of Montana, United States

#### REVIEWED BY

Simran D. S. Maggo, Children's Hospital of Los Angeles, United States Umamaheswaran Gurusamy, Nationwide Children's Hospital, United States

#### \*CORRESPONDENCE

Elizabeth C. Prom-Wormley, ⊠ Elizabeth.Prom-Wormley@ vcuhealth.org

<sup>†</sup>These authors have contributed equally to this work and share first authorship

RECEIVED 21 November 2022 ACCEPTED 25 April 2023 PUBLISHED 08 June 2023

#### CITATION

Prom-Wormley EC, Wells JL, Landes L, Edmondson AN, Sankoh M, Jamieson B, Delk KJ, Surya S, Bhati S and Clifford J (2023), A scoping review of smoking cessation pharmacogenetic studies to advance future research across racial, ethnic, and ancestral populations. *Front. Genet.* 14:1103966. doi: 10.3389/fgene.2023.1103966

#### COPYRIGHT

© 2023 Prom-Wormley, Wells, Landes, Edmondson, Sankoh, Jamieson, Delk, Surya, Bhati and Clifford. This is an openaccess article distributed under the terms of the Creative Commons Attribution License (CC BY). The use, distribution or reproduction in other forums is permitted, provided the original author(s) and the copyright owner(s) are credited and that the original publication in this journal is cited, in accordance with accepted academic practice. No use, distribution or reproduction is permitted which does not comply with these terms.

## A scoping review of smoking cessation pharmacogenetic studies to advance future research across racial, ethnic, and ancestral populations

Elizabeth C. Prom-Wormley<sup>1\*†</sup>, Jonathan L. Wells<sup>1†</sup>, Lori Landes<sup>2</sup>, Amy N. Edmondson<sup>1</sup>, Mariam Sankoh<sup>3</sup>, Brendan Jamieson<sup>1</sup>, Kayla J. Delk<sup>1</sup>, Sanya Surya<sup>1</sup>, Shambhavi Bhati<sup>1</sup> and James Clifford<sup>4</sup>

<sup>1</sup>Division of Epidemiology, Department of Family Medicine and Population Health, Virginia Commonwealth University, Richmond, VA, United States, <sup>2</sup>Department of Family Medicine and Population Health, Virginia Commonwealth University, Richmond, VA, United States, <sup>3</sup>Department of Integrative Life Sciences, Virginia Commonwealth University, Richmond, VA, United States, <sup>4</sup>Department of Public Health, Brody School of Medicine, East Carolina University, Greenville, United States

Abstinence rates among smokers attempting to guit remain low despite the wide availability and accessibility of pharmacological smoking cessation treatments. In addition, the prevalence of cessation attempts and abstinence differs by individual-level social factors such as race and ethnicity. Clinical treatment of nicotine dependence also continues to be challenged by individual-level variability in effectiveness to promote abstinence. The use of tailored smoking cessation strategies that incorporate information on individual-level social and genetic factors hold promise, although additional pharmacogenomic knowledge is still needed. In particular, genetic variants associated with pharmacological responses to smoking cessation treatment have generally been conducted in populations with participants that self-identify as White race or who are determined to be of European genetic ancestry. These results may not adequately capture the variability across all smokers as a result of understudied differences in allele frequencies across genetic ancestry populations. This suggests that much of the current pharmacogenetic study results for smoking cessation may not apply to all populations. Therefore, clinical application of pharmacogenetic results may exacerbate health inequities by racial and ethnic groups. This scoping review examines the extent to which racial, ethnic, and ancestral groups that experience differences in smoking rates and smoking cessation are represented in the existing body of published pharmacogenetic studies of smoking cessation. We will summarize results by race, ethnicity, and ancestry across pharmacological treatments and study designs. We will also explore current opportunities and challenges in conducting pharmacogenomic research on smoking cessation that encourages greater participant diversity, including practical barriers to clinical utilization of pharmacological smoking cessation treatment and clinical implementation of pharmacogenetic knowledge.

#### KEYWORDS

smoking cessation, pharmacotherapy, genetics, racial, ethnic, cigarettes, pharmacogenomic

## Introduction

Smoking remains a leading factor of preventable death and disease. Approximately 16 million Americans have a smoking-related illness, leading to over 480,000 deaths annually (United States Public Health Service Office of the Surgeon General, National Center for Chronic Disease Prevention and Health Promotion US Office on Smoking and Health, 2020). Consequently, cigarette smoking costs the United States more than \$600 billion each year, including over \$240 billion in healthcare spending (Shrestha et al., 2022). Increasing the number of smokers who successfully make quit attempts and remain abstinent for a year or longer through the use of pharmacological treatment is therefore a common strategy to reduce the burden of smoking on society.

Only 6–7% of adult smokers who make a quit attempt are successful each year (Creamer et al., 2019). Consequently, improving population-level smoking quit attempt success to reduce the burden of smoking is a public health goal that remains elusive but may be addressed through development of personalized cessation strategies that take specific genetic and social environmental factors influencing smoking behaviors and cessation outcomes into account.

Prior studies consistently report that the genetic and environmental factors that influence smoking cessation are also shared with other smoking behaviors (Richmond-Rakerd et al., 2016). Evidence from twin studies report the role of genetic and environmental influences on various smoking behaviors (Rose, 2009) including smoking initiation (Li et al., 2003), age of initiation (Maes et al., 2017), the quantity of cigarettes smoked (Li et al., 2003; Richmond-Rakerd et al., 2014), nicotine dependence (Maes et al., 2011), and cessation (Xian et al., 2003). Genetic association studies have identified several genetic factors associated with smoking behaviors (Furberg et al., 2010; Liu et al., 2019; Quach et al., 2020; Xu et al., 2021) and cessation (Liu et al., 2019; Erzurumluoglu et al., 2020; Xu et al., 2020) measured as being a current versus former smoker. Specific environmental factors have also been associated with smoking behaviors (e.g., having peers who use tobacco (Harden et al., 2008), household income (McMillen et al., 2015), and exposure to tobacco marketing (Choi et al., 2020; Lee et al., 2015)). Additionally, several environmental factors have been associated with cessation and abstinence (De Viron et al., 2013). Genetic association studies have reported several variants associated with cessation (e.g., former vs. current smoker) that have also been associated with smoking behaviors (Liu et al., 2019).

Although smoking cessation treatments were developed to support all smokers, differences in cessation rates exist across age (Solberg et al., 2007; Jamal et al., 2015; 2018; Babb et al., 2017; Creamer et al., 2019), sex (Li, 2003; Madden et al., 2004; Piper et al., 2010; Smith et al., 2016), education (Pennanen et al., 2014; Lund, 2015; Babb et al., 2017; Jamal et al., 2018; Ruokolainen et al., 2021), marital status (Ramsey et al., 2019; Pennanen et al., 2014; Broms et al., 2004), social support (Westmaas & Langsam, 2005; Pennanen et al., 2014), those with comorbid conditions (Brady, 2020), racial, and ethnic groups (Kulak et al., 2016; Nollen et al., 2021; Trinidad et al., 2011). Therefore, available treatment options may not function effectively for all individuals in a diverse population. These differences offer motivation for additional pharmacogenomic efforts towards creating effective smoking cessation treatments. Individuals in underrepresented socioeconomic groups face additional social challenges in accessing cessation treatment including poor health literacy (Stewart et al., 2013), lack of insurance (Kiefe et al., 1998; Brady, 2020), and other comorbid substance use (Streck et al., 2020) which may also influence research participation. Consequently, there have been calls to increase the diversity of research studies to determine the influence of genetic and social environmental variation on pharmacological response (El-Boraie & Tyndale, 2021) To date, consideration of racial, ethnic, and ancestral diversity in pharmacogenetic research has been most frequently addressed. Reflection and discussion of the current status of pharmacogenetic research from the perspective of race, ethnicity, and ancestry may offer guidance in the future development of effective pharmacogenetic smoking cessation programs in other areas.

Most pharmacogenetic and pharmacogenomic studies of smoking have been conducted in samples of self-identified White race participants (Quaak et al., 2009; Zhang et al., 2019). A common limitation of these results is that they are likely to be not applicable to all racial populations, ethnic groups, nor reflect genetic diversity across ancestry groups (Peterson et al., 2019; Zhang et al., 2019). Failure to account for these differences can lead to the development of pharmacologic treatment strategies for nicotine dependence that do not perform equally well in all smokers making a quit attempt (Goodman & Brett, 2021; Nollen et al., 2021). This in turn may exacerbate health disparities in smoking cessation across racial and ethnic groups (Parker & Satkoske, 2012; Smart et al., 2004). Genomic studies of the pharmacological responses for smoking cessation are beginning to disaggregate the societal contexts of race and ethnicity from the differences in allele distribution across genetic loci by including data across multiple genetic ancestry groups.

While the meaning of genetic ancestry can vary by context (Mathieson & Scally, 2020), here we define it to refer to the categorization of participants by patterns of genetic similarity across members of a population. These patterns take advantage of differing allele frequencies which result from several factors, including common geographical origins and large-scale historical events experienced by prior generations (Peterson et al., 2019). Consequently, estimates of genetic ancestry attempt to capture the genetic similarities shared between individuals that may not include the societal complexities of race and ethnicity (Olson et al., 2005; Mersha & Abebe, 2015). Here, we will refer to the most common genetic ancestry groups as currently reported in the Genome Aggregation Database (gnomAD v2.1): African (AFR), Ashkenazi Jewish, East Asian, European (EUR), Latino/Admixed American, Other, and South Asian (Karczewski et al., 2020). Classification of these categories vary as a function of the statistical methods and global reference groups used to categorize study sample participants (Peterson et al., 2019).

Compared to genetic ancestry, race and ethnicity are variables that largely reflect social context. Self-reported *race* has historically been defined through physical appearance and biogeographical ancestry (e.g., country of origin for a study participant's descendants) which may interact with genetic factors to influence risk for health outcomes (Peterson et al., 2019). Here, self-reported race refers to the categories that society has established to categorize groups of people based on physical characteristics such as hair color and as well as skin pigmentation. Race has become an important factor in health because distribution of risks and opportunities has historically been determined by these categorizations (Jones, 2001). Similarly, self-reported ethnicity reflects а "complex multidimensional construct" that is identified by many factors including shared culture, historical influence, social class, shared beliefs, biological background (e.g., genetic factors, descent, or appearance), language, and shared customs (Mersha & Abebe, 2015; Flanagin et al., 2021) Definitions of race and ethnicity can vary between countries (Williams et al., 2010). One example of such categorizations are those used in the United States federal Office of Management and Budget which uses five categories of race (African American/Black, American Indian or Alaska Native, Asian, Native Hawaiian or Other Pacific Islander, and White) and two ethnicity categories (Hispanic/Latino and Not-Hispanic/Not-Latino).

This scoping review is guided by two major research questions "To what degree are individual racial, ethnic, and genetic ancestry groups represented in the existing published literature across pharmacogenetic studies of smoking cessation treatments?" and "Have any pharmacogenetic association results been consistently identified across treatments and racial, ethnic, or genetic ancestry groups?" These questions are addressed because the degree to which current pharmacogenetic study results of smoking cessation applies to all populations remains unclear. Further, it is crucial to establish the current landscape of access to and clinical implementation of cessation pharmacogenetic smoking research across underrepresented populations in order to reduce the likelihood of further exacerbating health inequities. Therefore, we also review the current state of study ascertainment, study design, and statistical analytic strategies to address the inclusion of race, ethnicity, and ancestry data in pharmacogenetic smoking cessation research. The use of a scoping review approach is ideal to identify gaps in knowledge by examining the degree to which existing pharmacogenetic studies of smoking represent various racial, ethnic, and ancestry groups. We will also discuss current trends in conducting pharmacogenomics research and explore opportunities and challenges towards increasing diversity in pharmacogenomic research for smoking cessation. This includes identifying practical barriers in smoking cessation treatment and conducting related research in diverse populations.

## **Methods**

## Data sources and eligibility criteria

The scoping review was guided by the PRISMA extension for scoping reviews (PRISMA-ScR) (Tricco et al., 2018). A literature search was performed to identify papers published between 1988–2022 in PubMed. We focused on PubMed because it is the primary database that indexes medical literature including pharmacogenetic studies. The search was conducted on 12 October 2022. Inclusion criteria were as follows: 1) published in English, 2) conducted in human subjects, 3) focused on an outcome related to smoking abstinence or smoking cessation, 4) included use of a known pharmacological treatment for nicotine dependence, and 5) used methods testing genetic association. Additionally, the reference lists of four review articles that were found and excluded due to publication type during our PubMed search (Bergen et al., 2015; Ma et al., 2016; Salloum et al., 2018; El-Boraie & Tyndale, 2021) were manually searched to identify any further studies not captured by PubMed search. Although an *a priori* review protocol was developed by the research team, it was not publicly registered in advance.

## Search strategy

The search was focused on articles which satisfied four distinct concepts, each with unique search terms. First, a concept reflecting pharmacogenomic research was created which represented the use of pharmacogenomic study design principles. This concept was utilized to identify studies focused on reporting individual response to drug action while accounting for genotype. This "pharmacogenomic" concept used the terms or "pharmacogenetic" or "drug response" or "side effects" or "adverse effects". A second concept was created to capture pharmacological smoking cessation methods currently used by treatment providers. This concept represented the outcome variable or experimental grouping of individuals in the case of clinical trials. This was captured using the following terms: "bupropion", "varenicline, "nortriptyline", "cytisine", "smoking cessation", "smoking abstinence", "smoking withdrawal symptoms", and "former versus current smoker". The third concept was created to examine underrepresented groups in genetically-informative studies. A search term was created to examine groups underrepresented in research (seeded with "Hispanic", "Asian", "Latino", "Native Alaskan", "Native Hawaiian", "Pacific Islander", "Native American", "Indigenous", "First Nation", "education", "income", "socioeconomic status", "LGBTQIA", "mental health", "physical disability", or "cognitive delay"). The fourth concept focused on genetically-informative study designs ("GWAS", "polygenic score", "candidate gene", or "genome-wide association", "gene", "genetic", "genetic association", and "genotype"). This study focuses on racial, ethnic, and ancestry groups because no published studies were found for other categories of underrepresented populations (e.g., low-income). Each of the concepts were linked in the search with the Boolean operator "AND". Search terms within concepts were linked using "OR" operators.

## Title and abstract relevance screening

Titles and abstracts from articles were reviewed by five authors (JC, EPW, JW, AE, MS). Each title and abstract were reviewed by at least two authors; any disagreements between reviewers were shared and discussed as a group to arrive at consensus.

## Data extraction

All articles determined to be relevant after title and abstract screening were obtained for subsequent review of the full-text article. Full publications were reviewed and assessed by one team member (AE, BJ, MS, SS, SB, JC, KD, EPW, and JW) and the information extracted was confirmed by one of the first authors (JW or EPW).

A form was developed by the authors to confirm relevance and to extract study characteristics including publication title, first author, year, population description (size, race/ethnicity distribution, and sample ascertainment), publication type, epidemiological study design (i.e., randomized controlled trial, cohort), genetic study design (i.e., GWAS, candidate gene), cessation outcome measured (e.g., smoking abstinence, nicotine metabolite ratio), treatments investigated (including information about psychological/behavioral treatments, number of and duration of treatment arms, drug dose amount and comparison group used), genes investigated, type of genetic association (genotype association only, gene-by-treatment, or both), handling of race and treatment arms in statistical analysis (i.e., pooled and adjusted, stratified), and statistically significant results (see Supplementary Text 1). This form was reviewed by the research team and tested by all reviewers before implementation, resulting in minor modifications. All citations were imported into the web-based review software Rayyan (Ouzzani et al., 2016) for title and abstract screening. Duplicate citations were manually removed.

### Analyzing the data

Quantitative results across studies were synthesized to summarize themes and trends across studies without conducting a meta-analysis (Campbell et al., 2020). Studies were reviewed to address five themes: distribution of studies conducted by racial, ethnic, and/or ancestry groups; genetic study designs used; epidemiological study designs used; treatments studied; adverse events; and associations between genetic variants and cessation outcomes across racial, ethnic, or ancestry groups.

## Results

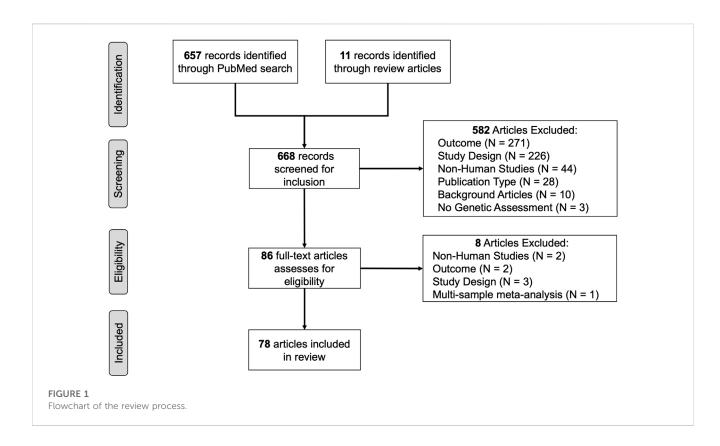
The PubMed search produced 657 articles. An additional 11 articles were added after review of the reference lists of review articles (Bergen et al., 2015; Ma et al., 2016; Salloum et al., 2018; El-Boraie & Tyndale, 2021). Articles were excluded because: 1) smoking cessation was not the reported outcome (N = 271) and was often treated as a covariate, 2) used a study design that that did not align with review criteria (i.e., there was no pharmacogenetic component of the study, N = 226), 3) used non-human study designs (e.g., mouse models, N = 44), 4) did not measure genetic variants (N = 3), or 5) for other reasons (3 published in a foreign language, 3 conference paper abstracts, 4 commentary articles, N = 10). This produced 86 articles for full-text review. Seven studies were removed during full article review because incorrect study designs (e.g., a focus on the use of mouse models, meta-analysis, or outcome not focused on smoking abstinence). Results from a final total of 79 articles are summarized (Figure 1)) (Bergen et al., 2014; Breitling et al., 2010; Chen et al., 2012; Cameli et al., 2018; Chen et al., 2014; Chen et al., 2015; Cinciripini et al., 2004; Dahl et al., 2006; David et al., 2007b; David et al., 2007a; David et al., 2008b; David et al., 2008a; David et al., 2013; El-Boraie et al., 2020; Glatard et al., 2017; Gold et al., 2012; Guo & Heitjan, 2010; Heitjan et al., 2008b; Ho et al., 2009; Hutchison et al., 2007; Johnstone et al., 2004; Johnstone et al., 2007; Lee et al., 2007; Lee et al., 2012; Lerman et al., 2002; Lerman et al., 2003; Lerman et al., 2004; Lerman et al., 2006; Lerman et al., 2010; Leventhal et al., 2012; Munafò et al., 2007; Munafò et al., 2009; Munafò et al., 2013; Quintana & Conti, 2013; Robinson et al., 2007; Rocha Santos et al., 2015; Roche et al., 2019; Rose et al., 2010; Swan et al., 2005; Swan et al., 2007; Swan et al., 2012; Tomaz et al., 2015; Tomaz et al., 2018; Tomaz et al., 2019; Santos et al., 2020; Ton et al., 2007; Tyndale et al., 2015; Uhl et al., 2008; Verde et al., 2014; Ware et al., 2015; Zhu et al., 2012; Zhu et al., 2014a; Zhu et al., 2014b) and 18 (23%) estimated genetic ancestry categories (Hu et al., 2006; Berrettini et al., 2007; Ray et al., 2007; Conti et al., 2008; Uhl et al., 2010; Sarginson et al., 2011; King et al., 2012; Bergen et al., 2013a; Ashare et al., 2013; Bergen et al., 2013b; Bergen et al., 2015; Bress et al., 2015; Chen et al., 2018a; Chenoweth et al., 2018; Chenoweth et al., 2021; Chenoweth et al., 2022; Chen et al., 2020; El-Boraie et al., 2021).

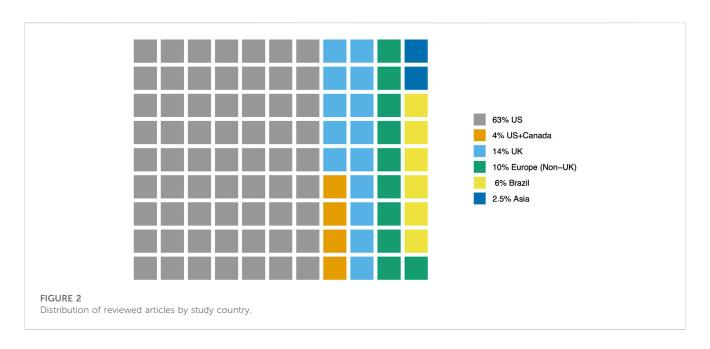
Articles were sorted and summarized across multiple themes and summarized below. A summary of overall results from references sorted by genetic epidemiological study design (Supplementary Table S1), epidemiological study design (Supplementary Table S2) and treatment (Supplementary Table S3) are presented below. Additionally, studies were summarized as: genetic study design used by race, ethnicity, and ancestry groups; epidemiological study design used by race, ethnicity, and ancestry groups; and treatment studied by race, ethnicity, and ancestry groups (Supplementary Table S4).

# Overall characteristics of included studies by study country, racial groups, ethnic groups, and genetic ancestry populations

Of the 79 reviewed articles, the majority of studies (62) were conducted in the United States (US, 63%) and the United Kingdom (United Kingdom, 14%). An additional 8 studies (10%) were conducted in European nations (e.g., Belgium, Germany, Spain) or Canada. Five studies (6%) were conducted in Brazil. Two studies (2.5%) were conducted in Asian nations (China and Korea). Three studies (3.8%) were conducted in two nations- US and Canada (Figure 2).

Across all studies, most (19 studies, 24%) used self-reported race. This generally reflects US categories of race (e.g., African American, American Indian and Native Alaskan, Asian Pacific Islander, Black, Caucasian, Hispanic, Other, or White). Sixteen studies (20%) did not specify details on how race, ethnicity, or ancestry was measured. Fourteen studies (18%) measured self-reported ancestry which was generally categorized as European or non-European. Twelve studies (15%) used a measure of self-reported race or ethnicity and further categorized participants into genetic ancestry groups using Ancestry Informative Markers (AIM) or genome-wide association study (GWAS) data (e.g., African- AFR and European- EUR). Seven studies (9%) used AIM or GWAS data to estimate genetic

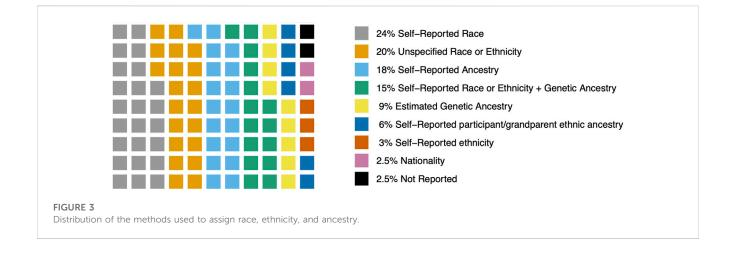




ancestry and classify participants accordingly. Five studies (6%) used self-report of ethnic ancestry of participants or their grandparents (e.g., European, Caucasian, White European, or European Caucasian). Two studies (3%) reported self-report ethnicity (e.g., African American, Asian, Caucasian, Hispanic, Native American, Other, Pacific Islander, or White). Two studies (2.5%) were conducted in European nations (Italy and Germany) and relied

on nationality or residence status as an indicator of race or ethnicity (Breitling et al., 2010; Pintarelli et al., 2017) (Table 2). Two studies (2.5%) did not measure or report race, ethnicity or genetic ancestry. One study took place in Korea (Han et al., 2008). One study took place in the Netherlands (Quaak et al., 2012) (Figure 3).

Twenty-five publications (32%) included participants representing non-White race, non-White ethnicity, or non-



European ancestry populations (Table 1). These studies reported race, ethnicity, or ancestry using: 1) Self-reported race, 2) Selfreported race or self-reported ethnicity alongside estimated genetic ancestry assessed using ancestry informative marker data (AIM) or genome-wide association study (GWAS) data, 3) Unspecified details of the assessment of race or ethnicity, 4) Estimated genetic ancestry with ancestry informative markers (AIM) or GWAS data, and 5) Self-reported ancestry. One study did not measure race, ethnicity, or ancestry. Three studies used self-reported race to conduct studies exclusively in participants who identified as African American or Black (Ho et al., 2009; Zhu et al., 2012; Zhu et al., 2014b). Two studies used GWAS-based principal components to identify African ancestry (AFR) populations and conduct a single-group association study (Chenoweth et al., 2018; Chenoweth et al., 2022). Two studies reflect a homogeneous group of participants without details on race, ethnic, or ancestry measurement-one study with Han Chinese participants and one study conducted in Korea. Eighteen studies included data from more than one racial, ethnic, or ancestry group. Eight of these multigroup studies included race, ethnicity, or ancestry in their analyses as a covariate to account for the variance due to population stratification on any statistically significant genetic associations. The sample sizes of these multigroup studies (N < 2,000) are too small to make strong conclusions about genetic association results in any one population. Consequently, genetic association results from these studies are summarized as "multigroup studies" and no population-based differences by race, ethnicity, or ancestry are inferred. Genetic association results from studies including participants representing non-White race, non-White ethnicity, or non-European ancestry populations are summarized in Table 3.

Of the 79 reviewed articles, 54 studies (68%) exclusively included participants representing White race, European/Caucasian/White ethnicity, or European/EUR ancestry populations (Table 2). In addition to the aforementioned definitions used in studies including participants representing non-White race, non-White ethnicity, or non-European ancestry population, these studies assessed race, ethnicity, or ancestry as: 1) Self-reported ethnic ancestry of participants or their grandparents and 2) Selfreported ethnicity. Two multigroup studies included data with 5% or fewer participants from racial groups classified as Non-White or Other (Johnstone et al., 2004; Glatard et al., 2017). These studies have been defined as White race studies because the variation due to the other racial groups is not expected to influence genetic association results. Genetic association results from these studies are summarized according to how race, ethnicity, or ancestry were reported by study authors in Table 4.

## Racial, ethnic, and genetic ancestry characteristics across genetic epidemiology study designs

**Candidate gene studies**. Most articles (N = 68, 86%) conducted candidate gene association studies (Table 1; Table 2). These studies most often tested the associations between smoking abstinence and variants located in genes whose products are anticipated to have biological relevance in the following areas: 1) nicotine pharmacokinetics due to the metabolism of nicotine (e.g., *CYP2A6*); 2) pharmacokinetics or pharmacodynamics of the treatments used for smoking cessation (e.g., *CYP2B6* or *CYP2C19* and metabolism of bupropion); 3) nicotine pharmacodynamics related to the neurobiological impacts of nicotine binding to nicotinic acetylcholine receptors and downstream release of the neurotransmitters dopamine, serotonin, and norepinephrine (e.g., *CHRNA3, CHRNA, CHRNA5, CHRNA7*); and 4) neurotransmitter impacts in the presence of smoking cessation treatment (e.g., *DRD2, COMT*, Table 3 and Table 4).

**Genome-wide association studies**. Five (6%) studies used GWAS to identify loci across the genome that are associated with smoking cessation outcomes. One GWAS was conducted in a sample of African American race/AFR ancestry participants and identified significant associations with several loci near *CYP2A6* (Chenoweth et al., 2018). GWAS in EUR samples reported significant associations with loci across multiple genes (Uhl et al., 2010; Chenoweth et al., 2021) though these have not yet been replicated in other pharmacogenomic studies of smoking cessation.

Genetic risk scores. Five studies used genetic risk scores aggregating data from genetic variants with expected associations

Author	Year	Epidemiologic Study Design	Treatment(s)	Genetic Study Design	Study Country	Total N	Reported Race, Ethnicity, and/or Ancestry* (N)	Significant Genetic Associations
Berretitini et al.	2007	Double-Blind Randomized Placebo- Controlled Trial	BUP	Candidate	USA	511	Self-report race AA (81) EA (430) AIM- based ancestry estimated in EA participants eur	COMT (rs737865 and rs165599 haplotype in EA and AA)
Zhu et al.	2012	Double-Blind Randomized Placebo- Controlled Trial	BUP	Candidate	USA	534	Self-report race AA (534)	<i>CYP2B6</i> (alleles: *4 K262R, *5 R487C, *6 K262R & Q172H,*9 Q172H, *16, *18, *22)
Han et al.	2008	Open Clinical Trial	BUP	Candidate	Korea	225	Not reported (225)	<i>DRD2</i> (Taql A) COMT (Val158Met) NET-8 (A1287G)
Chenoweth et al.	2022	Randomized Placebo- Controlled Trial	BUP	Candidate	USA	173	GWAS-based principal components analysis afr (173)	N/A
O'Gara et al.	2007	Clinical Trial	BUP and NP	Candidate	UK	578	Unspecified European ancestry (502) African ancestry (72)	DATI (3'UTR VNTR and intron 8 VNTR)
Sarginson et al.	2011	Open Label and Double- Blind Randomized Placebo- Controlled Trial	BUP and NP	Candidate	USA	571	Self-report ethnicity AA (19) Asian (33) Caucasian (442) Hispanic (52) Native American (4) Other (17) Pacific Islander (4) AIM-based principal components analysis*	CHRNA5 (rs16969968 and rs1051730)
Tomaz et al.	2015	Cohort Study	BUP, NP, VAR	Candidate	Brazil	478	Self-report race Non-White (331) White (147)	CYP2B6 (rs2279343)
Tomaz et al.	2018	Cohort Study	BUP, NP, VAR	Candidate	Brazil	1049	Self-report race Asian (31) Amerindians (1)	<i>CHRNA5</i> (rs2036527 and rs16969968)
Chen et al.	2020	Genotype-Stratified Double Blind Randomized Placebo- Controlled Trial	cNRT and VAR	Candidate	USA	826	Self-report race Black/AA Ancestry (270) Other (36) White/European Ancestry (516)	N/A
Ton et al.	2007	Double-Blind Randomized Placebo- Controlled Trial	d,1-fenfluramine	Candidate	USA	593	Self-report race AA (20) American Indian & Native Alaskan (3) Asian Pacific Islander (5) Caucasian American (550) Hispanic/Latin American (2) Other (13)	N/A

### TABLE 1 Summary of studies including non-white or non-European ancestry participants by treatment

(Continued on following page)

Author	Year	Epidemiologic Study Design	Treatment(s)	Genetic Study Design	Study Country	Total N	Reported Race, Ethnicity, and/or Ancestry* (N)	Significant Genetic Associations	
Ho et al.	2009	Double-Blind Randomized Placebo- Controlled Trial	Gum	Candidate	USA	495	Self-report race AA/Black (495)	<i>CYP2A6</i> (alleles: *1B, *4, *9,*17, *20, *27, *28, *35)	
Sun et al.	2012	Double-Blind Randomized Placebo- Controlled Trial	Lozenge	Candidate	China	230	Unspecified Han Chinese (230)	COMT (Val108Met)	
Roche et al.	2019	Double-Blind Randomized Placebo- Controlled Trial	Naltrexone with NP	Candidate	USA	280	Self-report race AA (99) Caucasian (163) Other (18)	N/A	
Zhu et al.	2014b	Double-Blind	Study 1: BUP	Candidate	USA	Study 1: 42	Self-report race	Study 1: <i>CYP2C19</i> (*1/*1;*1/	
		Randomized Placebo- Controlled Trial	Study 2: BUP			Study 2: 540	Study 1: Asian (7), AA (14), Caucasian (21) Study 2: AA (540)	*2; *1/*17, *2/*17)	
Zhu et al.	2014a	Double-Blind	Study 1: Gum	Candidate	USA	Study 1: 609	Self-report race	Study 1: CHRNA5-A3-B4	
		Randomized Placebo- Controlled Trial	Study 2: BUP	-		Study 2: 534	Study 1: AA (609) Study 2: AA (534)	(rs2036527, rs16969968, and rs588765) Combined: <i>CHRNA5-A3-B4</i> (rs2036527 and rs588765)	
Tomaz et al.	2019	Cohort Study	VAR	Candidate	Brazil	167	Self-report race Non-White (27) White (140)	CYP2B6 (rs8109525)	
Santos et al.	2015	Cohort Study	VAR, NP, BUP	Candidate	Brazil	483	Self-report race Non-White (181) White (302)	CHRNA4 (rs1044396)	
Santos et al.	2020	Cohort Study	VAR	Candidate Gene Expression	Brazil	27	Self-report race Non-White (6) White (21)	CHRNA7 gene expression and CHRNG gene expression	
El-Boraie et al.	2021	Randomized Placebo- Controlled Trial	VAR, NP Replicated in NP, VAR, and BUP	Candidate Genetic Risk Score	USA	GRS: 1887 Replication: 412	GWAS-based ancestry GRS: AFR (954), EUR (933), admixed AFR & EUR (68) Replication: AFR (216), EUR (196)	CYP2A6 (rs12459249, rs111645190, rs185430475, *1x2 Duplication, *4 Deletion,*9 rs28399433, *12 Hybrid, *17 rs28399454, *20 rs568811809,*25/*26/ *27 rs28399440, *35 rs143731390)	
Bress et al.	2015	Double-Blind Randomized Placebo- Controlled Trial	Naltrexone with NP	Genetic Ancestry Score	USA	231	Self-report race Non-Hispanic AA (95) Caucasian American (136) AIM-based ancestry West African Ancestry	Low West African Ancestry	
Chenoweth et al.	2018	Randomized Placebo- Controlled Trial	NP, gum, VAR, BUP	GWAS	USA & Canada	954	Self-report race AA (954) GWAS-based ancestry AFR	96 significant associations. Most important- SNPs near <i>CYP2A6</i> (rs12459249, rs111645190)	
Rose et al.	2010	Double-Blind Randomized Placebo- Controlled Trial	NP	Quit Success Genetic Risk Score	USA	467	Self-report race AA (87) European American (358) Other (22) GWAS-based ancestry AFR, EUR	N/A	

### TABLE 1 (Continued) Summary of studies including non-white or non-European ancestry participants by treatment

(Continued on following page)

Author	Year	Epidemiologic Study Design	Treatment(s)	Genetic Study Design	Study Country	Total N	Reported Race, Ethnicity, and/or Ancestry* (N)	Significant Genetic Associations
Munafo et al.	2013	Randomized Clinical Trial	NP + NRT	Candidate	UK	598	Self-report ancestry European ancestry (547) Non-European ancestry (51)	N/A
Robinson et al.	2006	Double-Blind Randomized Placebo- Controlled Trial	Venlafaxine	Candidate	USA	265	Unspecified ethnicity European (243) Other (22)	N/A
Cinciripini et al.	2004	Double-Blind Randomized Placebo- Controlled Trial	Venlafaxine + NRT	Candidate	USA	134	Unspecified ethnicity European (123) Black (6) Hispanic (4) Other (1)	DRD2 (Taql A)

#### TABLE 1 (Continued) Summary of studies including non-white or non-European ancestry participants by treatment

AIM = Ancestry Informative Markers, GWAS = Genome-wide Association Study, BUP = Bupropion, VAR = Varenicline, NRT = Nicotine Replacement Therapy, cNRT = conbinded NRT, NP = Nicotine Patch, AA = African American, EA = European American, Nations = USA and UK, ASW = AA from Southwest of US, CEU = UTAH resident of northwestern European ancestry, MEX = Mexian Americans living in Los Angeles, CHD = Chinese living in Metropolitan Denver, TSI = Tuscans, Italy

with quit success (Rose et al., 2010), nicotine metabolism efficiency (via nicotine metabolism ratio) (Chen et al., 2018a; El-Boraie et al., 2020; El-Boraie et al., 2021) and genetic ancestry scores (Bress et al., 2015). Three were conducted in conducted in multiple race, ethnicity, or ancestry group samples (Table 1) and two were conducted exclusively in White race, White ethnicity, or European ancestry samples (Table 2).

Gene expression and epigenetic studies. One study that assessed gene expression was identified. This study was conducted in participants representing multiple racial groups in Brazil and who received varenicline (Santos et al., 2020). Gene expression was studied across 17 genes with neurobiological impacts of nicotine binding to nicotinic acetylcholine receptors leading to downstream release of the neurotransmitters (e.g., *DRD1-DRD4*, *HTR3A*, *HTR3B*, *COMT*, and *SLC6A3*). Significant differences in expression were detected for *CHRNA7* and *CHRNG*. No epigenetic studies of pharmacological treatment for smoking cessation in humans were identified for this review.

## Racial, ethnic, and ancestry characteristics across epidemiological study designs

The clinical utility of smoking cessation treatments was assessed across five study designs. Double-blind randomized placebo-controlled trials was the most commonly used study design (29 studies, 37%). This is considered a gold standard approach for evaluating treatment efficacy because it limits various sources of bias, including 1) researcher and adherence bias by blinding assigned treatment groups and 2) treatment selection bias through randomized of participants into treatment groups. Additionally, each treatment group is compared against a placebo group, and improves the estimation differences due to treatment. Three double-blind randomized placebo-controlled trials were conducted in exclusively in African American race or AFR ancestry samples. Ten studies were conducted in multiple race, ethnicity, or ancestry group samples (Table 1). One double-blind randomized placebo-controlled trial was conducted in China among Han Chinese participants. Almost half of these studies (14 out of 29 studies, 48%) included non-White race, non-White/Caucasian ethnicity, non-European ancestry participants. Almost one-third of studies (15 out of 54 studies, 28%) conducted exclusively in White race, White ethnicity, or European ancestry samples used this study design (Table 2).

Twenty-six studies conducted randomized placebo-controlled trials either alone or in combination with open label designs. Randomized placebo-controlled trials share many of same control measures as double-blind randomized placebo-controlled trials. However, only the participants are blind to treatment group assignment. Of these studies, two used data from multiple group samples. Three studies were conducted using this study design in AFR ancestry participants. Twenty-two studies were conducted in samples exclusively of participants representing White race, European/Caucasian/White ethnicity, or European/EUR ancestry populations.

Twelve studies engaged in open label randomized trials, where participants were randomized to treatment groups and were aware of their treatment group assignment. While this accounts for possible treatment selection bias, it does not always control for placebo effects or for the effect of a subject knowing which treatment group they were assigned. Eleven studies included data exclusively of participants representing White race,

ron	
n-₩o	
ormle	
y et	
al.	

TADLE 2 C	Contraction for the design			An example a first data and the second
TABLE 2 Summary	or studies including	g white or Europea	n ancestry partic	ipants by treatment

Author	Year	Epidemiologic Study	Treatments	Genetic	Study	Reported Race	Significant Genetic Associations
David et al.	2007a	Double-Blind Randomized Placebo-Controlled Trial	BUP	Candidate	USA	Self-report ethnic ancestry European (291)	<i>DRD2</i> (Taql A) and <i>CYP2B6</i> (exon 9 1459 C>T)
Conti et al.	al. 2008 Double-Blind Randomized Placebo-Contro Trial		BUP	Candidate	USA	Self-report ethnicity Caucasian AIM- based ancestry eur (412)	End of Treatment: <i>ADCYAP1</i> (rs12961210), <i>CHRNA2</i> (rs2565059), <i>CHRNB2</i> (rs2072661 and rs2072660), <i>HTR1B</i> (rs1936158), <i>TDO2</i> (rs10517626)
							6 Month Follow-up: CDK5 (rs2069454), CHRNB2 (rs2072661, rs2072660, rs1127314, rs2131902, and rs3766927), FOSB (rs2238687), TDO2 (rs10517626 and rs13152449)
Leventhal et al.	2012	Double-Blind Randomized Placebo-Controlled Trial	BUP	Candidate	USA	Self-report ethnic ancestry White European (331)	N/A
David et al.	2013	Double-Blind Randomized Placebo-Controlled Trial	BUP	Candidate	USA	Self-report racial/ ethnic heritage White, non-Hispanic (792)	DRD4 (VNTR)
Bergen et al.	2013	Double-Blind Randomized Placebo-Controlled Trial	BUP	Candidate	USA	Self-report race White AIM-based ancestry eur (416)	DRD4 (VNTR)
Swan et al.	2007	Open Label Randomized Trial	BUP	Candidate	USA	Self-report ethnicity White (323)	DRD2 (TaqlA) and SLC6A3 (VNTR)
Swan et al.	2005	Randomized Effectiveness Trial	BUP	Candidate	USA	Self-report ethnicity White (416)	DRD2 (Taql A)
Lerman et al.	2002	Randomized Placebo-Controlled Trial	BUP	Candidate	USA	Self-report ethnic ancestry of grandparents European Caucasian (426)	<i>CYP2B6</i> (exon 9 1459 C>T)
Lerman et al.	2003	Randomized Placebo-Controlled Trial	BUP	Candidate	USA	Self-report ethnic ancestry of grandparents European Caucasian (418)	DRD2 (Taql A) and SLC6A3 (VNTR)
Hu et al.	2006	Double-Blind Randomized Placebo-Controlled Trial	BUP	Candidate	USA	Unspecified White (553)	N/A
Lee et al.	2007	Randomized Placebo-Controlled Trial	BUP	Candidate	USA	Self-report ethnic ancestry of grandparents Caucasian (342)	CYP2B6 (allele: *1/*6)
Heitjan et al.	2008	Randomized Placebo-Controlled Trial	BUP	Candidate	USA	Self-report ancestry European ancestry (436)	N/A
Guo et al.	2010	Randomized Placebo-Controlled Trial	BUP	Candidate	USA	Self-report race (782)	CHRNA5 (rs871058)
Ashare et al.	2013	Randomized Placebo-Controlled Trial	BUP and cNRT	Candidate	USA	Self-report ancestry & AIM-based ancestry EUR (917)	APOE (ε4)

(Continued on following page)

Author	Year	Epidemiologic Study	Treatments	Genetic	Study	Reported Race	Significant Genetic Associations
Chen et al. UW-TTRUC	2014	Randomized Placebo-Controlled Trial	BUP and cNRT	Candidate	USA	Unspecified European American (709)	<i>CYP2A6</i> (rs16969968 and rs680244 haplotype)
Breitling et al.	2010	Cohort Study	BUP and NP	Candidate	Germany	Self-report nationality (577)	DRD2/ANKK1 (rs1800497)
King et al.	2012	Double-Blind Randomized Placebo-Controlled Trial	BUP and VAR	Candidate	USA	AIM-based ancestry EUR (1175)	ABSTINENCE AT WEEKS 9-12: Varenicline: CHRNA4 (rs3787138, rs2236196, and rs6062899), CHRNA (rs518425) CHRNA7 (rs6494212) CHRNB2 (rs4292956 and rs3811450 IREB2 (rs2938674), and LOC123683 (rs7164594) Bupropion: CHRND (rs3762528 and rs6725786), CYP2B (rs8109525, rs1808682, rs1042389, and rs2113103) Overall: CHRNA4 (rs6010918), CYP2B6 (rs8109525, rs1808682, rs2014141, and rs211310, ABSTINENCE AT WEEKS 9- 52 Bupropion: CYP2B6 (rs1808682, rs1042389, rs2113103, and rs810045; Overall: CHRNA10 (rs7123164), CYP2A6 (rs7255616), CYP2B6 (rs1808682 and rs892216), and HTR3B (rs11606194)
Gold et al.	2012	Open Label and Randomized Placebo-Controlled Trial	BUP, NP, NS	Candidate	USA	AIM-based ancestry EUR (1217)	GALR1 (rs2717162)
Bergen et al.	2013	Double-Blind Randomized Placebo-Controlled Trial, 8-Study Mega Analysis	BUP, NP, VAR	Candidate	USA & Canada	Self-report race White AIM-based ancestry eur (2633)	CHRNA5 (rs588765) and CHRNA3 (rs1051730)
Quintana et al. PNAT	2013	Randomized Placebo-Controlled Trial	BUP, NP, NS	Candidate	USA	Self-report race White AIM-based ancestry EUR (789)	Significant SNPs using Bayesian Models with Group Bridge, Elastic Net, and Lasso tests of association: <i>CYP2A6</i> , <i>CHRNA7</i> (rs6494211 rs4779969, and rs16956223), <i>CHRNA5</i> (rs3743077), <i>CHRNB2</i> (rs2072660 and rs3811450
Quaak et al.	2011	Randomized Placebo-Controlled Trial	BUP, nortriptyline	Candidate	Netherlands	Not assessed (214)	5-HTTLPR (STin2 and rs25531)
Chen et al. UW-TTRUC & Pfizer	2015	Randomized Placebo-Controlled Trial	cNRT and VAR	Candidate	USA	Unspecified European ancestry (1118)	CHRNA5 (rs16969968)
Johnstone et al.*	2004	Double-Blind Randomized Placebo-Controlled Trial	NP	Candidate	UK	Self-report race Non-White (9) White (746)	DRD2 (Taql A) and DBH (1368)
Johnstone et al.	2007	Double-Blind Randomized Placebo-Controlled Trial	NP	Candidate	UK	Unspecified European ancestry (724)	COMT (Val 108/158Met)

#### TABLE 2 (Continued) Summary of studies including white or European ancestry participants by treatment

10.3389/fgene.2023.1103966

0
õ
В
-
>
0
1
Ц
ē
Ś
Ø
Ä
al.

10.3389/fgene.2023.1103966

#### TABLE 2 (Continued) Summary of studies including white or European ancestry participants by treatment

Author	Year	Epidemiologic Study	Treatments	Genetic	Study	Reported Race	Significant Genetic Associations
Munafo et al.	2007	Double-Blind Randomized Placebo-Controlled Trial	NP	Candidate	UK	Self-report ancestry European ancestry (710)	OPRM1 (A118G)
David et al.	2007Ь	Double-Blind Randomized Placebo-Controlled Trial	NP	Candidate	UK	Unspecified European ancestry (722)	N/A
David et al.	2008Ь	Double-Blind Randomized Placebo-Controlled Trial	NP	Candidate	UK	Unspecified European ancestry (720)	DRD4 (VNTR)
Lerman et al.	2010	Double-Blind Randomized Placebo-Controlled Trial	NP	Candidate	USA	Unspecified Caucasian (471)	<i>CYP2A6</i> (alleles: *2, *9, *12, and *4
Munafo et al.	2009	Randomized Clinical Trial	NP	Candidate	UK	Self-report ancestry European (804)	N/A
David et al.	2008a	Randomized Placebo-Controlled Trial	NP	Candidate	UK	Self-report ancestry European ancestry (792)	N/A
Ruyck et al.	2010	Randomized Placebo-Controlled Trial	NP	Candidate	Belgium	Unspecified European ancestry (233)	N/A
Lerman et al.	2004	Open Label Randomized Placebo-Controlled Trial	NP and NS	Candidate	USA	Self-report ancestry European ancestry (320)	OPRM1 (Asn40Asp)
Verde et al.	2014	Open Label Randomized Trial	NP, BUP	Candidate	Spain	Unspecified European race (70)	NP group: 5-HTTLPR and CYP2A6 (*2, *9, *12,*1x2)
							BUP group: <i>CYP2A6</i> (*2, *9, *12, *1x2)
Ware et al.	2015	Randomized Placebo-Controlled Trial	NP, Gum	Candidate	UK	Self-report ancestry European ancestry (448)	N/A
Ray et al.	2007	Open Label Randomized Trial	NP, NS	Candidate	USA	Self-report ancestry European	OPRMI1 (Asn40Asp)
						ancestry (374)	HINT1 (rs3852209)
Hutchison et al.	2007	Open Label Randomized Trial	NP, NS	Candidate	USA	Self-report ancestry/race European ancestry (316)	CHRNA4 (rs2236196)
Tyndale et al.	2015	Randomized Placebo-Controlled Trial	NP, VAR	Candidate	USA & Canada	Unspecified Caucasian (654)	N/A
Bergen et al.	2014	Randomized Placebo-Controlled Trial	NP, VAR, BUP	Candidate	USA	Self-report ancestry European ancestry (1839)	End of Treatment: <i>SLC22A2</i> (rs316006) 6 Month Follow-up: <i>SLC22A2</i> (rs316006 and rs316019)
Dahl et al.	2006	Open Label Randomized Trial	NS, NP	Candidate	USA	Self-report race European (363)	DRD2 (-141C Ins/Del)

(Continued on following page)

Author	Year	Epidemiologic Study	Treatments	Genetic	Study	Reported Race	Significant Genetic Associations
Lerman et al.	2006	Double-Blind Randomized Placebo-Controlled Trial	Study 1: BUP	Candidate	USA	Study 1: Self-report race European (414)	Study 1: End of Treatment: DRD2 (-141C Ins/Del) 6 Months After Treatment: DRD2 (C957T)
			Study 2: NP, NS			Study 2: Self-report race European (368)	Study 2: End of Treatment: DRD2 (-141C Ins/Del) and DRD2 (C957T)
Lee et al.	2012	Study 1: RCT	Study 1: BUP	Candidate	USA	Study 1: Self-report race & AIM-based ancestry EUR (411)	Males-Only (across treatments): End of Treatment: CHRNA3-CHRNA5 (rs578776) and EPB41 (rs6702335, rs12021667, rs1207267, rs12039988, rs203278, rs150089, rs2985322, rs4654390, rs10915216) 6 Month Follow-up: CALY (rs11101694), EPB41 (rs6702335, rs12021667, rs1207267, rs12039988, rs168237840), and FOSB (rs2238687)
		Study 2: Open Label Randomized Trial	Study 2: NP, NS			Study 2: Self-report race & AIM-based ancestry EUR (378)	Females-Only (across treatments): End of Treatment: <i>ANKK1</i> (rs7123797, rs4938012, rs4938012, and rs17115439), and <i>CHRNA4</i> (rs4809549) 6 Month Follow-up: <i>CHRNB2</i> (rs3766927, rs1127314, rs2131902), <i>CLIC6</i> (rs2834600), and <i>MAPK1</i> (rs17759598)
Chen et al.	2012	Study 1: Cross-sectional	Study 1: No Treatment	Candidate	USA	Study 1: Self-report ancestry European ancestry (5,216)	Study 2: CHRNA5-CHRNA3- CHRNB4 (rs16969968 and
		Study 2: Randomized Placebo-Controlled Trial	Study 2: BUP, Nicotine Lozenge, NP, cNRT			Study 2: Self-report ancestry European ancestry (1,073)	- rs680244 haplotypes)
Cameli et al.	2018	Case-Control	VAR	Candidate	Italy	Unspecified European (142)	CHRFAM7A (exon 6 2bp repeat copy number)
Swan et al.	2012	Randomized Clinical Effectiveness Trial	VAR	Candidate	USA	Self-report race European (397)	N/A
Pintarelli et al.	2017	Retrospective Cohort Study	VAR, BUP, NP	Candidate	Italy	Unspecified Italian residence European (337)	CHRNA5 (rs503464)
Chen et al.	2018	Randomized Placebo-Controlled Trial	BUP, Lozenge, NP	Candidate Genetic Risk Score	USA	GWAS-based principal component analysis EUR (1067)	N/A

TABLE 2 (Continued) Summary of studies including white or European ancestry participants by treatment

(Continued on following page)

10.3389/fgene.2023.1103966

#### TABLE 2 (Continued) Summary of studies including white or European ancestry participants by treatment

Author	Year	Epidemiologic Study	Treatments	Genetic	Study	Reported Race	Significant Genetic Associations	
El-Boraie et al.	2020	Randomized Placebo-Controlled Trial	Study 1: NP, VAR	Candidate	USA	Study 1: AIM-based ancestry EUR (933)	CYP2A6 (rs56113850, rs2316204,	
			Study 2: Gum, NP, BUP	Genetic Risk Score		Study 2: AIM-based ancestry EUR (193)	rs113288603, *2 rs1801272, *9 rs28399433, *4 deletion, *12 hybrid)	
Uhl et al.	2010	Randomized Placebo-Controlled Trial	NP	GWAS	USA	Unspecified European (369)	DIP2C (rs12245224), MCF2L2 (rs9882117), OR2AP1 (rs2371189), PSD3 (rs6992325), UP\$13 (rs4854948), WDR72 (rs1995318), Intergenic (rs17090633, rs1348637, rs10023214, rs4677135, rs372412, rs10252483, rs763980, rs10475190)	
Uhl et al.	2010	Randomized Placebo-Controlled Trial	NP	GWAS	UK	Unspecified European (925)	N/A	
Chenoweth et al.	2021	Randomized Placebo-Controlled Trial	VAR, NP	GWAS	Canada	AIM-based ancestry European ancestry (1246)	Genome-wide Significant Variants: SLCO3A1 (rs1568209)	
Glatard et al.	2017	Cohort Study	NP and VAR	Candidate	Switzerland	Self-report race European(147) Other (6)	CYP2A6 (rs1801272 and rs28399433)	
Uhl et al.	2008	Double-Blind Randomized Placebo-Controlled Trial	BUP, NP, NS	Poooled GWAS	USA	Self-report race European(550)	CLSTN2, TEK, CDH13, PTPRT, PRKG1, ATP9A, THSD4, PARD3	
Bergen et al.	2015	Study 1: Meta-analysis Randomized Placebo- Controlled Trial	VAR, Various Pharmacotherapy	Study 1: Candidate	USA	Study 1: Self-report ancestry EUR (449)	Study 1: CYP2A6 (rs4803381, rs1137115, rs4079369, rs8192729), CYP2D6 (rs1080985, rs28371725, rs16947, rs1080983, rs1065852, rs28360521, rs1800716, rs3892097, rs1135840, rs1058164)	
		Study 2: Mega-regression Randomized Placebo- Controlled Trial	_	Study 2: Candidate	_	Study 2: Self-report ancestry EUR (2497)	Study 2: CYP2A6 (rs4803381 and rs1137115)	
Turner et al.	2014	Study 1: Open Label Randomized Trial	NP	Study 1: Candidate	USA	Study 1: Self-report ancestry EUR (449)	N/A	
		Study 2: Open Label Randomized Trial		Study 2: Candidate		Study 2: Self-report ancestry EUR (174)		

AIM = Ancestry Informative Markers, GWAS = Genome-wide Association Study, BUP = Bupropion, VAR = Varenicline, NRT = Nicotine Replacement Therapy, cNRT = conbinded NRT, NP = Nicotine Patch, AA = African American, EA = European American, Nations = USA and UK, ASW = AA from Southwest of US, CEU = Utah resident of northwestern European ancestry, MEX = Mexican Americans living in Los Angeles, CHD = Chinese living in Metropolitan Denver, TSI = Tuscans, Italy, UW-TTURC = University of Wisconsin Tobacco Use Research Center. \*Studies that included Non-European ancestry participants but at less that <5% of total sample size were considered European Only for the purposes of grouping studies.

European/Caucasian/White ethnicity, or European/EUR ancestry populations (Table 2).

Two studies were categorized as "other types of clinical trials". One study conducted in Korea used the same treatment in all participants (Han et al., 2008). Another study conducted in self-reported European and African ancestry participants allowed all subjects to select either between receipt of nicotine patch or bupropion (O'Gara et al., 2007).

Ten articles reported results from population-based study designs (i.e., cohort or case-control studies). Of these, 5 studies included data from multiple racial, ethnic, or ancestry groups. Five studies included data exclusively from participants representing White race, European/Caucasian/White ethnicity, or European/ EUR ancestry populations.

## Racial, ethnic, and ancestry characteristics across treatments and adverse treatment responses

Almost half of the 79 reviewed studies (49%) investigated the use of two or more treatments simultaneously (e.g., use of a combination of nicotine replacement therapies and bupropion). A similar proportion of these studies were conducted exclusively including White race, White/Caucasian ethnicity, or European ancestry participants (50%) *versus* studies including data from multiple racial, ethnic, or ancestry groups (48%).

Nicotine Replacement Therapies. Nicotine replacement therapies (NRT) administer nicotine without the use of a combustible cigarette. NRT help reduce withdrawal symptoms (e.g., cravings) related to nicotine dependence during cigarette abstinence. The most common forms of NRT are the nicotine patch, spray, gum, lozenge, and inhaler. Electronic cigarettes are not an FDA-approved NRT at this time. Further, no genetic association studies have tested use of this product for cessation, and as such, no studies of this product are included in this review. Most pharmacogenetic NRT studies (N = 47) evaluated nicotine patches. Nine studies included data from multiple racial, ethnic, or ancestry groups. There were 37 studies conducted in samples exclusively consisting of White race, White/Caucasian ethnicity, or European ancestry participants. One study exclusively consisted of Black/African American race participants.

The remaining pharmacogenetic NRT studies tested associations between smoking cessation outcomes with nasal spray, nicotine gum, and nicotine lozenges. Ten studies tested nasal spray and all were conducted in White/European samples. Five studies tested nicotine gum. Two of the nicotine gum studies were conducted in Black/African American race participants. Two other studies were conducted in only White race or European ancestry participants. There were six studies of nicotine lozenges. Most of these included lozenges as part of a treatment regimen that included a combination of multiple NRT. One study was conducted in a multigroup sample (White/European ancestry and Black/ African American ancestry) and one utilized data from Han Chinese participants in China.

**Non-Nicotine Treatments.** This summary focuses on bupropion and varenicline, the two major classes of non-nicotine treatments for which most pharmacogenetic studies (N = 62) were

conducted. These treatments are also most commonly prescribed to support smoking cessation. Eleven studies of other non-nicotine treatments (e.g., naltrexone, venlafaxine, d,1-fenfluramine, nortriptyline) were also conducted.

Bupropion acts by: 1) inhibiting reuptake of dopamine and norepinephrine into the synaptic vesicles, 2) behaving as an allosteric modulator of serotonin receptors (Wilkes, 2008; Zhu et al., 2012), and 3) functioning as a weak nicotine acetylcholine receptor (nAChR) antagonist to reduce the stimulant effects of nicotine on the nicotinic acetylcholine receptors (Wilkes, 2008). Over half of the publications (42 studies, 53%) that were reviewed investigated bupropion.

Eight studies were conducted in multigroup samples. One study combined data from Black and Asian race participants. Of the single group studies, four were conducted in African American race or AFR ancestry samples and 29 were conducted in participants representing White race, European/Caucasian/White ethnicity, or European/EUR ancestry populations. One study was conducted in Korea.

Varenicline acts as a high affinity partial agonist at  $\alpha 6\beta 2$ containing nAChRs, which is also important for nicotine dependence (Brunzell, 2012). During lapses of smoking abstinence, it competes with nicotine for nAChR binding sites to reduce nicotine-elicited dopamine release (Faessel et al., 2010). There were 20 papers that investigated varenicline.

Seven studies were conducted in multigroup samples. Of single group studies, one was conducted in an African American race/AFR ancestry sample and 12 studies were conducted in White race, European/Caucasian/White ethnicity, or European/ EUR ancestry populations.

Adverse Treatment Response. Seventeen studies evaluated adverse side effects to pharmacotherapy in addition to treatment success/abstinence (Chen et al., 2020; Chenoweth et al., 2021; Conti et al., 2008; David et al., 2007a; De Ruyck et al., 2010; King et al., 2012; Lee et al., 2007; Lerman et al., 2002; Lerman et al., 2006; Robinson et al., 2007; Rose et al., 2010; Sarginson et al., 2011; Sun et al., 2012; Swan et al., 2005; Swan et al., 2007; Swan et al., 2012; Zhu et al., 2012) The most commonly studied effects included nausea, cravings, insomnia, mood alterations, and appetite alterations (David et al., 2007a; Rose et al., 2010; King et al., 2012; Sun et al., 2012; Swan et al., 2012; Zhu et al., 2012; Chenoweth et al., 2021). Other studies measured adverse side effects as a composite severity score across multiple adverse events (Sarginson et al., 2011; Chen et al., 2020), the presence of adverse symptoms alongside measures of withdrawal severity (Lerman et al., 2006; Robinson et al., 2007; Conti et al., 2008; De Ruyck et al., 2010), or as a lack of treatment adherence due to the presence of side effects (Swan et al., 2005; Swan et al., 2007). Three studies measured adverse events in multi-group race, ethnicity, or genetic ancestry populations (Rose et al., 2010; Sarginson et al., 2011; Chen et al., 2020). One study was conducted in an African American race sample (Zhu et al., 2012). One study was conducted in China among Han Chinese participants (Sun et al., 2012). Of the papers that evaluated treatment side effects, 13 tested for genetic associations with side effects. Of these, 7 studies detected significant associations (six studies including White race participants exclusively and one multi-race study).

## Discussion

This is the first scoping review that summarizes results on the pharmacogenetics of smoking cessation treatments across racial, ethnic, and genetic ancestry populations. This review identified three major conclusions. First, the majority of articles analyzed data from participants representing White race, European/Caucasian/White ethnicity, or European/EUR ancestry populations and have generally been conducted in the US and United Kingdom. Similarly, most studies exclusively consisted of participants representing White race, European/ Caucasian/White ethnicity, or European/EUR ancestry populations. Second, four genes were suggested for further investigation with treatment-related smoking abstinence when reviewing studies for common results across studies by race, ethnicity, and ancestry. These have generally been derived from candidate gene studies, with some additional support from recent GWAS results. Third, statistical analyses accounted for race, ethnicity and genetic ancestry using multiple strategies and results summarized below require additional replication. We discuss these results from the perspective of advancing a need to conduct future pharmacogenomic studies of smoking cessation that have increased participant diversity.

The aforementioned results and related conclusions should be evaluated in light of the following limitations. First, we only searched PubMed and as such results may not represent all published pharmacogenomic studies of smoking. However, most if not all, genetically informative research is indexed in PubMed and the likelihood that some articles from other databases were missed is expected to be low. Second, we reported results from any study that included data from non-White participants though their sample sizes may be too small (N < 10) to make strong conclusions. Nevertheless, we considered that a full account of all samples regardless of size be reported in order to produce a comprehensive summary of the current state of pharmacogenetic research incorporating non-White samples. Consequently, we consider common results across studies in aggregate. Third, data from a few studies have been used multiple times for the publication of different genetic associations. Consequently, this review does not account for resampling/re-analysis of datasets across published studies. Nevertheless, it offers a comprehensive perspective by which to consider future directions.

## Genetic variants involved in smoking cessation pharmacotherapy

Of the reviewed articles that included data from participants representing non-White race, non-White ethnicity, or non-European ancestry populations, several significant genetic associations were detected between treatment responses with variants in multiple genes. However, the evidence was strongest for involvement of a gene whose product is involved in nicotine pharmacokinetics (*CYP2A6*), one involved in nicotine and bupropion pharmacokinetics (*CYP2B6*), and two influencing nicotine pharmacodynamics (*CHRNA5 and COMT*). Similar results have also been reported in studies exclusively including White race, European/Caucasian/White ethnicity, or European/ EUR ancestry populations.

*CYP2A6*. The metabolic inactivation and clearance of nicotine primarily occurs via the cytochrome P450 pathway through the CYP2A6 enzyme (Figure 4). CYP2A6 metabolizes ~80% of plasma nicotine into cotinine (COT) through inactivation in the liver. It also further metabolizes COT into 3'hydroxycotinine (3HC). The nicotine metabolite ratio (NMR) is used to measure the rate of nicotine clearance as a ratio of levels of 3'hydroxycotinine *versus* cotinine (3HC/COT) and is considered an established biomarker of nicotine clearance (El-Boraie et al., 2020; El-Boraie et al., 2021).

## Identification of several genetic associations with variants in *CYP2A6* is therefore expected given the biological importance of CYP2A6 in nicotine metabolism

Associations with variants in CYP2A6 were detected in a multigroup study and two AFR ancestry studies using doubleblind randomized placebo-controlled trials as well as one randomized placebo-controlled trial (Ho et al., 2009; Bress et al., 2015; Chenoweth et al., 2018). Additionally, study of nicotine gum in participants indicating African American race detected an association between CYP2A6 variants and slow and intermediate levels of CYP2A6 metabolism via 3HC/COT measures (Ho et al., 2009). A GWAS reported a significant association between 3HC/ COT and multiple variants in CYP2A6 in a sample of AFR ancestry participants in a study of varenicline and bupropion (Chenoweth et al., 2018). The CYP2A6 genetic risk score produced from the GWAS results explained a moderate amount of the variance for 3HC/COT (30%-35%) in an AFR ancestry sample. Further, it was significantly associated with nicotine metabolism efficiency (normal vs slow metabolizers via NMR) and demonstrated significant differences in abstinence among normal metabolizers engaged in varenicline use (El-Boraie et al., 2021). Consequently, there is preliminary evidence in samples including non-White race, non-White ethnicity, or non-European ancestry populations focused on CYP2A6 variants which explains a considerable amount of the variance of nicotine metabolic function and may be useful for future pharmacogenomic applications.

*CYP2B6*. Compared to CYP2A6, the CYP2B6 enzyme represents a minor but clinically significant metabolizer of nicotine (Bloom et al., 2019). Importantly, it is also involved in the hydroxylation of bupropion to hydroxybupropion (Faucette et al., 2000; Hesse et al., 2000; Zanger et al., 2007; Coles & Kharasch, 2008). Approximately 50% of the metabolites resulting from bupropion metabolism is produced in the form of hydroxybupropion. Therefore, CYP2B6 is expected to be important in the pharmacologic activity of bupropion.

A study of AFR participants receiving bupropion were genotyped for *CYP2B6\*6* and *CYP2B6\*18*. These genotypes were then used to categorize participants as normal-, intermediate-, and slow-metabolizers. The study reported an association between selfreported smoking abstinence at week 7 CYP2B6 metabolizer activity to be mediated by a higher hydroxybuprpion concentration. Consequently, any association between *CYP2B6* genotype and bupropion-aided abstinence occurred through the metabolism of

the drug (Chenoweth et al., 2018). Results from a trial of bupropion in an African American sample reported a significant association between higher concentrations of hydroxybupropion and successful abstinence at weeks 3, 7, and 26. Further, the variation of hydroxybupropion concentrations were due to CYP2B6 variants (Zhu et al., 2012). One study of CYP2B6\*4 (rs2279343) reported higher rates of abstinence in a trial of bupropion plus either varenicline or nicotine patch from multiple race groups in Brazil (Tomaz et al., 2015). Another study of varenicline in multiple race groups in Brazil reported a significant association of the rs8109525 variant in CYP2B6 (Tomaz et al., 2019). Additionally, nausea due to bupropion treatment was associated with a variant (1459C>T) in CYP2B6 in a sample of Caucasians of European ancestry (Lerman et al., 2002). Therefore, CYP2B6 variants are expected to influence treatment-related smoking abstinence through the metabolic function of CYP2B6 which affects the speed at which bupropion is metabolized. This may also influence the presence of adverse side effects for those receiving bupropion treatment. Given that genetic association results with varenicline were also reported, it is possible that CYP2B6 variants may also influence the metabolism of this treatment as well.

CHRNA5. CHRNA5 is responsible for production of the  $\alpha 5$  nicotinic acetylcholine receptor subunit. The  $\alpha 5$  subunit coassembles with the  $\alpha 3$  and  $\beta 4$  subunits and this  $\alpha 5$ - $\alpha 3$ - $\beta 4$  class of receptors modifies downstream neurotransmitter release when it binds with nicotine (Scholze & Huck, 2020). Associations between treatment-related abstinence and CHRNA5, particularly with the rs16969968 variant, were reported in participants representing multiple racial groups across two US and one Brazilian study (Sarginson et al., 2011; Tomaz et al., 2018; Chen et al., 2020). This variant is also one of the most frequently identified in candidate gene association studies and GWAS of smoking phenotypes as well as smoking cessation (Lassi et al., 2016; Erzurumluoglu et al., 2020). Additionally, treatment-induced nausea due to varenicline was associated with variants in CHRNA5 in a sample of EUR ancestry participants (King et al., 2012).

COMT. COMT produces catechol-O-methyltransferase, an enzyme which metabolizes dopamine, epinephrine, and norepinephrine in the neuron. This variant has been associated with altering COMT enzymatic activity and in turn affecting dopamine signaling in the prefrontal cortex (Chen et al., 2004; Shield et al., 2004). Two studies of the COMT Val158Met variant (rs4680) in studies conducted in Korea and China reported associations with smoking abstinence (Han et al., 2008; Sun et al., 2012). Another US study reported significant associations with two COMT variants, rs737865 and rs165599 (Berrettini et al., 2007). A significant association with variants within this gene was also reported in one single race study of European ancestry participants (Johnstone et al., 2007). Taken together, these studies suggest the role of variants whose products regulate downstream neurotransmitter release and metabolism after exposure to nicotine whose genetic effects may be detected in non-EUR ancestry populations.

Most articles reported results from candidate gene studies. Results in this review therefore draw heavily from a body of clinical trials conducting pharmacogenetics research with a focus on a specific set of genes, rather than the pharmacogenomics (across all genes in the genome) studies. An initial focus on candidate gene studies is reasonable given the well-characterized process of nicotine metabolism as well as the substantial costs to conduct clinical utility studies. Some of the candidate gene results have also been reported in GWAS studies. The combination of candidate gene studies and GWAS results are being further expanded towards the development of candidate gene scores across several loci. This approach has been implemented with some success for the assessment of breast cancer risk in multiple ancestry groups (Gao et al., 2022; Ho et al., 2022; Mavaddat et al., 2019). Given positive preliminary evidence for the use of a candidate gene score for CYP2A6, this approach has promise for use in treatment of nicotine dependence. Additionally, a total of 13 studies evaluated genetic associations with adverse side effects and only two included data from non-EUR ancestry participants, encouraging additional study in this area since the presence of side effects is an important factor influencing treatment adherence.

# Future research directions for pharmacogenetic studies of smoking cessation

Accounting for Race/Ethnicity and Genetic Ancestry. Results from this scoping review renews the call for more diverse samples in pharmacogenetic and pharmacogenomic trials of smoking cessation across racial, ethnic, and groups (Chen et al., 2018b; Saccone et al., 2018; Salloum et al., 2018). Approximately one-quarter (26%) of reviewed articles included data from participants across racial, ethnic, and ancestral groups beyond those defined as White race, White/Caucasian ethnicity, and European/EUR ancestry. This trend is consistent with clinical trial (Lolic et al., 2021) and genetic association research (Sirugo et al., 2019).

Identification of Race, Ethnicity, Genetic Ancestry, and Country of Study. Of the 25 studies that included participants representing non-White race, non-White ethnicity, or non-European ancestry populations, 17 used measures of self-reported race or ethnicity and 7 estimated genetic ancestry. There was a wider range of definitions used to measure self-report race, ethnicity, and ancestry in studies that included White race, European/Caucasian/ White ethnicity, or European/EUR ancestry populations. There was a high degree of inconsistency in measurement details for selfreported race, ethnicity, and ancestry. This likely reflects a larger issue of ambiguity among researchers related to the conceptualization, discussion, and use of the terms race and ethnicity as well as ancestry (Dauda et al., 2023).

As more pharmacogenetic studies of smoking cessation are conducted, some concerns with respect to the identification of race, ethnicity, or ancestry should be considered. There is a growing need to include genetic ancestry alongside race and ethnicity because 1) genetic ancestry is needed for sample inclusion into large scale consortia with the power to detect significant genetic associations particularly with GWAS data (Chen et al., 2018b) and 2) seemingly homogeneous groups may have population substructure that can be captured by genetic ancestry (Elhaik et al., 2013; Benn Torres et al., 2019) which may result in biased estimates of genetic association due to population stratification (Marchini et al., 2004). Nevertheless, the use and inclusion of genetic ancestry for conducting genetic association studies for diverse samples should be conducted alongside the collection of race and ethnicity data as well as other variables that capture the underlying societal factors influencing smoking cessation. Further, the influence of these variables will vary by country of study. This review identified two cross-country studies (US and Canada) and more are expected in the future as has been the trend in studies of smoking behaviors (Liu et al., 2019). In anticipation of this area of growth, methods that consider inclusion of these sources of variance may be required to reduce heterogeneity across studies.

*Epidemiological Study Design.* Over half (56%) of the 25 studies that included participants representing non-White race, non-White ethnicity, or non-European ancestry populations (N = 14) conducted double-blind randomized placebo-controlled trials, which are considered to be a gold standard of epidemiological studies. In comparison, 28% of studies conducted exclusively in White race, White ethnicity, or European ancestry samples used this approach. As future studies advance, continued attention and care to such study designs are warranted to ensure results could be readily translated into clinical settings.

Statistical Analysis. There were three general classes of analytic strategies used across the 18 multigroup studies: 1) combining samples and conducting analyses across groups without reporting adjustment for race or ethnicity (Robinson et al., 2007; Zhu et al., 2014a; Santos et al., 2020); 2) combining samples across groups and conducting analyses while adjusting for the variance due to race, ethnicity, or genetic ancestry principal components (Cinciripini et al., 2004; O'Gara et al., 2007; Rose et al., 2010; Sarginson et al., 2011; Rocha Santos et al., 2015; Tomaz et al., 2015; Tomaz et al., 2018; Tomaz et al., 2019; Roche et al., 2019) and 3) conducting stratified analyses by racial, ethnic, or genetic ancestry groups (Berrettini et al., 2007; Bress et al., 2015; Chen et al., 2020; El-Boraie et al., 2021; Ton et al., 2007). Thoughtful consideration of the incorporation of genetic ancestry is particularly important to account for population admixture in populations resulting from ancestors consisting of two or more populations such as Latino/ Amerindian participants. Strategies for analyzing samples with multiple ancestry groups for use with GWAS data have been detailed elsewhere (Peterson et al., 2019). Briefly, this approach currently includes either conducting analyses separately by ancestry group and later meta-analyzing all groups together or including and adjusting for the variance due genetic ancestry estimates through principal components in tests of association.

Candidate gene association studies rely on *a priori* knowledge regarding biological function, which may yet be incomplete. Further, candidate gene study results can be difficult to replicate, particularly for studies of gene-environment interaction (Duncan & Keller, 2011). This limitation could extend to studies of gene-drug interaction. Consequently, candidate gene association studies have become less popular, and GWAS data and related methods have been encouraged for pharmacogenetic trials of smoking cessation (Chen et al., 2018b). The remainder of this discussion will consider practical issues in the process of developing and conducting GWAS for advancing pharmacogenomic smoking cessation studies. Reviews have already addressed the methodological considerations related to this type of research (e.g., data types, study design, analytic methods) (Chen et al., 2018b; Peterson et al., 2019) and will not be detailed here. However, such analyses cannot be conducted unless the data from diverse populations are collected and available. Practical issues in the collection of such data are needed. In response, we address fundamental considerations within the intersection of clinical applications and utility of the pharmacogenetics research of smoking cessation. We also consider the practical concerns underlying research participation in pharmacogenomic studies within marginalized populations by race and ethnicity that are a high priority target for inclusion in GWAS.

Unique Challenges in Pharmacogenomic Studies of Smoking Cessation. Below, we consider the challenges and potential strategies to developing pharmacogenomic studies of smoking cessation with diverse samples since there a need to increase diverse study participation across racial, ethnic and genetic ancestry groups. There are several underlying sources of these concerns, reflecting participant ascertainment strategies, community attitudes towards research, institutional policies in research and medicine, and participant engagement strategies. We consider each and identify strategies to minimize their influence in order to improve participation of marginalized communities.

Participant Ascertainment. The articles reviewed reported ascertainment strategies that recruited participants from clinical settings, utilizing digital resources to connect people interested research participation with projects (e.g., research registry platforms), or using community-facing advertising (e.g., advertisements via radio, television, and newspapers, informative presentations at health fairs and libraries, local businesses and religious organizations, and website communication). To date, the steps involved in this stage are rarely detailed. Few of the reviewed publications included information regarding consultation from members of the target populations of a study. This is a missed opportunity because these individuals understand the motivations for research participation. Such one-sided strategies may result in increased time and money spent for data collection and retention. One approach to address this issue is to include a community advisory board (CAB, also known as a community research board or participant advisory board) as part of a research team. A CAB consists of stakeholders outside of academia who do not have formal training in research but have a general interest in the conduct of research and received training in research ethics and review of research. CAB review study details and offer feedback on proposed approaches with a goal of increasing study accessibility to the lay public (Mitchell et al., 2020). Use of these strategies along with others can help to tailor ascertainment strategies, increase participation, and improve retention (Wong et al., 2021; Pancras et al., 2022). A few of the reviewed trials reported use of a CAB in study development (Ahluwalia et al., 2006; Cox et al., 2012; Lerman et al., 2015). In addition to the perspectives of the lead clinicians at a study site, the inclusion of insight from the clinical staff who might be likely to be part of the recruitment process in the trial as part of the study team is also expected to positively impact recruitment (Mentz et al., 2016). Clinical stakeholders also have a unique understanding of the benefits and challenges related to research involvement.

Institutional Policies That Limit Perceived Benefits and Influence Participation. Most articles in this review jointly evaluated multiple pharmacotherapies. Of all treatments, nicotine patches were studied most often (N = 46). Fewer studies assessed TABLE 3 Distribution of studies including Non-White or Non-European participants testing and reporting significant candidate gene association with treatmentrelated abstinence by reported Ancestry, Race, or Ethnicity assessment method

Gene	Estimate Ancestry		Self-Repo Race <sup>2</sup> Af Americar	ort rican	Estimate	d 1 Multiple	Self-Repo Race <sup>2</sup> Mi Groups	ort ultiple	Unspecified Method <sup>3</sup> Multiple Groups	
	Tested	Significant	Tested	Significant	Tested	Significant	Tested	Significant	Tested	Significant
5-HTTLPR	-	-	-	-	-	-	-	-	-	-
ANKK1	-	-	-	-	-	-	-	-	-	-
APOEe4	-	-	-	-	-	-	-	-	-	-
CHRFAM7A	-	-	-	-	-	-	-	-	-	-
CHRNA10	-	-	-	-	-	-	-	-	-	-
CHRNA2	-	-	-	-	-	-	-	-	-	-
CHRNA3	-	-	1	1	-	-	-	-	-	-
CHRNA4*^	-	-	-	-	-	-	1	1	-	-
CHRNA5*♠^	-	-	1	1	1	1	1	1	-	-
CHRNA6	-	-	-	-	-	-	-	-	-	-
CHRNA7	-	-	-	-	-	-	-	-	-	-
CHRNB1	-	-	-	-	-	-	-	-	-	-
CHRNB2	-	-	-	-	-	-	-	-	-	-
CHRNB3	-	-	-	-	-	-	-	-	-	-
CHRNB4	-	-	1	1	-	-	-	-	-	-
CHRND	-	-	-	-	-	-	-	-	-	-
COMT*^	-	-	-	-	1	1	-	-	1	1
<i>CYP2A6</i> + <b>◆</b> ^	1	1	1	1	1	1	-	-	-	-
CYP2B6*^	-	-	1	1	-	-	2	2	-	-
DAT1	-	-	-	-	-	-	-	-	1	1
DBH	-	-	-	-	-	-	-	-	-	-
DRD2	-	-	-	-	-	-	-	-	-	-
DRD4	-	-	-	-	-	-	-	-	-	-
GALR1	-	-	-	-	-	-	-	-	-	-
HINT1	-	-	-	-	-	-	-	-	-	-
HTR3B	-	-	-	-	-	-	-	-	-	-
IREB2	-	-	-	-	-	-	-	-	-	-
OPRD	-	-	-	-	-	-	-	1	-	-
OPRK	-	-	-	-	-	-	-	1	-	-
OPRM1	-	-	-	-	-	-	-	-	-	-
SLC22A2^	-	-	-	-	-	-	-	-	-	-
SLC6A3^	-	-	-	-	-	-	-	-	-	-
ТН	-	-	-	-	-	-	1	-	-	-

Reported Ancestry/Race/Ethnicity:

 $^{\rm 1}\mbox{Genetic}$  Ancestry estimated with AIM or GWAS data

<sup>2</sup>Race via self-report (e.g., African American, Amerindian, American Indian, Native Alskan, Asian, Asian/Pacific Islander, Black, Caucasian, Hispanic/Latin American, Intermediate, White) <sup>3</sup>Race or ethnicity assessment not detailed (Black, Hispanic, European, Other) Bolded gene names indicate a gene identified across multiple studies

\*Gene also reported in at least one significant gene-treatment interaction study including non-White participants

+Gene also reported in non-eur GWAS

 $\blacklozenge\ensuremath{\mathsf{Gene}}$  with product influencing nicotine metabolism and pharmacokinetics

^Gene with product influencing medication dosage, effectiveness, and pharmacodynamic interactions

TABLE 4 Distribution of studies including only White or European participants testing and reporting significant candidate gene association with treatment-related abstinence by reported Ancestry, Race, or Ethnicity assessment method

Gene	Estimated Ancestry <sup>1</sup> EUR		Self-Report Race <sup>2</sup>		Self-Report Ethnic Ancestry⁴		Self-Report Ancestry⁵		Self-Report Ethnicity <sup>6</sup>		Unspecified Method <sup>3</sup> White/European	
	Tested	Significant	Tested	Significant	Tested	Significant	Tested	Significant	Tested	Significant	Tested	Significant
5-HTTLPR	1	1	-	-	-	-	-	-	-	-	2	1
ANKK1	1	-	-	-	-	-	-	-	-	-	-	-
APOEe4	1	-	-	-	-	-	-	-	-	-	-	-
CHRFAM7A	-	-	-	-	-	-	-	-	-	-	1	1
CHRNA10	-	-	-	-	-	-	1		-	-	-	-
CHRNA2	1	-	-	-	-	-	1		-	-	1	-
CHRNA3	2	1	-	-	-	-	3	1	-	-	1	-
CHRNA4*^	1	1	-	-	-	-	2	1	-	-	-	-
CHRNA5*◆^	4	4	1	1	-	-	2	2	-	-	2	1
CHRNA6	-	-	1	-	-	-	1		-	-	-	-
CHRNA7	2	1	1	1	-	-	1		-	-	-	-
CHRNB1	-	-	1	-	-	-	-	-	-	-	-	-
CHRNB2	4	1	-	-	-	-	1		-	-	-	-
CHRNB3	-	-	1	-	-	-	1		-	-	-	-
CHRNB4	1	-	-	-	-	-	1	1	-	-	1	-
CHRND	1	-	-	-	-	-			-	-	-	-
COMT*^	-	-	-	-	1	1	-	-	-	-	3	1
<i>CYP2A6</i> + ◆ ^	3	3	1	1	-	-	1	1	-	-	3	3
CYP2B6*^	1	1	-	-	3	3	-	-	-	-	-	-
DAT1	-	-	-	-	-	-	-	-	-	-	-	-
DBH	-	-	1	1	-	-	-	-	-	-	-	-
DRD2	-	-	3	3	2	2	-	-	2	2	2	
DRD4	-	-	2	2	1	-	2	1	-	-	1	1
GALR1	1	1	-	-	-	_	_	-	-	-	-	-

10.3389/fgene.2023.1103966

Prom-Wormley et al.

(Continued on following page)

TABLE 4 (Continued) Distribution of studies including only White or European participants testing and reporting significant candidate gene association with treatment-related abstinence by reported Ancestry, Race, or Ethnicity assessment method

Gene	Estimated Ancestry <sup>1</sup> EUR		Self-Report Race <sup>2</sup>		Self-Report Ethnic Ancestry⁴		Self-Report Ancestry⁵		Self-Report Ethnicity <sup>6</sup>		Unspecified Method <sup>3</sup> White/European	
	Tested	Significant	Tested	Significant	Tested	Significant	Tested	Significant	Tested	Significant	Tested	Significant
HINT1	1	-	-	-	-	-	1	1	-	-	-	-
HTR3B	1	-	-	-	-	-	-	-	-	-	-	-
IREB2	1	1	-	-	-	-	-	-	-	-	-	-
OPRM1	-	-	-	-	-	-	2	2	-	-	-	-
SLC22A2^	-	-	-	-	-	-	1	1	-	-	-	-
SLC6A3^	-	-	-	-	1	1	-	-	1	1	-	-
ТН	-	-	-	-	-	-	-	-	-	-	-	-

Ancestry/Race/Ethnicity:

<sup>1</sup>Genetic Ancestry estimated with AIM or GWAS data

<sup>2</sup>Race via participant self-report (White)

<sup>3</sup>Race or ethnicity assessment not detailed (European or Caucasian)

<sup>4</sup>Ethnic ancestry of participant or participant's grandparents via self-report (European or European Caucasian)

<sup>5</sup>Ancestry via self-report (European)

<sup>6</sup>Ethnicity via self- report (White). Bolded gene names indicate a gene identified across multiple studies

\*Gene also reported in at least one significant gene-treatment interaction study including non-White participants

+Gene also reported in non-eur GWAS

 $\blacklozenge$  Gene with product influencing nicotine metabolism and pharmacokinetics

^Gene with product influencing medication dosage, effectiveness, and pharmacodynamic interactions.

Gene names from two studies of White participants (Conti et al. 2008 and Lee et al. 2012) that tested associations in loci across 50 genes are not included (see Supplement X)

bupropion (N = 42) and varenicline (N = 20) although these treatments have greater efficacy (Nollen et al., 2021). This difference in treatment representation, particularly for varenicline, may be due to other factors that could also influence research participation. Institutional policies in the access to treatment is likely to influence public and clinician attitudes and may influence study participation. For example, costcontainment policies in the US that strongly encourage use of generic drugs might have inadvertently prevented Medicaid-covered smokers from obtaining pharmacotherapy, such as varenicline. Varenicline is the most effective smoking cessation medication (Krist et al., 2021). However, there were sustained supply chain limitations in the production of varenicline over several years (US Food and Drug Administration, 2022b). Consequently, between 2010-2015, generic nicotine (including nicotine patches) was most frequently prescribed for smoking cessation to Medicaid beneficiaries, limiting the access and benefit of all pharmacotherapies to promote abstinence.

Similar to the current landscape of treatment, the current benefit realized by the average patient as a result of genetic or pharmacogenetic testing is low and limits the ability of the public to appreciate this tool to improve health. In 2010, the American Affordable Care Act (ACA) established Medicaid as the foundation of the insurance continuum. Medicaid is now the largest or second largest insurer in each state (Bachrach et al., 2015). Medicaid, like all insurers, has a responsibility to ensure that its coverage decisions apply equitably to all of its members. However, a lack of currently relevant cost-effectiveness research in the pharmacogenomics of smoking cessation significantly limits its ability to be sufficiently evaluated within a value-based purchasing context. Although pharmacogenomic testing coverage has been actively considered by Medicaid (Bachrach et al., 2015), few studies have evaluated the costeffectiveness of pharmacogenetic testing to tailor smoking cessation treatment. To date, one study reported that use of a tailored approach to choosing between nicotine patch and bupropion could be cost-effective under specific conditions (Heitjan et al., 2008a). Such evaluation has not been conducted for varenicline. Consequently, the information typically required to expand access for pharmacogenomic testing to address smoking cessation is not currently available. Therefore, public enthusiasm towards research participation in the pharmacogenomics of smoking cessation is likely to be limited.

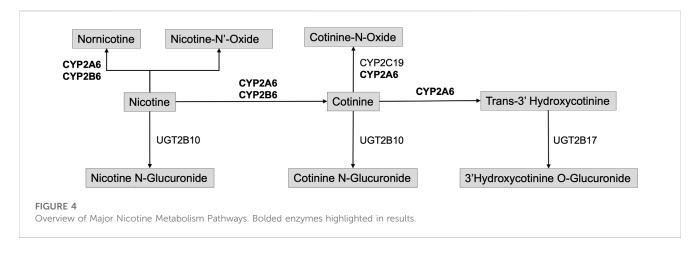
## Imagining a more diverse future of pharmacogenomics research for smoking cessation requires continued appreciation for the current landscape

The future that is currently envisioned for the pharmacogenomics of smoking cessation includes utilization of polygenic scores which captures a substantial proportion of the genetic variance that predicts smoking abstinence or biomarker (e.g., 3HC/COT, DNA methylation) levels related to nicotine/treatment metabolism or treatment side effects (Saccone et al., 2018; Ramsey et al., 2021). This future will likely include the creation of polygenic scores that account for diverse allele distributions across populations and captures the magnitude of pharmacogenomic for smoking cessation across the key pharmacologic treatment options (varenicline, bupropion, and NRT). In an effort to facilitate a vision of including pharmacogenomic testing in smoking cessation treatment, researchers in collaboration with other

stakeholders will need to thoughtfully consider four current realities. First, it likely that the populations for which researchers are seeking participation in pharmacogenomic clinical trial do not experience a benefit from the treatments offered at the time of study invitation. Consequently, potential participants may experience limited trust towards the clinicians that prescribe such treatments which could extend to smoking cessation researchers. For example, a recent randomized clinical trial of US smokers receiving varenicline, bupropion, and nicotine patch reported greater efficacy in all treatments compared to placebo for White participants. However, varenicline was the only pharmacotherapy with greater efficacy in Black participants (Nollen et al., 2021). Therefore, asking individuals to trust researchers affiliated with a health system would involve some risk-taking from potential participants who are already experiencing vulnerability and limited benefit from the medical system meant to support them.

A reconsideration of the strategies that maximize participant benefit in pharmacogenomic studies of smoking cessation beyond monetary compensation is needed. In the articles that included participants representing non-White race, non-White ethnicity, or non-European ancestry populations, 12 included behavioral counseling or health education to all participants. Six studies did not offer additional support to all participants. In instances where a pharmacotherapy was evaluated, availability of behavioral counseling related to smoking cessation or mental wellness broadly may be considered a welcome benefit of participation. An additional benefit studies may consider includes reducing financial, time, and social barriers through connection to supports beyond smoking cessation (e.g., transportation, wellness, housing). This has also been reported to be an important factor in participation and retention because it offers support in areas of individual need (Wong et al., 2021). Additionally, improving participant comprehension of trial objectives and procedures is needed and will likely require multiple conversations and reminders throughout the duration of the study. This could include return of non-controversial results such as genetic ancestry classifications and related education as exemplified by Genes for Good (Brieger et al., 2019). These actions are likely to establish rapport between a research team and a community of individuals who may be interested in participating as well as in a population of participants. Consequently, when studies emphasize building legitimacy or trust between research teams and participants, they should be able to expect improved recruitment and retention (Wong et al., 2021).

Second, researchers who plan to engage in community-facing recruitment will need to do so while carefully investing in partnerships with communities and the organizations that serve them. In the case of smoking cessation, this may include collaboration with local health departments, non-profit agencies supporting community wellness, independent community pharmacies, local businesses, and the faith-based community who often offer health education and screening related to smoking cessation. The benefits of such partnership may not naturally present immediately, and may require academic teams to support other partner needs while requesting support for research projects. This will include addressing key principles and including community stakeholders as research partners as early as possible in the research process, to include issues such as equal partnership, capacity building, data sharing, community engagement, results



dissemination, and community-wide benefits (Parker and Kwiatkowski, 2016; Claw et al., 2018). Community-academic collaborations such as H3Africa offer an example (Dauda & Joffe, 2018). Further, projects that use community-based participatory research principles offer additional strategies (Mitchell et al., 2020).

Third, research teams should consider supporting clinician efficacy to process and act on current evidence from pharmacogenetics test results and their clinical implications. Such effort will support the investment and broader career development of this important group of research stakeholders (Roberts et al., 2019). One concern in advancing pharmacogenomics research is that health providers face challenges in their own genetic literacy when relaying test information to patients (Shuldiner et al., 2013; Hippman & Nislow, 2019; Haidar et al., 2022). This unfamiliarity creates limitations in patient health literacy to engage in informed decision making for medications. In the application of dispensing smoking cessation drugs, clinicians must determine if genetic testing is appropriate, assess the cost-effectiveness considering patient socioeconomic status, and make recommendations based on results (Hippman & Nislow, 2019; Haidar et al., 2022). The overall uncertainty creates barriers to implementing pharmacogenomics in clinical practices. Adding pharmacogenomics results can therefore be perceived as a burden rather than a benefit.

Strategies by which research teams can immediately support clinicians as well as their clinical staff and establish partnership with this group of stakeholders are needed. These include production—perhaps in consultation with these stakeholders—of educational tools (e.g., infographics) that summarize important research results, clinical interpretations related to specific tests, or strategies by which to communicate genetic testing and results in clinician-identified priority areas. Such results-based knowledge could be sent on a regular basis to address some of the aforementioned challenges. This would help to establish trust and rapport with clinicians prior to study development and throughout the lifespan of a project.

Fourth, progress in reducing health disparities requires an acknowledgment of the inherent biases entrenched in systems of biomedical research as well as medical care and decisively change our research patterns to address both areas. This transition is challenging for pharmacogenomics research given its bias towards rapid knowledge generation in response to researcherrelated concerns (e.g., grant submission deadlines) which do not readily align with the calendars and priorities of stakeholders who typically support diverse populations. This has historically resulted in the use of quick data collection strategies that favor participation from White race and highly educated populations. It also limits the researcher's ability to productively partner with stakeholders.

We demonstrated a continued reliance on the use of race and ethnicity as a proxy for genetic ancestry in research, which could unintentionally be translated inaccurately into future clinical application of pharmacological treatment of smoking cessation. Further complicating the systems-level causes of bias in pharmacogenomics research is that disease prevalence and health disparities are predominantly reported by racial and ethnic groups (Goodman & Brett, 2021). This bias is perpetuated by the FDA which frequently utilizes race-based recommendations for genetic testing (US Food and Drug Administration, 2016; Chang et al., 2020; US Food and Drug Administration, 2022a). However, race and ethnicity remain poorly defined variables which are applied across genetic, biologic, environmental and social aspects of health. Moving forward, we suggest embracing and clearly discussing race and ethnicity as complicated social constructs that are critical to understanding smoking cessation. It is well established that the largest drivers of individual health are social factors. It is critical to avoid a reductionist approach to pharmacogenomics that separates genetics and systems level causes of disparities (Parker & Satkoske, 2012). This includes the incorporation of pharmacogenomic and social environmental characteristics of the patients, the latter of which contains race and ethnicity. In the absence of more precise measures of social and cultural factors, these measures remain useful for study inclusion with genetic ancestry (Borrell et al., 2021).

It is also necessary to disentangle discussion of race and ethnicity from genetic and biologic interpretation within study designs and broader applications of research results. This requires more transparency and clear discussion regarding the definitions and uses of race, ethnicity, and genetic ancestry. Such clarification allows for greater detailing of the processes and factors underlying smoking and cessation. This shift will require significant time and investment given the pervasive use of race and ethnicity as a discreet term across societal data (i.e., birth registries, tax data, electronic health records, *etc.*). Additionally, it will be necessary to appropriately incorporate race and ethnicity as social environment variables into geneticallyinformed models alongside genetic ancestry and other pharmacogenetic variants of interest.

Pharmacogenomic testing for smoking cessation has the potential to address some of the current challenges for effectively maintaining smoking abstinence in all populations (Ramsey et al., 2021). Consequently, the future for the pharmacogenomics of smoking cessation is promising. Realizing that future requires unique investments from the research and clinical communities as well as the agencies that fund these efforts to mend the trust and systematic bias that has influenced genomics research and healthcare (Magavern et al., 2022). Such effort has the potential to generate important discoveries in ways that also prioritize partnership between the academic community and the populations it serves which in turn advances the need to expand the diversity of pharmacogenomic research in smoking cessation.

## Author contributions

EP-W and JW were responsible for study design, results interpretation, data extraction, and manuscript preparation. LL was responsible for study design and manuscript preparation. AE was responsible for study design, data extraction, and manuscript preparation MS was responsible for study design and data extraction. SB, SS, BJ and KD were responsible for study design, data extraction and manuscript preparation. JC was responsible for study design, data extraction, and manuscript preparation. All authors listed have made a substantial, direct, and intellectual contribution to the work and approved it for publication.

## Funding

Research reported in this publication was supported by the National Institute On Drug Abuse of the National Institutes of

## References

Ahluwalia, J. S., Okuyemi, K., Nollen, N., Choi, W. S., Kaur, H., Pulvers, K., et al. (2006). The effects of nicotine gum and counseling among african American light smokers: A 2 x 2 factorial design. *Addict. (Abingdon, Engl.* 101 (6), 883–891. doi:10. 1111/J.1360-0443.2006.01461.X

Ashare, R. L., Karlawish, J. H., Wileyto, E. P., Pinto, A., and Lerman, C. (2013). APOE \$\varepsilon4\$, an Alzheimer's disease susceptibility allele, and smoking cessation. *Pharmacogenomics J.* 13 (6), 538-543. doi:10.1038/TPJ.2012.49

Babb, S., Malarcher, A., Schauer, G., Asman, K., and Jamal, A. (2017). Quitting smoking among adults - United States, 2000-2015. *MMWR. Morb. Mortal. Wkly. Rep.* 65 (52), 1457–1464. doi:10.15585/mmwr.mm6552a1

Bachrach, D., Newman, N., and Nevitt, K. (2015). In or out: An examination of medicaid's coverage determination policies. Oakland: California HealthCare Foundation.

Benn Torres, J., Martucci, V., Aldrich, M. C., Vilar, M. G., MacKinney, T., Tariq, M., et al. (2019). Analysis of biogeographic ancestry reveals complex genetic histories for indigenous communities of St. Vincent and Trinidad. *Am. J. Phys. Anthropol.* 169 (3), 482–497. doi:10.1002/AJPA.23859

Bergen, A. W., Javitz, H. S., Krasnow, R., Michel, M., Nishita, D., Conti, D. V., et al. (2014). Organic cation transporter variation and response to smoking cessation therapies. *Nicotine Tob. Res. Official J. Soc. Res. Nicotine Tob.* 16 (12), 1638–1646. doi:10.1093/ntr/ntu161

Bergen, A. W., Javitz, H. S., Krasnow, R., Nishita, D., Michel, M., Conti, D. V., et al. (2013a). Nicotinic acetylcholine receptor variation and response to smoking cessation therapies. *Pharmacogenetics Genomics* 23 (2), 94–103. doi:10.1097/FPC. 0B013E32835CDABD Health under Award Number R01DA054313. The content is solely the responsibility of the authors and does not necessarily represent the official views of the National Institutes of Health. The funder contributed to open access publication fees.

## Acknowledgments

The authors wish to thank Alina Nguyen who assisted in the article review and Dr. Michael Vanyukov for his feedback on a previous version of the manuscript.

## Conflict of interest

The authors declare that the research was conducted in the absence of any commercial or financial relationships that could be construed as a potential conflict of interest.

## Publisher's note

All claims expressed in this article are solely those of the authors and do not necessarily represent those of their affiliated organizations, or those of the publisher, the editors and the reviewers. Any product that may be evaluated in this article, or claim that may be made by its manufacturer, is not guaranteed or endorsed by the publisher.

## Supplementary material

The Supplementary Material for this article can be found online at: https://www.frontiersin.org/articles/10.3389/fgene.2023.1103966/ full#supplementary-material

Bergen, A. W., Javitz, H. S., Su, L., He, Y., Conti, D. V., Benowitz, N. L., et al. (2013b). The DRD4 exon III VNTR, bupropion, and associations with prospective abstinence. *Nicotine Tob. Res.* 15 (7), 1190–1200. doi:10.1093/ NTR/NTS245

Bergen, A. W., Michel, M., Nishita, D., Krasnow, R., Javitz, H. S., Conneely, K. N., et al. (2015). Drug metabolizing enzyme and transporter gene variation, nicotine metabolism, prospective abstinence, and cigarette consumption. *PLoS ONE* 10 (7), e0126113. doi:10. 1371/JOURNAL.PONE.0126113

Berrettini, W. H., Wileyto, E. P., Epstein, L., Restine, S., Hawk, L., Shields, P., et al. (2007). Catechol-O-Methyltransferase (COMT) gene variants predict response to bupropion therapy for tobacco dependence. *Biol. Psychiatry* 61 (1), 111–118. doi:10. 1016/j.biopsych.2006.04.030

Bloom, A. J., Wang, P. F., and Kharasch, E. D. (2019). Nicotine oxidation by genetic variants of CYP2B6 and in human brain microsomes. *Pharmacol. Res. Perspect.* 7 (2), e00468. doi:10.1002/PRP2.468

Borrell, L. N., Elhawary, J. R., Fuentes-Afflick, E., Witonsky, J., Bhakta, N., Wu, A. H. B., et al. (2021). Race and genetic ancestry in medicine — a time for reckoning with racism. *N. Engl. J. Med.* 384 (5), 474–480. doi:10.1056/NEJMms2029562

Brady, K. T. (2020). Social determinants of health and smoking cessation: A challenge. *Am. J. Psychiatry* 177 (11), 1029–1030. doi:10.1176/APPI.AJP.2020.20091374

Breitling, L. P., Twardella, D., Hoffmann, M. M., Witt, S. H., Treutlein, J., and Brenner, H. (2010). Prospective association of dopamine-related polymorphisms with smoking cessation in general care. *Pharmacogenomics* 11 (4), 527–536. doi:10.2217/PGS.10.1

Bress, A., Kittles, R., Wing, C., Hooker, S. E., and King, A. (2015). Genetic ancestry as an effect modifier of naltrexone in smoking cessation among African Americans: An analysis of a randomized controlled trial. *Pharmacogenetics Genomics* 25 (6), 305–312. doi:10.1097/FPC.000000000000138

Brieger, K., Zajac, G. J. M., Pandit, A., Foerster, J. R., Li, K. W., Annis, A. C., et al. (2019). Genes for Good: Engaging the public in genetics research via social media. *Am. J. Hum. Genet.* 105 (1), 65–77. doi:10.1016/J.AJHG.2019.05.006

Broms, U., Silventoinen, K., Lahelma, E., Koskenvuo, M., and Kaprio, J. (2004). Smoking cessation by socioeconomic status and marital status: The contribution of smoking behavior and family background. *Nicotine. Tob. Res.* 6 (3), 447–455. doi:10. 1080/14622200410001696637

Brunzell, D. H. (2012). Preclinical evidence that activation of mesolimbic alpha 6 subunit containing nicotinic acetylcholine receptors supports nicotine addiction phenotype. *Nicotine Tob. Res.* 14 (11), 1258–1269. doi:10.1093/ntr/nts089

Cameli, C., Bacchelli, E., De Paola, M., Giucastro, G., Cifiello, S., Collo, G., et al. (2018). Genetic variation in CHRNA7 and CHRFAM7A is associated with nicotine dependence and response to varenicline treatment. *Eur. J. Hum. Genet.* 26 (12), 1824–1831. doi:10.1038/S41431-018-0223-2

Campbell, M., McKenzie, J. E., Sowden, A., Katikireddi, S. V., Brennan, S. E., Ellis, S., et al. (2020). Synthesis without meta-analysis (SWiM) in systematic reviews: Reporting guideline. *BMJ Clin. Res. Ed.*) 368, 16890. doi:10.1136/BMJ.L6890

Centers for Disease Control and Prevention (2002). Smoking-Attributable mortality, years of potential life lost, and productivity losses --- United States, 1995-1999. MMWR. Morbidity and mortality weekly report. https://www.cdc.gov/mmwr/preview/mmwrhtml/mm5745a3.htm.

Chang, C. J., Chen, C. B., Hung, S. I., Ji, C., and Chung, W. H. (2020). Pharmacogenetic testing for prevention of severe cutaneous adverse drug reactions. *Front. Pharmacol.* 11, 969. doi:10.3389/FPHAR.2020.00969

Chen, J., Lipska, B. K., Halim, N., Ma, Q. D., Matsumoto, M., Melhem, S., et al. (2004). Functional analysis of genetic variation in catechol-O-methyltransferase (COMT): Effects on mRNA, protein, and enzyme activity in postmortem human brain. *Am. J. Hum. Genet.* 75 (5), 807–821. doi:10.1086/425589

Chen, L. S., Baker, T. B., Jorenby, D., Piper, M., Saccone, N., Johnson, E., et al. (2015). Genetic variation (CHRNA5), medication (combination nicotine replacement therapy vs. varenicline), and smoking cessation. *Drug Alcohol Dependence* 154, 278–282. doi:10. 1016/J.DRUGALCDEP.2015.06.022

Chen, L. S., Baker, T. B., Miller, J. P., Bray, M., Smock, N., Chen, J., et al. (2020). Genetic variant in CHRNA5 and response to varenicline and combination nicotine replacement in a randomized placebo-controlled trial. *Clin. Pharmacol. Ther.* 108 (6), 1315–1325. doi:10.1002/cpt.1971

Chen, L. S., Baker, T. B., Piper, M. E., Breslau, N., Cannon, D. S., Doheny, K. F., et al. (2012). Interplay of genetic risk factors (CHRNA 5-CHRNA 3-CHRNB4) and cessation treatments in smoking cessation success. *Am. J. Psychiatry* 169 (7), 735–742. doi:10. 1176/APPI.AJP.2012.11101545

Chen, L. S., Bloom, A. J., Baker, T. B., Smith, S. S., Piper, M. E., Martinez, M., et al. (2014). Pharmacotherapy effects on smoking cessation vary with nicotine metabolism gene (CYP2A6). *Addiction* 109 (1), 128–137. doi:10.1111/ADD.12353

Chen, L. S., Hartz, S. M., Baker, T. B., Ma, Y., L Saccone, N., and Bierut, L. J. (2018a). Use of polygenic risk scores of nicotine metabolism in predicting smoking behaviors. *Pharmacogenomics* 19 (18), 1383–1394. doi:10.2217/pgs-2018-0081

Chen, L. S., Zawertailo, L., Piasecki, T. M., Kaprio, J., Foreman, M., Elliott, H. R., et al. (2018b). Leveraging genomic data in smoking cessation trials in the era of precision medicine: Why and how. *Nicotine Tob. Res. Official J. Soc. Res. Nicotine Tob.* 20 (4), 414–424. doi:10.1093/NTR/NTX097

Chenoweth, M. J., Lerman, C., Knight, J., and Tyndale, R. F. (2021). A genomewide association study of nausea incidence in varenicline-treated cigarette smokers. *Nicotine Tob. Res. Official J. Soc. Res. Nicotine Tob.* 23 (10), 1805–1809. doi:10.1093/ntr/ntab044

Chenoweth, M. J., Peng, A. R., Zhu, A. Z. X., Cox, L. S., Nollen, N. L., Ahluwalia, J. S., et al. (2022). Does sex alter the relationship between CYP2B6 variation, hydroxybupropion concentration and bupropion-aided smoking cessation in african Americans? A moderated mediation analysis. *Addiction* 117 (6), 1715–1724. doi:10.1111/add.15742

Chenoweth, M. J., Ware, J. J., Zhu, A. Z. X., Cole, C. B., Cox, L. S., Nollen, N., et al. (2018). Genome-wide association study of a nicotine metabolism biomarker in african American smokers: Impact of chromosome 19 genetic influences. *Addiction* 113 (3), 509–523. doi:10.1111/add.14032

Choi, K., Rose, S. W., Zhou, Y., Rahman, B., and Hair, E. (2020). Exposure to multimedia tobacco marketing and product use among youth: A longitudinal analysis. *Nicotine Tob. Res. Official J. Soc. Res. Nicotine Tob.* 22 (6), 1036–1040. doi:10.1093/NTR/NTZ096

Cinciripini, P. M., Wetter, D. W., Tomlinson, G. E., Tsoh, J. Y., De Moor, C. A., Cinciripini, L. G., et al. (2004). The effects of the DRD2 polymorphism on smoking cessation and negative affect: Evidence for a pharmacogenetic effect on mood. *Nicotine Tob. Res.* 6 (2), 229–239. doi:10.1080/14622200410001676396

Claw, K. G., Anderson, M. Z., Begay, R. L., Tsosie, K. S., Fox, K., Garrison, N. A., et al. (2018). A framework for enhancing ethical genomic research with Indigenous communities. *Nat. Commun.* 9 (1), 2957. doi:10.1038/S41467-018-05188-3

Coles, R., and Kharasch, E. D. (2008). Stereoselective metabolism of bupropion by cytochrome P4502B6 (CYP2B6) and human liver microsomes. *Pharm. Res.* 25 (6), 1405–1411. doi:10.1007/S11095-008-9535-1

Conti, D. V., Lee, W., Li, D., Liu, J., Van den Berg, D., Thomas, P. D., et al. (2008). Nicotinic acetylcholine receptor beta2 subunit gene implicated in a systems-based candidate gene study of smoking cessation. *Hum. Mol. Genet.* 17 (18), 2834–2848. doi:10.1093/HMG/DDN181

Cox, L. S., Nollen, N. L., Mayo, M. S., Choi, W. S., Faseru, B., Benowitz, N. L., et al. (2012). Bupropion for smoking cessation in african American light smokers: A randomized controlled trial. *JNCI J. Natl. Cancer Inst.* 104 (4), 290–298. doi:10. 1093/JNCI/DJR513

Creamer, M. R., Wang, T. W., Babb, S., Cullen, K. A., Day, H., Willis, G., et al. (2019). Tobacco product use and cessation indicators among adults - United States, 2018. *MMWR. Morb. Mortal. Wkly. Rep.* 68 (45), 1013–1019. doi:10.15585/mmwr.mm6845a2

Dahl, J. P., Jepson, C., Levenson, R., Wileyto, E. P., Patterson, F., Berrettini, W. H., et al. (2006). Interaction between variation in the D2 dopamine receptor (DRD2) and the neuronal calcium sensor-1 (FREQ) genes in predicting response to nicotine replacement therapy for tobacco dependence. *Pharmacogenomics J.* 6 (3), 194–199. doi:10.1038/sj.tpj.6500358

Dauda, B., and Joffe, S. (2018). The benefit sharing vision of H3Africa. *Dev. World Bioeth.* 18 (2), 165–170. doi:10.1111/DEWB.12185

Dauda, B., Molina, S. J., Allen, D. S., Fuentes, A., Ghosh, N., Mauro, M., et al. (2023). Ancestry: How researchers use it and what they mean by it. *Front. Genet.* 14, 1044555. doi:10.3389/fgene.2023.1044555

David, S. P., Brown, R. A., Papandonatos, G. D., Kahler, C. W., Lloyd-Richardson, E. E., Munafò, M. R., et al. (2007a). Pharmacogenetic clinical trial of sustained-release bupropion for smoking cessation. *Nicotine Tob. Res.* 9 (8), 821–833. doi:10.1080/14622200701382033

David, S. P., Johnstone, E. C., Murphy, M. F. G., Aveyard, P., Guo, B., Lerman, C., et al. (2008a). Genetic variation in the serotonin pathway and smoking cessation with nicotine replacement therapy: New data from the Patch in Practice trial and pooled analyses. *Drug Alcohol Dependence* 98 (1–2), 77–85. doi:10.1016/J.DRUGALCDEP.2008.04.013

David, S. P., Munafò, M. R., Murphy, M. F. G., Proctor, M., Walton, R. T., and Johnstone, E. C. (2008b). Genetic variation in the dopamine D4 receptor (DRD4) gene and smoking cessation: Follow-up of a randomised clinical trial of transdermal nicotine patch. *Pharmacogenomics J.* 8 (2), 122–128. doi:10.1038/SJ.TPJ.6500447

David, S. P., Munafò, M. R., Murphy, M. F. G., Walton, R. T., and Johnstone, E. C. (2007b). The serotonin transporter 5-HTTLPR polymorphism and treatment response to nicotine patch: Follow-up of a randomized controlled trial. *Nicotine Tob. Res.* 9 (2), 225–231. doi:10.1080/14622200601078566

David, S. P., Strong, D. R., Leventhal, A. M., Lancaster, M. A., Mcgeary, J. E., Munafò, M. R., et al. (2013). Influence of a dopamine pathway additive genetic efficacy score on smoking cessation: Results from two randomized clinical trials of bupropion. *Addiction* 108 (12), 2202–2211. doi:10.1111/add.12325

De Ruyck, K., Nackaerts, K., Beels, L., Werbrouck, J., De Volder, A., Meysman, M., et al. (2010). Genetic variation in three candidate genes and nicotine dependence, withdrawal and smoking cessation in hospitalized patients. *Pharmacogenomics* 11 (8), 1053–1063. doi:10.2217/pgs.10.75

De Viron, S., Malats, N., Van Der Heyden, J., Van Oyen, H., and Brand, A. (2013). Environmental and genomic factors as well as interventions influencing smoking cessation: A systematic review of reviews and a proposed working model. *Public Health Genomics* 16 (4), 159–173. doi:10.1159/000351453

Duncan, L. E., and Keller, M. C. (2011). A critical review of the first 10 years of candidate gene-by-environment interaction research in psychiatry. *Am. J. Psychiatry* 168 (10), 1041–1049. doi:10.1176/APPI.AJP.2011.11020191

El-Boraie, A., Chenoweth, M. J., Pouget, J. G., Benowitz, N. L., Fukunaga, K., Mushiroda, T., et al. (2021). Transferability of ancestry-specific and cross-ancestry CYP2A6 activity genetic risk scores in african and European populations. *Clin. Pharmacol. Ther.* 110 (4), 975–985. doi:10.1002/cpt.2135

El-Boraie, A., Taghavi, T., Chenoweth, M. J., Fukunaga, K., Mushiroda, T., Kubo, M., et al. (2020). Evaluation of a weighted genetic risk score for the prediction of biomarkers of CYP2A6 activity. *Addict. Biol.* 25 (1), e12741. doi:10.1111/ADB.12741

El-Boraie, A., and Tyndale, R. F. (2021). The role of pharmacogenetics in smoking. *Clin. Pharmacol. Ther.* 110 (3), 599–606. doi:10.1002/CPT.2345

Elhaik, E., Greenspan, E., Staats, S., Krahn, T., Tyler-Smith, C., Xue, Y., et al. (2013). The GenoChip: A new tool for genetic anthropology. *Genome Biol. Evol.* 5 (5), 1021–1031. doi:10.1093/GBE/EVT066

Erzurumluoglu, A. M., Liu, M., Jackson, V. E., Barnes, D. R., Datta, G., Melbourne, C. A., et al. (2020). Meta-analysis of up to 622,409 individuals identifies 40 novel smoking behaviour associated genetic loci. *Mol. Psychiatry* 25 (10), 2392–2409. doi:10.1038/S41380-018-0313-0

Faessel, H. M., Obach, R. S., Rollema, H., Ravva, P., Williams, K. E., and Burstein, A. H. (2010). A review of the clinical pharmacokinetics and pharmacodynamics of Varenicline for smoking cessation. *Clin. Pharmacokinet.* 49 (12), 799–816. doi:10. 2165/11537850-000000000-00000

Faucette, S. R., Hawke, R. L., Lecluyse, E. L., Shord, S. S., Yan, B., Laethem, R. M., et al. (2000). Validation of bupropion hydroxylation as a selective marker of human cytochrome P450 2B6 catalytic activity. *Drug Metabolism Dispos.* 28 (10), 1222–1230.

Flanagin, A., Frey, T., and Christiansen, S. L.AMA Manual of Style Committee (2021). Updated guidance on the reporting of race and ethnicity in medical and science journals. *JAMA* 326 (7), 621–627. doi:10.1001/JAMA.2021.13304

Furberg, H., Kim, Y., Dackor, J., Boerwinkle, E., Franceschini, N., Ardissino, D., et al. (2010). Genome-wide meta-analyses identify multiple loci associated with smoking behavior. *Nat. Genet.* 42 (5), 441–447. doi:10.1038/ng.571

Gao, G., Zhao, F., Ahearn, T. U., Lunetta, K. L., Troester, M. A., Du, Z., et al. (2022). Polygenic risk scores for prediction of breast cancer risk in women of african ancestry: A cross-ancestry approach. *Hum. Mol. Genet.* 31 (18), 3133–3143. doi:10.1093/hmg/ddac102

Glatard, A., Dobrinas, M., Gholamrezaee, M., Lubomirov, R., Cornuz, J., Csajka, C., et al. (2017). Association of nicotine metabolism and sex with relapse following varenicline and nicotine replacement therapy. *Exp. Clin. Psychopharmacol.* 25 (5), 353–362. doi:10.1037/PHA0000141

Gold, A. B., Wileyto, E. P., Lori, A., Conti, D., Cubells, J. F., and Lerman, C. (2012). Pharmacogenetic association of the galanin receptor (GALR1) SNP rs2717162 with smoking cessation. *Neuropsychopharmacology* 37 (7), 1683–1688. doi:10.1038/npp.2012.13

Goodman, C. W., and Brett, A. S. (2021). Race and pharmacogenomics-personalized medicine or misguided practice? *JAMA* 325 (7), 625–626. doi:10.1001/JAMA.2020. 25473

Guo, M., and Heitjan, D. F. (2010). Multiplicity-calibrated Bayesian hypothesis tests. Biostatistics 11 (3), 473-483. doi:10.1093/BIOSTATISTICS/KXQ012

Haidar, C. E., Petry, N., Oxencis, C., Douglas, J. S., and Hoffman, J. M. (2022). ASHP statement on the pharmacist's role in clinical pharmacogenomics. *Am. J. Health Syst. Pharm.* 79 (8), 704–707. doi:10.1093/AJHP/ZXAB339

Han, D. H., Joe, K. H., Na, C., and Lee, Y. S. (2008). Effect of genetic polymorphisms on smoking cessation: A trial of bupropion in Korean male smokers. *Psychiatr. Genet.* 18 (1), 11–16. doi:10.1097/YPG.0b013e3282df0939

Harden, K. P., Hill, J. E., Turkheimer, E., and Emery, R. E. (2008). Gene-environment correlation and interaction in peer effects on adolescent alcohol and tobacco use. *Behav. Genet.* 38 (4), 339–347. doi:10.1007/S10519-008-9202-7

Heitjan, D. F., Asch, D. A., Ray, R., Rukstalis, M., Patterson, F., and Lerman, C. (2008a). Cost-effectiveness of pharmacogenetic testing to tailor smoking-cessation treatment. *Pharmacogenomics J.* 8 (6), 391–399. doi:10.1038/SJ.TPJ.6500492

Heitjan, D. F., Guo, M., Ray, R., Wileyto, E. P., Epstein, L. H., and Lerman, C. (2008b). Identification of pharmacogenetic markers in smoking cessation therapy. *Am. J. Med. Genet. Part B Neuropsychiatric Genet.* 147 (6), 712–719. doi:10.1002/AJMG.B.30669

Hesse, L. M., Venkatakrishnan, K., Court, M. H., von Moltke, L. L., Duan, S. X., Shader, R. I., et al. (2000). CYP2B6 mediates the *in vitro* hydroxylation of bupropion: Potential drug interactions with other antidepressants. *Drug Metabolism Dispos.* 28 (10), 1176–1183.

Hippman, C., and Nislow, C. (2019). Pharmacogenomic testing: Clinical evidence and implementation challenges. J. Personalized Med. 9, 40. doi:10.3390/JPM9030040

Ho, M. K., Mwenifumbo, J. C., Al Koudsi, N., Okuyemi, K. S., Ahluwalia, J. S., Benowitz, N. L., et al. (2009). Association of nicotine metabolite ratio and CYP2A6 genotype with smoking cessation treatment in African-American light smokers. *Clin. Pharmacol. Ther.* 85 (6), 635–643. doi:10.1038/clpt.2009.19

Ho, W.-K., Tai, M.-C., Dennis, J., Shu, X., Li, J., Ho, P. J., et al. (2022). Polygenic risk scores for prediction of breast cancer risk in Asian populations. *Genet. Med. Official J. Am. Coll. Med. Genet.* 24 (3), 586–600. doi:10.1016/j.gim.2021.11.008

Hu, J., Redden, D. T., Berrettini, W. H., Shields, P. G., Restine, S. L., Pinto, A., et al. (2006). No evidence for a major role of polymorphisms during bupropion treatment. *Obesity* 14 (11), 1863–1867. doi:10.1038/OBY.2006.215

Hutchison, K. E., Allen, D. L., Filbey, F. M., Jepsonm, C., ChristopherLerman, C., Benowitz, N. L., et al. (2007). CHRNA4 and tobacco dependence from gene regulation to treatment outcome. *Arch. Gen. Psychiatry* 64 (9), 1078–1086. doi:10.1001/archpsyc. 64.9.1078

Jamal, A., Homa, D. M., O'Connor, E., Babb, S. D., Caraballo, R. S., Singh, T., et al. (2015). Current cigarette smoking among adults - United States, 2005-2014. *MMWR. Morb. Mortal. Wkly. Rep.* 64 (44), 1233–1240. doi:10.15585/mmwr.mm6444a2

Jamal, A., Phillips, E., Gentzke, A. S., Homa, D. M., Babb, S. D., King, B. A., et al. (2018). Current cigarette smoking among adults - United States, 2016. *MMWR. Morb. Mortal. Wkly. Rep.* 67 (2), 53–59. doi:10.15585/mmwr.mm6702a1

Jha, P., Ramasundarahettige, C., Landsman, V., Rostron, B., Thun, M., Anderson, R. N., et al. (2013). 21st-Century hazards of smoking and benefits of cessation in the United States. *N. Engl. J. Med.* 368 (4), 341–350. doi:10.1056/NEJMsa1211128

Johnstone, E. C., Elliot, K. M., David, S. P., Murphy, M. F. G., Walton, R. T., and Munafò, M. R. (2007). Association of COMT Val108/158met genotype with smoking cessation in a nicotine replacement therapy randomized trial. *Cancer Epidemiol. Biomarkers Prev.* 16 (6), 1065–1069. doi:10.1158/1055-9965.EPI-06-0936

Johnstone, E. C., Yudkin, P. L., Hey, K., Roberts, S. J., Welch, S. J., Murphy, M. F., et al. (2004). Genetic variation in dopaminergic pathways and short-term effectiveness of the nicotine patch. *Pharmacogenetics* 14 (2), 83–90. doi:10.1097/00008571-200402000-00002

Jones, C. P. (2001). Invited commentary: "race," racism, and the practice of epidemiology. Am. J. Epidemiol. 154 (4), 299–304. doi:10.1093/AJE/154.4.299

Karczewski, K. J., Francioli, L. C., Tiao, G., Cummings, B. B., Alföldi, J., Wang, Q., et al. (2020). The mutational constraint spectrum quantified from variation in 141,456 humans. *Nature* 581 (7809), 434–443. doi:10.1038/S41586-020-2308-7

Kiefe, C. I., Williams, O. D., Greenlund, K. J., Ulene, V., Gardin, J. M., and Raczynski, J. M. (1998). Health care access and seven-year change in cigarette smoking. The CARDIA Study. Am. J. Prev. Med. 15 (2), 146–154. doi:10.1016/S0749-3797(98)00044-0

King, D. P., Paciga, S., Pickering, E., Benowitz, N. L., Bierut, L. J., Conti, D. V., et al. (2012). Smoking cessation pharmacogenetics: Analysis of varenicline and bupropion in placebo-controlled clinical trials. *Neuropsychopharmacology* 37 (3), 641–650. doi:10. 1038/npp.2011.232

Krist, A. H., Davidson, K. W., Mangione, C. M., Barry, M. J., Cabana, M., Caughey, A. B., et al. (2021). Interventions for tobacco smoking cessation in adults, including pregnant persons: US preventive services task force recommendation statement. *JAMA* 325 (3), 265–279. doi:10.1001/JAMA.2020.25019

Kulak, J. A., Cornelius, M. E., Fong, G. T., and Giovino, G. A. (2016). Differences in quit attempts and cigarette smoking abstinence between whites and african Americans in the United States: Literature review and results from the international tobacco control US survey. *Nicotine Tob. Res. Official J. Soc. Res. Nicotine Tob.* 18 (1), S79–S87. doi:10. 1093/NTR/NTV228

Lassi, G., Taylor, A. E., Timpson, N. J., Kenny, P. J., Mather, R. J., Eisen, T., et al. (2016). The CHRNA5-A3-B4 gene cluster and smoking: From discovery to therapeutics. *Trends Neurosci.* 39 (12), 851–861. doi:10.1016/J.TINS.2016.10.005

Lee, A. M., Jepson, C., Hoffmann, E., Epstein, L., Hawk, L. W., Lerman, C., et al. (2007). CYP2B6 genotype alters abstinence rates in a bupropion smoking cessation trial. *Biol. Psychiatry* 62 (6), 635–641. doi:10.1016/j.biopsych.2006.10.005

Lee, J. G. L., Henriksen, L., Rose, S. W., Moreland-Russell, S., and Ribisl, K. M. (2015). A systematic review of neighborhood disparities in point-of-sale tobacco marketing. *Am. J. Public Health* 105 (9), e8–e18. doi:10.2105/AJPH.2015.302777

Lee, W., Bergen, A. W., Swan, G. E., Li, D., Liu, J., Thomas, P., et al. (2012). Genderstratified gene and gene-treatment interactions in smoking cessation. *Pharmacogenomics J.* 12 (6), 521–532. doi:10.1038/tpj.2011.30

Lerman, C., Jepson, C., Wileyto, E. P., Epstein, L. H., Rukstalis, M., Patterson, F., et al. (2006). Role of functional genetic variation in the dopamine D2 receptor (DRD2) in response to bupropion and nicotine replacement therapy for tobacco dependence: Results of two randomized clinical trials. *Neuropsychopharmacology* 31 (1), 231–242. doi:10.1038/sj.npp.1300861

Lerman, C., Jepson, C., Wileyto, E. P., Patterson, F., Schnoll, R., Mroziewicz, M., et al. (2010). Genetic variation in nicotine metabolism predicts the efficacy of extended-duration transdermal nicotine therapy. *Clin. Pharmacol. Ther.* 87 (5), 553–557. doi:10.1038/dpt.2010.3

Lerman, C., Schnoll, R. A., Hawk, L. W., Cinciripini, P., George, T. P., Wileyto, E. P., et al. (2015). Use of the nicotine metabolite ratio as a genetically informed biomarker of response to nicotine patch or varenicline for smoking cessation: A randomised, double-blind placebo-controlled trial. *Lancet. Respir. Med.* 3 (2), 131–138. doi:10.1016/S2213-2600(14)70294-2

Lerman, C., Shields, P. G., Wileyto, E. P., Audrain, J., Pinto, A., Hawk, L., et al. (2002). Pharmacogenetic investigation of smoking cessation treatment. *Pharmacogenetics* 12 (8), 627–634. doi:10.1097/00008571-200211000-00007

Lerman, C., Wileyto, E. P., Audrain, J., Pinto, A., Kucharski, S., Niaura, R., et al. (2003). Effects of dopamine transporter and receptor polymorphisms on smoking cessation in a bupropion clinical trial. *Health Psychol.* 22 (5), 541–548. doi:10.1037/0278-6133.22.5.541

Lerman, C., Wileyto, E. P., Patterson, F., Rukstalis, M., Audrain-McGovern, J., Restine, S., et al. (2004). The functional mu opioid receptor (OPRM1) Asn40Asp variant predicts short-term response to nicotine replacement therapy in a clinical trial. *Pharmacogenomics J.* 4 (3), 184–192. doi:10.1038/sj.tpj.6500238

Leventhal, A. M., David, S. P., Brightman, M., Strong, D., McGeary, J. E., Brown, R. A., et al. (2012). Dopamine D4 receptor gene variation moderates the efficacy of bupropion for smoking cessation. *Pharmacogenomics J.* 12 (1), 86–92. doi:10.1038/tpj.2010.64

Li, M. D., Cheng, R., Ma, J. Z., and Swan, G. E. (2003). A meta-analysis of estimated genetic and environmental effects on smoking behavior in male and female adult twins. *Addiction* 98 (1), 23–31. doi:10.1046/j.1360-0443.2003.00295.x

Li, M. D. (2003). The genetics of smoking related behavior: A brief review. *Am. J. Med. Sci.* 326 (4), 168–173. doi:10.1097/0000441-200310000-00003

Liu, M., Jiang, Y., Wedow, R., Li, Y., Brazel, D. M., Chen, F., et al. (2019). Association studies of up to 1.2 million individuals yield new insights into the genetic etiology of tobacco and alcohol use. *Nat. Genet.* 51 (2), 237–244. doi:10.1038/S41588-018-0307-5

Lolic, M., Araojo, R., Okeke, M., and Woodcock, J. (2021). Racial and ethnic representation in US clinical trials of new drugs and biologics, 2015-2019. *JAMA*. 326 (21), 2201–2203. doi:10.1001/jama.2021.16680

Lund, M. (2015). Social inequality in cigarette consumption, cigarette dependence, and intention to quit among Norwegian smokers. *BioMed Res. Int.* 2015, 835080. doi:10. 1155/2015/835080

Ma, Y., Yuan, W., Cui, W., and Li, M. D. (2016). Meta-analysis reveals significant association of 3'-UTR VNTR in SLC6A3 with smoking cessation in Caucasian populations. *Pharmacogenomics J.* 16 (1), 10–17. doi:10.1038/tpj.2015.44

Madden, P. A., Pedersen, N. L., Kaprio, J., Koskenvuo, M. J., and Martin, N. G. (2004). The epidemiology and genetics of smoking initiation and persistence: Crosscultural comparisons of twin study results. *Twin Res.* 7 (1), 82–97. doi:10.1375/13690520460741471

Maes, H. H., Neale, M. C., Chen, X., Chen, J., Prescott, C. A., and Kendler, K. S. (2011). A twin association study of nicotine dependence with markers in the CHRNA3 and CHRNA5 genes. *Behav. Genet.* 41 (5), 680–690. doi:10.1007/s10519-011-9476-z

Maes, H. H., Prom-Wormley, E., Eaves, L. J., Rhee, S. H., Hewitt, J. K., Young, S., et al. (2017). A genetic epidemiological mega analysis of smoking initiation in adolescents. *Nicotine Tob. Res. Official J. Soc. Res. Nicotine Tob.* 19 (4), 401–409. doi:10.1093/ntr/ ntw294

Magavern, E. F., Gurdasani, D., Ng, F. L., and Lee, S. S. J. (2022). Health equality, race and pharmacogenomics. Br. J. Clin. Pharmacol. 88 (1), 27–33. doi:10.1111/BCP.14983

Marchini, J., Cardon, L. R., Phillips, M. S., and Donnelly, P. (2004). The effects of human population structure on large genetic association studies. *Nat. Genet.* 36 (5), 512–517. doi:10.1038/NG1337

Mathieson, I., and Scally, A. (2020). What is ancestry? *PLoS Genet.* 16 (3), e1008624. doi:10.1371/journal.pgen.1008624

Mavaddat, N., Michailidou, K., Dennis, J., Lush, M., Fachal, L., Lee, A., et al. (2019). Polygenic risk scores for prediction of breast cancer and breast cancer subtypes. *Am. J. Hum. Genet.* 104 (1), 21–34. doi:10.1016/J.AJHG.2018.11.002

McMillen, R. C., Gottlieb, M. A., Whitmore Shaefer, R. M., Winickoff, J. P., and Klein, J. D. (2015). Trends in electronic cigarette use among U.S. adults: Use is increasing in both smokers and nonsmokers. *Nicotine Tob. Res.* 17 (10), 1195–1202. doi:10.1093/ntr/ntu213

Mentz, R. J., Hernandez, A. F., Berdan, L. G., Rorick, T., O'Brien, E. C., Ibarra, J. C., et al. (2016). Good clinical practice guidance and pragmatic clinical trials: Balancing the best of both worlds. *Circulation* 133 (9), 872–880. doi:10.1161/CIRCULATIONAHA.115.019902

Mersha, T. B., and Abebe, T. (2015). Self-reported race/ethnicity in the age of genomic research: Its potential impact on understanding health disparities. *Hum. Genomics* 9 (1), 1. doi:10.1186/S40246-014-0023-X

Mitchell, J., Perry, T., Rorai, V., Ilardo, J., Lichtenberg, P. A., and Jackson, J. S. (2020). Building and sustaining a community advisory board of african American older adults as the foundation for volunteer research recruitment and retention in health sciences. *Ethn. Dis.* 30 (2), 755–764. doi:10.18865/ED.30.S2.755

Munafò, M. R., Elliot, K. M., Murphy, M. F. G., Walton, R. T., and Johnstone, E. C. (2007). Association of the mu-opioid receptor gene with smoking cessation. *Pharmacogenomics J.* 7 (5), 353–361. doi:10.1038/SJ.TPJ.6500432

Munafò, M. R., Johnstone, E. C., Aveyard, P., and Marteau, T. (2013). Lack of association of OPRM1 genotype and smoking cessation. *Nicotine Tob. Res.* 15 (3), 739–744. doi:10.1093/NTR/NTS174

Munafò, M. R., Johnstone, E. C., Murphy, M. F. G., and Aveyard, P. (2009). Lack of association of DRD2 rs1800497 (Taq1A) polymorphism with smoking cessation in a nicotine replacement therapy randomized trial. *Nicotine Tob. Res.* 11 (4), 404–407. doi:10.1093/NTR/NTP007

Nollen, N. L., Ahluwalia, J. S., Sanderson Cox, L., Okuyemi, K., Lawrence, D., Samuels, L., et al. (2021). Assessment of racial differences in pharmacotherapy efficacy for smoking cessation: Secondary analysis of the EAGLES randomized clinical trial. *JAMA Netw. Open* 4 (1), e2032053. doi:10.1001/JAMANETWORKOPEN.2020.32053

O'Gara, C., Stapleton, J., Sutherland, G., Guindalini, C., Neale, B., Breen, G., et al. (2007). Dopamine transporter polymorphisms are associated with short-term response to smoking cessation treatment. *Pharmacogenetics Genomics* 17 (1), 61–67. doi:10.1097/ 01.fpc.0000236328.18928.4c

Olson, S., Berg, K., Bonham, V., Boyer, J., Brody, L., Brooks, L., et al. (2005). The use of racial, ethnic, and ancestral categories in human genetics research. *Am. J. Hum. Genet.* 77 (4), 519–532. doi:10.1086/491747

Ouzzani, M., Hammady, H., Fedorowicz, Z., and Elmagarmid, A. (2016). Rayyan-a web and mobile app for systematic reviews. *Syst. Rev.* 5 (1), 210. doi:10.1186/s13643-016-0384-4

Pancras, G., Sunguya, B. F., Sirili, N., Balandya, E., Lyamuya, E., and Mmbaga, B. T. (2022). The role of community advisory boards in community-based HIV clinical trials: A qualitative study from Tanzania. *BMC Med. Ethics* 23 (1), 1. doi:10.1186/S12910-021-00737-W

Parker, L. S., and Satkoske, V. B. (2012). Ethical dimensions of disparities in depression research and treatment in the pharmacogenomic era. *J. Law, Med. Ethics* 40 (4), 886–903. doi:10.1111/J.1748-720X.2012.00718.X

Parker, M., and Kwiatkowski, D. P. (2016). The ethics of sustainable genomic research in Africa. *Genome Biol.* 17 (1), 44. doi:10.1186/S13059-016-0914-3

Pennanen, M., Broms, U., Korhonen, T., Haukkala, A., Partonen, T., Tuulio-Henriksson, A., et al. (2014). Smoking, nicotine dependence and nicotine intake by socio-economic status and marital status. *Addict. Behav.* 39 (7), 1145–1151. doi:10. 1016/j.addbeh.2014.03.005

Peterson, R. E., Kuchenbaecker, K., Walters, R. K., Chen, C. Y., Popejoy, A. B., Periyasamy, S., et al. (2019). Genome-wide association studies in ancestrally diverse populations: Opportunities, methods, pitfalls, and recommendations. *Cell* 179 (3), 589–603. doi:10.1016/J.CELL.2019.08.051 Pintarelli, G., Galvan, A., Pozzi, P., Noci, S., Pasetti, G., Sala, F., et al. (2017). Pharmacogenetic study of seven polymorphisms in three nicotinic acetylcholine receptor subunits in smoking-cessation therapies. *Sci. Rep.* 7 (1), 16730. doi:10.1038/ s41598-017-16946-6

Piper, M. E., Cook, J. W., Schlam, T. R., Jorenby, D. E., Smith, S. S., Bolt, D. M., et al. (2010). Gender, race, and education differences in abstinence rates among participants in two randomized smoking cessation trials. *Nicotine Tob. Res. Official J. Soc. Res. Nicotine Tob.* 12 (6), 647–657. doi:10.1093/ntr/ntq067

Quaak, M., Van Schayck, C. P., Knaapen, A. M., and Van Schooten, F. J. (2009). Genetic variation as a predictor of smoking cessation success. A promising preventive and intervention tool for chronic respiratory diseases? *Eur. Respir. J.* 33 (3), 468–480. doi:10.1183/09031936.00056908

Quaak, M., van Schayck, C. P., Postma, D. S., Wagena, E. J., and van Schooten, F. J. (2012). Genetic variants in the serotonin transporter influence the efficacy of bupropion and nortriptyline in smoking cessation. *Addiction* 107 (1), 178–187. doi:10.1111/j.1360-0443.2011.03534.x

Quach, B. C., Bray, M. J., Gaddis, N. C., Liu, M., Palviainen, T., Minica, C. C., et al. (2020). Expanding the genetic architecture of nicotine dependence and its shared genetics with multiple traits. *Nat. Commun.* 11 (1), 5562. doi:10.1038/s41467-020-19265-z

Quintana, M. A., and Conti, D. V. (2013). Integrative variable selection via Bayesian model uncertainty. *Statistics Med.* 32 (28), 4938–4953. doi:10.1002/SIM. 5888

Ramsey, A. T., Bourdon, J. L., Bray, M., Dorsey, A., Zalik, M., Pietka, A., et al. (2021). Proof of concept of a personalized genetic risk tool to promote smoking cessation: High acceptability and reduced cigarette smoking. *Cancer Prev. Res.* 14 (2), 253–262. (Philadelphia, Pa). doi:10.1158/1940-6207.CAPR-20-0328

Ramsey, M. W. J., Chen-Sankey, J. C., Reese-Smith, J., and Choi, K. (2019). Association between marital status and cigarette smoking: Variation by race and ethnicity. *Prev. Med.* 119, 48–51. doi:10.1016/j.ypmed.2018.12.010

Ray, R., Jepson, C., Wileyto, E. P., Dahl, J. P., Patterson, F., Rukstalis, M., et al. (2007). Genetic variation in mu-opioid-receptor-interacting proteins and smoking cessation in a nicotine replacement therapy trial. *Nicotine Tob. Res.* 9 (11), 1237–1241. doi:10.1080/ 14622200701648367

Richmond-Rakerd, L. S., Slutske, W. S., Agrawal, A., Lynskey, M. T., Madden, P. A. F., Bucholz, K. K., et al. (2014). Genetic and environmental influences on the ages of alcohol, smoking, and cannabis initiation. *Alcohol. Clin. Exp. Res.* 38, 223A. Available at: http://ovidsp.ovid.com/ovidweb.cgi?T=JS&PAGE=reference&D=emed15&NEWS= N&AN=71503973.

Richmond-Rakerd, L. S., Slutske, W. S., Lynskey, M. T., Agrawal, A., Madden, P. A. F., Bucholz, K. K., et al. (2016). Age at first use and later substance use disorder: Shared genetic and environmental pathways for nicotine, alcohol, and cannabis. *J. Abnorm. Psychol.* 125 (7), 946–959. doi:10.1037/abn0000191

Roberts, M. C., Mensah, G. A., and Khoury, M. J. (2019). Leveraging implementation science to address health disparities in genomic medicine: Examples from the field. *Ethn. Dis.* 29, 187–192. doi:10.18865/ed.29.S1.187

Robinson, J. D., Lam, C. Y., Minnix, J. A., Wetter, D. W., Tomlinson, G. E., Minna, J. D., et al. (2007). The DRD2 TaqI-B polymorphism and its relationship to smoking abstinence and withdrawal symptoms. *Pharmacogenomics J.* 7 (4), 266–274. doi:10. 1038/sj.tpj.6500427

Rocha Santos, J., Tomaz, P. R. X., Issa, J. S., Abe, T. O., Krieger, J. E., Pereira, A. C., et al. (2015). CHRNA4 rs1044396 is associated with smoking cessation in varenicline therapy. *Front. Genet.* 6, 46. doi:10.3389/fgene.2015.00046

Roche, D. J. O., Trela, C. J., Argos, M., Jasmine, F., Kibriya, M. G., Ahsan, H., et al. (2019). Lack of association between opioid-receptor genotypes and smoking cessation outcomes in a randomized, controlled naltrexone trial. *Alcohol Alcohol.* 54 (5), 559–565. doi:10.1093/alcalc/agz046

Rose, J. E., Behm, F. M., Drgon, T., Johnson, C., and Uhl, G. R. (2010). Personalized smoking cessation: Interactions between nicotine dose, dependence and quit-success genotype score. *Mol. Med.* 16 (7–8), 247–253. doi:10.2119/molmed.2009.00159

Rose, J. E. (2009). New findings on nicotine addiction and treatment. Neb. Symposium Motivation. Neb. Symposium Motivation 55, 131–141. doi:10.1007/978-0-387-78748-0\_8

Ruokolainen, O., Härkänen, T., Lahti, J., Haukkala, A., Heliövaara, M., and Rahkonen, O. (2021). Association between educational level and smoking cessation in an 11-year follow-up study of a national health survey. *Scand. J. Public Health* 49 (8), 951–960. doi:10.1177/1403494821993721

Saccone, N. L., Baurley, J. W., Bergen, A. W., David, S. P., Elliott, H. R., Foreman, M. G., et al. (2018). The value of biosamples in smoking cessation trials: A review of genetic, metabolomic, and epigenetic findings. *Nicotine Tob. Res. Official J. Soc. Res. Nicotine Tob.* 20 (4), 403–413. doi:10.1093/NTR/NTX096

Salloum, N. C., Buchalter, E. L., Chanani, S., Espejo, G., Ismail, M. S., Laine, R. O., et al. (2018). From genes to treatments: A systematic review of the pharmacogenetics in smoking cessation. *Pharmacogenomics* 19 (10), 861–871. doi:10.2217/PGS-2018-0023

Santos, J. R., Tomaz, P. R. X., Scholz, J. R., Gaya, P. V., Abe, T. O., Krieger, J. E., et al. (2020). Profile of the nicotinic cholinergic receptor alpha 7 subunit gene expression is

associated with response to varenicline treatment. Genes 11 (7), 746. doi:10.3390/genes11070746

Sarginson, J. E., Killen, J. D., Lazzeroni, L. C., Fortmann, S. P., Ryan, H. S., Schatzberg, A. F., et al. (2011). Markers in the 15q24 nicotinic receptor subunit gene cluster (CHRNA5-A3-B4) predict severity of nicotine addiction and response to smoking cessation therapy. *Am. J. Med. Genet. Part B Neuropsychiatric Genet.* 156 (3), 275–284. doi:10.1002/ajmg.b.31155

Scholze, P., and Huck, S. (2020). The  $\alpha5$  nicotinic acetylcholine receptor subunit differentially modulates  $\alpha4\beta2^*$  and  $\alpha3\beta4^*$  receptors. Front. Synaptic Neurosci. 12, 607959. doi:10.3389/FNSYN.2020.607959

Shield, A. J., Thomae, B. A., Eckloff, B. W., Wieben, E. D., and Weinshilboum, R. M. (2004). Human catechol O-methyltransferase genetic variation: Gene resequencing and functional characterization of variant allozymes. *Mol. Psychiatry* 9 (2), 151–160. doi:10. 1038/SJ.MP.4001386

Shrestha, S. S., Ghimire, R., Wang, X., Trivers, K. F., Homa, D. M., and Armour, B. S. (2022). Cost of cigarette smoking-attributable productivity losses, U.S., 2018. *Am. J. Prev. Med.* 63 (4), 478-485. doi:10.1016/j.amepre.2022.04.032

Shuldiner, A. R., Relling, M. V., Peterson, J. F., Hicks, K., Freimuth, R. R., Sadee, W., et al. (2013). The pharmacogenomics research network translational pharmacogenetics program: Overcoming challenges of real-world implementation. *Clin. Pharmacol. Ther.* 94 (2), 207–210. doi:10.1038/CLPT.2013.59

Sirugo, G., Williams, S. M., and Tishkoff, S. A. (2019). The missing diversity in human genetic studies. *Cell* 177 (1), 26–31. doi:10.1016/J.CELL.2019.02.048

Smart, A., Martin, P., and Parker, M. (2004). Tailored medicine: Whom will it fit? The ethics of patient and disease stratification. *Bioethics* 18 (4), 322–342. doi:10.1111/J.1467-8519.2004.00400.X

Smith, P. H., Bessette, A. J., Weinberger, A. H., Sheffer, C. E., and McKee, S. A. (2016). Sex/gender differences in smoking cessation: A review. *Prev. Med.* 92, 135–140. doi:10. 1016/j.ypmed.2016.07.013

Solberg, L. I., Boyle, R. G., McCarty, M., Asche, S. E., and Thoele, M. J. (2007). Young adult smokers: Are they different? *Am. J. Manag. Care* 13 (11), 626–632.

Stewart, D. W., Adams, C. E., Cano, M. A., Correa-Fernández, V., Li, Y., Waters, A. J., et al. (2013). Associations between health literacy and established predictors of smoking cessation. *Am. J. Public Health* 103 (7), e43–e49. doi:10.2105/AJPH.2012.301062

Streck, J. M., Parker, M. A., Weinberger, A. H., Rigotti, N. A., and Park, E. R. (2020). Association of cigarette use and substance use disorders among US adults with and without a recent diagnosis of cancer. *Curr. Oncol. Tor. Ont.*) 28 (1), 86–93. doi:10.3390/ CURRONCOL28010011

Sun, H., Guo, S., Chen, D., Yang, F., Zou, Y., Di, X., et al. (2012). Association of functional COMT Val108/Met polymorphism with smoking cessation in a nicotine replacement therapy. *J. Neural Transm.* 119 (12), 1491–1498. doi:10.1007/s00702-012-0841-8

Swan, G. E., Jack, L. M., Valdes, A. M., Ring, H. Z., Ton, C. C., Curry, S. J., et al. (2007). Joint effect of dopaminergic genes on likelihood of smoking following treatment with bupropion SR. *Health Psychol. Official J. Div. Health Psychol. Am. Psychol. Assoc.* 26 (3), 361–368. doi:10.1037/0278-6133.26.3.361

Swan, G. E., Javitz, H. S., Jack, L. M., Wessel, J., Michel, M., Hinds, D. A., et al. (2012). Varenicline for smoking cessation: Nausea severity and variation in nicotinic receptor genes. *Pharmacogenomics J.* 12 (4), 349–358. doi:10.1038/TPJ.2011.19

Swan, G. E., Valdes, A. M., Ring, H. Z., Khroyan, T. V., Jack, L. M., Ton, C. C., et al. (2005). Dopamine receptor DRD2 genotype and smoking cessation outcome following treatment with bupropion SR. *Pharmacogenomics J.* 5 (1), 21–29. doi:10.1038/sj.tpj.6500281

Tomaz, P. R. X., Kajita, M. S., Santos, J. R., Scholz, J., Abe, T. O., Gaya, P. V., et al. (2019). Cytochrome P450 2A6 and 2B6 polymorphisms and smoking cessation success in patients treated with varenicline. *Eur. J. Clin. Pharmacol.* 75 (11), 1541–1545. doi:10. 1007/s00228-019-02731-z

Tomaz, P. R. X., Santos, J. R., Issa, J. S., Abe, T. O., Gaya, P. V., Krieger, J. E., et al. (2015). CYP2B6 rs2279343 polymorphism is associated with smoking cessation success in bupropion therapy. *Eur. J. Clin. Pharmacol.* 71 (9), 1067–1073. doi:10.1007/s00228-015-1896-x

Tomaz, P. R. X., Santos, J. R., Scholz, J., Abe, T. O., Gaya, P. V., Negrão, A. B., et al. (2018). Cholinergic receptor nicotinic alpha 5 subunit polymorphisms are associated with smoking cessation success in women. *BMC Med. Genet.* 19 (1), 55. doi:10.1186/s12881-018-0571-3

Ton, T. G. N., Rossing, M. A., Bowen, D. J., Srinouanprachan, S., Wicklund, K., and Farin, F. M. (2007). Genetic polymorphisms in dopamine-related genes and smoking cessation in women: A prospective cohort study. *Behav. Brain Funct.* 3, 22. doi:10.1186/1744-9081-3-22

Tricco, A. C., Lillie, E., Zarin, W., O'Brien, K. K., Colquhoun, H., Levac, D., et al. (2018). PRISMA extension for scoping reviews (PRISMA-ScR): Checklist and explanation. *Ann. Intern. Med.* 169 (7), 467–473. doi:10.7326/M18-0850

Trinidad, D. R., Pérez-Stable, E. J., White, M. M., Emery, S. L., and Messer, K. (2011). A nationwide analysis of US racial/ethnic disparities in smoking behaviors, smoking cessation, and cessation-related factors. *Am. J. Public Health* 101 (4), 699–706. doi:10. 2105/AJPH.2010.191668

Tyndale, R. F., Zhu, A. Z. X., George, T. P., Paul, C., Hawk, L. W., Schnoll, R. A., et al. (2015). Lack of associations of CHRNA5-A3-B4 genetic variants with smoking

cessation treatment outcomes in Caucasian smokers despite associations with baseline smoking. *PLoS ONE* 10 (5), e0128109. doi:10.1371/JOURNAL.PONE.0128109

Uhl, G. R., Drgon, T., Johnson, C., Ramoni, M. F., Behm, F. M., and Rose, J. E. (2010). Genome-wide association for smoking cessation success in a trial of precessation nicotine replacement. *Mol. Med.* 16 (11–12), 513–526. doi:10.2119/molmed.2010.00052

Uhl, G. R., Liu, Q. R., Drgon, T., Johnson, C., Walther, D., Rose, J. E., et al. (2008). Molecular genetics of successful smoking cessation: Convergent genome-wide association study results. *Archives General Psychiatry* 65 (6), 683–693. doi:10.1001/archpsyc.65.6.683

United States Public Health Service Office of the Surgeon General, National Center for Chronic Disease Prevention and Health Promotion (US) Office on Smoking and Health (2020). *Smoking cessation: A report of the Surgeon general*. Smoking cessation: A Report of the Surgeon general. Washington (DC): US Department of Health and Human Services.

US Food and Drug Administration (2016). Collection of race and ethnicity data in clinical trials | FDA. Retrieved April 4, 2023, Available at: https://www.fda.gov/regulatory-information/search-fda-guidance-documents/collection-race-and-ethnicity-data-clinical-trials.

US Food and Drug Administration (2022a). FDA takes important steps to increase racial and ethnic diversity in clinical trials | FDA. Retrieved April 4, 2023, Available at: https://www.fda.gov/news-events/press-announcements/fda-takes-important-steps-increase-racial-and-ethnic-diversity-clinical-trials.

US Food and Drug Administration (2022b). FDA updates and press announcements on nitrosamine in varenicline (chantix) | FDA. Retrieved November 19, 2022, Available at: https://www.fda.gov/drugs/drug-safety-and-availability/fda-updates-and-pressannouncements-nitrosamine-varenicline-chantix.

Verde, Z., Santiago, C., Rodríguez González-Moro, J., De Lucas Ramos, P., López Martín, S., Bandrés, F., et al. (2014). Are serotonergic system genes associated to smoking cessation therapy success in addition to CYP2A6. *Pharmacopsychiatry* 47 (1), 33–36. doi:10.1055/S-0033-1358393

Ware, J. J., Aveyard, P., Broderick, P., Houlston, R. S., Eisen, T., and Munafò, M. R. (2015). The association of rs1051730 genotype on adherence to and consumption of prescribed nicotine replacement therapy dose during a smoking cessation attempt. *Drug Alcohol Dependence* 151, 236–240. doi:10.1016/J.DRUGALCDEP.2015.03.035

Westmaas, J. L., and Langsam, K. (2005). Unaided smoking cessation and predictors of failure to quit in a community sample: Effects of gender. *Addict. Behav.* 30 (7), 1405–1424. doi:10.1016/j.addbeh.2005.03.001

Wilkes, S. (2008). The use of bupropion SR in cigarette smoking cessation. Int. J. COPD 3 (1), 45–53. doi:10.2147/copd.s1121

Williams, D. R., Mohammed, S. A., Leavell, J., and Collins, C. (2010). Race, socioeconomic status and health: Complexities, ongoing challenges and research opportunities. *Ann. N. Y. Acad. Sci.* 1186, 69–101. doi:10.1111/J.1749-6632.2009.05339.X

Williams, D. R., Priest, N., and Anderson, N. B. (2016). Understanding associations among race, socioeconomic status, and health: Patterns and prospects. *Health Psychol. Official J. Div. Health Psychol. Assoc.* 35 (4), 407–411. doi:10.1037/HEA0000242

Wong, C. A., Song, W. B., Jiao, M., O'Brien, E., Ubel, P., Wang, G., et al. (2021). Strategies for research participant engagement: A synthetic review and conceptual framework. *Clin. Trials Lond. Engl.* 18 (4), 457–465. doi:10.1177/17407745211011068

Xian, H., Scherrer, J. F., Madden, P. A. F., Lyons, M. J., Tsuang, M., True, W. R., et al. (2003). The heritability of failed smoking cessation and nicotine withdrawal in twins who smoked and attempted to quit. *Nicotine Tob. Res. Official J. Soc. Res. Nicotine Tob.* 5 (2), 245–254. doi:10.1080/1462220031000073667

Xu, K., Li, B., McGinnis, K. A., Vickers-Smith, R., Dao, C., Sun, N., et al. (2020). Genomewide association study of smoking trajectory and meta-analysis of smoking status in 842,000 individuals. *Nat. Commun.* 11 (1), 5302. doi:10.1038/s41467-020-18489-3

Xu, X., Shrestha, S. S., Trivers, K. F., Neff, L., Armour, B. S., and King, B. A. (2021). U.S. healthcare spending attributable to cigarette smoking in 2014. *Prev. Med.* 150, 106529. doi:10.1016/J.YPMED.2021.106529

Zanger, U. M., Klein, K., Saussele, T., Blievernicht, J., Hofmann, M. H., and Schwab, M. (2007). Polymorphic CYP2B6: Molecular mechanisms and emerging clinical significance. *Pharmacogenomics* 8 (7), 743–759. doi:10.2217/14622416.8.7.743

Zhang, H., De, T., Zhong, Y., and Perera, M. A. (2019). The advantages and challenges of diversity in pharmacogenomics: Can minority populations bring us closer to implementation? *Clin. Pharmacol. Ther.* 106 (2), 338–349. doi:10.1002/CPT.1491

Zhu, A. Z. X., Cox, L. S., Nollen, N., Faseru, B., Okuyemi, K. S., Ahluwalia, J. S., et al. (2012). CYP2B6 and bupropions smoking-cessation pharmacology: The role of hydroxybupropion. *Clin. Pharmacol. Ther.* 92 (6), 771–777. doi:10.1038/clpt.2012.186

Zhu, A. Z. X., Zhou, Q., Cox, L. S., Ahluwalia, J. S., Benowitz, N. L., and Tyndale, R. F. (2014a). Gene variants in CYP2C19 are associated with altered *in vivo* bupropion pharmacokinetics but not bupropion-assisted smoking cessation outcomes. *Drug Metabolism Dispos.* 42 (11), 1971–1977. doi:10.1124/dmd.114.060285

Zhu, A. Z. X., Zhou, Q., Cox, L. S., David, S. P., Ahluwalia, J. S., Benowitz, N. L., et al. (2014b). Association of CHRNA5-A3-B4 SNP rs2036527 with smoking cessation therapy response in African-American smokers. *Clin. Pharmacol. Ther.* 96 (2), 256–265. doi:10.1038/clpt.2014.88