#### Check for updates

#### OPEN ACCESS

EDITED BY Mirza Hasanuzzaman, Sher-e-Bangla Agricultural University, Bangladesh

#### REVIEWED BY

Ewa Joanna Hanus-Fajerska, University of Agriculture in Krakow, Poland Md Ahasanur Rahman, National Cancer Institute at Frederick (NIH), United States

\*CORRESPONDENCE Zainul Abideen Zuabideen@uok.edu.pk

RECEIVED 23 August 2022 ACCEPTED 20 March 2023 PUBLISHED 02 June 2023

#### CITATION

Abideen Z, Ansari R, Hasnain M, Flowers TJ, Koyro H-W, El-Keblawy A, Abouleish M and Khan MA (2023) Potential use of saline resources for biofuel production using halophytes and marine algae: prospects and pitfalls. *Front. Plant Sci.* 14:1026063. doi: 10.3389/fpls.2023.1026063

#### COPYRIGHT

© 2023 Abideen, Ansari, Hasnain, Flowers, Koyro, El-Keblawy, Abouleish and Khan. This is an open-access article distributed under the terms of the Creative Commons Attribution License (CC BY). The use, distribution or reproduction in other forums is permitted, provided the original author(s) and the copyright owner(s) are credited and that the original publication in this journal is cited, in accordance with accepted academic practice. No use, distribution or reproduction is permitted which does not comply with these terms.

# Potential use of saline resources for biofuel production using halophytes and marine algae: prospects and pitfalls

Zainul Abideen<sup>1\*</sup>, Raziuddin Ansari<sup>1</sup>, Maria Hasnain<sup>2</sup>, Timothy J. Flowers<sup>3</sup>, Hans-Werner Koyro<sup>4</sup>, Ali El-Keblawy<sup>5</sup>, Mohamed Abouleish<sup>6</sup> and Muhammed Ajmal Khan<sup>1</sup>

<sup>1</sup>Dr. Muhammad Ajmal Khan Institute of Sustainable Halophyte Utilization, University of Karachi, Karachi, Pakistan, <sup>2</sup>Department of Biotechnology, Lahore College for Women University, Lahore, Pakistan, <sup>3</sup>Department of Evolution Behaviour and Environment, School of Life Sciences, University of Sussex, Brighton, United Kingdom, <sup>4</sup>Institute of Plant Ecology, Research Centre for Bio Systems, Land Use, and Nutrition (IFZ), Justus-Liebig-University Giessen, Giessen, Germany, <sup>5</sup>Department of Applied Biology, College of Sciences, University of Sharjah, Sharjah, United Arab Emirates, <sup>6</sup>Department of Biology, Chemistry and Environmental Sciences, College of Arts and Sciences, American University of Sharjah, Sharjah, United Arab Emirates

There exists a global challenge of feeding the growing human population of the world and supplying its energy needs without exhausting global resources. This challenge includes the competition for biomass between food and fuel production. The aim of this paper is to review to what extent the biomass of plants growing under hostile conditions and on marginal lands could ease that competition. Biomass from salt-tolerant algae and halophytes has shown potential for bioenergy production on salt-affected soils. Halophytes and algae could provide a bio-based source for lignoceelusic biomass and fatty acids or an alternative for edible biomass currently produced using fresh water and agricultural lands. The present paper provides an overview of the opportunities and challenges in the development of alternative fuels from halophytes and algae. Halophytes grown on marginal and degraded lands using saline water offer an additional material for commercial-scale biofuel production, especially bioethanol. At the same time, suitable strains of microalgae cultured under saline conditions can be a particularly good source of biodiesel, although the efficiency of their mass-scale biomass production is still a concern in relation to environmental protection. This review summaries the pitfalls and precautions for producing biomass in a way that limits environmental hazards and harms for coastal ecosystems. Some new algal and halophytic species with great potential as sources of bioenergy are highlighted.

#### KEYWORDS

conservation, halophytes, microalgae, non-food biomass, salinity, sustainability

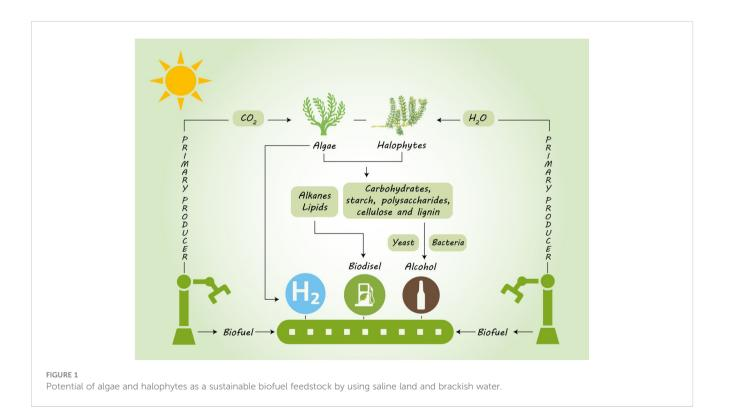
Abbreviations: Mha, Million ha; GHG, Greenhouse gas; PBR, Photo bioreactor; LEDs, Light emitting diodes; MUFAs, Multi-unsaturated fatty acids; PUFA, Poly unsaturated fatty acids; HABs, Harmful algal blooms; EPS, Extracellular polymeric substances; LCA, Life cycle analysis; LCC, Life cycle costing.

# **1** Introduction

There is a growing demand to feed the expanding human population and to supply its energy needs without exhausting the biological and physical resources of the planet. Besides food security, clean and renewable energy is also central to achieving at least 20% of the world's total energy use with renewable resources by 2020, and 32% by 2030. Field crops like sugarcane, corn, soybean and some cereals have so far been the major source of biofuel production, but their use is in direct conflict with their use as food crops (Wang et al., 2020b). Bioenergy production from unconventional non-edible resources offers significant potential as an alternative, but is not without consequences that need careful consideration from a range of environmental, social and economic perspectives (Hasnain et al., 2021). The consequences of bioenergy production depend on biomass conversion technology, types of lands used for annual crops, forest, grassland, or marginal land, the location and level of production, and how these factors integrate with or displace existing land use (Abideen et al., 2015b). This review is based mostly, but not exclusively, on a global scenario of climatic change, and the advantages and pitfalls of using algae and halophytes as non-food bioenergy crops with potential as sustainable bioenergy resources (Figure 1)

# 1.1 Sustainable alternative bioenergy technologies: advantages and disadvantages

The global population is expected to exceed nine billion by 2050, with the current demographic trends requiring an average annual increase of 44 million tons of food production (Bologna and Aquino, 2020). Achieving this goal is challenging because of the increasing threat of soil salinization and desertification, which are reducing the amount of arable land and crop yields. It is worth mentioning that nearly 98% of earth's water is saline (Li et al., 2020b), ~7-10% of the land surface is estimated as salt-affected (Zhang et al., 2020), and although the scourge of soil salinization is spreading worldwide, the situation is worse in arid and semiarid regions (Edrisi et al., 2020). For instance, India has 7 million ha (Mha) of saline lands, Bangladesh 1 Mha, Pakistan 3-6 Mha, and Australia 2 Mha (Rogers et al., 2020). The current estimate of 3 ha of arable land becoming infertile due to secondary salinization every minute indicates the gravity of the situation and a cause of concern requiring remedial steps (Farooqi et al., 2021). The acuteness of this problem is compounded by changes to the global climate that are expected to increase the frequency and severity of temperature extremes, drought in some places, and floods in other regions (Sharif et al., 2021), with adverse effects on crop production.



Energy from fossil fuels is important in sustaining human life on earth, but the long-term availability of coal, oil, and natural gas is uncertain and projected to last only until the middle of the next century (Meyer et al., 2017). In order to search for alternative fuels, numerous feedstocks have been identified. Plant-biomassbased feed stocks are consequently gaining momentum with different potential candidates; e.g. edible (first generation), nonedible (second generation) and various saline-irrigated (third generation) feedstocks (Abideen et al., 2014a). Plant-based firstgeneration biofuel feedstocks such as sugarcane, wheat, corn, rapeseed and soybean have been used extensively for this purpose, but their use faces opposition due to impacts on the human food chain, while second generation crops such as Miscanthus and Jatropha require land and water that are needed for food crops (Munir et al., 2021). Production of biofuels from biomass of plants that can grow in saline habitats has consequently emerged as an environmentally-friendly, practical and economical alternative (Abideen et al., 2012). Growth rates of halophytes produce similar yield with saline irrigation compared to conventional crops. For instance, using seawater irrigation of plants of Salicornia bigelovii yielded 10 to 20 ton/ha of biomass, equivalent to the yield from conventional crops (Christiansen et al., 2021).

Using salt-tolerant species offers an economic opportunity, as well as a possible mechanism to reduce greenhouse gas (GHG) emissions and enhance energy security without encroaching upon resources (arable land, fresh water) needed for crops for human consumption (Abideen et al., 2015b). Increasing the list of environmentally sustainable sources of biofuel by using feedstocks is a proactive soil-security concept necessary for offsetting land degradation and desertification. Similarly, use of algal biomass can enhance the biological and physical resources of the planet, increase the supply of non-crop biomass to produce clean and renewable energy (such as a feedstock for biodiesel) and help to secure food security by reducing the competition on field grown biomass. Algae are largely non-food resources which do not necessarily need arable land and good quality water as many algal strains grow in seawater (Abideen et al., 2020). In addition, algal production offers remarkably high growth rates leading, for example, to a generation of up to 15 times more oil production per ha than palm, rapeseed or Jatropha.

Halophytes and algae are alternative resources for biomass and could be used to reduce the food *via* fuel dilemma. While the practicalities of large-scale production are still questionable, solutions may even open the way for a win-win situation by reducing the problems of insufficient bioenergy supply, excessive greenhouse gas (GHG) emission and uncontrolled desertification. The question remains whether biofuel production fed by halophytes and algae can be maintained with long-term stability. This review focuses on the advantages and disadvantages of biofuel production from algae and halophytes. The review highlights the major advancements achieved through biofuel processing technology to enhance bioenergy production. Technical insights that help to maintain optimal operating parameters for successful operation of biofuel processing from algae and halophytes are summarized. The technology must overcome a number of hurdles before it can compete in the fuel market and be broadly deployed. These challenges include strain identification and improvement, both in terms of oil productivity and crop protection, nutrient and resource allocation and use and production of co-products to improve the economics of the entire system. As far as we are aware, there are no studies on a comparison of algae and halophytes as sustainable sources of energy. The mass-scale cultivation of these potential resources for bioenergy production can help to revolutionized world energy production while avoiding competition in land use for food production. In view of the current situation with the energy-water-food nexus and use of plants for bioenergy, the use of new non-food resources, such as halophytes and algae, requires evaluation. Halophytes and algal species are salt-tolerant organism that can prosper in sea or brackish waters and are feedstocks for fuel and food (fuel-food feedstocks) in developing countries. The suitability of these feedstocks is reviewed and recommendations and solution for their cultivation in saline agriculture highlighted. The aim of this article is to incentivize efficient saline agricultural biomass production. We elucidate the major challenges to the economic production of algal and halophytic biofuels at scale, and provide a focus for the scientific community to address the challenges of moving these feedstocks from promise to reality.

# 2 Algal biomass as biofuel feedstock

Algae, ranging from small, single-celled microalgae to multicellular macroalgae, occupy a variety of habitats from damp places to bodies of fresh or sea water [36-38] and present a wide range of species that could be cultivated. High oil content; in some cases almost 80% of cell weight, together with the high growth rates with biomass doubling in periods as short as 3.5 h have generated interest in using algae as biofuel feedstock (Jazie et al., 2020). Oil production from algae can exceed that from the oilseed crops such as rapeseed, canola (Petrie et al., 2020), Jatropha (Kumar et al., 2017) and karanja (Pongamia pinnata) (Tipirdamaz et al., 2020). Growing algae on a large scale has the benefit of removing greenhouse gases by consuming CO<sub>2</sub> for photosynthesis during growth (Gharbia et al., 2019). By utilizing their high photosynthetic ability, algae appear an attractive energy feedstock among renewable resources, for rapid generation of carbohydrates and lipids. There are, in addition, other possible benefits such as use for human food (albeit on a limited scale) or as a source of byproducts of commercial interest (Roostaei et al., 2018). Like other plants, growing algae requires optimizing water, nutrients, light, temperature and pH (Hasnain et al., 2023). The following issues require consideration and further research.

### 2.1 Culturing space

Availability of suitable land is the primary limiting factor for bioenergy development from algal feedstock The largest micro-algal commercial production unit covers 750 ha using an open pond system, but even this facility is insufficient to meet local biofuel demands (Randhir et al., 2020). Although, open ponds are easier to build and operate than closed systems, a large quantity of water is evaporated. Other constraints that limit algal production are: low light penetration, poor carbon dioxide diffusion from the atmosphere, inefficient stirring causing poor mass transfer, and contamination by microbes and other algal species (Talaei et al., 2020). Proper mixing systems are required if sedimentation is to be avoided and light utilization maximized (Fong-Lee et al., 2020). Closed systems such as photo bioreactors are used to overcome problems of open pond cultivation systems. A photo bioreactor (PBR) is a closed vessel and energy is supplied through electric lights (Zhao et al., 2021). PBRs are classified as flat plate, tubular or columnar on the basis of their illuminated surface and stirred, bubble-column or airlift depending on how mixing is achieved (Sero et al., 2020). So, a PBR should have a highly transparent surface, good uniform illumination, low mutual shading, quick mass transfer of carbon dioxide and oxygen and should attain high growth (Amaral et al., 2020).

# 2.2 Photobioreactor (PBR) design improvements (Data collection and modeling)

Experimental evaluation and consecutive model development are used to predict the behavior of actual and expected algal growth at different culturing conditions, which can be optimized *in situ* (Sheehan et al., 2020).

# 2.3 Light utilization and mixing of algal culture

As light is the source of energy, it needs optimization for biomass productivity (Munir et al., 2022). High productivity of algal culture requires annual average sunshine of 2,500-5,000 lux (its intensity, spectral quality and photoperiod), and temperatures in the range of 18-24°C. Flat plate PBRs are more efficient in utilizing sunlight than other PBRs because of their flat surface area. Light utilization can be optimized using panels of tubes and supplementary light from light emitting diodes (LEDs) using fiber optics (Alzahrani et al., 2020). About 1.5% photosynthetic efficiency has been achieved using the open pond method with 21 ton/ha algal productivity, while with tubular PBRs photosynthetic efficiency was 3% yielding 41 ton/ha algal biomass (Clements et al., 2020). The highest photosynthetic efficiency achieved with flat panel PBRs has been 5% with 64 ton/ha algal productivity (Negi et al., 2020). For naturally illuminated PBRs, the orientation with respect to the sun is highly critical if photosynthetic efficiency is to be maximized. To gain maximum light; at latitudes, above 35° N, an orientation of east/west is preferable over north/south for optimal algal productivity (Sivakaminathan et al., 2020). The effects of selfshading in PBRs are reduced by using thinner algal cultures. Circulation is an important step to maintain proper mixing of algal cells in suspension, remove thermal stratification, optimize the distribution of nutrients, boost gas-liquid mass transfer, and stop oxygen accumulation (El Shenawy et al., 2020). Moving algal cells

between the illuminated surfaces and dark regions to induce periodic light/dark cycles, is also very important for maximum growth (Alami et al., 2021). By using circulatory apparatus, with cultures of *Spirulina platensis*, 0.5 g/L/day algal cell productivity was obtained, which was assumed to be a high value by the researchers (Serrà et al., 2020).

Algae are an attractive energy source but important questions still exist about the sustainability of this technology on a large scale. Two particularly important questions concern the method of cultivation and the type of alga to be used. Resurreccion et al. (2012) combined elements of life cycle analysis (LCA) and life cycle costing (LCC) to evaluate open pond systems (OPs) and horizontal tubular photobioreactors for the cultivation of freshwater or brackish-to-saline water algae. According to the LCC, all four systems are currently financially unattractive investments, though OPs are less so than PBRs (Sun et al., 2019). Salt-tolerant species deliver better energy and GHG performance and higher profitability than fresh water species in both OPs and PBRs. Sensitivity analyses suggest that improvements in critical cultivation parameters (CO<sub>2</sub> utilization efficiency or algae lipid content), conversion parameters (anaerobic digestion efficiency) and market factors (costs of CO2, electricity, and sale prices for algae biodiesel) could alter these results (Muhammad et al., 2021).

## 2.4 Algal production cost

The overall production cost of algae depends on the selection of algal strain, type of PBR and of biomass production technology; a major cost is that of construction if the installation is large (Ma et al., 2017). The cost of production can be reduced by using flue gases instead of  $CO_2$ , which is very expensive, and using wastewater instead of adding minerals or nutrients to growth media (Roostaei et al., 2018). More than 150 ton/ha/year algal biomass can be produced with low labor costs, using flue gases as carbon source and wastewater as growth medium (Norsker et al., 2011). By using flat panel tubular PBRs, the production cost can be reduced to €0.70/kg or €0.68/kg as compared to open pounds where the cost cannot be reduced below €1.28/kg (Negi et al., 2020; Oostlander et al., 2020). Using arable land and good quality irrigation water is not advisable, but salt-affected/marginal land, including deserts, together with saline/waste water may be used subject to the availability of suitable strains of algae (Amiri and Ahmadi, 2020).

# 2.5 Growth conditions

Biofuel production depends upon optimizing growth conditions for any species. Good growth in open ponds can be achieved but, generally, not over a whole year, because of short days, low light intensity and temperature during winter, the more so in cold regions (Jacob et al., 2020). However, higher oil production under stressed than optimal conditions has been reported by some researchers (Juneja and Murthy, 2017; Bélanger-Lépine et al., 2018; Tan et al., 2020), but needs assessment. With photobioreactors, it is important that mixing is optimized so that algal cells are transferred between light and dark phases; this has allowed the successful use of very high light intensities (Severes et al., 2017). During photosynthesis, photons are used to synthesize biochemical components in the algae and in different light conditions, a change in photon flux can bring about a noteworthy change in the biochemical compositions of algal cells (Naira et al., 2020). A higher intensity or length of light energy triggers the accumulation of storage lipids (MUFAs) used in biodiesel production, while a lower intensity stimulates the accumulation of structural lipids (PUFA) (Brindhadevi et al., 2021). Carbohydrate content was enhanced from 16.3 to 22.4% in *Scenedesmus obliquus* by the exposure to high light intensity (Ho et al., 2017). Physicochemical properties of algae also change with increasing or decreasing temperature. Table 1 shows the effect of different light intensities and temperature on lipid content and fatty acid profile.

# 2.6 pH effects

Physiological and biochemical functions for optimal growth of most algal species require maintenance of neutral pH in the growth medium (Correa et al., 2020). The relationship between  $CO_2$ concentration and pH in algal growing system is complex (Alzahrani et al., 2020). Increasing internal  $CO_2$  concentration can lead to higher photosynthetic efficiency but it can also decrease pH; these two factors and their antagonism can alter algal physiology and biomass production. An increase in pH of

TABLE 1 The impact of variable light intensities, change of temperature and pH on lipid accumulation and fatty acid profiles on the basis of % dry weight.

Algae	Light intensities	Algae response	References
Chlorella vulgaris	2700 lx	lipid 19%	(Azizi et al., 2020)
	3300 lx	lipid 13%	
Chlorella vulgaris	24 h photoperiod	Lipid production increased	
Pavlova lutheri	High light intensities	Lipid production increased	
Isochrysis galbana, Nannochloropsis oculata	High light intensities	Lipid production increased	
Scenedesmus sp.	250–400 μmolm <sup>2</sup> s –1	Lipid production increased	
Isochrysis galbana	Shorter light/dark regime	PUFA's increased	
Selenastrum capricornutum	Dark treatment	Increase in 18:3 and decrease in 18:1	
Algae	Temperature (°C)	Response	References
Nannochloropsis oculata	Shift - 20 to 25	15% increase in total lipid	(Wei et al., 2015)
Chaetoceros sp.	25	16.8% increase in total lipid	
Ochromonas danica	15 to 30	Increase in total lipids	
Nannochloropsis oculata	> 30	Polar lipid increased	
Nitzschia laevis	15 to 23	TAG increased	(Touliabah et al., 2020
Dunaliella salina	30 to 12	UFA's increased	
Synechococcus Lividus	55 to 38	16:1 and 18:1 increased	
Selenastrum capricornutum	25 to 10	C 18:1 increased	
Algae	Optimal pH	Response	References
Chlorella sp.	8	Lipid content 23%	(Qiu et al., 2017)
C. vulgaris	7.5	53.43	
Chlorella protothecoides	6.5	3.75 g/l lipid yield	
Pavlova lutheri	8.0	35% lipid content	
Nannochloropsis salina	8.0-9.0	21.8	
T. suecica	9.0	lipid content increased	
Chlorella vulgaris	7.0, 8.0, 9.0, and 10.0.	No change	(Nouri et al., 2021)
	6.0, 7.0, 9.0	No change	
Chroococcus minor	9.0	22	
B. braunii	6.5	$2.2 \text{ gm}^{-2}/\text{d}$ lipid productivity	

growing media can be favorable for inactivation of harmful pathogens in open-type growth chambers, but can also inhibit growth (Almutairi and Toulibah, 2017). Growth medium pH above 9 generally creates difficulty for the utilization of  $HCO_3^-$  and  $CO_3^2$  for maintaining internal CO<sub>2</sub> although there are some resistant species that can survive at pH above 9, but at the cost of metabolic disturbances and compromises in productivity (Alami et al., 2021). In addition to low capacity to absorb internal CO<sub>2</sub>, elevated pH interferes with the cell's ability to maintain activity of carboxylation *via* Rubisco, which reduces photosynthetic rate (Li et al., 2020a).

High pH may convert ammonium ions to free ammonia which in quantities such as 34 and 51 gm<sup>3</sup> (at pH 9.5 and 20-25 C) inhibited the rate of photosynthesis in three micro-algal cultures by 50 and 90%, respectively (Galès et al., 2020). The presence of ammonia also creates problems in sunshine, especially during summer when light intensities may raise pH of the growing medium and ultimately inhibit photosynthesis. Elevated pH can also alter membrane transport processes, metabolic function and uptake of trace metals consequently affecting photosynthesis and growth of algae (Miyauchi et al., 2020). Under elevated pH, flocculation of some microalgal cultures can occur, negatively impacting light absorption, photosynthesis and nutrient uptake. If wastewater is being used for algal culture, pH above 8.3 has been reported to inhibit growth of aerobic bacteria: high pH tolerating algal strains can be used in high pH waste water for cultivation (Vadlamani et al., 2017).

#### 2.6.1 Water availability

The production of algal biomass, either in closed photobioreactors or open ponds, and its conversion to biofuels, consumes a considerable amount of water (Vu et al., 2020). The availability of fresh water is limited especially in areas where productivity of algae is potentially high - i.e. regions with high year-round solar radiation (Mayer et al., 2020). Algal growth and subsequent processing likely cause substantial water pollution (Rahman et al., 2020). High-value food crops have preference for cultivation with fresh water in arable lands, necessitating exploring the potential of biofuel feedstock from those species that can grow optimally and complete their life cycle in marginal/saline lands irrigated with low quality/brackish water (Fork et al., 2020). Table 2 shows the salt tolerance of algal strains.

Biological desalination is an innovative technology in which salts are absorbed by salt-tolerant organisms. For example, Scenedesmus obliquus is a fresh-water alga with a high tolerance of salts and the capacity to remove NaCl from (0.18- 1.4 g/L) when salinity increased from 2.8- 8.8 g/L (El-Katony and El-Adl, 2020). Salinity also enhances hydrocarbon content in algae: S. obliquus treated with 8.8 g/L NaCl increased its lipid content (21%) while removing 2.5 g/L NaCl and achieving the highest desalination rate (30%) within 30 min contact time (Wei et al., 2020). The rate of evaporation is another limiting factor in any open pond system and one that will increase when days are long and intensity of light is high in hot regions. The lost volume of water should be made up with fresh water but this might burden supply of this commodity if scarce (Prudkin-Silva et al., 2021). If fresh water is not added, the salinity of the medium may consequently rise to a level too high for growth of even highly salt-resistant strains. A solution may be found in frequent renewal of evaporated water which could, however, pose other problems, as any discharged saline water may still have unused nutrients (Khuram et al., 2019) such as phosphorus and nitrogen creating a disposal challenge downstream, a potential additional cost and raising questions about environmental sustainability. Use of wastewater as a source of water has been advocated to attain a double benefit of biofuel production as well wastewater treatment (Juneja and Murthy, 2017).

### 2.7 Nutrient requirements

The elemental composition of algae with empirical formula  $CH_{1.7}O_{0.4}N_{0.15}P_{0.0094}$  will generally fluctuate with environmental conditions and nutrient status of the strains and growth medium.

TABLE 2 Salinity and heat resistance and their interactive effect on growth responses of algae strains.

Algae species	Salinity levels	Temperature °C	Growth rates	References
Dunaliella tertiolecta	33 to 59 g/L	23	1.9696 g/L	(Morales-Sánchez et al., 2020)
Chaetoceros calcitrans	3%	30	0.28 μl/d	-
Chlorella sp.	2.5%	25	0.37 μl/d	(Gour et al., 2020)
Fucus vesiculosus.	5 psu	4-10	0.007 g/g.d	(Zamani-Ahmadmahmoodi et al., 2020)
	35 psu	15–20	0.024 g/g.d	_
Nannochloropsis oculata	15–55 g/L	26	0.078-0.282/d	_
Desmodesmus sp.	15 g/L	25	5.35 g/L	(Chen et al., 2020)
Ulva prolifera	14–32	5-32	10.6–16.7%/d	(Bews et al., 2021)
Hypnea cervicornis	25	20–25	5.37%/d	(Vo et al., 2020)
Shewanella sp.	0-7%	30	0.04 to 0.36 g/L	-
Chaetomorpha sp.	3.4-90.0	20.1-40.9	60%/d	

The essential nutrients (N, P, and in some cases Si) should be provided in adequate amounts for optimal growth (Tan et al., 2020). Approximately 50-80 kg of nitrogen and 5 kg of phosphorus are required to produce one ton of algal biomass. Commercial production of algal biofuels would hence need large quantities of these elements and maybe of other nutrients. For instance, if saline ground water is used, the medium may also require potassium. Algal biomass production under the circumstances can hence be competing with the edible plants for nutrient requirements (El-Katony and El-Adl, 2020). Moreover, production of fertilizers needed for algal growth is at an environmental cost due to use of energy and emission of considerable amounts of the greenhouse gases carbon dioxide, nitrous oxide and methane (Yuasa et al., 2020). It has been reported that ~45% energy input in algal culture is in the form of nitrogenous fertilizer; each kg of this fertilizer produced from natural gas, which is also depleting, generates about 2 kg of  $CO_2$ .

Phosphorus is not a renewable resource and, at current rates of mining, global phosphate rock reserves are likely to be finished in 50-100 years (Dubey and Dutta, 2020). Taking into consideration the nutrient requirements, which may vary with species, a study found that meeting the demand of algal bioenergy to substitute 5% of the fuel used annually for transportation in the United States would require 44-107% of the total nitrogen and 20-51% of the total phosphorus requirement of the country. In the natural ecosystem, the phosphorus and nitrogen requirements are met to a great extent by dead bodies of animals but in artificial systems these have to be supplemented at a cost to the purchaser. Wastewater can be used as a source of nutrients to attain a double benefit of biofuel production as well as wastewater treatment and pollutant removal (Juneja and Murthy, 2017). Acutodesmus obliquus culture consumed 175 mg/g/ day nitrogen and 1.5 mg/g/d phosphorus from swine wastewater having 5.2% salinity with 1923 mg/L/d chemical oxygen demand (El-Katony and El-Adl, 2020). At 11 ppt of salinity Picochlorum atomus nutrient uptake was four times higher than controls, 34 mg/ L/d uptake of nitrogen and 1.3-2.4 mg/L/day uptake of phosphate (Zhang et al., 2018). At 3.2% salinity, Spirulina platensis removed 80% nitrogen, 93% phosphate and 90% COD with 15.69, 1.03, and 90.24 mg/L effluent concentration respectively (Koech et al., 2020).

# 2.7.1 Improved growth capacity through increased photosynthetic efficiency

The production of any biofuel is dependent on the efficiency of the metabolic pathways that lead to accumulation of storage compounds, such as lipids and starch, as well as on the ability to produce large amounts of biomass rapidly. Experiments with smalland large-scale microalgal photobioreactors and molecular research in photosynthetic efficiency have revealed several factors that can limit biomass accumulation. One important consideration is the intensity of light at which a given strain of microalga reaches its maximum growth rate, which corresponds to the maximum photosynthetic efficiency and is usually around 200 to 400 µmol photons  $m^{-2} s^{-1}$  for most species (Lee et al., 2002). Light intensities above the maximum photosynthetic efficiency actually reduce the growth rate, a phenomenon known as photoinhibition. Photosynthetically active radiation intensities from sunlight can exceed 2,000  $\mu$ mol photons m<sup>-2</sup> s<sup>-1</sup> during midday. Consequently, most microalgae will not grow at maximum efficiency during most of the day.

Microalgae are considered great model organisms to study photosynthetic efficiency, and several attempts have been made to improve the photosynthetic efficiency and/or reduce the effects of photoinhibition on microalgal growth (Melis, 2009). Much of this work has been focused on reducing the size of the chlorophyll antenna or lowering the number of light-harvesting complexes to minimize the absorption of sunlight by individual chloroplasts. This approach may seem counterintuitive, but this strategy may have two positive effects; first, it permits higher light penetration in highdensity cultures and second, it can allow a higher maximum rate of photosynthesis due to the fact that the cells are less likely to be subjected to photoinhibition since their light-harvesting complexes absorb less light (Priyadharsini et al., 2022). Earlier, research relied on random mutagenesis strategies to generate mutants with fewer or smaller chlorophyll antennae, but a recent publication used an RNAi-based strategy to knock down efficiently both LHCI and LHCII in C. reinhardtii (Mussgnug et al., 2007). This strategy can most likely be applied to many different microalgae more easily than a random mutagenesis approach. It seems clear that manipulation of light-harvesting complexes can lead to increased biomass productivity under high light in controlled laboratory conditions. However, it remains to be seen how well these mutants will perform in larger-scale cultures with more varied conditions and perhaps with competition from wild invasive microalgal species. In one study of algal antenna mutants, no improvement in productivity was observed with outdoor ponds (Mussgnug et al., 2007). However, they also did not observe any improved productivity in laboratory cultures. With more research, it should become clear whether the current approach can be successfully applied to increase biomass production.

# 2.8 Pollution of land and aquatic system

Production of wastewater derived from many anthropogenic activities such as industry, agriculture and domestic use is a major environmental issue and a threat to water security. About half of the global waterbodies such as the lakes, rivers and seas have been contaminated by domestic and industrial wastewaters; it is essential to treat and remediate wastewater so that it could be recycled and reused (Aron et al., 2021). Discharge of residual nutrients from algal cultures could have a negative impact on land and aquatic systems and the natural flora of an area. Ecological consequences that can occur includes decrease in biodiversity, changes in species richness and altered fitness of other living organisms. Toxic discharge and accumulation may create problems for plant agriculture and restoration can be a costly long-term process, depending upon the extent of damage due to effluents (Liu et al., 2017). Introducing production of suitable algal strains that would scavenge harmful excess nutrients could, however, help in reversing the damage. For instance, algal turf scrubber (filtering device) can capture 70-100% of phosphorus runoff and 60-90% of nitrogen from manure

effluents (Aston et al., 2018). Wastewater from municipalities, agriculture and industry could provide cost-effective and sustainable support for the use of algae for biofuels (Tan et al., 2020) In addition, there is also potential for combining wastewater treatment, such as nutrient removal, with biofuel production. The following are three examples; at 35 g/L NaCl, *Potamocorbula laevis, A. nodosum* and *F. vesiculosus* accumulated copper from growing medium (Vo et al., 2020); in saline wastewater (2.6% salinity), by bio-assimilation and adsorption *Chlorella* sp. removed 99% of amoxicillin; and under 171 mM NaCl, *S. obliquus* biodegraded 93.4% of levofloxacin (Leng et al., 2020).

# 2.8.1 Environmental aspect of microalgae cultivation

Microalgae introduced into new environments also have the potential to become invasive species. There are an estimated 1–10 million algal species on earth, with the majority being microalgae (ElFar et al., 2022). Microalgae that are native or introduced to an area and become invasive are often referred to as harmful algal blooms (HABs). HABs are species of phytoplankton that cause negative effects on human health (through the production of toxins), impact living marine sources (wild and cultivated fish),

impact tourism and recreation of coastal waters (through 'red tides') and damage marine ecosystems by creating anoxic areas that kill marine life (Anton et al., 2019). There are approximately 80 toxic and 200 noxious microalgal species involved in HABs out of a total of 4000 described marine planktonic microalgae (Table 3). Research indicates that the rise in HABs shows the signs of a global epidemic (Zedler and Kercher, 2004). Whether this recognition is the result of an increase of scientific awareness of toxic algal species, utilization of coastal waters for aquaculture, cultural eutrophication of waters, unusual climatalogical conditions or the transport of dinoflagellates by ships ballast water or shellfish stock is unclear. The invasion patterns of microalgae are dependent on human vectors and subsequent adaptation of the algae to their new environment (Gressel et al., 2013). Anthropogenic nutrient enrichment of coastal areas has also been linked to HAB events around the world. Microalgal genera or species proposed for biofuel production that have had HAB incidents include Amphora, Nitzschia, Pseudo-nitzschia and Prymnesium parvum. It has been suggested that locating algal biofuel production plants close to seawater will remove the need for fresh water resources and increase their sustainability (Nyström, 2017). However there is little discussion on the ecological impacts resulting from an

TABLE 3 Organisms used for the removal of harmful algal blooms (HABs) from their populations.

Predatory bacteria	Mode of action	Major host	References
Bacillus sp.	Cell-to-cell contact mechanism	Aphanizomenon Flosaquae	(Jeon et al., 2017)
Bacillus sp.	Production of extracellular product	M. aeruginosa	
Bacillus cereus	Secretion of cyanobacteriolytic	Microcystis aeruginosa	
Bacillus sp.	Secretion of algalytic substance	Phaeocystis globosa	
Brachybacterium	Produce secondary metabolites	A. catenella	
Cytophaga	Direct contact	Microcystis aerugenosa	
F. flexilisi, F. sancti	Inhibition of glycolate dehydrogenase Electron transport & nitrogenase activity	Oscillatoria williamsii	
Bdellovibrio-like bacteria	Varese Penetration	Microcystis aeruginosa	
M. fulvus	Entrapment	Phormidium luridum	
Pseudomonas fluorescens	Indirect attack by alga-lytic substances	Heterosigma akashiwo	
Halobacillus sp.	Bio-flocculation	Microcystis aeruginosa	
Zoonplankton			
Daphnia ambigua	Grazing	Microcystis aeruginosa	(Richards,
Daphnia hyaline	Grazing	Chlorella	2019)
D. galeata	Grazing	Scenedesmus	
Cyclops sp.			
Eudiaptomus gracilis	Grazing	Chlorella	
Eudiaptomus gracilis	Grazing	Microcystis aeruginosa	
Cyclopoid copepods	Grazing	Anabaena, Microcystis and Planktothrix species	

(Continued)

#### TABLE 3 Continued

Predatory bacteria	Mode of action	Major host	Reference
Algae			
Ankistrodesmus falcatus	Bioflocculation	Chlorella vulgaris	(Jalgaonwala,
Scenedesmus obliquus	Bioflocculation	Chlorella vulgaris	2020)
Tetraselmis suecica	Bioflocculation	Neochloris oleoabundans	
Poterioochromonas	Grazing	Microcystis aeruginosa	
Fungi			
Trichaptum abietinum	Direct attack	Microcystis aeruginosa & Microcystis flosaquae	(Sun et al., 2018)
Lopharia spadicea	Direct attack	Microcystis aeruginosa	
Irpex lacteus, Trametes hirsute Trametes versicolor &Bjerkandera adusta	Direct attack	Microcystis aeruginosa	
Cyanophage			
SM-1	Species-specific interaction	M. aeruginosa	(Xu et al.,
SM-2	Species-specific interaction	M. aeruginosa	2020a)
Ma-LBP	Species-specific interaction	M. aeruginosa	
Cyanostyloviridae	Species-specific interaction	Lyngbya majuscule	
Ma-LMM01	Species-specific interaction	M. aeruginosa	
S-PM2	Species-specific interaction	Synechococcus	
MaMV-DC	Species-specific interaction	M. aeruginosa	
MaCV-L	Species-specific interaction	M. aeruginosa	
SAM-1	Species-specific interaction	Broader host range	
Myoviridae	Species-specific interaction	M. aeruginosa	
Siphoviridae	Bursts and virus lytic cycle	C. raciborskii	
Ma-LEP	Mechanical stiffness	M. aeruginosa	
Fish			
Hypophthalmichthys molitrix	Grazing	Microcystis aeruginosa	(Gu et al.,
Aristichthys nobilis	Grazing	Microcystis aeruginosa	2021)
Hyriopsis cumingii	Ingestion and digestion	Microcystis aeruginosa	
Oreochromisni loticus	Ingestion and digestion	Microcystis aeruginosa	

accidental introduction of a microalgal biofuel species into the surrounding environment. Table 4 shows the number of chemicals that are potentially toxic for water and human food materials. Documentation and more studies are required to protect wildlife from HABs, the effects of red tides and freshwater cyanobacterial blooms in the future (Müller et al., 2020). Reducing fertilizer use, improving animal waste control, and sewage treatment should also reduce the population of toxic algal blooms. Tables 5, 3 listed various methods to control harmful algal blooms from water water and other water resources.

# 2.9 Biomass to biofuel conversions

Algal cultures are very dilute in nature necessitating dewatering, to produce an algal cake that can be readily handled manually or mechanically for conversion to biofuel (Tables 6, 7 and Figure 2). However, dewatering is expensive if done by current methods, accounting for approximately 20-40% of the energy required (Tan et al., 2020). Currently, commercial dewatering methodologies include centrifugation, flocculation, coagulation, flotation and sedimentation. Other harvesting techniques such as

TABLE 4 Potential biotoxin producers and human health implications of algal biomass.

Algae	Toxins	Human health implication	References
Alexandrium catenella, A. minutum complex, A. ostenfeldii, A. tamarense	Saxitoxins, gonyautoxins	PSP	(Pang et al.,
Chattonella antiqua, C. marina	Breve-like	NSP	2017)
Coolia monotis	Uncertain	Uncertain	-
Dinophysis acuta, D. acuminata	Okadaic acid; dinophysis toxin 2 (DTX2); pectenotoxin 2	DSP	-
G. mikimotoi complex	Breve-like	NSP, respiratory distress	(Niu et al., 2021)
Gyrodinium galatheanum	Breve-like	NSP	-
Heterosigma akashiwo	Ichthyotoxic	Ass. with peppery taste	-
Ostreopsis siamensis	Uncertain	Uncertain	-
Prorocentrum lima	Okadaic acid; DTX1,4; diol esters	DSP	-
Protoceratium reticulatum	Yessotoxin	Uncertain	(Zingone
Pseudo-nitzschia australis, P. delicatissima, P. fraudulenta, P. multiseries, P. pseudodelicatissima, P. pungens, P. turgidula	Domoic acid	ASP	et al., 2020)
Fibrocapsa japonica	Ichthyotoxic	None	

TABLE 5 Various methods to control harmful algal blooms from water resources.

Methods	Techniques	Advantages	Limitations	References
Chemical methods	Metals (Fe, Cu, Ca & Al)	Low cost and High residence time	Toxicity against non-target species and Accumulation in the environment	(Li et al., 2020a)
	Photosensitizers (hydrogen peroxide, phthalocyanines and titanium dioxide)	Low cost and Degradability	Risky manipulation and Coloration	
	Herbicides (diuron, endothall, atrazine and simazine)	Low cost and High residence time	Release of toxins	
Physical methods	Ultrasound techniques	Low impact on ecosystems and Contamination free	To be confirmed at up-scaled levels	(Kong et al., 2019)
	UV irradiation	Eco-friendly and Contamination free	High energy consumption and To be confirmed at up-scaled levels	
	Membrane filtration technology	Well-established technology and High stability	High cost	
	Adsorption	Eco-friendly and Contamination free	Costly and To be confirmed at up-scaled levels	
Biology methods	Aquatic plants	Technically simple reactor	Affect biodiversity and Deteriorate eutrophication	(Zerrifi et al., 2018)
	Aquatic animals	User-friendly and Environmentally sound	It will not work in oxygen-poor conditions, Affect biodiversity and Poor efficiency	
Combined technologies	Microorganisms	High specificity and High efficiency	High cost and To be confirmed at up-scaled levels	(Park et al., 2019)
	Ultrasonic radiation and jet circulation to flushing	High efficiency	High cost and To be confirmed at up-scaled levels	
	Combination of uniform design with artificial neural network coupling genetic algorithm	High efficiency and Low cost	To be confirmed at up-scaled levels	

Species	Oil (%)	References
Soybean	20	(Giuffrè et al., 2020)
Palm oil	30	
Coconut	63	(Suryani et al., 2020)
Rapeseed	38	(Konur, 2021)
Sunflower	25	(Subașı et al., 2020)
Peanut oil	45	(Dun et al., 2019)
Olive oil	45	(Giuffrè et al., 2020)
Cottonseed	18	(Riaz et al., 2021)
Halophytes		
Salicornia bigelovii	30	(Zapata-Sifuentes et al., 2021)
Cressa cretica	23	(Afshari and Sayyed-Alangi, 2017)
Suaeda salsa	22	(Kefu et al., 2003)
Haloxylon stocksii	23	(Abbas et al., 2022)
Kosteletzkya virginica	30	(Ruan et al., 2008)
Atriplex rosea	13	(Abideen et al., 2015b)
Ricinus communis	55	(Salimon et al., 2010)
Descurainaia sophia	44	(Mokhtassi-Bidgoli et al., 2022)
Suaeda torreyana	25	(Arias-Rico et al., 2020)
Crithmum maritimum	40	(D'Agostino et al., 2021)
Algae		
Botryococcus braunii	25	(Cheng et al., 2013)
Chlorella sp.	28	(Munir et al., 2022)
Crypthecodinium cohnii	20	(Li et al., 2015)
Dunaliella salina	20	(Yilancioglu et al., 2014)
Nannochloropsis sp.	31	(Pal et al., 2011)
Neochloris oleoabundans	35	(Tao et al., 2019)
Nitzschia sp.	45	(Sahin et al., 2019)
Schizochytrium sp.	50	(Ren et al., 2014)

TABLE 6 Potential of different biofuels feedstocks on the basis of their oil vield for sustainable energy production.

electrophoresis, electro-flotation, and ultra-sonication are used less frequently but require either prohibitive quantities of energy or harmful chemicals (Almomani, 2020).

Filtration using a suction pump with a filter of some sort can be used for dewatering. The advantage over other methods is that algal suspensions of low density can be harvested with very high efficiency. The main problem is clogging of the filter by the algae being harvested (Cha et al., 2020); this has to be tackled by frequent backwashing. Dewatering by centrifugation uses a centrifugal force that is a few orders of magnitude higher than the force of gravity (Hua et al., 2020) but has to be stopped periodically (batch mode) for the solids to be removed (Kong et al., 2020). Efficiency and reliability of centrifugation techniques are high, but so are the operating costs often negating the efficiency of the method. If good quality algae are to be continuously produced, continuous centrifugation (by solid ejecting-type or nozzle-type disc centrifuges) is recommended. These centrifuges, which are suitable for all microalgae, can be cleaned easily and sterilized. However, their cost of operation needs be compared with the value of the end product (He et al., 2020). Harvesting micro-algal biomass by chemical coagulation and flocculation is the most economical of the methods available. The advantage of chemical coagulation/ flocculation is that large culture volumes can be collected and the methodology applied to a wide variety of species. Microalgal suspensions can be concentrated 20-100 times by this harvesting technique (Li et al., 2020c). Flocculation increases the effective size of the particles before dewatering and so reduces the energy cost. Coagulation/flocculation is generally followed by gravity sedimentation which is a low-cost method of harvesting microalgae. While coagulation involves adjusting the pH or adding an electrolyte, flocculation uses cationic polymers that are added to the broth (Pei et al., 2021). Liquid biphasic flotation system is a novel method of biomolecules extraction. The system is an integration of aqueous two-phase system with mass transfer mode of solvent sublation, which has been used in the downstream processing of microalgae biorefinery (Aron et al., 2022).

After harvesting, the dewatered cake is usually dried to improve the efficiency of the downstream processes (e.g., lipid extraction) (Najjar and Abu-Shamleh, 2020). Recent technologies have shown that biofuel production from algal biomass may not be energy efficient because the production process consumes more energy than that produced by combusting the resulting biofuel. The harvesting of small algae (usually between 10 and 30  $\mu m$  in diameter) is laborious and the cheaper press method of extracting oil from oilseed plants is not applicable with algae, which adds to the production cost (Saengsawang et al., 2020). Extraction of the substrates (lipids and sugars) also requires rupturing of the cell walls through an energy intensive process, depending on the algal strains (Dharmaprabhakaran et al., 2020). Lowering harvesting costs is thus important for the sustainable production of microalgal biomass. Optimizing the method of harvest depends on the characteristics of the alga and the nature of the end product. Harvesting half of algal biomass and allowing it to double again before each subsequent harvest has proven difficult to manage (Hirooka et al., 2020). To date, most of the techniques used to harvest algae have drawbacks, such as costs of operation that may be high, and low efficiencies producing a relatively poor quality product: mechanical processes involved in sedimentation, centrifugation, and filtration can result in cell rupture, leading to leakage of cell content and a low quality (Bošnjaković and Sinaga, 2020). It is suggested that microbes should be engineered to perform direct photosynthetic and conversion of carbon by

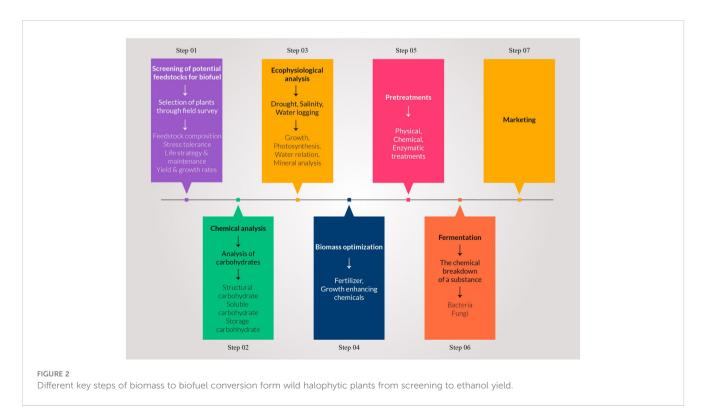
Species	Cellulose (%)	Hemicellulose (%)	Lignin (%)	References
Calotropis procera	12	11	5	(Narayanasamy et al., 2020)
Suaeda monoica	10	11	2	(Abideen et al., 2011)
Panicum virgatum	45	13	12	
Suaeda fruticose	8	21	4	(Abideen et al., 2012)
Phragmites karka	26	29	10	-
Arthrocnemum indicum	11	13	7	(Munir et al., 2020)
Sporobolus ioclados	15	30	2	-
Desmostachya bipinnata	26	24	6	(Abideen et al., 2022)
Urochondra setulosa	25	25	6	-
Aeluropus lagopoides	26	29	7	(Attia-Ismail, 2016)
Tamarix indica	12	24	3	-
Cenchrus ciliaris	22	23	7	(Zheng et al., 2007)
Eleusine indica	22	29	7	-
Salsola imbricate	9	18	2	(Abideen et al., 2011)
Lasiurus scindicus	24	29	6	

TABLE 7 List of halophytes used for lignocellulosic biomass cellulose, hemicellulose and lignin for bioethanol production.

efficient nutrients and light energy capturing to produced algal biofuel and other industrial product.

# 3 Biofuel production from halophytes

Halophytes appear an ecologically and economically feasible alternative to agricultural crops for biofuel production (Figure 2), especially in arid and semi-arid regions, because of their ability to survive in saline habitats and tolerate extremes of temperature, high irradiance, and scarcity of water (Halat et al., 2020). Table 8 and Figure 3 illustrate the biofuel properties generated from halophytes and glycophytes. Conversion of lignocellulosic biomass to ethanol has been widely studied in past decades. New technologies are being proposed for lignocellulosic ethanol production, which includes mild torrefaction (is a mild form of pyrolysis at temperatures



Species	Example	Cellulose	Hemicellulose	Lignin	References
Edible crops	Sugar beet	20.0	25.0	20.0	(Câmara-Salim et al., 2021; Turcios et al., 2021)
	Sunflower	25.0	17.0	17.0	
	Maize	33.8	25.4	8.6	
	Corn stover	38.0	28.0	7.0	
	Alfalfa	34.4	6.7	7.2	
Halophytes					
	Halopyrum mucronatum	37.0	28.7	5.0	[31-33]
	Panicum turgidum	28.0	28.0	6.0	
	Phragmites karka	26.0	29.0	10.3	
	Typha domingensis	26.3	38.7	4.7	
	Desmostachya bipinnata	26.7	24.7	6.7	

TABLE 8 Lignocellusic biomass (cellulose, hemicellulose and lignin composition of different plant feedstocks.

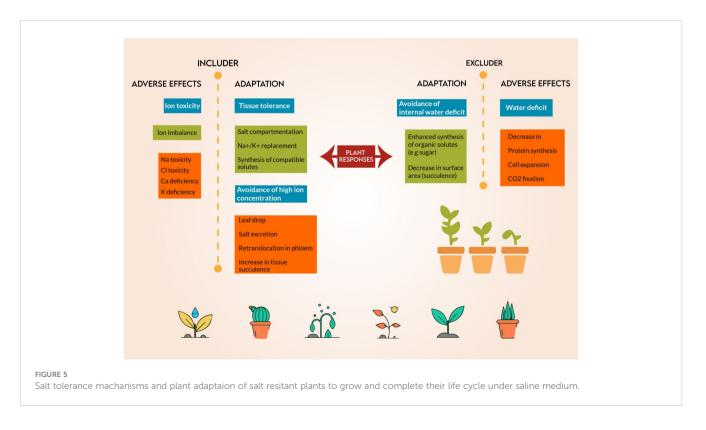
typically between 200 and 320°C). Different processing methods have also been proposed after a pretreatment step, which include separate hydrolysis and fermentation, simultaneous saccharification and fermentation, simultaneous saccharification and cofermentation and consolidate bioprocessing. In consolidate bioprocessing, lignocellulosic materials are depolymerized into sugars and simultaneously enzymes that convert the sugars to ethanol or other products (Zoghlami and Paës, 2019). Brethauer and Wyman (2010) achieved 67% ethanol yield by dilute acid pretreatment of wheat straw using natural strains of microbes. For ethanol production, organosolv pretreatment using ethanol is preferred, as the ethanol used is recovered during distillation, when the final pure product is obtained (Liu et al., 2019). Using plants has particular potential especially in areas where large populations of diverse halophytic species already grow and can be cultivated using saline water for irrigation without using existing arable lands or clearing forests to open new lands (Xu et al., 2020b). By providing a cover on barren lands, halophytes can reduce soil erosion and reduce greenhouse gases by Csequestration; some halophytes are potential sources of oil seeds (Abideen et al., 2015b); others have value in medicines and various other purposes (see Figure 4) (Abideen et al., 2012; Abideen et al., 2014b; Yasin Ashraf et al., 2020). Many perennial halophytic grasses produce enough lignocellulosic biomass under saline conditions to warrant conversion into biofuel (Munir et al., 2021). In our preliminary study, *Halopyrum mucronatum, Desmostachya* 

	Non Halophytes	Halophytes
	Soil degradation	Soil Protection
	Increase soil salinity	Decrease soil salinity
Environmental	Land Competition	No land competition
Factor	Increase the food prices	Decrease the food prices
	Reduce fresh water	Increase fresh water
	No utilization of saline land	Utilization of saline lands
Plant characters	Lignocellulosic biomass Lignin > 10 Mostly Annual Food biomass Low water use efficiency	Lignocellulosic biomass > Lignin < 10 Perennial Non food biomass Low budget (input) High water use efficiency
	Extensive cost of fertilizers	Less Fertilizer
	Pesticides and insecticides	Less pesticides and insectides
<mark>───</mark> Cost ──	High development cost	Low development cost
	Dependence on alien species	Dependence on local Species
	Narrow distribution of resources	Wide spread distribution



*bipinnata*, *Typha domingensis*, *Phragmites karka* and *Panicum antidotale* emerged as suitable bioethanol candidates among halophytic grasses of coastal region of Pakistan (Toqeer et al., 2018). These species show high growth rates reaching up to a meter in height in 4-5 weeks and therefore can compete with conventional edible biofuel crops (Tipnee et al., 2015). These halophytes not only accumulate high biomass but also contain

low lignin with high cellulose and hemicelluloses contents, which can make the hydrolysis of their biomass more efficient than that of the conventional biofuel crops (Table 8). Similarly halophytic plant species like *Salicornia fruticosa*, *Cressa cretica*, *Arthrocnemum macrostachyum*, *Alhagi maurorum*, *Halogeton glomeratus*, *Kosteletzkya virginica* and *Atriplex rosea* appear to be promising biodiesel candidates based on the quality and quantity of seed oil



14

(Abideen et al., 2015a). Further surveys are needed to identify other halophytes that have the potential to grow satisfactorily under saline/arid conditions and can be harvested for several years without replanting, thus making them more economical to grow than annual species. However, while producing biofuel from halophytes is attractive, halophytes will only serve as a supplement to existing sources and need research to solve various problems discussed below that might occur if adopted for industrial scale biofuel production. The steps of biofuel conversion from wild halophytic plants are described in detail in Figure 5.

#### Ecological constraints

Experimental and circumstantial evidence proves the advantages of halophytes over the present day glycophytic crops in tolerating salinity stress. However, systematic research on halophytes has gained momentum only during the last 40-50 years and shows wide diversity in growth response to salt. Some halophytic seeds may germinate better in the absence of salinity but as plants, many require salt for optimum growth (Flowers and Colmer, 2015): the optimal growth of a number of halophytes, particularly dicotyledonous species, was obtained in about 200 mM salinity (Flowers et al., 2010). Halophytic grasses like Halopyrum mucronatum, Aeluropus lagopoides, Sporobolus ioclados show higher growth under fresh than salt water conditions (Abideen et al., 2014a). Phragmites karka and other halophytic grasses like Phragmites australis, P. communis, Spartina maritima and Pennisetum clandestinum show reduced growth as the concentration of NaCl increases (Faustino et al., 2020). Arthrocnemum macrostachyum exhibited extreme salt resistance by surviving in up to 1000 mM NaCl salinity (Gulzar and Khan, 2008).

To survive in saline conditions, plants must adjust osmotically to the low water potentials of their growth media by accumulating solutes in their organs. On average, dicotyledonous halophytes have higher ion concentrations in their above-ground biomass than do monocotyledonous halophytes, of which the family with most salttolerant species is the Poaceae (Santos et al., 2016). Since efficient biomass saccharification and pyrolysis depends upon a low salt load in the foliage, salt tolerant grasses are more suitable than dicotyledonous halophytes because of their ability to restrict ion uptake at the root level and reduce salt buildup in above-ground parts (Wang et al., 2020a). But this advantage of being a better feedstock carries the associated trait of decreasing growth with increasing root zone salinity. Combining a salt excluder grass for use as biofuel feedstock and a salt accumulator in the same saline land to reduce root zone salinity may offer a partial remedy but needs further study (Huang et al., 2020). Responses to saline substrates need to be analyzed on all halophytic species with potential as sources of biofuel and to uncover the mechanism of salt resistance and ascertain the optimum level of salinity to improve productivity and identify suitable candidate(s) for use (Figure 3) (Lu et al., 2020). It is worth mentioning here that research on the improvement of salt tolerance of conventional crops for the benefit of mankind has been attempted over thousands of years but with little significant progress; work on the domestication of halophytes is still very limited (Yeo et al., 1990).

## 3.1 Availability of seeds

Availability of good quality seed is a basic requirement for plant production, which is critical in the case of halophytes because, unlike conventional crops, seeds of halophytes are rarely available commercially but have to be collected from the wild populations (Lombardi and Bedini, 2020). Availability, collection and multiplication of seed is labor intensive and costly (Bhatt et al., 2020). The role of the plant breeding industry is not only to produce adequate quantity of seeds but also bring desirable changes in its characteristics, keeping in consideration the end use (Munir et al., 2020). Support will be required for examining the quality and type of seed for a particular region. This will require capacity building of public institutes to produce breeder seeds and to conserve genetic resources in seed production as well as harmonization of policies and regulatory frameworks for large-scale planting. Very large nurseries are needed requiring technical know-how and this will involve cost. Tissue culture techniques may help to meet the demand, although information in this regard is scanty. If adopted, tissue culture techniques will require hands-on practical and consultative training for interested seed multipliers (Palchetti et al., 2020). Seed coating technology can modify seed shape and size with improve delivery to sites mainly for small-seeded plants and for seeds with complex morphology (Staples et al., 2020). Seed coating of P. spicata improves seedling emergence and growth in crusting soil as well as improving handling and sowing efficiency of small seeds such as those of Artemisia tridentata (Serpe et al., 2020).

## 3.2 Agronomy and cultural practices

Crop cultivation requires detailed information about best cultural practices for optimum yield, information that is available for most of our current conventional crops. However, such information is rarely available for halophytes (Hanus-Fajerska et al., 2020). Halophytes are substantially different from other agricultural crops in their morphology, growth habit, nutrition pattern and a proper understanding of various aspects of their cultivation is required if yields are to be maximized. For instance, detailed information is needed about the planting density for optimum growth, fertilizer requirement, irrigation scheduling and harvesting interval (Andreotti et al., 2020). Chemical testing of soil has long been an accepted agricultural management practice to assess soil fertility, and avoid excess fertilizer application or pollution of the environment especially in deserts with very deep water tables (Koyro, 2003). For coastal regions, this information is generally missing for halophytic plants including those meant for use as biofuel crops. Interpretations and fertility recommendations based on soil analyses and the information on cropping systems, tillage practices, soil texture and structure and manure use can contribute to increased efficiency of biomass production in saline

lands (Maciel et al., 2020). Currently, the amount of land devoted to growing crops for energy is only 0.19% of the world's total land area and only 0.5–1.7% of global agricultural land. The wasted saline land could be used for halophyte cultivation which can reduce land competition and freshwater resources so there will be no competition with the cultivated lands.

## 3.3 Knowledge of plant diseases

Losses from insects and diseases range from 9 to 16% in major field crops (rice, barley, wheat, maize, potato, soybean, cotton) (Ahmad et al., 2020) and are a significant constraint to crop production that stands between the rapidly growing world population and starvation. Research on diseases in halophytic plants is limited but needs to be pursued to find suitable control measures using methods available in conventional agriculture (Tıpırdamaz et al., 2020). The techniques of molecular biology may be helpful in analysis of gene expression for responses to different biotic and abiotic stresses and potential trade-offs. Seed coating with predator repellents can reduce seed consumption by rodents (Carter et al., 2020). Seeds coated with salicylic acid improved growth of Austrostipa scabra, Microlaena stipoides, and Rytidosperma geniculatum as well as survival. Biological control is a very promising strategy to control plant diseases. Coniothyrium minitans and Sporidesmium sclerotivorum are used to control diseases caused by Sclerotinia sp. Coniothyrium minitans based products are available in the European market (Patel et al., 2021). Pseudomonas fluorescens, which produces toxins or secondary metabolites such as siderophores, phenazines and cyanide, can be used against Gaeumannomyces graminis and Chalara elegans (Martin-Rivilla et al., 2020). However, there are no such examples for halophytes.

# 3.4 Variable seed germination and propagation

Halophytes are plants of saline habitats that grow under conditions with variable stress and may change their responses rapidly between seed germination and later growth. Germination at high salinity may provide an advantage of high seedling population to start with but subsequent growth and biomass yield may not necessarily reflect tolerance to salinity during seed germination (Becerra-Vázquez et al., 2020). Seed dormancy is an important means of delaying seed germination and initiating growth under suitable conditions. Many halophytic species do not, however, possess such elaborate systems because they naturally propagate through ramets and have no ecological compulsions for seed germination. Seed priming technology is used to reduce variability in seed germination rate with constant and rapid germination within populations (Banerjee and Roychoudhury, 2018). Seed dormancy is an important means of delaying seed germination and initiating growth under suitable conditions. Many halophytic species do not, however, possess such elaborate systems because they naturally propagate through ramets and have no ecological compulsions for seed germination. Seed priming technology is used to reduce variability in seed germination rate with constant and rapid germination within populations. Priming can provide resistance to heat, moisture and osmoticum stresses (salt) (Banerjee and Roychoudhury, 2018). Seed priming improves germination in *Guazuma ulmifolia*, *Albizia saman* (Ibrahim and Hawramee, 2019), *Cedrela odorata*, *Enterolobium cyclocarpum* (Becerra-Vázquez et al., 2020), *Swietenia macrophylla* and also the performance of *E. cyclocarpum* (Pedrini et al., 2020). Seed priming improved fast emergence in seeds of *Poa fendleriana* and *P. spicata* (66–82%), while the density of *P. spicata* seedlings was 2.9-3.8 fold higher than non-treated seeds (Madsen et al., 2018).

# 3.5 Invasive potential

Biological invasions are an increasingly important threat to biodiversity and ecosystem functioning and a major component of global change worldwide. In addition to affecting ecosystems and contributing to the extinction of native species, invasive non-native species can also cause major socio-economic damage. Many species that are currently invasive were introduced without proper study of after-effects and many spread providing usually small benefits to a sector of society but with harmful (often irreversible) environmental consequences. Once introduced and established in a new region, plant species, are extremely difficult to eradicate or control. Next generation biofuel crops, whose production demands large biomasses, have the potential to become problematic and costly invasive species that if alien for an area; need to be closely watched. Characteristics like wide environmental resistance, ease of establishment, ability to re-sprout when harvested, fast growth rate, low demand or good quality water are precisely the traits that predispose species to become invasive (Hussain et al., 2020); see Figure 3 for comparison or similarities in biofuels and non-invasive properties. For example Arundo donax, Phalaris arundinacea and Phragmites karka are fast growing C3 invasive species with tolerance to drought, salinity, and low-fertility soils (Abideen et al., 2012; Abideen et al., 2014a; Qasim et al., 2014). They should be targeted for cultivation in specific areas where they can flourish and produce lignocellulosic biomass without harming the ecosystem.

A prospect which is apparently yet to be examined is that harvesting biomass for conversion into biofuels could be used as a tool for controlling invasive species (Nayak et al., 2020). Imperata grasslands found in Indonesia could be harvested to provide biomass, and then exchanged with more productive crops (e.g. oil palm) or with native biomass feedstocks that are non-invasive. The major risk of this approach is that it could encourage planting and spread of invasive species (Duarte and Caçador, 2021). This risk could be reduced if it were managed specifically as a control strategy, with penalties for replanting. No attempt has been made to quantify actual, relative or potential invasiveness of terrestrial biofuel crops at an appropriate regional or international scale, and their planting continues to be largely unregulated. Scientist must assess ecological risks before suggesting a new biofuel crop, to avoid introducing an invasive species (Mao et al., 2020).

# 4 Comparison of algae vs halophytes as biofuel candidates: a summary

In spite of harmful environmental consequences, fossil fuels continue to be used extensively in our daily life. The recent discovery of alternate energy sources such as shale oil have raised confidence in the continued availability of fossil resources. This optimism has been strengthened further by access to deposit sites previously considered difficult to reach. Technological improvements, coupled with general inflation in prices, have been an impetus for pumping oil from depths previously uneconomical to drill. However, there are still forecasts that these developments will only delay the inevitable loss of supply for which there is need to explore other sources of energy like nuclear, wind, solar, tidal, plant biomass as potential alternates.

Commercial interest with the rising awareness for environmental and energy issues are strong catalysts for producing biofuels from non-food resources. Halophytes and algae may be suitable options for this purpose because they do not need arable land and the freshwater required for growing food crops - with additional benefit of carbon sequestration and removing greenhouse gases (GHG) from the atmosphere by consuming CO<sub>2</sub> for photosynthesis during growth. The seed germination dynamics and growth of halophytes are rarely well documented but there are examples where substantial improvement in growth can be achieved by applying different growth promoting agents such as biochip, compost and growth promoting bacteria. In the case of algae, there are a few studies that help in improvement of growth parameters; dry biomass accumulation is key factor. The major advantage that growing algae has over halophytes is the faster growth rate of the former than the latter, achieved with lower nutrient requirements. Halophytes need at least one month to establish their seedling in the saline soil. After establishment they can achieve fast growth, but seed is only produced once, or rarely twice, a year. The smaller seed size of most halophytes compared with glycophytes can reduce the efficiency of biodiesel production in halophytes compare to algal blooms. However, the feedstock from halophytes could be a good source of bioethanol production compared to algae. Halophytes can produce leaf and shoot biomass on large scale and their biomass saccharification and fermentation could give more sustainable bioethanol than other bioenergy resources including algal biomass. The cultivation of halophytes for biofuel on otherwise saline barren lands could develop the use of non-agricultural lands for industrial application, although the potential for invasiveness needs care. The pond system of cultivation of algal biomass can raise environmental problems due eutrophication following discharge of nutrient-rich water to the local water resources. The exploitation of algal biomass directly from the ocean can disturb the food web, nutrient cycling and cause ecosystem damage.

The technology of converting biofuels from non-food options is potentially sound but it is not ready for instant application and needs a cautious approach with a number of obstacles to overcome before large scale adoption. The oil contents of algal biomass sounds very appealing but starting from identifying suitable algal strains and their growth optimization under particular conditions followed by subsequent processing involving harvesting, dewatering and conversion to the end product involves covering a long, tedious and underexplored terrain. Halophytes too have several problems that need to be assessed. Starting from the difficulty of availability of seed in adequate quantities for planting on a commercial scale to dearth of information about the cultural practices for optimum biomass yield and all the intermediary management steps; there are many questions. Without answers There are also many risks and uncertainties, such as variable germination, problems with propagation, plant diseases, scaling up, processing plant biomass, market demand and economic competition with bulk-produced raw materials from other conventional crops already being used. Cost effectiveness will be the prime consideration which will be compromised if halophytic plants are grown under artificially controlled conditions such as in a green house. Plants which are growing naturally near the coast or on inland degraded areas and producing suitable feedstock with saline irrigations is likely to be a better option as such systems have other important advantages like soil protection against wind and water erosion, enhancing biodiversity, creation of habitats for animals and mitigating environmental degradation.

# 5 Conclusions

In spite of projected shortages of energy and harmful environmental consequences of their production, fossil fuels continue to be used extensively in our daily life. Commercial interest with the rising awareness for environmental and energy issues are strong catalysts for the initiative of producing biofuels from nonfood resources. Halophytes and algae may be suitable options for this purpose because they do not need the arable land and freshwater required for growing food crops with additional benefit of removing greenhouse gases from the atmosphere by consuming CO<sub>2</sub> for photosynthesis during growth. Potential food value of both algae and halophytes is very limited at least for the time being - except, perhaps, the use of halophytes as high-value foods and animal feed. The facilities to produce biofuel other by products such as protein and other useful substances from the post processing residue can decrease the total cost of biofuel production. It is worth mentioning that while some algal strains contain suitable forms of carbohydrates that can be fermented to bioethanol, oil in adequate quantities can be obtained from oilseed halophytes for conversion into biodiesel.

# 6 Future prospects

The oil contents of algal biomass seem very appealing but starting from identifying suitable algal strains and their growth optimization under particular conditions and subsequent

10.3389/fpls.2023.1026063

processing involving harvesting, dewatering and conversion to the end product involves covering a long, tedious and underexplored terrain. The use of halophytes also has problems that need to be assessed. Starting from the poor availability of seed in adequate quantities for planting on a commercial scale to the dearth of information about the cultural practices for optimum biomass yield and all the intermediary management steps, there are many unanswered questions. There are also many risks and uncertainties such as variable germination, problems with propagation, plant diseases, processing plant biomass, market demand and economic competition with bulk-produced raw materials from other conventional crops. Cost effectiveness will be the prime consideration, which will be compromised if halophytic plants are grown under artificially controlled conditions such as in a greenhouse. Domestication of these plants can be initiated by screening collections for the best genotypes and detailed chemical analysis to judge their suitability for particular purposes. This article has highlighted some of the stumbling blocks that may lie on the way but there may be more bottlenecks to remove for successful adoption of this novel approach. It is also evident that biofuels will not meet the total demand but will only be part of the future energy mix of liquid fuel.

# Author contributions

ZA and RA: Conceptualization, Investigation, Formal analysis, Methodology, Writing – original draft. MH: Conceptualization, Investigation, Formal analysis, Methodology, Writing – original draft. TF, H-WK, AE-K, MA, and MAK: Supervision, Conceptualization, Resources, Writing – review and editing, Funding acquisition. MH: Supervision, Conceptualization, Resources, Writing – review and editing, Funding acquisition. MA: Formal analysis. MH: Formal analysis. ZA: Conceptualization, Investigation, Formal

# References

Abbas, S., Rasheed, A., Soriano, P., Estrelles, E., Gul, B., and Hameed, A. (2022). Moisture content and oxidative damage determine longevity of the seeds of potential cash crop halophyte *Haloxylon stocksii*. *Plant Biosyst. Int. J. Deal. all Asp. Plant Biol.* 156 (6), 1478–1484. doi: 10.1080/11263504.2022.2065378

Abideen, Z., Ansari, R., Gul, B., and Khan, M. A. (2012). The place of halophytes in pakistan's biofuel industry. *Biofuels* 3, 211–220. doi: 10.4155/bfs.11.158

Abideen, Z., Ansari, R., and Khan, M. A. (2011). Halophytes: potential source of ligno-cellulosic biomass for ethanol production. *Biomass Bioenergy* 35, 1818–1822. doi: 10.1016/j.biombioe.2011.01.023

Abideen, Z., Hameed, A., Koyro, H.-W., Gul, B., Ansari, R., and Khan, M. A. (2014a). Sustainable biofuel production from non-food sources-an overview. *Emirates J. Food Agric.* 26 (12), 1057–1066. doi: 10.9755/ejfa.v26i12.19107

Abideen, Z., Koyro, H.-W., Huchzermeyer, B., Ahmed, M. Z., Gul, B., and Khan, M. A. (2014b). Moderate salinity stimulates growth and photosynthesis of phragmites karka by water relations and tissue specific ion regulation. *Environ. Exp. Bot.* 105, 70–76. doi: 10.1016/j.envexpbot.2014.04.009

Abideen, Z., Koyro, H.-W., Huchzermeyer, B., Bilquees, G. U. L., and Khan, M. A. (2020). Impact of a biochar or a biochar-compost mixture on water relation, nutrient uptake and photosynthesis of *Phragmites karka*. *Pedosphere* 30, 466–477. doi: 10.1016/S1002-0160(17)60362-X

analysis, Methodology, Writing – original draft, Formal analysis. All authors contributed to the article and approved the submitted version.

# Funding

The work in this article was supported by the Open Access Program from the American University of Sharjah.

# Conflict of interest

The authors declare that the research was conducted in the absence of any commercial or financial relationships that could be construed as a potential conflict of interest.

# Publisher's note

All claims expressed in this article are solely those of the authors and do not necessarily represent those of their affiliated organizations, or those of the publisher, the editors and the reviewers. Any product that may be evaluated in this article, or claim that may be made by its manufacturer, is not guaranteed or endorsed by the publisher.

# Author disclaimer

This paper represents the opinions of the authors and does not mean to represent the position or opinions of the American University of Sharjah.

Abideen, Z., Koyro, H. W., Hussain, T., Rasheed, A., Alwahibi, M. S., Elshikh, M. S., et al. (2022). Biomass production and predicted ethanol yield are linked with optimum photosynthesis in *Phragmites karka* under salinity and drought conditions. *Plants* 11, 1657. doi: 10.3390/plants11131657

Abideen, Z., Qasim, M., Rasheed, A., Adnan, M. Y., Gul, B., and Khan, M. A. (2015a). Antioxidant activity and polyphenolic content of phragmites karka under saline conditions. *Pakistan J. Bot.* 47, 813–818.

Abideen, Z., Qasim, M., Rizvi, R. F., Gul, B., Ansari, R., and Khan, M. A. (2015b). Oilseed halophytes: a potential source of biodiesel using saline degraded lands. *Biofuels* 6, 241–248. doi: 10.1080/17597269.2015.1090812

Afshari, A., and Sayyed-Alangi, S. Z. (2017). Antioxidant effect of leaf extracts from *Cressa cretica* against oxidation process in soybean oil. *Food Sci. Nutr.* 5, 324–333. doi: 10.1002/fsn3.396

Ahmad, F., Hameed, M., Ahmad, M. S. A., and Ashraf, M. (2020). Ensuring food security of arid regions through sustainable cultivation of halophytes. *Handb. Halophytes From Mol. to Ecosyst. Towar. Biosaline Agric.*, 1–21. doi: 10.1007/978-3-030-17854-3\_89-1

Alami, A. H., Alasad, S., Ali, M., and Alshamsi, M. (2021). Investigating algae for CO2 capture and accumulation and simultaneous production of biomass for biodiesel production. *Sci. Total Environ.* 759, 143529. doi: 10.1016/j.scitotenv.2020.143529

Almomani, F. (2020). Algal cells harvesting using cost-effective magnetic nanoparticles. Sci. Total Environ. 720, 137621. doi: 10.1016/j.scitotenv.2020.137621

Almutairi, A. W., and Toulibah, H. E. (2017). Effect of salinity and ph on fatty acid profile of the green algae *Tetraselmis suecica*. J. Pet. Environ. Biotechnol. 8, 3–8. doi: 10.4172/2157-7463.1000333

Alzahrani, E. O., El-Dessoky, M. M., and Dogra, P. (2020). Global dynamics of a cell quota-based model of light-dependent algae growth in a chemostat. *Commun. Nonlinear Sci. Numer. Simul.* 90, 105295. doi: 10.1016/j.cnsns.2020.105295

Amiri, R., and Ahmadi, M. (2020). Treatment of wastewater in sewer by *Spirogyra* sp. green algae: effects of light and carbon sources. *Water Environ. J.* 34, 311–321. doi: 10.1111/wej.12463

Andreotti, V., Solimeno, A., Rossi, S., Ficara, E., Marazzi, F., Mezzanotte, V., et al. (2020). Bioremediation of aquaculture wastewater with the microalgae *Tetraselmis suecica*: semi-continuous experiments, simulation and photo-respirometric tests. *Sci. Total Environ.* 738, 139859. doi: 10.1016/j.scitotenv.2020.139859

Anton, A., Geraldi, N. R., Lovelock, C. E., Apostolaki, E. T., Bennett, S., Cebrian, J., et al. (2019). Global ecological impacts of marine exotic species. *Nat. Ecol. Evol.* 3, 787–800. doi: 10.1038/s41559-019-0851-0

Arias-Rico, J., Macías-León, F. J., Alanís-García, E., Cruz-Cansino, N., del, S., Jaramillo-Morales, O. A., et al. (2020). Study of edible plants: effects of boiling on nutritional, antioxidant, and physicochemical properties. *Foods* 9, 599. doi: 10.3390/foods9050599

Aron, N. S. M., Chew, K. W., Ang, W. L., Ratchahat, S., Rinklebe, J., and Show, P. L. (2022). Recovery of microalgae biodiesel using liquid biphasic flotation system. *Fuel* 317, 123368.

Aron, N. S. M., Khoo, K. S., Chew, K. W., Veeramuthu, A., Chang, J.-S., and Show, P. L. (2021). Microalgae cultivation in wastewater and potential processing strategies using solvent and membrane separation technologies. *J. Water Process Eng.* 39, 101701. doi: 10.1016/j.jwpe.2020.101701

Aston, J. E., Wahlen, B. D., Davis, R. W., Siccardi, A. J., and Wendt, L. M. (2018). Application of aqueous alkaline extraction to remove ash from algae harvested from an algal turf scrubber. *Algal Res.* 35, 370–377. doi: 10.1016/j.algal.2018.09.006

Attia-Ismail, S. A. (2016). Nutritional and feed value of halophytes and salt tolerant plants. halophytic salt-tolerant feed. *impacts Nutr. Physiol. Reprod. Livest.*, 348–357.

Azizi, S., Bayat, B., Tayebati, H., Hashemi, A., and Pajoum Shariati, F. (2020). Nitrate and phosphate removal from treated wastewater by *Chlorella vulgaris* under various light regimes within membrane flat plate photobioreactor. *Environ. Prog. Sustain. Energy*, e13519.

Banerjee, A., and Roychoudhury, A. (2018). "Seed priming technology in the amelioration of salinity stress in plants," in Advances in seed priming (Springer), 81–93.

Becerra-Vázquez, Á.G., Coates, R., Sánchez-Nieto, S., Reyes-Chilpa, R., and Orozco-Segovia, A. (2020). Effects of seed priming on germination and seedling growth of desiccation-sensitive seeds from Mexican tropical rainforest. *J. Plant Res.* 133, 855–872. doi: 10.1007/s10265-020-01220-0

Bélanger-Lépine, F., Tremblay, A., Huot, Y., and Barnabé, S. (2018). Cultivation of an algae-bacteria consortium in wastewater from an industrial park: effect of environmental stress and nutrient deficiency on lipid production. *Bioresour. Technol.* 267, 657–665. doi: 10.1016/j.biortech.2018.07.099

Bews, E., Booher, L., Polizzi, T., Long, C., Kim, J.-H., and Edwards, M. S. (2021). Effects of salinity and nutrients on metabolism and growth of *Ulva lactuca*: implications for bioremediation of coastal watersheds. *Mar. pollut. Bull.* 166, 112199. doi: 10.1016/ j.marpolbul.2021.112199

Bhatt, A., Gairola, S., Carón, M. M., Santo, A., Murru, V., El-Keblawy, A., et al. (2020). Effects of light, temperature, salinity, and maternal habitat on seed germination of *Aeluropus lagopoides* (Poaceae): an economically important halophyte of arid Arabian deserts. *Botany* 98, 117–125. doi: 10.1139/cjb-2019-0096

Bologna, M., and Aquino, G. (2020). Deforestation and world population sustainability: a quantitative analysis. *Sci. Rep.* 10, 1–9. doi: 10.1038/s41598-020-63657-6

Bošnjaković, M., and Sinaga, N. (2020). The perspective of Large-scale production of algae biodiesel. *Appl. Sci.* 10, 8181. doi: 10.3390/app10228181

Brethauer, S., and Wyman, C. E. (2010). Continuous hydrolysis and fermentation for cellulosic ethanol production. *Bioresour. Technol.* 101, 4862–4874. doi: 10.1016/j.biortech.2009.11.009

Brindhadevi, K., Mathimani, T., Rene, E. R., Shanmugam, S., Chi, N. T. L., and Pugazhendhi, A. (2021). Impact of cultivation conditions on the biomass and lipid in microalgae with an emphasis on biodiesel. *Fuel* 284, 119058. doi: 10.1016/j.fuel.2020.119058

Brown, J. J. (2019). "Considerations for producing bioenergy from halophyte feedstocks," in *Biorefinery* (Springer), 657–668.

Câmara-Salim, I., Conde, P., Feijoo, G., and Moreira, M. T. (2021). The use of maize stover and sugar beet pulp as feedstocks in industrial fermentation plants–an economic and environmental perspective. *Clean. Environ. Syst.* 2, 100005. doi: 10.1016/j.cesys.2020.100005

Carter, S. K., Pilliod, D. S., Haby, T., Prentice, K. L., Aldridge, C. L., Anderson, P. J., et al. (2020). Bridging the research-management gap: landscape science in practice on public lands in the western united states. *Landsc. Ecol.*, 1–16. doi: 10.1007/s10980-020-00970-5

Cha, G., Choi, S., Lee, H., Kim, K., Ahn, S., and Hong, S. (2020). Improving energy efficiency of pretreatment for seawater desalination during algal blooms using a novel meshed tube filtration process. *Desalination* 486, 114477. doi: 10.1016/j.desal.2020.114477

Chen, Z., Shao, S., He, Y., Luo, Q., Zheng, M., Zheng, M., et al. (2020). Nutrients removal from piggery wastewater coupled to lipid production by a newly isolated self-flocculating microalga desmodesmus sp. PW1. *Bioresour. Technol.*, 302122806. doi: 10.1016/j.biortech.2020.122806

Cheng, P., Ji, B., Gao, L., Zhang, W., Wang, J., and Liu, T. (2013). The growth, lipid and hydrocarbon production of *Botryococcus braunii* with attached cultivation. *Bioresour. Technol.* 138, 95–100. doi: 10.1016/j.biortech.2013.03.150

Christiansen, A. H. C., Lyra, D. A., and Jørgensen, H. (2021). Increasing the value of *Salicornia bigelovii* green biomass grown in a desert environment through biorefining. *Ind. Crops Prod.* 160, 113105. doi: 10.1016/j.indcrop.2020.113105

Clements, C. S., Burns, A. S., Stewart, F. J., and Hay, M. E. (2020). Seaweed-coral competition in the field: effects on coral growth, photosynthesis and microbiomes require direct contact. *Proc. R. Soc B* 287, 20200366. doi: 10.1098/rspb.2020.0366

Correa, D. F., Beyer, H. L., Possingham, H. P., García-Ulloa, J., Ghazoul, J., and Schenk, P. M. (2020). Freeing land from biofuel production through microalgal cultivation in the Neotropical region. *Environ. Res. Lett.* 15, 94094. doi: 10.1088/ 1748-9326/ab8d7f

D'Agostino, G., Giambra, B., Palla, F., Bruno, M., and Badalamenti, N. (2021). The application of the essential oils of *Thymus vulgaris* l. and *Crithmum maritimum* l. as biocidal on two tholu bommalu indian leather puppets. *Plants* 10, 1508.

Dharmaprabhakaran, T., Karthikeyan, S., Periyasamy, M., and Mahendran, G. (2020). Combustion analysis of CuO2 nanoparticle addition with blend of *botryococcus braunii* algae biodiesel on CI engine. *Mater. Today Proc.* 33, 2874–2876. doi: 10.1016/j.matpr.2020.02.776

Duarte, B., and Caçador, I. (2021). Iberian Halophytes as agroecological solutions for degraded lands and biosaline agriculture. Sustainability 13, 1005. doi: 10.3390/su13021005

Dubey, D., and Dutta, V. (2020). "Nutrient enrichment in lake ecosystem and its effects on algae and macrophytes," in *Environmental concerns and sustainable development* (Springer), 81–126.

Dun, Q., Yao, L., Deng, Z., Li, H., Li, J., Fan, Y., et al. (2019). Effects of hot and coldpressed processes on volatile compounds of peanut oil and corresponding analysis of characteristic flavor components. *Lwt* 112, 107648. doi: 10.1016/j.lwt.2018.11.084

Edrisi, S. A., Tripathi, V., Chaturvedi, R. K., Dubey, D. K., Patel, G., and Abhilash, P. C. (2020). Saline soil reclamation index as an efficient tool for assessing restoration progress of saline land. *L. Degrad. Dev.* 

ElFar, O. A., Aron, N. S. M., Chew, K. W., and Show, P. L. (2022). "Sustainable management of algal blooms in ponds and rivers," in *Biomass, biofuels, biochemicals* (Elsevier), 431-444.

El-Katony, T. M., and El-Adl, M. F. (2020). Salt response of the freshwater microalga *Scenedesmus obliquus* (Turp.) kutz is modulated by the algal growth phase. *J. Oceanol. Limnol.* 38, 802–815. doi: 10.1007/s00343-019-9067-z

El Shenawy, E. A., Elkelawy, M., Bastawissi, H. A.-E., Taha, M., Panchal, H., kumar Sadasivuni, K., et al. (2020). Effect of cultivation parameters and heat management on the algae species growth conditions and biomass production in a continuous feedstock photobioreactor. *Renew. Energy* 148, 807–815. doi: 10.1016/j.renene.2019.10.166

Farooqi, Z. U. R., Ahmad, Z., Ayub, M. A., Umar, W., Nadeem, M., Fatima, H., et al. (2021). Threats to arable land of the world: current and future perspectives of land use. *Exam. Int. L. Use Policies Change Conflicts*, 186–209. doi: 10.4018/978-1-7998-4372-6.ch010

Faustino, M. V., Faustino, M. A. F., Silva, H., Silva, A. M. S., and Pinto, D. C. G. A. (2020). Lipophilic metabolites of *Spartina maritima* and *Puccinellia maritima* involved in their tolerance to salty environments. *Chem. Biodivers.* 17, e2000316. doi: 10.1002/cbdv.202000316

Flowers, T. J., and Colmer, T. D. (2015). Plant salt tolerance: adaptations in halophytes. Ann. Bot. 115, 327–331. doi: 10.1093/aob/mcu267

Flowers, T. J., Galal, H. K., and Bromham, L. (2010). Evolution of halophytes: multiple origins of salt tolerance in land plants. *Funct. Plant Biol.* 37, 604–612. doi: 10.1071/FP09269

Fong-Lee, N., Siew-Moi, P., Leong, L. B., Vineetha, K., Cheng-Han, T., Kian-Ted, C., et al. (2020). Optimised spectral effects of programmable LED arrays (PLA) s on bioelectricity generation from algal-biophotovoltaic devices. *Sci. Rep. (Nature Publ. Group)* 10 (1),16105.

Fork, M. L., Karlsson, J., and Sponseller, R. A. (2020). Dissolved organic matter regulates nutrient limitation and growth of benthic algae in northern lakes through interacting effects on nutrient and light availability. *Limnol. Oceanogr. Lett.* 5, 417–424. doi: 10.1002/lol2.10166

Galès, A., Triplet, S., Geoffroy, T., Roques, C., Carré, C., Le Floc'h, E., et al. (2020). Control of the pH for marine microalgae polycultures: a key point for CO2 fixation improvement in intensive cultures. *J. CO2 Util.* 38, 187–193. doi: 10.1016/ j.jcou.2020.01.019

Gharbia, H.B., Laabir, M., Mhamed, A.B., Gueroun, S. K. M., Yahia, M. N. D., Nouri, H., et al. (2019). Occurrence of epibenthic dinoflagellates in relation to biotic substrates and to environmental factors in southern Mediterranean (Bizerte bay and lagoon, tunisia): an emphasis on the harmful ostreopsis spp., Prorocentrum lima and Coolia monotis. Harm. Algae 90, 101704. doi: 10.1016/j.hal.2019.101704

Giuffrè, A. M., Capocasale, M., Macrì, R., Caracciolo, M., Zappia, C., and Poiana, M. (2020). Volatile profiles of extra virgin olive oil, olive pomace oil, soybean oil and palm oil in different heating conditions. *Lwt* 117, 108631. doi: 10.1016/j.lwt.2019.108631

Gour, R. S., Garlapati, V. K., and Kant, A. (2020). Effect of salinity stress on lipid accumulation in *Scenedesmus* sp. and *Chlorella* sp.: feasibility of stepwise culturing. *Curr. Microbiol.* 77 (5), 779-785,

Gressel, J., van der Vlugt, C. J. B., and Bergmans, H. E. N. (2013). Environmental risks of large scale cultivation of microalgae: mitigation of spills. *Algal Res.* 2, 286–298. doi: 10.1016/j.algal.2013.04.002

Gu, P., Li, Q., Zhang, W., Gao, Y., Sun, K., Zhou, L., et al. (2021). Biological toxicity of fresh and rotten algae on freshwater fish: LC50, organ damage and antioxidant response. *J. Haz. Mater.* 407, 124620. doi: 10.1016/j.jhazmat.2020.124620

Gulzar, S., and Khan, M. A. (2008). "Comparative salt tolerance of perennial grasses," in *Ecophysiology of high salinity tolerant plants* (Springer), 239-253.

Halat, L., Galway, M. E., and Garbary, D. J. (2020). Cell wall structural changes lead to separation and shedding of biofouled epidermal cell wall layers by the brown alga *Ascophyllum nodosum*. *Protoplasma* 257, 1319–1331. doi: 10.1007/s00709-020-01502-3

Hanus-Fajerska, E., Wiszniewska, A., Kamińska, I., and Koźmińska, A. (2020). Metallomic approach to enhance agricultural application of halophytes. *Handb. Halophytes From Mol. to Ecosyst. Towar. Biosaline Agric.*, 1–17. doi: 10.1007/978-3-030-17854-3\_82-1

Hasnain, M., Abideen, Z., Hashmi, S., Naz, S., and Munir, N. (2023). Assessing the potential of nutrient deficiency for enhancement of biodiesel production in algal resources. *Biofuels* 14 (1), 1–34.

Hasnain, M., Abideen, Z., Naz, S., Roessner, U., and Munir, N. (2021). Biodiesel production from new algal sources using response surface methodology and microwave application. *Biomass Convers. Biorefinery*. doi: 10.1007/s13399-021-01560-4

He, J., Hong, B., Lu, R., Zhang, R., Fang, H., Huang, W., et al. (2020). Separation of saturated fatty acids from docosahexaenoic acid-rich algal oil by enzymatic ethanolysis in tandem with molecular distillation. *Food Sci. Nutr.* 8, 2234–2241. doi: 10.1002/fsn3.1462

Hirooka, S., Tomita, R., Fujiwara, T., Ohnuma, M., Kuroiwa, H., Kuroiwa, T., et al. (2020). Efficient open cultivation of cyanidialean red algae in acidified seawater. *Sci. Rep.* 10, 1–12. doi: 10.1038/s41598-020-70398-z

Ho, S.-H., Shimada, R., Ren, N.-Q., and Ozawa, T. (2017). Rapid *in vivo* lipid/ carbohydrate quantification of single microalgal cell by raman spectral imaging to reveal salinity-induced starch-to-lipid shift. *Biotechnol. Biofuels* 10, 1–9.

Hua, L., Cao, H., Ma, Q., Shi, X., Zhang, X., and Zhang, W. (2020). Microalgae filtration using an electrochemically reactive ceramic membrane: filtration performances, fouling kinetics, and foulant layer characteristics. *Environ. Sci. Technol.* 54, 2012–2021. doi: 10.1021/acs.est.9b07022

Huang, J., Khan, M. T., Perecin, D., Coelho, S. T., and Zhang, M. (2020). Sugarcane for bioethanol production: potential of bagasse in Chinese perspective. *Renew. Sustain. Energy Rev.* 133, 110296. doi: 10.1016/j.rser.2020.110296

Hussain, M. I., Elnaggar, A., and El-Keblawy, A. (2020). Eco-physiological adaptations of *Salsola drummondii* to soil salinity: role of reactive oxygen species, ion homeostasis, carbon isotope signatures and anti-oxidant feedback. *Plant Biosyst. Int. J. Deal. all Asp. Plant Biol.*, 1–13.

Ibrahim, H. S., and Hawramee, o. (2019). Impact of acid scarification and cold mist stratification on enhancing seed germination and seedling early growth of *Albizia lebbeck* (L.) benth. *Mesopotamia J. Agric.* 47, 1–13. doi: 10.33899/magrj.2019.163175

Jacob, A., Ashok, B., Alagumalai, A., Chyuan, O. H., and Le, P. T. K. (2020). Critical review on third generation micro algae biodiesel production and its feasibility as future bioenergy for IC engine applications. *Energy Convers. Manage.*, 228, 113655.

Jalgaonwala, R. E. (2020). "Considering harmful algal blooms," in *Environmental change and sustainability* (IntechOpen).

Jazie, A. A., Abed, S. A., Nuhma, M. J., and Mutar, M. A. (2020). Continuous biodiesel production in a packed bed reactor from microalgae *Chlorella* sp. using DBSA catalyst. *Eng. Sci. Technol. an Int. J.* 23, 642–649. doi: 10.1016/j.jestch.2019.08.002

Jeon, H.-S., Park, S. E., Ahn, B., and Kim, Y.-K. (2017). Enhancement of biodiesel production in *Chlorella vulgaris* cultivation using silica nanoparticles. *Biotechnol. Bioprocess Eng.* 22, 136–141. doi: 10.1007/s12257-016-0657-8

Juneja, A., and Murthy, G. S. (2017). Evaluating the potential of renewable diesel production from algae cultured on wastewater: techno-economic analysis and life cycle assessment. *Aims Energy* 5, 239–257. doi: 10.3934/energy.2017.2.239

Kefu, Z., Hai, F., San, Z., and Jie, S. (2003). Study on the salt and drought tolerance of *Suaeda salsa* and *Kalanchoe claigremontiana* under iso-osmotic salt and water stress. *Plant Sci.* 165, 837–844. doi: 10.1016/S0168-9452(03)00282-6

Khuram, I., Muhammad, Z., Ahmad, N., Ullah, R., and Barinova, S. (2019). Green and charophyte algae in bioindication of water quality of the shah alam river (District peshawar, Pakistan). *Transylvanian Rev. Syst. Ecol. Res.* 21, 1–16. doi: 10.2478/trser-2019-0001

Koech, A. K., Kumar, A., and Siagi, Z. O. (2020). *In situ* transesterification of *Spirulina* microalgae to produce biodiesel using microwave irradiation. *J. Energy* 1-10. doi: 10.1155/2020/8816296

Kong, X., Ma, J., Le-Clech, P., Wang, Z., Tang, C. Y., and Waite, T. D. (2020). Management of concentrate and waste streams for membrane-based algal separation in water treatment: a review. *Water Res.* 183, 115969. doi: 10.1016/j.watres.2020.115969

Kong, Y., Peng, Y., Zhang, Z., Zhang, M., Zhou, Y., and Duan, Z. (2019). Removal of microcystis aeruginosa by ultrasound: inactivation mechanism and release of algal organic matter. *Ultrason. Sonochem.* 56, 447–457. doi: 10.1016/j.ultsonch.2019.04.017

Konur, O. (2021). "Rapeseed oil-based biodiesel fuels: a review of the research," in *Biodiesel fuels based edible nonedible feed. wastes, algae,* 497–514.

Koyro, H.-W. (2003). "Study of potential cash crop halophytes by a quick check system: determination of the threshold of salinity tolerance and the ecophysiological demands," in *Cash crop halophytes: recent studies* (Springer), 5–17.

Kumar, S., Jain, S., and Kumar, H. (2017). Process parameter assessment of biodiesel production from a jatropha–algae oil blend by response surface methodology and artificial neural network. *Energy sources Part A Recover. Util. Environ. Eff.* 39, 2119–2125.

Lee, J. W., Mets, L., and Greenbaum, E. (2002). "Improvement of photosynthetic CO 2 fixation at high light intensity through reduction of chlorophyll antenna size," in *Biotechnology for fuels and chemicals* (Springer), 37–48.

Leng, L., Wei, L., Xiong, Q., Xu, S., Li, W., Lv, S., et al. (2020). Use of microalgae based technology for the removal of antibiotics from wastewater: a review. *Chemosphere* 238, 124680. doi: 10.1016/j.chemosphere.2019.124680

Li, S., Hu, T., Xu, Y., Wang, J., Chu, R., Yin, Z., et al. (2020c). A review on flocculation as an efficient method to harvest energy microalgae: mechanisms, performances, influencing factors and perspectives. *Renew. Sustain. Energy Rev.* 131, 110005. doi: 10.1016/j.rser.2020.110005

Li, J., Niu, X., Pei, G., Sui, X., Zhang, X., Chen, L., et al. (2015). Identification and metabolomic analysis of chemical modulators for lipid accumulation in *Crypthecodinium cohnii. Bioresour. Technol.* 191, 362–368. doi: 10.1016/j.biortech.2015.03.068

Li, H., Watson, J., Zhang, Y., Lu, H., and Liu, Z. (2020a). Environment-enhancing process for algal wastewater treatment, heavy metal control and hydrothermal biofuel production: a critical review. *Bioresour. Technol.* 298, 122421. doi: 10.1016/jbiortech.2019.122421

Li, H., Yan, Z., Li, Y., and Hong, W. (2020b). Latest development in salt removal from solar-driven interfacial saline water evaporator: advanced designs and challenges. *Water Res.*, 115770. doi: 10.1016/j.watres.2020.115770

Liu, H., Lu, Q., Wang, Q., Liu, W., Wei, Q., Ren, H., et al. (2017). Isolation of a bacterial strain, acinetobacter sp. from centrate wastewater and study of its cooperation with algae in nutrients removal. *Bioresour. Technol.* 235, 59–69. doi: 10.1016/j.biortech.2017.03.111

Liu, C.-G., Xiao, Y., Xia, X.-X., Zhao, X.-Q., Peng, L., Srinophakun, P., et al. (2019). Cellulosic ethanol production: progress, challenges and strategies for solutions. *Biotechnol. Adv.* 37, 491–504. doi: 10.1016/j.biotechadv.2019.03.002

Lombardi, T., and Bedini, S. (2020). Seed germination strategies of Mediterranean halophytes under saline condition. *Handb. Halophytes From Mol. to Ecosyst. Towar. Biosaline Agric.* 1–19. doi: 10.1007/978-3-030-17854-3\_119-1

Lu, L., Chen, X., Zhu, L., Li, M., Zhang, J., Yang, X., et al. (2020). NtCIPK9: a calcineurin b-like protein-interacting protein kinase from the halophyte *Nitraria tangutorum*, enhances *Arabidopsis* salt tolerance. *Front. Plant Sci.* 11, 1112. doi: 10.3389/fpls.2020.01112

Ma, J., Wang, Z., Zhang, J., Waite, T. D., and Wu, Z. (2017). Cost-effective *Chlorella* biomass production from dilute wastewater using a novel photosynthetic microbial fuel cell (PMFC). *Water Res.* 108, 356–364. doi: 10.1016/j.watres.2016.11.016

Maciel, E., Domingues, P., Domingues, M. R. M., Calado, R., and Lillebø, A. (2020). Halophyte plants from sustainable marine aquaponics are a valuable source of omega-3 polar lipids. *Food Chem.* 320, 126560. doi: 10.1016/j.foodchem.2020.126560

Madsen, M. D., Svejcar, L., Radke, J., and Hulet, A. (2018). Inducing rapid seed germination of native cool season grasses with solid matrix priming and seed extrusion technology. *PloS One* 13, e0204380. doi: 10.1371/journal.pone.0204380

Mao, X., Zhang, Y., Wang, X., and Liu, J. (2020). Novel insights into salinity-induced lipogenesis and carotenogenesis in the oleaginous astaxanthin-producing alga *Chromochloris zofingiensis:* a multi-omics study. *Biotechnol. Biofuels* 13, 1–24. doi: 10.1186/s13068-020-01714-v

Martin-Rivilla, H., Garcia-Villaraco, A., Ramos-Solano, B., Gutierrez-Manero, F. J., and Lucas, J. A. (2020). Improving flavonoid metabolism in blackberry leaves and plant fitness by using the bioeffector *Pseudomonas fluorescens* n 21.4 and its metabolic elicitors: a biotechnological approach for a more sustainable crop. *J. Agric. Food Chem.* 68, 6170–6180. doi: 10.1021/acs.jafc.0c01169

Mayer, A., Tavakoli, H., Fessel Doan, C., Heidari, A., and Handler, R. (2020). Modeling water-energy tradeoffs for cultivating algae for biofuels in a semi-arid region with fresh and brackish water supplies. *Biofuels Bioprod. Biorefining* 14, 1254–1269. doi: 10.1002/bbb.2137

Melis, A. (2009). Solar energy conversion efficiencies in photosynthesis: minimizing the chlorophyll antennae to maximize efficiency. *Plant Sci.* 177, 272–280. doi: 10.1016/j.plantsci.2009.06.005

Meyer, N., Bigalke, A., Kaulfuß, A., and Pohnert, G. (2017). Strategies and ecological roles of algicidal bacteria. *FEMS Microbiol. Rev.* 41, 880–899. doi: 10.1093/femsre/fux029

Miyauchi, H., Okada, K., Fujiwara, S., and Tsuzuki, M. (2020). Characterization of CO2 fixation on algal biofilms with an infrared gas analyzer and importance of a spacerich structure on the surface. *Algal Res.* 46, 101814. doi: 10.1016/j.algal.2020.101814

Mokhtassi-Bidgoli, A., AghaAlikhani, M., and Eyni-Nargeseh, H. (2022). Effects of nitrogen and water on nutrient uptake, oil productivity, and composition of *Descurainia sophia. J. Soil Sci. Plant Nutr.* 22, 59–70. doi: 10.1007/s42729-021-00633-7

Morales-Sánchez, D., Schulze, P. S. C., Kiron, V., and Wijffels, R. H. (2020). Production of carbohydrates, lipids and polyunsaturated fatty acids (PUFA) by the polar marine microalga *Chlamydomonas malina* RCC2488. *Algal Res.* 50, 102016. doi: 10.1016/j.algal.2020.102016

Muhammad, G., Alam, M. A., Mofijur, M., Jahirul, M. I., Lv, Y., Xiong, W., et al. (2021). Modern developmental aspects in the field of economical harvesting and biodiesel production from microalgae biomass. *Renew. Sustain. Energy Rev.* 135, 110209. doi: 10.1016/j.rser.2020.110209

Müller, M. N., Mardones, J. I., and Dorantes-Aranda, J. J. (2020). Harmful algal blooms (HABs) in Latin America. Front. Mar. Sci. 7, 34. doi: 10.3389/fmars.2020.00034

Munir, N., Abideen, Z., and Sharif, N. (2020). Development of halophytes as energy feedstock by applying genetic manipulations. *All Life* 13, 1–10. doi: 10.1080/21553769.2019.1595745

Munir, N., Hasnain, M., Roessner, U., and Abideen, Z. (2021). Strategies in improving plant salinity resistance and use of salinity resistant plants for economic sustainability. *Crit. Rev. Environ. Sci. Technol.* 52 (12), 2150–2196.

Munir, N., Hasnain, M., Sarwar, Z., Ali, F., Hessini, K., and Abideen, Z. (2022). Changes in environmental conditions are critical factors for optimum biomass, lipid pattern and biodiesel production in algal biomass. *Biologia* 77 (11), 3099–3124. 1–26. doi: 10.1007/s11756-022-01191-8

Mussgnug, J. H., Thomas-Hall, S., Rupprecht, J., Foo, A., Klassen, V., McDowall, A., et al. (2007). Engineering photosynthetic light capture: impacts on improved solar energy to biomass conversion. *Plant Biotechnol. J.* 5, 802–814. doi: 10.1111/j.1467-7652.2007.00285.x

Naira, V. R., Das, D., and Maiti, S. K. (2020). A novel bubble-driven internal mixer for improving productivities of algal biomass and biodiesel in a bubble-column photobioreactor under natural sunlight. *Renew. Energy* 157, 605–615. doi: 10.1016/ j.renene.2020.05.079

Najjar, Y. S. H., and Abu-Shamleh, A. (2020). Harvesting of microalgae by centrifugation for biodiesel production: a review. *Algal Res.* 51, 102046. doi: 10.1016/j.algal.2020.102046

Narayanasamy, P., Balasundar, P., Senthil, S., Sanjay, M. R., Siengchin, S., Khan, A., et al. (2020). Characterization of a novel natural cellulosic fiber from *Calotropis gigantea* fruit bunch for ecofriendly polymer composites. *Int. J. Biol. Macromol.* 150, 793–801. doi: 10.1016/j.ijbiomac.2020.02.134

Nayak, S. S., Pradhan, S., Sahoo, D., and Parida, A. (2020). *De novo* transcriptome assembly and analysis of *Phragmites karka*, an invasive halophyte, to study the mechanism of salinity stress tolerance. *Sci. Rep.* 10, 1–12. doi: 10.1038/s41598-020-61857-8

Negi, S., Perrine, Z., Friedland, N., Kumar, A., Tokutsu, R., Minagawa, J., et al. (2020). Light regulation of light-harvesting antenna size substantially enhances photosynthetic efficiency and biomass yield in green algae. *Plant J.* 103, 584–603. doi: 10.1111/tpj.14751

Niu, X., Xu, S., Yang, Q., Xu, X., Zheng, M., Li, X., et al. (2021). Toxic effects of the dinoflagellate *Karenia mikimotoi* on zebrafish (Danio rerio) larval behavior. *Harm.* Algae 103, 101996. doi: 10.1016/j.hal.2021.101996

Norsker, N.-H., Barbosa, M. J., Vermuë, M. H., and Wijffels, R. H. (2011). Microalgal production-a close look at the economics. *Biotechnol. Adv.* 29, 24–27. doi: 10.1016/j.biotechadv.2010.08.005

Nouri, H., Mohammadi Roushandeh, J., Hallajisani, A., Golzary, A., and Daliry, S. (2021). The effects of glucose, nitrate, and pH on cultivation of *Chlorella* sp. microalgae. *Glob. J. Environ. Sci. Manage.* 7, 103–116.

Nyström, P. (2017). "Ecological impact of introduced and native crayfish on freshwater communities: European perspectives," in *Crayfish in Europe as alien species* (Routledge), 63–85.

Oostlander, P. C., van Houcke, J., Wijffels, R. H., and Barbosa, M. J. (2020). Microalgae production cost in aquaculture hatcheries. *Aquaculture* 525, 735310. doi: 10.1016/j.aquaculture.2020.735310

Pal, D., Khozin-Goldberg, I., Cohen, Z., and Boussiba, S. (2011). The effect of light, salinity, and nitrogen availability on lipid production by *Nannochloropsis* sp. *Appl. Microbiol. Biotechnol.* 90, 1429–1441. doi: 10.1007/s00253-011-3170-1

Palchetti, M. V., Llanes, A., Reginato, M., Barboza, G., Luna, V., and Cantero, J. J. (2020). Germination responses of lycium humile, an extreme halophytic *Solanaceae*: understanding its distribution in saline mudflats of the southern puna. *Acta Bot. Brasilica* 34, 540–548. doi: 10.1590/0102-33062020abb0034

Pang, M., Xu, J., Qu, P., Mao, X., Wu, Z., Xin, M., et al. (2017). Effect of CO2 on growth and toxicity of *Alexandrium tamarense* from the East China Sea, a major producer of paralytic shellfish toxins. *Harm. Algae* 68, 240–247. doi: 10.1016/j.hal.2017.08.008

Park, J., Son, Y., and Lee, W. H. (2019). Variation of efficiencies and limits of ultrasonication for practical algal bloom control in fields. *Ultrason. Sonochem.* 55, 8–17. doi: 10.1016/j.ultsonch.2019.03.007

Patel, D., Shittu, T. A., Baroncelli, R., Muthumeenakshi, S., Osborne, T. H., Janganan, T. K., et al. (2021). Genome sequence of the biocontrol agent *Coniothyrium minitans* conio (IMI 134523). *Mol. Plant-Microbe Interact.* 34, 222-225. doi: 10.1094/MPMI-05-20-0124-A

Pedrini, S., Balestrazzi, A., Madsen, M. D., Bhalsing, K., Hardegree, S. P., Dixon, K. W., et al. (2020). Seed enhancement: getting seeds restoration-ready. *Restor. Ecol.* 28, S266–S275. doi: 10.1111/rec.13184

Pei, X.-Y., Ren, H.-Y., and Liu, B.-F. (2021). Flocculation performance and mechanism of fungal pellets on harvesting of microalgal biomass. *Bioresour. Technol.* 321, 124463. doi: 10.1016/j.biortech.2020.124463

Petrie, J. R., Zhou, X.-R., Leonforte, A., McAllister, J., Shrestha, P., Kennedy, Y., et al. (2020). Development of a *Brassica napus* (Canola) crop containing fish oil-like levels of DHA in the seed oil. *Front. Plant Sci.* 11, 727. doi: 10.3389/fpls.2020.00727

Priyadharsini, P., Nirmala, N., Dawn, S. S., Baskaran, A., SundarRajan, P., Gopinath, K. P., et al. (2022). Genetic improvement of microalgae for enhanced carbon dioxide sequestration and enriched biomass productivity: review on CO2 bio-fixation pathways modifications. *Algal Res.* 66, 102810. doi: 10.1016/j.algal.2022.102810

Prudkin-Silva, C., Lanzarotti, E., Álvarez, L., Vallerga, M. B., Factorovich, M., Morzan, U. N., et al. (2021). A cost-effective algae-based biosensor for water quality analysis: development and testing in collaboration with peasant communities. *Environ. Technol. Innov.* 101479. doi: 10.1016/j.eti.2021.101479

Qasim, M., Abideen, Z., Adnan, M. Y., Ansari, R., Gul, B., and Khan, M. A. (2014). Traditional ethnobotanical uses of medicinal plants from coastal areas. *J. Coast. Life Med.* 2, 22–30.

Qiu, R., Gao, S., Lopez, P. A., and Ogden, K. L. (2017). Effects of pH on cell growth, lipid production and CO2 addition of microalgae *Chlorella sorokiniana*. *Algal Res.* 28, 192–199. doi: 10.1016/j.algal.2017.11.004

Rahman, A., Agrawal, S., Nawaz, T., Pan, S., and Selvaratnam, T. (2020). A review of algae-based produced water treatment for biomass and biofuel production. *Water* 12, 2351. doi: 10.3390/w12092351

Randhir, A., Laird, D. W., Maker, G., Trengove, R., and Moheimani, N. R. (2020). Microalgae: a potential sustainable commercial source of sterols. *Algal Res.* 46, 101772. doi: 10.1016/j.algal.2019.101772

Ren, L.-J., Sun, G., Ji, X.-J., Hu, X., and Huang, H. (2014). Compositional shift in lipid fractions during lipid accumulation and turnover in *Schizochytrium* sp. *Bioresour. Technol.* 157, 107–113. doi: 10.1016/j.biortech.2014.01.078

Resurreccion, E. P., Colosi, L. M., White, M. A., and Clarens, A. F. (2012). Comparison of algae cultivation methods for bioenergy production using a combined life cycle assessment and life cycle costing approach. *Bioresour. Technol.* 126, 298–306. doi: 10.1016/j.biortech.2012.09.038

Riaz, T., Iqbal, M. W., Mahmood, S., Yasmin, I., Leghari, A. A., Rehman, A., et al. (2021). Cottonseed oil: a review of extraction techniques, physicochemical, functional, and nutritional properties. *Crit. Rev. Food Sci. Nutr.* 63 (9), 1219–1237.

Richards, D. C. (2019). "Zooplankton assemblages in highly regulated Utah lake: 2015-2018," in *Prog. rep. to wasatch front water qual. counc* (Salt Lake City, UT: OreoHelix Consult. Vineyard, UT).

Rogers, M.-J. E., Craig, A. D., Colmer, T. D., Munns, R., Hughes, S. J., Nichols, P. G. H., et al. (2020). Suitable species for the reclamation and sustainability of saline land in southern Australia.

Roostaei, J., Zhang, Y., Gopalakrishnan, K., and Ochocki, A. J. (2018). Mixotrophic microalgae biofilm: a novel algae cultivation strategy for improved productivity and cost-efficiency of biofuel feedstock production. *Sci. Rep.* 8, 1–10. doi: 10.1038/s41598-018-31016-1

Ruan, C.-J., Li, H., Guo, Y.-Q., Qin, P., Gallagher, J. L., Seliskar, D. M., et al. (2008). Kosteletzkya virginica, an agroecoengineering halophytic species for alternative agricultural production in china's east coast: ecological adaptation and benefits, seed yield, oil content, fatty acid and biodiesel properties. *Ecol. Eng.* 32, 320–328. doi: 10.1016/j.ecoleng.2007.12.010

Saengsawang, B., Bhuyar, P., Manmai, N., Ponnusamy, V. K., Ramaraj, R., and Unpaprom, Y. (2020). The optimization of oil extraction from macroalgae, *Rhizoclonium* sp. by chemical methods for efficient conversion into biodiesel. *Fuel* 274, 117841.

Sahin, M. S., Khazi, M. I., Demirel, Z., and Dalay, M. C. (2019). Variation in growth, fucoxanthin, fatty acids profile and lipid content of marine diatoms *Nitzschia* sp. and *Nanofrustulum shiloi* in response to nitrogen and iron. *Biocatal. Agric. Biotechnol.* 17, 390–398. doi: 10.1016/j.bcab.2018.12.023

Salimon, J., Noor, D. A. M., Nazrizawati, A., and Noraishah, A. (2010). Fatty acid composition and physicochemical properties of Malaysian castor bean *Ricinus communis* l. seed oil. *Sains Malaysiana* 39.

Santos, J., Al-Azzawi, M., Aronson, J., and Flowers, T. J. (2016). eHALOPH a database of salt-tolerant plants: helping put halophytes to work. *Plant Cell Physiol*. 57 (1). doi: 10.1093/pcp/pcv155

Sero, E. T., Siziba, N., Bunhu, T., Shoko, R., and Jonathan, E. (2020). Biophotonics for improving algal photobioreactor performance: a review. *Int. J. Energy Res.* 44, 5071–5092. doi: 10.1002/er.5059

Serpe, M. D., Thompson, A., and Petzinger, E. (2020). Effects of a companion plant on the formation of mycorrhizal propagules in *Artemisia tridentata* seedlings. *Rangel. Ecol. Manage.* 73, 138–146. doi: 10.1016/j.rama.2019.09.002 Serrà, A., Artal, R., Garcia-Amoros, J., Gómez, E., and Philippe, L. (2020). Circular zero-residue process using microalgae for efficient water decontamination, biofuel production, and carbon dioxide fixation. *Chem. Eng. J.* 388, 124278. doi: 10.1016/j.cej.2020.124278

Severes, A., Hegde, S., D'Souza, L., and Hegde, S. (2017). Use of light emitting diodes (LEDs) for enhanced lipid production in micro-algae based biofuels. *J. Photochem. Photobiol. B Biol.* 170, 235–240. doi: 10.1016/j.jphotobiol.2017.04.023

Sharif, N., Munir, N., Hasnain, M., Naz, S., and Arshad, M. (2021). "Environmental impacts of ethanol production system," in *Sustainable ethanol and climate change* (Springer), 205–223.

Sheehan, C. E., Baker, K. G., Nielsen, D. A., and Petrou, K. (2020). Temperatures above thermal optimum reduce cell growth and silica production while increasing cell volume and protein content in the diatom *Thalassiosira pseudonana*. *Hydrobiologia* 847, 4233–4248. doi: 10.1007/s10750-020-04408-6

Sivakaminathan, S., Wolf, J., Yarnold, J., Roles, J., Ross, I. L., Stephens, E., et al. (2020). Light guide systems enhance microalgae production efficiency in outdoor high rate ponds. *Algal Res.* 47, 101846. doi: 10.1016/j.algal.2020.101846

Staples, T. L., Mayfield, M. M., England, J. R., and Dwyer, J. M. (2020). Comparing the recovery of richness, structure, and biomass in naturally regrowing and planted reforestation. *Restor. Ecol.* 28, 347–357. doi: 10.1111/rec.13077

Subaşı, B. G., Casanova, F., Capanoglu, E., Ajalloueian, F., Sloth, J. J., and Mohammadifar, M. A. (2020). Protein extracts from de-oiled sunflower cake: structural, physico-chemical and functional properties after removal of phenolics. *Food Biosci.* 38, 100749. doi: 10.1016/j.fbio.2020.100749

Sun, C.-H., Fu, Q., Liao, Q., Xia, A., Huang, Y., Zhu, X., et al. (2019). Life-cycle assessment of biofuel production from microalgae *via* various bioenergy conversion systems. *Energy* 171, 1033–1045. doi: 10.1016/j.energy.2019.01.074

Sun, R., Sun, P., Zhang, J., Esquivel-Elizondo, S., and Wu, Y. (2018). Microorganisms-based methods for harmful algal blooms control: a review. *Bioresour. Technol.* 248, 12–20. doi: 10.1016/j.biortech.2017.07.175

Suryani, S., Sariani, S., Earnestly, F., Marganof, M., Rahmawati, R., Sevindrajuta, S., et al. (2020). A comparative study of virgin coconut oil, coconut oil and palm oil in terms of their active ingredients. *Processes* 8, 402. doi: 10.3390/pr8040402

Talaei, M., Mahdavinejad, M., and Azari, R. (2020). Thermal and energy performance of algae bioreactive façades: a review. *J. Build. Eng.* 28, 101011. doi: 10.1016/j.jobe.2019.101011

Tan, X.-B., Meng, J., Tang, Z., Yang, L.-B., and Zhang, W.-W. (2020). Optimization of algae mixotrophic culture for nutrients recycling and biomass/lipids production in anaerobically digested waste sludge by various organic acids addition. *Chemosphere* 244, 125509. doi: 10.1016/j.chemosphere.2019.125509

Tao, R., Bair, R., Lakaniemi, A.-M., van Hullebusch, E. D., and Rintala, J. A. (2019). Use of factorial experimental design to study the effects of iron and sulfur on growth of *Scenedesmus acuminatus* with different nitrogen sources. *J. Appl. Phycol.*, 1–11. 32, 221–231.

Tipnee, S., Ramaraj, R., and Unpaprom, Y. (2015). Nutritional evaluation of edible freshwater green macroalga *Spirogyra varians*. *Emergent Life Sci. Res.* 1, 1–7.

Tipirdamaz, R., Karakas, S., and Dikilitas, M. (2020). Halophytes and the future of agriculture. Handb. Halophytes From Mol. to Ecosyst. Towar. Biosaline Agric., 1–15.

Toqeer, S., Qasim, M., Abideen, Z., Gul, B., Rasheed, M., and Khan, M. A. (2018). Chemical composition and antioxidant activity of seeds of various halophytic grasses. *J. Am. Oil Chem. Soc* 95, 1285–1295. doi: 10.1002/aocs.12099

Touliabah, H. E., Abdel-Hamid, M. I., and Almutairi, A. W. (2020). Long-term monitoring of the biomass and production of lipids by *Nitzschia palea* for biodiesel production. *Saudi J. Biol. Sci.* 27, 2038–2046. doi: 10.1016/j.sjbs.2020.04.014

Turcios, A. E., Cayenne, A., Uellendahl, H., and Papenbrock, J. (2021). Halophyte plants and their residues as feedstock for biogas production–chances and challenges. *Appl. Sci.* 11, 2746. doi: 10.3390/app11062746

Vadlamani, A., Viamajala, S., Pendyala, B., and Varanasi, S. (2017). Cultivation of microalgae at extreme alkaline pH conditions: a novel approach for biofuel production. *ACS Sustain. Chem. Eng.* 5, 7284–7294. doi: 10.1021/acssuschemeng.7b01534

Vo, H. N. P., Ngo, H. H., Guo, W., Chang, S. W., Nguyen, D. D., Chen, Z., et al. (2020). Microalgae for saline wastewater treatment: a critical review. *Crit. Rev. Environ. Sci. Technol.* 50, 1224–1265. doi: 10.1080/10643389.2019.1656510

Vu, H. P., Nguyen, L. N., Zdarta, J., Nga, T. T. V., and Nghiem, L. D. (2020). Bluegreen algae in surface water: problems and opportunities. *Curr. pollut. Rep.* 6, 105–122. doi: 10.1007/s40726-020-00140-w

Wang, S., Liu, S., Wang, J., Yokosho, K., Zhou, B., Yu, Y.-C., et al. (2020b). Simultaneous changes in seed size, oil content and protein content driven by

selection of SWEET homologues during soybean domestication. Natl. Sci. Rev. 7, 1776–1786. doi: 10.1093/nsr/nwaa110

Wang, J., Xiong, Y., Zhang, J., Lu, X., and Wei, G. (2020a). Naturally selected dominant weeds as heavy metal accumulators and excluders assisted by rhizosphere bacteria in a mining area. *Chemosphere* 243, 125365. doi: 10.1016/j.chemosphere.2019.125365

Wei, J., Gao, L., Shen, G., Yang, X., and Li, M. (2020). The role of adsorption in microalgae biological desalination: salt removal from brackish water using *Scenedesmus obliquus*. *Desalination* 493, 114616. doi: 10.1016/j.desal.2020.114616

Wei, L., Huang, X., and Huang, Z. (2015). Temperature effects on lipid properties of microalgae *Tetraselmis subcordiformis* and *Nannochloropsis* oculata as biofuel resources. Chin. J. Oceanol. Limnol. 33, 99-106. doi: 10.1007/s00343-015-3346-0

Xu, H., Liu, Y., Tang, Z., Li, H., Li, G., and He, Q. (2020a). Methane production in harmful algal blooms collapsed water: the contribution of non-toxic *Microcystis aeruginosa* outweighs that of the toxic variety. *J. Clean. Prod.* 276, 124280. doi: 10.1016/j.jclepro.2020.124280

Xu, Z., Shao, T., Lv, Z., Yue, Y., Liu, A., Long, X., et al. (2020b). The mechanisms of improving coastal saline soils by planting rice. *Sci. Total Environ.* 703, 135529. doi: 10.1016/j.scitotenv.2019.135529

Yasin Ashraf, M., Awan, A. R., Anwar, S., Khaliq, B., Malik, A., and Ozturk, M. (2020). Economic utilization of salt-affected wasteland for plant production: a case study from Pakistan. *Handb. Halophytes From Mol. to Ecosyst. Towar. Biosaline Agric.*, 1–24. doi: 10.1007/978-3-030-17854-3\_87-1

Yeo, A. R., Yeo, M. E., Flowers, S. A., and Flowers, T. J. (1990). Screening of rice (*Oryza sativa* l.) genotypes for physiological characters contributing to salinity resistance, and their relationship to overall performance. *Theor. Appl. Genet.* 79, 377–384. doi: 10.1007/BF01186082

Yilancioglu, K., Cokol, M., Pastirmaci, I., Erman, B., and Cetiner, S. (2014). Oxidative stress is a mediator for increased lipid accumulation in a newly isolated *Dunaliella salina* strain. *PloS One* 9, e91957. doi: 10.1371/journal.pone.0091957

Yuasa, K., Shikata, T., Ichikawa, T., Tamura, Y., and Nishiyama, Y. (2020). Nutrient deficiency stimulates the production of superoxide in the noxious red-tide-forming raphidophyte *Chattonella antiqua*. *Harm. Algae* 99, 101938. doi: 10.1016/j.hal.2020.101938

Zamani-Ahmadmahmoodi, R., Malekabadi, M. B., Rahimi, R., and Johari, S. A. (2020). Aquatic pollution caused by mercury, lead, and cadmium affects cell growth and pigment content of marine microalga, *Nannochloropsis oculata. Environ. Monit.* Assess. 192, 1–11. doi: 10.1007/s10661-020-8222-5

Zapata-Sifuentes, G., Preciado-Rangel, P., Guillén-Enríquez, R. R., Bernal, F. S., Holguin-Peña, R. J., Borbón-Morales, C., et al. (2021). Lipid and yield evaluation in *Salicornia bigelovii* by the influence of chitosan-IBA, in conditions of the Sonora desert. *Agronomy* 11, 428. doi: 10.3390/agronomy11030428

Zedler, J. B., and Kercher, S. (2004). Causes and consequences of invasive plants in wetlands: opportunities, opportunists, and outcomes. CRC. Crit. Rev. Plant Sci. 23, 431–452. doi: 10.1080/07352680490514673

Zerrifi, S. E. A., El Khalloufi, F., Oudra, B., and Vasconcelos, V. (2018). Seaweed bioactive compounds against pathogens and microalgae: potential uses on pharmacology and harmful algae bloom control. *Mar. Drugs* 16, 55. doi: 10.3390/md16020055

Zhang, Y. F., Li, Y. P., Sun, J., and Huang, G. H. (2020). Optimizing water resources allocation and soil salinity control for supporting agricultural and environmental sustainable development in central Asia. *Sci. Total Environ.* 704, 135281. doi: 10.1016/j.scitotenv.2019.135281

Zhang, L., Pei, H., Chen, S., Jiang, L., Hou, Q., Yang, Z., et al. (2018). Salinity-induced cellular cross-talk in carbon partitioning reveals starch-to-lipid biosynthesis switching in low-starch freshwater algae. *Bioresour. Technol.* 250, 449–456. doi: 10.1016/j.biortech.2017.11.067

Zhao, L., Peng, C., Zhang, J., and Tang, Z. (2021). Synergistic effect of microbubble flow and light fields on a bionic tree-like photobioreactor. *Chem. Eng. Sci.* 229, 116092. doi: 10.1016/j.ces.2020.116092

Zheng, Y., Pan, Z., Zhang, R., Labavitch, J. M., Wang, D., Teter, S. A., et al. (2007). "Evaluation of different biomass materials as feedstock for fermentable sugar production," in *Applied biochemistry and biotecnology* (Springer), 423–435.

Zingone, A., Escalera, L., Aligizaki, K., Fernández-Tejedor, M., Ismael, A., Montresor, M., et al. (2020). Toxic marine microalgae and noxious blooms in the Mediterranean Sea: a contribution to the global HAB status report. *Harm. Algae*, 101843.

Zoghlami, A., and Paës, G. (2019). Lignocellulosic biomass: understanding recalcitrance and predicting hydrolysis. *Front. Chem.* 7, 874. doi: 10.3389/ fchem.2019.00874