

UNIVERSITÄT HOHENHEIM



FZID Discussion Papers

CC Innovation and Knowledge

Discussion Paper 79-2013

TURKISH-GERMAN INNOVATION NETWORKS IN THE EUROPEAN RESEARCH LANDSCAPE

Irene Prostolupow Andreas Pyka Barbara Heller-Schuh

Universität Hohenheim | Forschungszentrum Innovation und Dienstleistung www.fzid.uni-hohenheim.de Discussion Paper 79-2013

Turkish-German Innovation Networks in the European Research Landscape

Irene Prostolupow Andreas Pyka Barbara Heller-Schuh

Download this Discussion Paper from our homepage: https://fzid.uni-hohenheim.de/71978.html

ISSN 1867-934X (Printausgabe) ISSN 1868-0720 (Internetausgabe)

Die FZID Discussion Papers dienen der schnellen Verbreitung von Forschungsarbeiten des FZID. Die Beiträge liegen in alleiniger Verantwortung der Autoren und stellen nicht notwendigerweise die Meinung des FZID dar.

FZID Discussion Papers are intended to make results of FZID research available to the public in order to encourage scientific discussion and suggestions for revisions. The authors are solely responsible for the contents which do not necessarily represent the opinion of the FZID.



Turkish-German Innovation Networks in the European Research Landscape

Irene Prostolupow, Andreas Pyka (University of Hohenheim), Barbara Heller-Schuh (Austrian Institute of Technology)

August 2013

Abstract: Research networks are regarded as channels for knowledge creation and diffusion and are thus essential for the development and integration of economies. In this paper we have a look at the long Turkish-German-migration history which should offer opportunities for both countries to benefit from brain circulation, transnational entrepreneurs and research networks. The present paper examines the structure of research networks of the European Framework Programmes (FP) that are established by joint participation of organizations in research projects, in particular German research organizations with Turkish participants in FP5 to FP7 in the knowledge-intensive technology fields ICT, Biotechnology and Nanoscience. A better understanding of these networks allows for improving the design of research projecties at national levels as well as at the EU level. The empirical examination of network properties reveals that the diverse networks show a range of similarities in the three technology fields in each FP such as the small-world properties. Moreover, our findings show that German actors play a specific role in most examined research networks with Turkish participation.

Keywords: Turkish-German-migration history, brain circulation, innovation networks, research networks, EU Framework Programmes, small-world characteristics, centrality measures.

1 Introduction

Innovation networks serve primarily as channels for knowledge creation and diffusion. Innovation networks offer access to scarce resources, create learning opportunities and are considered as means to share R&D costs as well as to cope with technological uncertainty. They are of particular importance for knowledge-intensive industries where the involved clients play a critical role in e.g. fast and new knowledge creation.¹ In addition, besides their role in creating learning opportunities and their impact on knowledge transfer, innovation networks are also important for the development and integration of economies. As Saxenian (2006) has shown, Silicon Valley has significantly benefited from 'transnational or commuting entrepreneurs' which transferred competences from the core to peripheral regions.² Thereby special innovation networks are created where knowledge is diffused that emerges due to local and international linkages of those transnational or commuting entrepreneurs.

Similar opportunities are offered in Europe by the Turkish-German-migration history where both economies may benefit from their long-lasting relation and brain circulation in innovation networks spanning actors from both countries.³ That is, Turkish commuting entrepreneurs may help their home country to overcome typical disadvantages⁴ of latecomer economies by their experience and ties to leading high-tech regions. As a side effect the Turkish-German innovation networks might support the European integration process. Simultaneously, like in the Silicon Valley case, the national frontiers bridging innovation networks transfer new knowledge into German innovation networks and diffuse market information of the highly dynamic Turkish economy.

An interesting case are European research networks created by the Framework Programmes (FPs) where since 1999 also Turkish actors are eligible to participate. A better understanding of these research networks in the European Research Area and in particular the specific relations between Turkish and German actors provides insights into the patterns of technology and knowledge transfer between Turkey and Germany. This in turn enables appropriate policy

¹ Cf. Buchmann, Pyka (2011, p. 468-469); Pyka (2011, p. 3).

 $^{^2}$ Transnational or commuting entrepreneurs are well educated people from Asia who left their home country due to poor economic or political conditions in order to study in the US. As soon as the home country's situation went better, those people moved back and founded knowledge-intensive companies benefiting from their experience and linkages with core, i.e. leading high-tech, regions [cf. Saxenian (2006); Sternberg et al. (2007, p. 1)].

³ Cf. Hartmann et al. (2012, pp. 1, 4).

⁴ Those are for instance linguistic and cultural skills, as well as weak (or missing) linkages with innovators who in turn have strong ties to global markets [cf. Saxenian (2006, p. 14); Sternberg et al. (2007, p. 1)].

designs in order to foster knowledge flows and thus enhance technological integration, development and mutual understanding.

In order to improve the understanding of these research networks, this paper deals with the following research questions and will thus contribute to the scarce information available on Turkish-German research networks of the EU FPs and their knowledge diffusion. In essence, it is of utmost interest to reveal whether there are specific patterns how Turkish actors find access to European research networks. Do German actors and the long-lasting Turkish-German relations play a specific role? Thereby it is assumed that Turkey connects with the most important actors in the EU (e.g. the German Fraunhofer Society)⁵ according to the preferential attachment phenomenon. Furthermore, also the intensity of connections between Turkish and other actors (in particular German ones) is of interest.

In the present paper research networks of the EU FPs are examined that are established by joint participation of organizations in EU funded research projects in which at least one Turkish organization participated in FP5, FP6 and FP7. The empirical analysis is restricted to knowledge-intensive technology fields such as Information and Communication Technologies (ICT), Biotechnology and Nanoscience, which stimulate collaborative innovation (Pyka, Saviotti 2005).

The remaining part of this paper is structured as follows: Section 2 introduces the methodological approach and provides the empirical setting before the descriptive features of the networks are examined in more detail. Focus is placed on exploratory social network analysis in section 3 that allows revealing structural and dynamic features of research networks with Turkish participation as well as the role and position of network members, putting emphasis on key German cooperation partners. Finally, section 4 summarizes key results and draws conclusions providing suggestions for future research.

2 Methodological approach and empirical setting

Before introducing and analyzing the network data, we introduce the formal and theoretical concepts, as well as the empirical setting. For this purpose, section 2.1 begins with the theoretical concepts of social network analysis, section 2.2 moves on introducing the data source implemented in this work, and finally, Section 2.3 presents descriptive results of the examined network data.

⁵ The Fraunhofer Society is the largest application-oriented research organization in Europe.

2.1 Theoretical concepts of social network analysis

Network formation

The networks are formed and expanded by joint participation of organizations in research projects funded within the FPs. Knowledge is diffused between organizations, and new knowledge can jointly be discovered. The single sub-networks are linked via participation of organizations in *different* projects forming a FP network. The bipartite graphs with the two sets of vertices, organizations and projects are drawn. These graphs are transformed to unipartite graphs where organizations are linked by undirected ties representing the joint participation of organizations in research projects.

The following paragraphs introduce important definitions of network metrics:

a) Size, density and degree of actors

Network size is determined by the number of vertices and ties which also determine the degree of connectivity of the network. Network size is important for the composition of social relations as it determines actor's resources for building connections within the network.⁶

The ratio of all present ties expressed as a proportion of all possible ties describes the *density* of a network. It may serve as an estimation about the intensity of knowledge flows among actors.⁷

The *degree of a node* represents the total number of ties linked to a vertex (total number of adjacent vertices) and measures the degree of interconnectedness of an actor.⁸

The above introduced properties deal primarily with actor's immediate connections, but social neighbors of an actor may be as well of interest, as they can be useful in certain environments.

b) Social distance and related concepts

Pairs of vertices are reachable via *paths*, i.e. a sequence of links connecting two vertices. Paths are used to determine the distance between nodes.⁹ The *geodesic distance* captures the shortest path between two vertices in the network. The average geodesic distance in a connected graph is defined as the *average* (or *characteristic*) *path length*. The characteristic path length indicates a network's interconnectedness, i.e. its efficiency in knowledge diffusion. Thus low values of path length imply that information or knowledge is diffused efficiently as only a few intermediaries

⁶ Cf. Izquierdo et al. (2006, p. 8).

⁷ Cf. Jansen (2003, p. 108).

⁸ Cf. Jansen (2003, pp. 94-96, p. 104); Izquierdo et al. (2006, p. 8).

⁹ Cf. Jansen (2003, p. 96), Izquierdo et al. (2006, p. 13).

have to be surpassed.¹⁰ The graph *diameter* is defined as the largest geodesic distance between any two vertices in a connected network.¹¹

c) Local structures in networks

The *clustering coefficient* assesses the degree to which vertices in a graph tend to group together (i.e. the extent to which the friends of my friends are also my friends). Formally, the clustering coefficient of a vertex is determined by the ratio of present links that connect the neighbors of a vertex to each other, to all possible links among these vertices. The clustering coefficient of the network is determined by the mean clustering coefficient of all vertices. It is a measure of local density of a network denoting how close organizations are through direct and indirect ties (Watts and Strogatz 1998).¹²

d) Centrality and power

One important property of a vertex is its position in the network. Vertex centrality allows identification and the ranking of vertices according to their importance. Central actors possess extensive relations to other actors; they are assumed to have greater access and control over resources and are thus associated with greater innovative activity.¹³ In the following three different centrality measures are presented which can be normalized to guarantee comparability across networks of different sizes.

(i) *Degree centrality* is a measure of prominence and power. It considers direct links of a vertex. Vertices with a high number of links are integrated stronger within a network and are therefore assumed to have many advantages: they are highly visible by others, can easily receive or diffuse information, or they may have better access to more resources.¹⁴

(ii) *Closeness centrality* takes into account the indirect ties of an actor, i.e. its reachability. It is defined as the inverse of the mean geodesic distance from one vertex to every other vertex, e.g. vertices having short distances from any other can obtain or spread new information more efficiently than more distant vertices. Higher closeness centrality scores indicate short distances. In the case of an only weak connected network, closeness centrality cannot be calculated since the distance between two disconnected vertices is infinite.¹⁵

¹⁰ Cf. Barabási et al. (2002, p. 594), Wasserman, Faust (1994, p. 107, p. 134).

¹¹ In case of a disconnected network the largest distance equals infinity [cf. Jansen (2003, p. 97)].

¹² Cf. Bornhold et al. (2003, p. 36); Heller-Schuh (2011, p. 28).

¹³ Cf. Wasserman, Faust (1994, p. 174); Jansen (2003, p. 131); Izquierdo et al. (2006, p. 25).

¹⁴ In undirected data vertices only differ from each other in the amount of connections they have.

¹⁵ Cf. Jansen (2003, p. 132); Wasserman, Faust (1994, pp. 184-186); Krogmann et al. (2011, p. 10).

(iii) Betweenness centrality examines the role of actors according to their importance as an intermediary within the network. Hence it may be interpreted as a measure of control of information flow, as actors lying on many shortest paths between actors, i.e. having high betweenness centrality, may act as gatekeepers without the necessity to maintain many direct ties. Hence actors with high betweenness centrality are important to diffuse information. As a consequence, information flows in networks with high scores of betweenness centrality are more likely to be disrupted through strategic behavior of one of the gatekeepers.¹⁶

Network centralization

Degree centralization of a network measures the variation in the degree of vertices as a proportion of the maximal possible degree variation of a network of the same size. Hence, it reflects the relative dominance of single actors in the network.¹⁷

Besides the discussed structural properties, real-world networks show certain common characteristics that also hold for networks of knowledge-intensive technology fields.

e) Network characteristics

Small-world

Large real-world networks may show surprisingly short average geodesics, which can be attributed to the origin of the small-world phenomenon. A short average path length allows each vertex to reach another one in a few "steps" only. Networks that show small-world characteristics together with a high clustering coefficient are called *small-world networks* (Watts and Strogatz 1998). Small-worlds perform well in knowledge creation and diffusion, hence, contributing to the overall efficiency of a network.¹⁸

Scale-free networks

Classical random networks assume complete randomness with respect to the establishment of new links. That is, vertices are linked to each other independent of the number of ties they already have, whereby the degree distribution follows a Poisson law. However, many large real-world networks have a highly skewed degree distribution, i.e. they follow a power-law and are referred to as *scale-free* networks. A high skewness indicates that the majority of vertices have only a small number of direct connections and only a few vertices possess many

¹⁶ Cf. Jansen (2003, p. 135f); Izquierdo et al. (2006, pp. 15-18); Wasserman, Faust (1994, pp. 189-191).
¹⁷ Cf. Jansen (2003, pp. 138-142); de Nooy et al. (2005, pp. 125-131).
¹⁸ Cf. Bornholdt et al. (2003, pp. 5-6); Roediger-Schulga et al. (2006, pp. 8-9).

ties. This leads to the assumption that actors act according to different preferences for vertices, suggesting that the probability is higher that a new vertex will link to another vertex which already has a high number of links. Thus, vertices with a high number of links get new connections at a higher rate which is also known as the *preferential attachment* phenomenon. Preferential attachment can explain the existence of a few actors having a high degree (hubs) and a large number of actors having a low degree.¹⁹ The power-law degree distribution is a property that has been identified in a wide range of different networks (e.g. the Internet, world wide web (WWW), and research collaborations based on co-authorship of papers) and holds as well for knowledge-intensive industry networks as shown by Barabási and Albert (1999). After the discussion of the theoretical background of the social network analysis, the next section is devoted to introduce the data analyzed in this work.

2.2 Data source and terminology

Our analysis focusses on joint research projects with the European FPs in different technology fields that were executed during three different time periods (FP5: 1992-2002), (FP6: 2002-2006), (first half of FP7: 2007-2010.03). The analysis is restricted to knowledge-intensive technology fields: Information and communication technologies (ICT), Biotechnology (Biotech) and Nanoscience (Nano).

The data source that has been implemented in this analysis is the latest version of the EUPRO database provided by the Austrian Institute of Technology (AIT). The EUPRO database contains comprehensive information on research projects funded by the EU FPs and its participating organizations.²⁰ EUPRO was developed by the AIT and is based on data of the CORDIS projects database. The EUPRO version 7.1.1 used in this analysis covers all projects from FP1 to FP7 until March 2010, which corresponds to the latest update of the database, hence, only the first half of the FP7 period is covered.²¹ CORDIS is a Community Research and Development Information Service of the European Union to support cooperation in European research and innovation projects. It contains information on all EU funded FP projects and project participants.²²

¹⁹ Cf. Barabási et al. (2002, pp. 599-600); Bornhold et al. (2003, pp. 6-7); Protogerou et al. (2007, p. 18).

²⁰ The information comprises, in particular, the project objectives, its achievements, project costs, total funding, start and end date, contract type, a standardized subject index, information on the call etc. Moreover information on participating organizations, their department, and contact person with contact details, organization type, and geographical location (NUTS2) are provided. More information is provided in Heller-Schuh et al. (2011, p. 21).

²¹ AIT retrieved the project data from CORDIS, cleaned, standardized and consolidated it into the EUPRO database [cf. Heller-Schuh et al. (2011, pp. 21-23)].

²² http://cordis.europa.eu/projects/home_en.html

For the present purpose of analysis, data from the EUPRO database was extracted that consists of joint research projects in which at least one Turkish organization participates. Data of the specific technology fields is thereby filtered as follows.

ICT:	All projects are selected of the programs IST (in FP5 and FP6) and ICT (in
	FP7).
Biotech:	All projects in FP5 to FP7 are selected containing 'biotech' in their subject
	index.
Nano:	In FP6 and FP7 all projects are selected of the programs 'NMP' (in FP6)
	and 'Nanoscience and Nanotechnology' (in FP7). ²³ In FP5 data was filtered
	containing 'nano' in the field 'other indexes'. Thereby three projects were
	found in FP5, but with no Turkish participation.

Terminology

The terminologies about different networks in the analyzed time frames are defined as follows: The *total* network in a specific Framework Program x and the technology field y is specified as FPx-y. If it is referred to a network *with Turkish participation* (TUR) the respective terminology is then FPx-y TUR. The technology field (sector) ICT is consequently expressed as:

FPx-ICTTotal network of the ICT sector in FPx, with x = 5, 6, 7.FPx-ICT TURICT network with Turkish participation in FP5, with x = 5, 6, 7.

Further, total networks of the technology fields Biotech and Nano are expressed as FPx-Biotech and FPx-Nano, respectively. Their counterparts with Turkish participation are defined as FPx-Biotech TUR and FPx-Nano TUR. Projects implemented in the respective technology field (ICT, Biotech or Nano) are referred to as 'ICT projects', 'Biotech projects' or 'Nano projects'. Projects containing Turkish participants are referred to as 'ICT projects with Turkish participants', and respectively for the other two technology fields.

2.3 Descriptive features of the examined networks

A first overview of projects and organizations in the different technology fields and FPs is presented in Table 1 including the share of Turkish participation. This will provide insights on the frequency of Turkish participation in FP projects.

²³ The subject index 'Nanoscience and Nanotechnology' was only introduced in FP7.

Technology-			Projects			Organizations						
field	FPx	Total	TUR	Share	Total	TUR	Share					
IST	FP5	2,520	18	0.7%	7,154	14	0.2%					
IST	FP6	1,224	56	4.6%	4,741	35	0.7%					
ICT	FP7	686	22	3.2%	2,557	12	0.5%					
Sum ICT		4,430	96	2.2%	11,254*	44*	0.4%					
Biotech	FP5	638	1	0.2%	1,263	1	0.1%					
Biotech	FP6	717	38	5.3%	2,954	33	1.1%					
Biotech	FP7	535	10	1.9%	1,355	11	0.8%					
Sum Biotech		1,890	49	2.6%	5,572*	45*	0.8%					
Nano	FP5	3	-	-	n.s.	-	-					
Nano	FP6	414	26	6.3%	2,589	24	0.9%					
Nano	FP7	239	18	7.5%	1,739	16	0.9%					
Sum Nano		653	44	6.7%	4,328*	40*	0.9%					

Table 1: Overview of projects (with and without Turkish participation) and organizations in the technology fields ICT, Biotech and Nano in FP5-FP7

Note: FP = Framework Program; TUR = 'with Turkish participation' (regarding projects) or Turkish (organizations). N.s. = not specified. *Total number of organizations over all FPs equals not to the sum of organizations over the single FPs as some organizations may participate in projects that go over several FPs.

Data for FP7 available until 03.2010

Source: Own illustration according to data of EUPRO/AIT.

According to the data in Table 1, ICT is the largest technology field with 4,430 projects (implemented from FP5 to FP7) followed by Biotech and Nano comprising 1,890 and 653 projects, respectively. It has to be noted that the number of projects in FP7 is lower compared to FP6 in all technology fields, which is due to the not fully covered time period of FP7 in the present data source as mentioned above. Moreover, FP6 experienced a significant increase in the average project size which has to be attributed to new policy instruments – Integrated Projects (IP) and Networks of Excellence (NoE) – implemented in FP6 intending to cope with fragmentation of research capabilities and establish the critical mass of expertise and resources. In addition, average funding per project increased in FP6.²⁴

It is obvious that Turkey accounts for a relatively small share in EU funded FP projects (FP5-FP7) in all examined technology fields. Turkey's relatively small participation in European research projects in FP5 may find one reason in the funding and participation regulations of the EU FPs. Turkey was allowed to participate in EU FPs only in the last two years of FP5, i.e. since it has been officially recognized as a candidate country of the EU in 1999. In addition, it has had to finance research projects by its own. This is confirmed considering the significant increase of its participation share in FP6 where Turkey could finally benefit from the funding mechanism of the EU FPs. Finally, Turkey's exceptional high participation share in Nano projects (6.7%) requires further investigations.

²⁴ Cf. Heller-Schuh et al. (2011, p. 44f).

Following the clarification of the theoretical background, rationales and the scope of this work, it is now possible to examine research networks within FP5, FP6 and FP7 due to collaborations in EU funded research projects in which at least one Turkish organization participated, focusing on the technology fields ICT, Biotechnology and Nanoscience.

3 Empirical evidence

The main purpose of this section is to provide insights into research networks that are established by joint participation of organizations in EU funded research projects in which at least one Turkish organization also participated. The analysis is based on methods used in social network analysis, applying the network analysis and visualization programme Pajek (de Nooy et al. 2005).

3.1 Structural properties of the FPx-y TUR networks

This section examines structural properties of ICT^{25} , Biotech and Nano networks (i.e. FP*x-y* TUR networks) in FP5, FP6 and FP7 that were generated due to collaborations in EU funded research projects in which at least one Turkish organization participated. The structural properties of FP*x-y* TUR networks are summarized in Table 2.

		ICT			Biotech			Nano	
Structural properties	FP5	FP6	FP7	FP5	FP6	FP7	FP5	FP6	FP7
No. of vertices N	274	679	267	6	587	128		340	252
No. of edges M	7,941	15,172	3,718	15	16,977	1,043		4,601	2,572
M with line value >1	11	1664	51	-	374	37		125	53
No. of components	4	2	2	1	3	2		1	5
N for largest component	254	678	182	6	582	96		340	173
Share of total N (%)	92.7	99.9	68.2	100.0	99.1	75		100	68.7
Diameter of largest component	5	4	4	1	5	4		5	5
Average path length of largest comp.	1.0	2.4	2.1	1.0	2.5	2.2		2.5	2.7
Density	0.21	0.07	0.10	1.00	0.10	0.13		0.08	0.08
Mean degree	58.0	44.7	27.9	5	57.8	16.3		27.1	20.4
Mean clustering coefficient	0.98	0.87	0.94	1.0	0.93	0.95		0.92	0.94
Degree Centralization	0.39	0.38	0.29	0	0.29	0.17		0.28	0.16

Table 2: Structural properties of FPx-y TUR networks

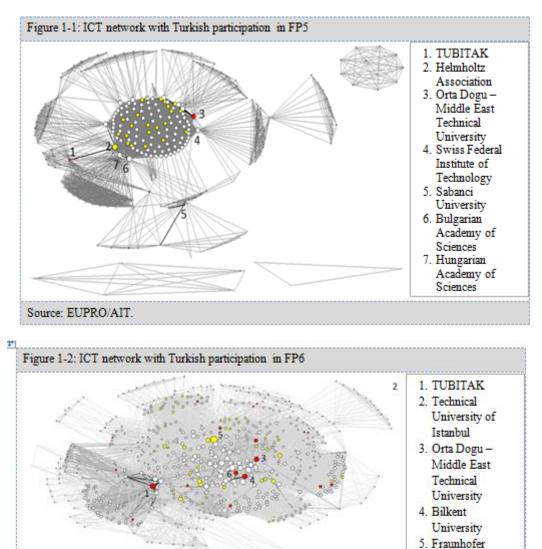
Source: Own illustration according to data of EUPRO/AIT.

²⁵ The IST element of FP6 has been succeeded by the ICT element in FP7. For a short writing IST in FP5 and FP6 are referred to as ICT.

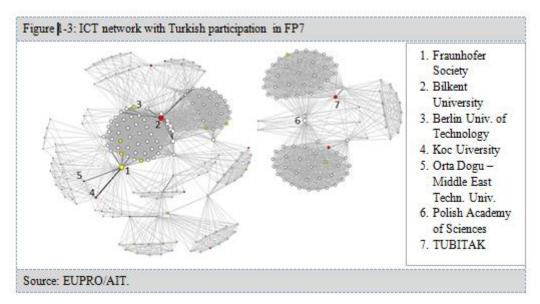
Information and communication technologies (ICT)

Source: EUPRO/AIT.

ICT networks with Turkish participation in FP5-FP7 are illustrated graphically in figures 1.1-3 where Turkish and German organizations are colored in red and yellow, respectively. All other countries are represented as white nodes. The node size reflects the degree centrality of actors.



Society 6. Koc University



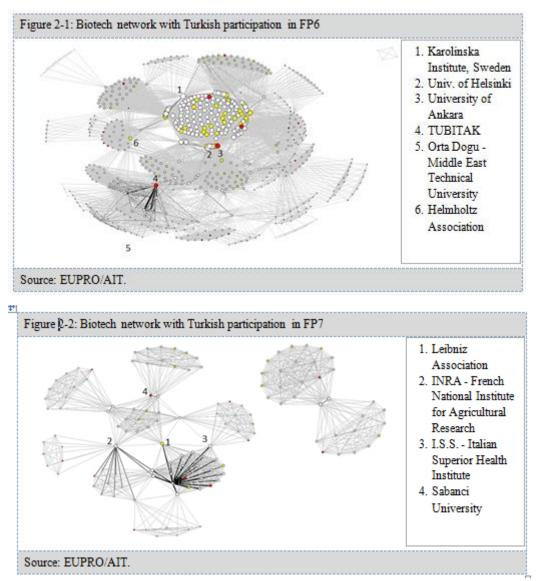
The FP5-ICT TUR network consists of one giant component containing 93% of all vertices. A majority of actors (43%) is interconnected by participation in one large project EURON²⁶ (in the center) which is crucial for the determination of FP5-ICT TUR network characteristics; all other projects are relatively smaller.

FP6-ICT TUR can be described by many projects that are of smaller size compared to FP5-ICT TUR. Additionally, FP6-ICT TUR shows significantly many *repetitive* partners (11%) that participate in FP6 in more than one project together compared to the other two networks (i.e. edges with line value >1).

FP7-ICT TUR seems to be similar to FP5-ICT TUR showing several larger, rather separated projects instead of one very large one. Nevertheless, as the period of FP7 is not represented completely (only until March 2010) it is possible that it develops similar to FP6-ICT TUR by the end of FP7 when single organizations take part in projects of both components.

²⁶ The objective of EURON is to set up a network of excellence in robotics that is aimed at coordination and promotion of robotics research in Europe. Project Acronym: EURON, RCN: 53683 [cf. EURON (2000)].

Biotechnology



FP6-FP7 Biotech TUR networks are illustrated graphically in figures 2.1-2.

FP6-Biotech TUR consists of one giant component containing 99% of all vertices. FP6-Biotech TUR can be described by one large project (European Leukemianet)²⁷ that comprises 25% of all organizations and some relatively smaller ones. Moreover, not all central actors are located in the center of the network. For example, TUBITAK, the Scientific and Technical Research Council of Turkey in the lower left part of the network is an important actor with respect to a high betweenness centrality.

FP7-Biotech TUR is described by several relatively small, rather separated projects compared to FP6-Biotech TUR.²⁸

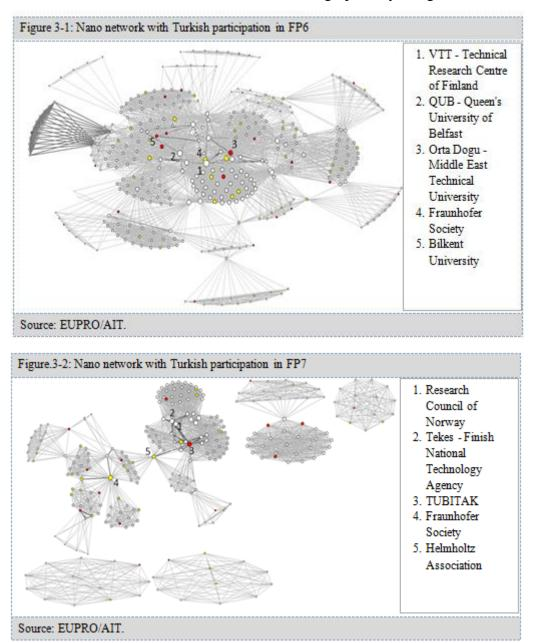
²⁷ Project Acronym: European Leukemianet, RCN: 75278.

²⁸ With 'separated' projects it is meant that if an organization participates in project A and B and another organization participates in projects B and C. Then the organizations participating in the projects A and C are also indirectly interconnected due to participation in project B.

Organizations in FPx Biotech TUR networks participate with the same partners in fewer projects, hence there are only few edges with line value >1. Finally, it is possible that FP7-Biotech TUR develops similar to FP6-Biotech TUR by the end of FP7 if single organizations take part in projects of both components connecting them to a single one.

Nanoscience

FP6- and FP7 Nano TUR networks are illustrated graphically in figures 3.1-2.



First of all it is important to mention that Turkey did not participate in Nanoscience projects in FP5. Further, network FP6-Nano TUR can be described by several relatively small projects with one project (Virtual Intelligent Forging - CA) which is slightly larger. Network FP7-Nano TUR is highly fragmented as it comprises five components implying a rather poor

interconnectedness of organizations. Moreover, this network consists of several relatively small, rather separated projects.²⁹ Additionally, FP7-Nano TUR shows some very central actors in terms of high betweenness centrality that connect organizations of different separated projects.

In fact, most structural properties in FP6- and FP7-Nano TUR networks are very similar. According to Table 2 organizations collaborate with same partners in few projects. That is, edges with line value >1 are marginal in both networks. Finally as already stated above, the separated components of FP7-Nano TUR may still get connected by the end of FP7 when organizations participate in projects of different components connecting them to one or more larger components.

Summarizing, as all examined networks exhibit specific properties such as high clustering coefficients and short average path lengths, they can be characterized as small-world networks according to the definition of Watts and Strogatz (1998). This implies that knowledge can diffuse rapidly and widely in the network and thus enhance local knowledge creation. Furthermore, scale-free properties in FP*x-y* TUR networks cannot be recognized as none of the networks shows a power-law degree distribution.³⁰ This may find one reason in the relative small size of the examined networks or the fact that only networks of projects with Turkish participants are examined whereby organizations may as well participate in other projects or cooperate with other partners.

3.2 Centrality and power of actors in FPx-y TUR networks

This section is devoted to identify central players in FP*x-y* TUR networks considering measures of centrality (degree, closeness and betweenness) in FP5-FP7. Degree centrality is calculated for both kinds of networks: networks *with Turkish* participation FP*x-y* TUR (Fehler! Verweisquelle konnte nicht gefunden werden.) and for the *total* FP*x-y* networks (Fehler! Verweisquelle konnte nicht gefunden werden.).

Information and communication technologies (ICT)

It is noticeable that most cooperation partners of Turkey in FPx-ICT TUR networks are central as well as important actors (in terms of high degree centrality) in the total ICT networks (FPx-ICT) implying that they may provide Turkish organizations with many other

²⁹ With 'separated' projects it is meant that if an organization participates in project A and B and another organization participates in projects B and C. Then the organizations participating in the projects A and C are also indirectly interconnected due to participation in project B.

 $^{^{30}}$ Charts of the degree distributions in FPx-y TUR networks are provided in appendix A.

(indirect) contacts.³¹ The most important organizations (with respect to a high degree centrality) in ICT TUR research networks are the BAS – Bulgarian Academy of Sciences (FP5-ICT TUR), the German Fraunhofer Society (FP6-ICT TUR) and the Turkish Bilkent University (FP7-ICT TUR) whereby the Fraunhofer Society is also central positioned (rank 1)³² in the *total* FP6- and FP7-ICT networks. It is possible that BAS occurs more often as a partner of Turkish organizations due to its geographical proximity to Turkey and has therefore a higher degree centrality value.

Analyzing Turkish actors in ICT projects (FPx-ICT TUR), three central Turkish actors are identified in the top 10 FPx-ICT TUR networks. Those are the METU – Middle East Technical University (FP5-ICT TUR), TUBITAK – the Scientific & Technical Research Council of Turkey (FP6-ICT TUR) and the Bilkent University where the latter is most central positioned in FP7-ICT TUR. Moreover, TUBITAK took part in 25% (14 projects) of all ICT projects in FP6-ICT TUR achieving the largest participation share next to the Fraunhofer Society.³³ Moreover, it turns out that none of the Turkish actors is central positioned in the total ICT networks (FPx-ICT).

Biotechnology

In FP5-Biotech TUR all organizations have equal centrality values as they participate in one project and are all interconnected. Further, none of the project participants represents a central actor in the total Biotechnology network (FP5-Biotech). In comparison, FP6- and FP7-Biotech TUR show mainly central and important organizations that are as well of high importance with respect to a high degree centrality in the respective total Biotech networks (FP6- and FP7-Biotech).³⁴ Those are the Finnish University of Helsinki (rank 8)³⁵ and the German Leibniz Association (rank 14) in FP6- and FP7-Biotech TUR respectively. In general, the same organizations are identified as most central actors in the three different centrality measures (degree, closeness, betweenness) in FP5-, FP6- and FP7-Biotech TUR networks.

³¹ In the total ICT networks (FPx-ICT) are considered the 50 most important actors (with respect to a high degree centrality) out of 7,154; 4,741 and 2,557 organizations taking part in FP5-, FP6- and FP7-ICT, respectively. Further, the ranking of the FPx-ICT TUR networks considers the first 10 organizations.

³² The rank orders organizations according to their importance (degree centrality) in the total FP5- to FP7-ICT networks.

³³ Fraunhofer Society participated in 35% of all projects in FP6-ICT TUR as is examined in more detail in Section 4.1.3.

³⁴ In the total Biotech networks (FPx-Biotech) are considered the 50 most important actors (with respect to a high degree centrality) out of 1,263; 2,954 and 1,355 organizations taking part in FP5-, FP6- and FP7-Biotech, respectively. Further, the ranking of the FPx-Biotech TUR networks considers the first 10 organizations.

³⁵ The rank orders organizations according to their importance (degree centrality) in the total network (FPx-Biotech) in the considered time periods (FP5 to FP7).

The only (non-Turkish) outlier is the German Helmholtz Association (HHG) having a high betweenness centrality in FP6-Biotech TUR but is not central positioned with respect to the other two centrality measures.

Three central Turkish organizations are identified: MERKAT (FP5-Biotech TUR), the University of Ankara (FP6-Biotech TUR) and the Sabanci University (FP7-Biotech TUR). In addition, TUBITAK - the Scientific and Technical Research Council of Turkey is identified as a very central actor in terms of a high betweenness centrality in FP6-Biotech TUR.

Nanoscience

Most central positioned in FP6- and FP7-Nano TUR are the Technical Research Centre of Finland (VTT) (rank 7)³⁶ and the Research Council of Norway, respectively.³⁷ But, whereas most actors in FP6-Nano TUR (degree centrality) are as well central positioned in the total FP6-Nano network, in FP7-Nano TUR only one single actor (Fraunhofer Society) is identified that constitutes simultaneously a central organization in the total FP7-Nano network. Moreover, the German Helmholtz Association (HHG) and the Fraunhofer Society are identified as particular central actors with respect to a high betweenness centrality in FP7-Nano TUR denoting that they are relatively more important as intermediaries in this network.

Examining Turkish actors, the Turkish Middle East Technical University (METU) and the Scientific and Technical Research Council of Turkey (TUBITAK) are identified in FP6- and FP7-Nano TUR, respectively. However, both organizations are not recognized as important players (in terms of high degree centrality) in the total FPx-Nano networks. METU participated in 19% and 11%, TUBITAK took part in 8% and 22% of all Nanoscience projects with Turkish participation in FP6 and FP7, respectively.

Finally, all centrality measures show a broad variety of organizations of different countries where research organizations and universities dominate.

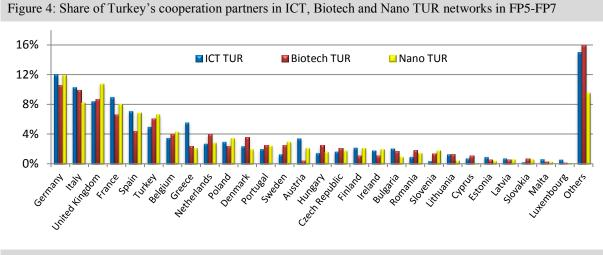
Following the identification of central actors in FPx-y TUR networks it is important to examine the connections to reliable partners in more detail as they may be used to exploit and deepen existing knowledge. Thereby emphasis is put on Turkey's key German cooperation partners.

³⁶ The rank orders organizations according to their importance (degree centrality) in the total network (FPx-Nano) in the considered time periods (FP6 and FP7).

³⁷ In the total Nano networks (FPx-Nano) are considered the 50 most important actors (with respect to a high degree centrality) out of 2,589 and 1,739 organizations taking part in FP6- and FP7-Nano, respectively. Further, the ranking of the FPx-Nano TUR networks considers the first 10 organizations.

3.3 Key German actors in FPx-y networks with Turkish participation

The final section of FP*x-y* TUR network analysis intends to provide evidence whether Turkey's key German cooperation partners are as well of particular importance in FP*x-y* networks and may therefore support Turkey's integration in ICT, Biotechnology and Nanoscience networks on the European level. A first overview considers measures of participation to provide an impression of Europe's (EU27 and Turkey) performance in research projects with Turkish participation in FP*x-y* TUR networks (Figure).³⁸



Source: Own illustration according to data of EUPRO/AIT.

German organizations had the highest involvement in research projects with Turkish participation in the ICT, Biotech and Nano sector from FP5 to FP7. However, the results may also be referred to Germany's in general strong presence in European research projects. Unfortunately, the participation share of Germany in ICT-, Biotech- and Nano TUR projects compared to the overall participation share of Germany in the respective total networks cannot be validated, since for this study detailed data is only provided for projects with Turkish participants in ICT, Biotech and Nano. Nevertheless, as Germany is of particular interest in this network analysis it is examined in more detail.

It becomes particularly apparent that Germany participated in the majority of ICT, Biotech and Nano research projects in the examined FPx-y TUR networks (with an increasing trend) in the following.

Information and communication technologies (ICT)

Germany has the highest share (12%) in terms of participating organizations in FPx-ICT TUR networks, closely followed by Italy (10%) and France (9%) as seen in Figure . Thereby

³⁸ Countries that participate in EU FP projects but that are not member states of the EU are grouped to "others".

Germany participated in 50%, 89% and 95% of all ICT projects in the networks FP5-, FP6and FP7-ICT TUR, respectively.³⁹ Appendix E.1 illustrates these figures graphically considering exclusively German and Turkish cooperation partners.

Analyzing the most important actors (in terms of a high degree centrality) in the FPx-ICT TUR networks (Appendix B.1) that are also centrally positioned in the total FPx-ICT networks (Appendix D.1) only three organizations could be identified in FPx-ICT TUR networks, the Helmholtz Association (in FP5- and FP6-ICT TUR), the Fraunhofer Society (in FP6- and FP7-ICT TUR) and the Berlin University of Technology (FP7-ICT TUR).⁴⁰ Most other central players in the FPx-ICT TUR networks are not central positioned (in terms of a high degree centrality) in the total FPx-ICT networks. This in turn implies that Turkey can strengthen its position in the ICT sector by increasing its collaborations with rather central German actors of the total FPx-ICT networks (e.g. Alcatel-Lucent in FP7-ICT).

In conclusion, the Helmholtz Association and the Fraunhofer Society are important with respect to their high degree centrality in FPx-ICT TUR and total FPx-ICT networks, but also in terms of their participation rate in ICT projects in FP5- to FP7-ICT TUR networks. Accordingly, Helmholtz and Fraunhofer participated in 8% (8 projects) and 30% (29 projects) of all ICT projects with Turkish participation, respectively, that were implemented in the FPs 5-7. Within these research organizations, Helmholtz German Aerospace Center (DLR) and the Fraunhofer Institute for Applied Solid State Physics (IAF) are partners in the majority of the examined ICT projects in FPx-ICT TUR networks.⁴¹

Biotechnology

Also in the Biotechnology sector Germany has the highest share (11%) of participating organizations in FP5- to FP7-Biotech TUR networks, closely followed by Italy (10%) and the United Kingdom (9%). Hereby, Germany took part in 50% and 70% of Biotechnology projects with Turkish participation in FP6 and FP7, respectively.⁴² German organizations accounted thereby for 10% (61 organizations) and 12% (16 organizations) in FP6- and FP7-Biotech TUR. Appendix E.2 illustrates these figures graphically considering exclusively German and Turkish cooperation partners.

³⁹ In total 40, 52 and 40 countries participated in the networks FP5-, FP6- and FP7-ICT TUR, respectively.

⁴⁰ Degree centrality is calculated for both kinds of networks: networks with Turkish participation (FPx-ICT TUR, Appendix B) and for total ICT networks (FPx-ICT, Appendix C). In FPx-ICT networks are considered the 50 most important actors out of 7,154; 4,741 and 2,557 organizations taking part in FP5-, FP6- and FP7-ICT, respectively.

⁴¹ Further participating Fraunhofer institutes were the FIT, IFF, ISI and IGD that were involved only in a small number of projects.

⁴² In total 5, 52 and 36 countries participated in the networks FP5- FP6- and FP7-Biotech TUR, respectively.

The most central German organizations in FPx-Biotech TUR (Appendix B.2) are also central positioned in the total FPx-Biotech networks (Appendix D.2), the Charite – University of Berlin and the Technical University of Munich in FP6-Biotech and the Leibniz Association with the Bonn University in FP7-Biotech. The results show that most central German cooperation partners of Turkey in FPx-Biotech TUR networks are rather less important (with respect to a high degree centrality) in the total FPx-Biotech networks. Most other central German actors of the total FPx-Biotech networks are less important in the FPx-Biotech TUR networks. This implies that Turkey can improve its position in the Biotechnology sector by strengthening its cooperation with those central German actors in the overall FPx-Biotech networks such as the Helmholtz Association. Moreover, Turkey can further enhance its position by cooperating with the Fraunhofer Society that is a central actor in the FPx-Biotech networks, with whom it did not yet collaborate.

In conclusion, Turkey seems to be strongly connected to the Leibniz Association which is a central actor in both, the FPx-Biotech TUR and the total FPx-Biotech networks. Another important German actor is the Helmholtz Association which accounted for the largest share of German organizations in Biotech projects in FPx-Biotech TUR networks although it is not central positioned there. Helmholtz and Leibniz participated in 12% (6 projects) and 6% (3 projects) of all Biotech projects with Turkish participation in FP6- and FP7-Biotech TUR networks.⁴³

Nanoscience

As in the other two technology fields have German organizations the highest share (12%) in FPx-Nano TUR networks, closely followed by the United Kingdom (11%), Italy (8%) and France (8%). Germany participated in almost every Nano project (77% and 89%) in which Turkey took part in FP6 and FP7 as well.⁴⁴ Appendix E.3 illustrates these figures graphically considering exclusively German and Turkish cooperation partners.

Moreover, examining most central German actors (degree centrality) in FP6- and FP7-Nano TUR networks (Appendix B.3), that are also centrally positioned in the respective total FPx-Nano networks (Appendix D.3) shows that Turkey is already cooperating with more or less important German actors of the total Nano network in FP6, but not anymore in FP7). This implies that Turkey can improve its position in the Nanoscience sector by strengthening its cooperation with more central German actors of the FP7-Nanoscience network such as such

⁴³ In particular were following institutes involved in research projects in FP6- and FP7-Biotech TUR networks: AWI, UFZ, HZM, DLR, HZI of the Helmholtz Association and IPF, FZB, IPK of the Leibniz Association.

⁴⁴ In total 35 and 39 countries participated in FP6- and FP7-Nano TUR networks, respectively.

as for instance the Dresden University of Technology or the Karlsruhe Institute of Technology – KIT. Finally, potential German cooperation partners for Turkey in the future are for instance the BASF AG or the Bayer AG as they constitute central actors in FPx-Biotech networks with whom Turkey did not yet collaborate in Nanos projects.

As stated above Fraunhofer and Helmholtz are the most important partners of Turkey (in terms of degree centrality) in FPx-Nano TUR and in the total FPx-Nanoscience networks. Together they participated in 11% (5 projects) and 18% (8 projects) of all Nanoscience projects with Turkish participation in the FP6- and FP7-Nano TUR networks.⁴⁵

4 Conclusions

The analysis of ICT, Biotech and Nano research networks with Turkish participation in FP5 to FP7 by social network analysis methods shows some interesting facts about the networks established under the EU FPs. As has been shown, Turkey accounts for a relatively small share in EU funded FP projects (FP5-FP7) in all examined technology fields. However, its participation share has been increasing over time since it was officially recognized as a candidate country of the EU in 1999 and could therefore gradually participate in European research programs.

The empirical examination of structural properties of the examined networks reveals that all networks show a range of similarities in the three technology fields in each FP. All networks show very high clustering coefficients and short average path lengths and can thus be characterized as small-world networks implying fast knowledge diffusion and enhanced knowledge creation. Further, there is no clear sign of scale-free properties of the networks as a power-law degree distribution could not be assessed in any network. The similarities in the outcomes indicate that the networks (and their structure) seem to be significantly affected (and formed) by their participating organizations and are not specific to a technology field.

The identified central actors in all networks are primarily research organizations and universities (with respect to their participation rate and high degree centrality). German organizations have the highest share in terms of participating organizations in almost all examined ICT, Biotech and Nano networks with Turkish participation in FP5 to FP7. Analyzing Turkey's key *German* collaboration partners (with respect to a high degree

⁴⁵ In particular were following institutes involved in research projects in FP6- and FP7-Nano TUR networks: UFZ, DLR and Forschungszentrum Jülich etc. of the Helmholtz Association and IPA, IAO and IPK etc. of the Fraunhofer Society.

centrality) it turns out that only a few are central positioned in total ICT, Biotech and Nano networks. This implies that Turkey can improve its position in all three examined technology fields by strengthening its cooperation with rather central German actors of those total networks, as well with those with whom it did not collaborate yet.

The results support the assumption that German actors play a specific role in most examined research networks with Turkish participation in FP5 to FP7. Established connections to key German actors might foster Turkey's integration in research networks of the examined technology fields on the European level, but there is also potential to enhance and expand the connections to German actors (with regards to central positioned German actors in the total networks).

The present results suggest that further research is required to gain in-depth knowledge about the emergence of the relationships between Turkish and German actors. In particular, case studies of the implemented research projects or interviews with its participants can be considered in order to examine whether the Turkish-German-migration history is of particular importance for the identified collaborations and whether it triggered network formation. Further, besides the analysis of project participation, also results of the identified projects, such as patents or co-publications can be examined with respect to their Turkish and German inventors or authors. This allows analyzing the roles of commuting entrepreneurs and researchers and their performance in the Turkish-German research networks and provides deeper insights into the patterns of technology and knowledge transfer between Turkey and Germany.

References

- Barabási, A.-L. / Albert, R. (1999), *Emergence of Scaling in Random Networks*, Science, 286(5439), 509-512.
- Barabási, A.-L. / Albert, R. (2001), Statistical Mechanics of Complex Networks, published in digital form at http://arxiv.org/abs/cond-mat/0106096v1, submitted to Reviews of Modern Physics 74, 47 (2002).
- Barabási, A.-L. / Jeong, H. / Néda, Z. / Ravasz, E. / Schubertd, A. / Vicsek, T. (2002), Evolution of the social network of scientific collaborations, Elsevier: Physica A 311, 590-614.
- Bornholdt, S. / Schuster, H. G. (eds.) (2003), *Handbook of Graphs and Networks. From the Genome to the Internet*, WILEY-VCH, Weinheim.
- Buchmann, T. / Pyka, A. (2011), *Innovation Networks*, in: Krafft, J. and Dietrich, M. (eds.), Handbook on the Theory of Firms, Edward Elgar Publisher, Cheltenham, UK.
- de Nooy, W. / Mrvar, A. / Batagelj, V. (2005), *Explanatory Social Network Analysis with Pajek*, Cambridge University Press, New York, 1-322.

EU Leukemianet (2004), is a project in the scope of the Biotechnology program of the EU FPs,

http://cordis.europa.eu/search/index.cfm?fuseaction=proj.document&PJ_LANG=EN&P J_RCN=7921918&pid=0&q=41FCCF1D034B580DA5D83385C11646AD&type=adv, assessed 08.10.2012.

EUR-Lex (2003/C 64/08), declaration about the admission of Turkey's participation in FP6, http://eur-

lex.europa.eu/LexUriServ/LexUriServ.do?uri=OJ:C:2003:064:0018:0018:EN:PDF, assessed 12.09.2012.

- EURON (2000), is a project in the scope of the ICT program of the EU FPs, http://cordis.europa.eu/search/index.cfm?fuseaction=proj.document&PJ_LANG=EN&P J_RCN=4914461&pid=0&q=155922808C4D3F724FE8C379419348BE&type=adv, assessed 25.09.2012.
- Fraunhofer (a), http://www.fraunhofer.de/en/about-fraunhofer.html, assessed 21.09.2012.
- Fraunhofer (b), http://www.nachhaltigkeit.fraunhofer.de/de/institute.html, assessed 21.09.2012.
- Hanneman, R. A. / M. Riddle (2005), *Introduction to Social Network Methods*, University of California, Riverside, published in digital form at http://www.faculty.ucr.edu/~hanneman/nettext/, assessed 03.09.2012.
- Hanusch, H. / Pyka, A (2005), Principles of Neo Schumpeterian Economics, University of Augsburg, Nr. 278.
- Hartmann, D. / Kaiser, M. (2012), Statistischer Überblick der türkischen Migration in Baden-Württemberg und Deutschland, University of Hohenheim, FZID Discussion Paper Nr. 53.
- Hartmann, D. / Pyka, A. / Aydin, S. / Klauss, L. / Stahl, F. / Santircioglu, A. / Oberegelsbacher, S. / Rashidi, S. / Onan, G. / Erginkoç, S. (2012), *Identifizierung und Analyse Deutsch-Türkischer Innovationsnetzwerke*. Erste Ergebnisse des TGIN-Projektes, University of Hohenheim, FZID Discussion Paper Nr. 54.
- Hausmann, Hidalgo (2011), The Atlas of Economic Complexity. Mapping paths to prosperity, in Hartmann, D. / Pyka, A. / Aydin, S. / Klauss, L. / Stahl, F. / Santircioglu, A. / Oberegelsbacher, S. / Rashidi, S. / Onan, G. / Erginkoç, S. (2012), Identifizierung und Analyse Deutsch-Türkischer Innovationsnetzwerke. Erste Ergebnisse des TGIN-Projektes, University of Hohenheim, FZID Discussion Paper Nr. 54.
- Heller-Schuh, B. / Barber, M. / Henriques, L. / Paier, M. / Pontikakis, D. / Scherngell, T. / Veltri, G. A, / Weber, M. (2011), Analysis of Networks in European Framework Programmes (1984-2006), Luxembourg: Publications Office of the European Union, JRC Scientific and Technical Reports EUR 24759 EN – 2011, 1-141.
- Helmholtz (a), http://www.helmholtz.de/en/about_us/, assessed 21.09.2012.
- Helmholtz (b), http://www.helmholtz.de/en/about_us/structure_governance/, assessed 21.09.2012.
- Izquierdo, L. R. / Hanneman, R. A. (2006), *Introduction to the Formal Analysis of Social Networks Using Mathematica*, published in digital form at http://www.luis.izquierdo.name, Burgos, Spain, assessed 03.09.2012.
- Jansen, D. (2003), *Einführung in die Netzwerkanalyse*, 2. Auflage, Opladen, Verlag Lese & Budich.
- Krogmann, Y. / Schwalbe, U. (2011), Inter-fi rm R&D Networks in theGlobal Pharmaceutical Biotechnology Industry during 1985–1998: A Conceptual and Empirical Analysis, FZID Discussion Paper 38-2011.
- Leibniz (a), http://www.leibniz-gemeinschaft.de/ueber-uns/, assessed 13.10.2012.
- Leibniz (b), http://www.leibniz-gemeinschaft.de/institute-museen/alle-einrichtungen/, 13.10.2012.

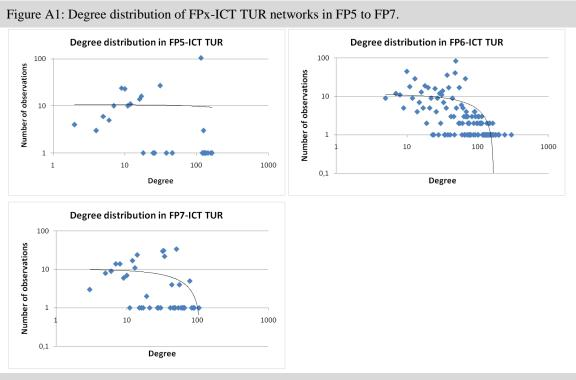
- Meyborg, M. (2011), The impact of West-German universities on regional innovation activities a social network analysis, KIT working paper Nr. 35.
- Pyka, A. / Saviotti, P. (2005), *The Evolution of R&D Networking in the Biotechnology-Based Industries*, International Journal of Entrepreneurship and Innovation Management, Vol. 5, 49-68.
- Pyka, A. / Schön, B. (2012), A Taxonomy of Innovati on Networks, University of Hohenheim, FZID Discussion Paper Nr. 42.
- Roediger-Schluga, T. / Barber, M. J. (2006), *The structure of R&D collaboration networks in the European Framework Programmes*, UNU-MERIT, Maastricht, Working Paper 1871-9872.
- Roediger-Schluga, T. / Barber, M. J. (2007), *R&D collaboration networks in the European Framework Programmes: Data processing, network construction and selected results,* United Nations University, Maastricht, Nr. 2007-032.
- Saxenian, A. (2006), *The new Argonauts: Regional Advantage in a global Economy*. Harvard University Press: Cambridge, MA.
- Schmoch et al. (2003), Linking Technology Areas to Industrial Sectors, Final Report to the European Commission, DG Research, Karlsruhe, Paris, Brighton.
- TUBITAK, homepage: http://www.tubitak.gov.tr/sid/1010/pid/547/index.htm, assessed 25.11.2012.
- Virtual Intelligent Forging (2004), a project in the scope of the Nanoscience program of the EU FPs,

http://cordis.europa.eu/search/index.cfm?fuseaction=proj.document&PJ_LANG=EN&P J_RCN=9301862&pid=0&q=C7979A90827789725293467661F7CB95&type=adv, assessed 20.10.2012.

- Wasserman, S. / Faust, K. (1994), Social Network Analysis Methods and Applications, Cambridge University Press, Cambridge.
- Watts, D. J. / Strogatz, S. H. (1998), Collective dynamics of "small-world" networks, Nature, 393(6684), 440-2.

A Degree distribution of FPx-y TUR networks

All examined networks with Turkish participation (ICT, Biotech and Nano) don't show scalefree properties as none of the networks shows a power-law degree distribution. Figure A1 illustrates the degree distribution for the giant components of ICT TUR networks developed in FP5, FP6 and FP7.



Source: Own illustration according to data of EUPRO/AIT.

Figure A2 shows the degree distribution for the giant components of Biotech TUR networks developed in FP6 and FP7.

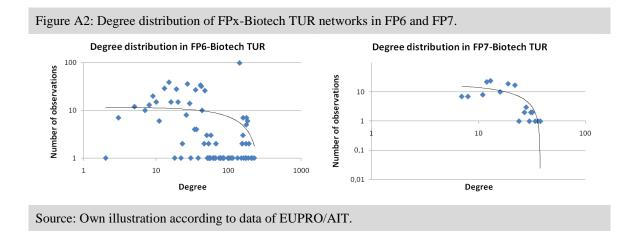
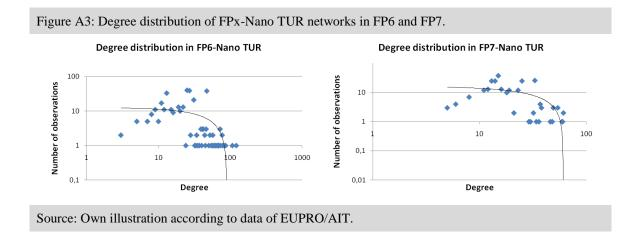


Figure A3 illustrates the degree distribution for the giant components of Nano TUR networks developed in FP6 and FP7.



Degree centrality of FPx-y TUR networks (with Turkish participation)

Tables B.1 to B.3 illustrate organizations with the ten highest degrees in FP*x-y* TUR networks in FP5 to FP7.⁴⁶ One has to note, that the precise position of individual organizations in the ranking should not be overemphasized as centrality scores may depend on the project type. That is, participation in one large project increases centrality scores disproportional (as seen in e.g. EURON in FP5-ICT TUR). Hence, single universities may appear in the higher ranks next to large research organizations (such as Fraunhofer Society or TUBITAK) although they did not participate in many projects but in single very large projects.⁴⁷

FP5-ICT TUR											
degree centrality	Т	value	closeness centrality	Т	value	betweenness centrality	Т	value			
Bulgarian Academy of Sciences (BAS)	R	0.60	Bulgarian Academy of Sciences (BAS)	R	0.71	Bulgarian Academy of Sciences (BAS)	R	0.18			
Helmholtz Association (HHG), Germany (*)	R	0.58	Helmholtz Association (HHG)	R	0.70	Swiss Federal Institute of Technology	R	0.16			
Magyar - Hungarian Academy of Sciences (MTA) (*)	R	0.53	Magyar - Hungarian Academy of Sciences (MTA)	R	0.67	Orta Dogu - Middle East Technical University (METU), Turkey	U	0.09			
Orta Dogu - Middle East Technical University (METU), Turkey	U	0.49	Orta Dogu - Middle East Technical University (METU), Turkey	U	0.66	Helmholtz Association (HHG)	R	0.09			
Swiss Federal Institute of Technology (*)	R	0.48	Swiss Federal Institute of Technology	R	0.66	National Technical University of Athens (NTUA), Greece	U	0.07			
AIT Austrian Institute of	R	0.48	AIT Austrian Institute of	R	0.64	University of Sofia	U	0.06			

Table B.1: Overview of centrality m	neasures in FPx-ICT TUR networks in FP5-FP7
Tuble Bill of the work of tendulity in	

B

⁴⁶ The empty fields indicate either that no organizations are listed further in the top 10 centrality measures (in Pajek), or that there are more than the listed 10 organizations having equal values

⁴⁷ Based on the data and the time frame of this paper, no further classification of the participating institutes was possible.

Technology GmbH			Technology GmbH			Kliment Ohridski, Bulgaria		
Polytechnic University of Milan, Italy (*)	R	0.46	Technical University Vienna (TU Wien), Austria	U	0.63	Magyar - Hungarian Academy of Sciences (MTA)	R	0.05
National Technical University of Athens (NTUA) (*)	R	0.46	Politecnico di Milano, Italy	U	0.63	University of Amsterdam, Netherlands	R	0.05
Technical University Vienna (TU Wien), Austria (*)	R	0.46	National Technical University of Athens (NTUA), Greece	U	0.63	Planet S.A., Greece	I	0.04
University of Amsterdam, Netherlands (*)	U	0.45	University of Amsterdam, Netherlands	U	0.63	AIT Austrian Institute of Technology GmbH	R	0.04

FP6-ICT TUR closeness centrality value Fraunhofer Society, R 0.61

betweenness centrality

Fraunhofer Society,

Т value

degree centrality

Fraunhofer Society,

value

Fraunhofer Society, Germany (*)	R	0.44	Fraunhofer Society, Germany	R	0.61	Fraunhofer Society, Germany	R	0.14
French National Centre for Scientific Research (CNRS), France (*)	R	0.36	French National Centre for Scientific Research (CNRS), France	R	0.58	Vilnius University, Lithuania	U	0.13
Turkiye Bilimsel - Scientific and Technical Research Council of Turkey (TUBITAK)	R	0.30	Turkiye Bilimsel - Scientific and Technical Research Council of Turkey (TUBITAK)	R	0.58	Turkiye Bilimsel - Scientific and Technical Research Council of Turkey (TUBITAK)	R	0.11
Polytechnic University of Catalonia (UPC), Spain (*)	U	0.29	Chalmers University of Technology, Sweden	U	0.57	Chalmers University of Technology, Sweden	U	0.06
VTT Technical Research Centre of Finland (*)	R	0.29	Budapest University of Technology and Economics (BME), Hungary	U	0.56	Orta Dogu - Middle East Technical University (METU), Turkey	U	0.06
Technical University Vienna (TU Wien), Austria (*)	U	0.27	Polytechnic University of Catalonia (UPC), Spain	U	0.55	Budapest University of Technology and Economics (BME), Hungary	U	0.05
Chalmers University of Technology, Sweden	U	0.26	VTT Technical Research Centre of Finland	R	0.55	VTT Technical Research Centre of Finland	R	0.03
Royal Institute of Technology (KTH), Sweden (*)	U	0.25	Technical University Vienna (TU Wien), Austria	U	0.54	Institute for Systems and Computer Engineering (INESC), Portugal	R	0.03
Bilkent University, Turkey	U	0.24	Orta Dogu - Middle East Technical University (METU), Turkey	U	0.54	Magyar - Hungarian Academy of Sciences (MTA)	R	0.03
Orta Dogu - Middle East Technical University (METU), Turkey	U	0.24						

			FP7-ICT TUR					
degree centrality	Т	value	closeness centrality	Т	value	betweenness centrality	Т	value
Bilkent University, Turkey	U	0.39	Polish Academy of Sciences (PAS/PAN)	R	0.82	Fraunhofer Society, Germany	R	0.13
Fraunhofer Society, Germany	R	0.33	Turkiye Bilimsel - Scientific and Technical Research Council of Turkey (TUBITAK)	R	0.73	Bilkent University, Turkey	U	0.08
National and Kapodistrian University of Athens (UOA), Greece (*)	U	0.32	Greek National Research and Technology Network Sa	R	0.69	Charles III University of Madrid (UC3M), Spain	U	0.04
Technical University Vienna, Austria (*)	U	0.31	Ministry of Education and Science, Montenegro	G	0.68	National Research Council (CNR), Italy	R	0.03
Ghent University (RUG), Belgium	U	0.29	Magyar - Hungarian Academy of Sciences (MTA)	R	0.66	T.X.T. E-Solutions Spa	Ι	0.03
Poznan University of Technology, Poland	U	0.29				National and Kapodistrian University of Athens (UOA), Greece (*)	U	0.03
Groupe des ecoles des Telecommunications, France (*)	U	0.29				Polish Academy of Sciences (PAS/PAN)	R	0.03

Polytechnic University of Catalonia (UPC), Spain (*)	U	0.29	French National Centre for Scientific Research (CNRS), France	R	0.03
Technological Centre of Telecomunicacions of Catalunya - CTTC, Spain	R	0.29	Open University UK (OpenU)	U	0.03
Polish Academy of Sciences (PAS/PAN)	R	0.24	University of Bologna, Italy	U	0.02

Note: (*) Organization is also under the top 50 organizations with the highest degree centrality in the total ICT network. T - Organization type: U - university; R - research organization; I - industry; C - consulting G - government; O - other. The empty fields imply either that no organizations are listed further in the top 10 (in Pajek), or that there are more than the listed 10 organizations having equal centrality values.

Source: Own illustration according to data of EUPRO/AIT.

Table B.2: Overview of centrality measures in FPx-Biotech TUR networks in FP5-FP7

FP5-Biotech TUR											
degree centrality	Т	value	closeness centrality	Т	value	betweenness centrality	Т	value			
Austrian Energy Agency	0	1	Austrian Energy Agency	0	1	Austrian Energy Agency	0	0			
MERKAT, Turkey	С	1	MERKAT, Turkey	С	1	MERKAT, Turkey	С	0			
EXERGIA, Greece	С	1	EXERGIA, Greece	С	1	EXERGIA, Greece	С	0			
Green Land Reclamation Ltd, GBR	Ι	1	Green Land Reclamation Ltd, GBR	I	1	Green Land Reclamation Ltd, GBR	Ι	0			
British Biogen Ltd	Ι	1	British Biogen Ltd	Ι	1	British Biogen Ltd	Ι	0			
China Association of Rural Energy Industry	0	1	China Association of Rural Energy Industry	0	1	China Association of Rural Energy Industry	0	0			

			FP6-Biotech TU	R				
degree centrality	Т	value	closeness centrality	Т	value	betweenness centrality	Т	value
University of Helsinki, Finland (*)	U	0.39	University of Helsinki, Finland	U	0.61	Scientific and Technical Research Council of Turkey - TUBITAK	R	0.11
Karolinska Institute, Sweden (*)	U	0.36	Justus Liebig University Gießen, Germany	U	0.57	Helmholtz Association (HHG), Germany	R	0.10
University of London - UOL (*)	U	0.35	Heinrich Heine University, Germany	U	0.57	Queens University of Belfast (QUB), GBR	U	0.08
University of Bologna, Italy (*)	U	0.33	Christian-Albrechts- University Kiel, Germany	U	0.57	University of Milan, Italy	U	0.07
Queens University of Belfast (QUB), GBR	U	0.33	University of Bari, Italia	U	0.57	University of Bologna, Italy	U	0.05
University of Perugia, Italy	U	0.32	University of Ankara (ankaraU), Turkey	U	0.57	University of Helsinki, Finland	U	0.05
			University of Sheffield (SheffU), GBR	U	0.57	Academy of Sciences of the Czech Republic	R	0.04
			University of Bologna, Italy	U	0.57	University of London - UOL	U	0.04
			University of Newcastle upon Tyne (NCL), GBR	U	0.55	Wageningen University UR, Netherlands	U	0.04
			University of Aarhus (AU), Denmark	U	0.55	Karolinska Institute, Sweden	U	0.04

	FP7-Biotech TUR												
degree centrality	Т	value	closeness centrality	Т	value	betweenness centrality	Т	value					
Leibniz Association, Germany (*)	R	0.30	Leibniz Association, Germany	R	0.63	Institut National de la Recherche Agronomique (INRA), France	R	0.15					
Institut National de la Recherche Agronomique (INRA), France (*)	R	0.27	Institut National de la Recherche Agronomique (INRA), France	R	0.61	Leibniz Association, Germany	R	0.12					
Superior Health Institute (I.S.S.), Italy (*)	R	0.27	University of Milan, Italy	U	0.56	University of Milan, Italy	U	0.07					
French Agricultural Research Centre (CIRAD), France	R	0.25	Scottish Agricultural and Biological Research Institutes (SABRIs), GBR	R	0.56	Sabanci University (SabanciU), Turkey	U	0.06					
National Institute for Agruculture and Food Research and Technology (INIA), Spain	R	0.25	Sabanci University (SabanciU), Turkey	U	0.56	Scottish Agricultural and Biological Research Institutes (SABRIs), GBR	R	0.06					
Chalmers University of Technology, Sweden	U	0.24	University of Bologna, Italy	U	0.56	University of Bologna, Italy	U	0.06					
ETH Zürich - Swiss Federal Institute of Technology (*)	R	0.24	Biotechnology and Biological Sciences Research Council (BBSRC), GBR	R	0.56	Biotechnology and Biological Sciences Research Council (BBSRC), GBR	R	0.06					
New University of Lisbon (UNL), Portugal	U	0.24				Superior Health Institute (I.S.S.), Italy	R	0.05					
						New University of Lisbon (UNL), Portugal	U	0.05					

Note: (*) Organization is also under the top 50 organizations with the highest degree centrality the total Biotech network. T - Organization type: U - university; R - research organization; I - industry; C - consulting G - government; O - other. The empty fields imply either that no organizations are listed further in the top 10 (in Pajek), or that there are more than the listed 10 organizations having equal centrality values.

Source: Own illustration according to data of EUPRO/AIT.

			FP6-Nano TUF	R				
degree centrality	Т	value	closeness centrality	Т	value	betweenness centrality	Т	value
VTT Technical Research Centre of Finland (*)	R	0.36	VTT Technical Research Centre of Finland	R	0.57	University of Ljubljana, Slovenia	U	0.11
Queen's University of Belfast (QUB), GBR (*)	U	0.32	Queen's University of Belfast (QUB), GBR	U	0.54	VTT Technical Research Centre of Finland	R	0.09
Orta Dogu - Middle East Technical University (METU), Turkey	U	0.25	University of Ljubljana, Slovenia	U	0.53	Queen's University of Belfast (QUB), GBR	U	0.08
University of Ljubljana, Slovenia	U	0.24	Orta Dogu - Middle East Technical University (METU), Turkey	U	0.52	Budapest University of Technology and Economics (BME), Hungary	U	0.07
Fraunhofer Society, Germany (*)	R	0.23	University of Birmingham (BirmU), GBR	U	0.52	National Physical Laboratory (NPL), GBR	U	0.07
University of Birmingham (BirmU), GBR (*)	U	0.23	Swerea IVF, Sweden	R	0.52	French National Centre for Scientific Research (CNRS), France	R	0.07
Swerea IVF, Sweden	R	0.23	University of Twente, Netherlands	U	0.52	Orta Dogu - Middle East Technical University (METU), Turkey	U	0.06
French National Centre for Scientific Research (CNRS), France (*)	R	0.22	Centre Technique des Industries Mecaniques - CETIM, France	R	0.51	Tekniker - Technological Centre of Spain	R	0.05
			Leibniz University of Hannover, Germany	U	0.51			
			Fraunhofer Society, Germany	R	0.51			

Table B.3: Overview of centrality measures in FPx-Nano TUR networks in FP5-FP7

			FP7-Nano TUI	ł				
degree centrality	Т	value	closeness centrality	Т	value	betweenness centrality	Т	value
Research Council of Norway	R	0.24	Helmholtz Association (HHG), Germany	R	0.55	Helmholtz Association (HHG), Germany	R	0.24
Tekes, National Technology Agency, Finland	G	0.24	Fraunhofer Society, Germany	R	0.50	Fraunhofer Society, Germany	R	0.18
Scientific and Technical Research Council of Turkey - TUBITAK	R	0.24	Scientific and Technical Research Council of Turkey - TUBITAK	R	0.47	French National Centre for Scientific Research (CNRS), France	R	0.06
Fraunhofer Society, Germany (*)	R	0.24	Research Council of Norway	R	0.46	Scientific and Technical Research Council of Turkey - TUBITAK	R	0.04
National Center of Management Programs, Romania	R	0.22	Tekes, National Technology Agency, Finland	G	0.46	National Interuniversity Consortium for the Technology Sciences of Matter - INSTM, Italy	R	0.04
Foundation for Science and Technology (FCT), Portugal	0	0.22	French National Centre for Scientific Research (CNRS), France	R	0.46	Research Council of Norway	R	0.04
SenterNovem - Netherland Agency for Energy and the Environment, Netherlands	0	0.22	Swedish Research Council for Environment, Agricultural Sciences and Spatial Planning, Sweden	R	0.45	Tekes, National Technology Agency, Finland	G	0.04
Swedish Research Council for Environment, Agricultural Sciences and Spatial Planning, Sweden	R	0.20	Latvian Academy of Sciences, Latvia	R	0.45	Swedish Research Council for Environment, Agricultural Sciences and Spatial Planning, Sweden	R	0.03
Institute for the Promotion of Innovation, Belgium	G	0.20						
The Technology Strategy Board, GBR	0	0.20						

Note: (*) Organization is also under the top 50 organizations with the highest degree centrality in the total ICT network. T - Organization type: U - university; R - research organization; I - industry; C - consulting G - government; O - other. The empty fields imply either that no organizations are listed further in the top 10 (in Pajek), or that there are more than the listed 10 organizations having equal centrality values.

Source: Own illustration according to data of EUPRO/AIT.

C Degree centrality of FPx-y networks (total networks)

Following lists provide degree centrality scores of the top 50 organizations in the total networks of the examined technology fields. Names of organizations are as stated in the EUPRO database.⁴⁸

C.1 FPx-ICT

			FP5-ICT
Rank	Vertex	Value	Organization
1	24	0.1733	Fraunhofer-Gesellschaft zur Förderung der angewandten Forschung e.V.
2	309	0.0970	CENTRE NATIONAL DE LA RECHERCHE SCIENTIFIQUE - CNRS
3	77	0.0921	Siemens AG
4	21	0.0912	Consiglio Nazionale delle Ricerche (CNR)
5	17	0.0852	National Technical University of Athens (NTUA)
6	177	0.0829	Helmholtz-Gemeinschaft (HHG)
7	98	0.0785	Universitat Politecnica de Catalunya (UPC)
8	322	0.0756	Ecole Polytechnique Federale de Lausanne - EPFL - Swiss Federal Institute of
0	322	0.0750	Technology, Lausanne
9	25	0.0739	Institut National de Recherche en Informatique et en Automatique (INRIA)

⁴⁸ The degree centrality lists of total networks of all technology fields have been provided by the AIT.

10	380	0.0715	Magyar Tudomanyos Akademia - Hungarian Academy of Sciences (MTA)
11	134	0.0713	UPM Universidad Politecnica de Madrid/Madrid Polytechnical University
12	39	0.0708	Katholieke Universiteit Leuven
12	(04	0.0700	CSIC - Consejo Superior de Investigaciones Cientificas/Higher Council for Scientific
13	694	0.0700	Research
14	830	0.0663	Universiteit van Amsterdam/University of Amsterdam
15	354		Thales Group
16	339		DaimlerChrysler AG
			Rheinisch-Westfälische Technische Hochschule (RWTH) Aachen/RWTH Aachen
17	450	0.0609	University
18	436	0.0600	ENEA - Ente per le Nuove tecnologie, Energia e Ambiente
10	796	0.0583	
-			
20	175	0.0576	
21	424	0.0573	
22	152	0.0571	Universita degli Studi di Genova/University of Genova
23	117	0.0570	
24	167		University of London - UOL
25	81		Philips NV
26	97	0.0563	
27	168	0.0557	University of Southampton (SotonU)
28	404	0.0541	Universita degli Studi di Bologna, University of Bologna
29	835	0.0539	UTL - Universidade Tecnica de Lisboa, Technical University of Lisbon
30	100	0.0537	University of Manchester (ManU)
31	135		UPV Universidad Politecnica de Valencia - Politechnical University of Valencia
32	784		Helsinki University of Technology, Teknillinen Korkeakoulu
33	219	0.0521	Atos Origin
34	368	0.0513	
35	652	0.0513	Universitá di Roma La Sapienza, University of Rome La Sapienza
		0.0310	
36	779		Cranfield University (CranfieldU)
37	206		Royal Institute of Technology - Kungliga Tekniska Högskolan (KTH)
38	367		Telecom Italia SPA
39	607		Delft University of Technology
40	223	0.0486	
41	113	0.0473	ETH Zürich - Eidgenössische Technische Hochschule - Swiss Federal Institute of
			Technology
42	644	0.0471	Kings College London - KCL - UOL
43	35	0.0471	British Telecom PLC (BT)
44	612	0.0468	TNO - Netherlands Organisation for Applied Scientific Research
45	270	0.0463	France Telecom
46	537	0.0463	Universität Stuttgart/University of Stuttgart
47	96	0.0461	Politecnico di Torino
48	23	0.0460	
49	473	0.0454	
50	196	0.0453	Czech Technical University / CESKE VYSOKE UCENI TECHNIKE V PRAZE
50	170	0.0400	FP6-ICT
Donk	Verter	Value	
Rank	Vertex	Value	Organization
1	20	0.3931	Fraunhofer-Gesellschaft zur Förderung der angewandten Forschung e.V.
2	143	0.2473	
3	99	0.1906	
4	340	0.1834	Consiglio Nazionale delle Ricerche (CNR)
5	56	0.1832	Ecole Polytechnique Federale de Lausanne - EPFL - Swiss Federal Institute of
			Technology, Lausanne
6	107	0.1788	National Technical University of Athens (NTUA)
7	139	0.1729	
8	54	0.1710	VTT Technical Research Centre of Finland
9	274	0.1699	Thales Group
10	30		Telefonica de Espana SA
11	70	0.1647	UPM Universidad Politecnica de Madrid/Madrid Polytechnical University
12	59	0.1610	Institut National de Recherche en Informatique et en Automatique (INRIA)
			ETH Zürich - Eidgenössische Technische Hochschule - Swiss Federal Institute of
13	93	0.1514	Technology
14	126	0.1455	
15	57		France Telecom
16	419	0.1429	
17	213	0.1370	Universitat Politecnica de Catalunya (UPC)

18	359	0.1347	Helmholtz-Gemeinschaft (HHG)
10	136		Katholieke Universiteit Leuven
20	27		Politecnico di Milano
21	191		FIAT Gruppo
22	305		TNO - Netherlands Organisation for Applied Scientific Research
23	55		Center for Research and Technology Hellas - CERTH
24	176		Budapesti Mueszaki es Gazdasagtudomanyi Egyetem - Budapest University of
24	176	0.1205	Technology and Economics (BME)
25	8	0.1203	Philips NV
26	103	0.1199	University of Surrey (SurreyU)
27	146	0.1166	FORTH, Foundation for Research and Technology - Hellas
28	22	0.1153	IMEC (Interuniversity Micro Electronics Center)
29	460		University of Southampton (SotonU)
30	13	0.1122	Alcatel-Lucent
31	209		Technische Universität Wien/ Technical University Vienna (TU Wien)
32	60	0.1105	Karlsruher Institut für Technologie/Karlsruhe Institute of Technology - KIT
33	109	0.1027	Telecom Italia SPA
34	413	0.1025	
35	132	0.1009	*
36	660	0.1003	
37	447	0.1001	Universitá di Roma La Sapienza, University of Rome La Sapienza
38	101	0.0992	
39	410	0.0985	
40	108	0.0981	Technical University of Denmark - Danmarks Tekniske Universitet (DTU)
41	834		University of Patras
42	133	0.0966	Helsinki University of Technology, Teknillinen Korkeakoulu
43	159	0.0961	INESC - Instituto de Engenharia de Sistemas e Computadores/Institute for Systems
			and Computer Engineering
44	114	0.0957	University of London - UOL
45	168	0.0944	Universite de Geneve/University of Geneva (UNIGE)
46	138	0.0933	Rheinisch-Westfälische Technische Hochschule (RWTH) Aachen/RWTH Aachen
			University
47	207	0.0929	Magyar Tudomanyos Akademia - Hungarian Academy of Sciences (MTA)
10	1.47	0.0005	
48	147	0.0925	Imperial College London (ImperialCL)
49	187	0.0911	DaimlerChrysler AG
			DaimlerChrysler AG Universita degli Studi di Genova/University of Genova
49 50	187 166	0.0911 0.0901	DaimlerChrysler AG Universita degli Studi di Genova/University of Genova FP7-ICT
49 50 Rank	187 166 Vertex	0.0911 0.0901 Value	DaimlerChrysler AG Universita degli Studi di Genova/University of Genova FP7-ICT Organization
49 50 Rank 1	187 166 Vertex 7	0.0911 0.0901 Value 0.2735	DaimlerChrysler AG Universita degli Studi di Genova/University of Genova FP7-ICT Organization Fraunhofer-Gesellschaft zur Förderung der angewandten Forschung e.V.
49 50 Rank 1 2	187 166 Vertex 7 113	0.0911 0.0901 Value 0.2735 0.1727	DaimlerChrysler AG Universita degli Studi di Genova/University of Genova FP7-ICT Organization Fraunhofer-Gesellschaft zur Förderung der angewandten Forschung e.V. CENTRE NATIONAL DE LA RECHERCHE SCIENTIFIQUE - CNRS
49 50 Rank 1 2 3	187 166 Vertex 7 113 53	0.0911 0.0901 Value 0.2735 0.1727 0.1602	DaimlerChrysler AG Universita degli Studi di Genova/University of Genova FP7-ICT Organization Fraunhofer-Gesellschaft zur Förderung der angewandten Forschung e.V. CENTRE NATIONAL DE LA RECHERCHE SCIENTIFIQUE - CNRS VTT Technical Research Centre of Finland
49 50 Rank 1 2 3 4	187 166 Vertex 7 113 53 117	0.0911 0.0901 Value 0.2735 0.1727 0.1602 0.1578	DaimlerChrysler AG Universita degli Studi di Genova/University of Genova FP7-ICT Organization Fraunhofer-Gesellschaft zur Förderung der angewandten Forschung e.V. CENTRE NATIONAL DE LA RECHERCHE SCIENTIFIQUE - CNRS VTT Technical Research Centre of Finland Thales Group
49 50 Rank 1 2 3 4 5	187 166 Vertex 7 113 53 117 2	0.0911 0.0901 Value 0.2735 0.1727 0.1602 0.1578 0.1534	DaimlerChrysler AG Universita degli Studi di Genova/University of Genova FP7-ICT Organization Fraunhofer-Gesellschaft zur Förderung der angewandten Forschung e.V. CENTRE NATIONAL DE LA RECHERCHE SCIENTIFIQUE - CNRS VTT Technical Research Centre of Finland Thales Group COMMISSARIAT A LENERGIE ATOMIQUE (CEA)
49 50 Rank 1 2 3 4 5 6	187 166 Vertex 7 113 53 117 2 67	0.0911 0.0901 Value 0.2735 0.1727 0.1602 0.1578 0.1534 0.1470	DaimlerChrysler AG Universita degli Studi di Genova/University of Genova FP7-ICT Organization Fraunhofer-Gesellschaft zur Förderung der angewandten Forschung e.V. CENTRE NATIONAL DE LA RECHERCHE SCIENTIFIQUE - CNRS VTT Technical Research Centre of Finland Thales Group COMMISSARIAT A LENERGIE ATOMIQUE (CEA) Consiglio Nazionale delle Ricerche (CNR)
49 50 Rank 1 2 3 4 5 6 7	187 166 Vertex 7 113 53 117 2 67 194	0.0911 0.0901 Value 0.2735 0.1727 0.1602 0.1578 0.1534 0.1534 0.1470 0.1321	DaimlerChrysler AG Universita degli Studi di Genova/University of Genova FP7-ICT Organization Fraunhofer-Gesellschaft zur Förderung der angewandten Forschung e.V. CENTRE NATIONAL DE LA RECHERCHE SCIENTIFIQUE - CNRS VTT Technical Research Centre of Finland Thales Group COMMISSARIAT A LENERGIE ATOMIQUE (CEA) Consiglio Nazionale delle Ricerche (CNR) Institut National de Recherche en Informatique et en Automatique (INRIA)
49 50 Rank 1 2 3 4 5 6 7 7 8	187 166 Vertex 7 113 53 117 2 67 194 211	0.0911 0.0901 Value 0.2735 0.1727 0.1602 0.1578 0.1534 0.1534 0.1470 0.1321 0.1305	DaimlerChrysler AG Universita degli Studi di Genova/University of Genova FP7-ICT Organization Fraunhofer-Gesellschaft zur Förderung der angewandten Forschung e.V. CENTRE NATIONAL DE LA RECHERCHE SCIENTIFIQUE - CNRS VTT Technical Research Centre of Finland Thales Group COMMISSARIAT A LENERGIE ATOMIQUE (CEA) Consiglio Nazionale delle Ricerche (CNR) Institut National de Recherche en Informatique et en Automatique (INRIA) Telefonica de Espana SA
49 50 Rank 1 2 3 4 5 6 7	187 166 Vertex 7 113 53 117 2 67 194	0.0911 0.0901 Value 0.2735 0.1727 0.1602 0.1578 0.1534 0.1534 0.1470 0.1321	DaimlerChrysler AG Universita degli Studi di Genova/University of Genova FP7-ICT Organization Fraunhofer-Gesellschaft zur Förderung der angewandten Forschung e.V. CENTRE NATIONAL DE LA RECHERCHE SCIENTIFIQUE - CNRS VTT Technical Research Centre of Finland Thales Group COMMISSARIAT A LENERGIE ATOMIQUE (CEA) Consiglio Nazionale delle Ricerche (CNR) Institut National de Recherche en Informatique et en Automatique (INRIA) Telefonica de Espana SA Ecole Polytechnique Federale de Lausanne - EPFL - Swiss Federal Institute of
49 50 Rank 1 2 3 4 5 6 7 8 8 9	187 166 Vertex 7 113 53 117 2 67 194 211 93	0.0911 0.0901 Value 0.2735 0.1727 0.1602 0.1578 0.1534 0.1534 0.1470 0.1321 0.1305 0.1189	DaimlerChrysler AG Universita degli Studi di Genova/University of Genova FP7-ICT Organization Fraunhofer-Gesellschaft zur Förderung der angewandten Forschung e.V. CENTRE NATIONAL DE LA RECHERCHE SCIENTIFIQUE - CNRS VTT Technical Research Centre of Finland Thales Group COMMISSARIAT A LENERGIE ATOMIQUE (CEA) Consiglio Nazionale delle Ricerche (CNR) Institut National de Recherche en Informatique et en Automatique (INRIA) Telefonica de Espana SA Ecole Polytechnique Federale de Lausanne - EPFL - Swiss Federal Institute of Technology, Lausanne
49 50 Rank 1 2 3 4 5 6 7 7 8	187 166 Vertex 7 113 53 117 2 67 194 211	0.0911 0.0901 Value 0.2735 0.1727 0.1602 0.1578 0.1534 0.1534 0.1470 0.1321 0.1305	DaimlerChrysler AG Universita degli Studi di Genova/University of Genova FP7-ICT Organization Fraunhofer-Gesellschaft zur Förderung der angewandten Forschung e.V. CENTRE NATIONAL DE LA RECHERCHE SCIENTIFIQUE - CNRS VTT Technical Research Centre of Finland Thales Group COMMISSARIAT A LENERGIE ATOMIQUE (CEA) Consiglio Nazionale delle Ricerche (CNR) Institut National de Recherche en Informatique et en Automatique (INRIA) Telefonica de Espana SA Ecole Polytechnique Federale de Lausanne - EPFL - Swiss Federal Institute of
49 50 Rank 1 2 3 4 5 6 7 8 8 9	187 166 Vertex 7 113 53 117 2 67 194 211 93	0.0911 0.0901 Value 0.2735 0.1727 0.1602 0.1578 0.1534 0.1534 0.1470 0.1321 0.1305 0.1189	DaimlerChrysler AG Universita degli Studi di Genova/University of Genova FP7-ICT Organization Fraunhofer-Gesellschaft zur Förderung der angewandten Forschung e.V. CENTRE NATIONAL DE LA RECHERCHE SCIENTIFIQUE - CNRS VTT Technical Research Centre of Finland Thales Group COMMISSARIAT A LENERGIE ATOMIQUE (CEA) Consiglio Nazionale delle Ricerche (CNR) Institut National de Recherche en Informatique et en Automatique (INRIA) Telefonica de Espana SA Ecole Polytechnique Federale de Lausanne - EPFL - Swiss Federal Institute of Technology, Lausanne ETH Zürich - Eidgenössische Technische Hochschule - Swiss Federal Institute of
49 50 Rank 1 2 3 4 5 6 7 7 8 8 9 10	187 166 Vertex 7 113 53 117 2 67 194 211 93 94	0.0911 0.0901 Value 0.2735 0.1727 0.1602 0.1578 0.1534 0.1534 0.1470 0.1321 0.1305 0.1189 0.1185	DaimlerChrysler AG Universita degli Studi di Genova/University of Genova FP7-ICT Organization Fraunhofer-Gesellschaft zur Förderung der angewandten Forschung e.V. CENTRE NATIONAL DE LA RECHERCHE SCIENTIFIQUE - CNRS VTT Technical Research Centre of Finland Thales Group COMMISSARIAT A LENERGIE ATOMIQUE (CEA) Consiglio Nazionale delle Ricerche (CNR) Institut National de Recherche en Informatique et en Automatique (INRIA) Telefonica de Espana SA Ecole Polytechnique Federale de Lausanne - EPFL - Swiss Federal Institute of Technology, Lausanne ETH Zürich - Eidgenössische Technische Hochschule - Swiss Federal Institute of Technology Technische Universität Wien/ Technical University Vienna (TU Wien)
49 50 Rank 1 2 3 4 5 6 7 7 8 8 9 10 11	187 166 Vertex 7 113 53 117 2 67 194 211 93 93 94 26	0.0911 0.0901 Value 0.2735 0.1727 0.1602 0.1578 0.1534 0.1534 0.1470 0.1321 0.1305 0.1189 0.1185 0.1165	DaimlerChrysler AG Universita degli Studi di Genova/University of Genova FP7-ICT Organization Fraunhofer-Gesellschaft zur Förderung der angewandten Forschung e.V. CENTRE NATIONAL DE LA RECHERCHE SCIENTIFIQUE - CNRS VTT Technical Research Centre of Finland Thales Group COMMISSARIAT A LENERGIE ATOMIQUE (CEA) Consiglio Nazionale delle Ricerche (CNR) Institut National de Recherche en Informatique et en Automatique (INRIA) Telefonica de Espana SA Ecole Polytechnique Federale de Lausanne - EPFL - Swiss Federal Institute of Technology, Lausanne ETH Zürich - Eidgenössische Technische Hochschule - Swiss Federal Institute of Technology Technische Universität Wien/ Technical University Vienna (TU Wien) Helmholtz-Gemeinschaft (HHG)
49 50 Rank 1 2 3 4 5 6 7 7 8 8 9 10 11 12	187 166 Vertex 7 113 53 117 2 67 194 211 93 93 94 26 96	0.0911 0.0901 Value 0.2735 0.1727 0.1602 0.1578 0.1534 0.1534 0.1470 0.1321 0.1305 0.1189 0.1185 0.1165 0.1145	DaimlerChrysler AG Universita degli Studi di Genova/University of Genova FP7-ICT Organization Fraunhofer-Gesellschaft zur Förderung der angewandten Forschung e.V. CENTRE NATIONAL DE LA RECHERCHE SCIENTIFIQUE - CNRS VTT Technical Research Centre of Finland Thales Group COMMISSARIAT A LENERGIE ATOMIQUE (CEA) Consiglio Nazionale delle Ricerche (CNR) Institut National de Recherche en Informatique et en Automatique (INRIA) Telefonica de Espana SA Ecole Polytechnique Federale de Lausanne - EPFL - Swiss Federal Institute of Technology, Lausanne ETH Zürich - Eidgenössische Technische Hochschule - Swiss Federal Institute of Technology Technische Universität Wien/ Technical University Vienna (TU Wien) Helmholtz-Gemeinschaft (HHG)
49 50 Rank 1 2 3 4 5 6 7 7 8 8 9 9 10 11 12 13	187 166 Vertex 7 113 53 117 2 67 194 211 93 93 94 26 96 190	0.0911 0.0901 Value 0.2735 0.1727 0.1602 0.1578 0.1534 0.1534 0.1470 0.1321 0.1305 0.1189 0.1185 0.1165 0.1145 0.1092	DaimlerChrysler AG Universita degli Studi di Genova/University of Genova FP7-ICT Organization Fraunhofer-Gesellschaft zur Förderung der angewandten Forschung e.V. CENTRE NATIONAL DE LA RECHERCHE SCIENTIFIQUE - CNRS VTT Technical Research Centre of Finland Thales Group COMMISSARIAT A LENERGIE ATOMIQUE (CEA) Consiglio Nazionale delle Ricerche (CNR) Institut National de Recherche en Informatique et en Automatique (INRIA) Telefonica de Espana SA Ecole Polytechnique Federale de Lausanne - EPFL - Swiss Federal Institute of Technology, Lausanne ETH Zürich - Eidgenössische Technische Hochschule - Swiss Federal Institute of Technology Technische Universität Wien/ Technical University Vienna (TU Wien) Helmholtz-Gemeinschaft (HHG) UPM Universidad Politecnica de Madrid/Madrid Polytechnical University Royal Institute of Technology - Kungliga Tekniska Högskolan (KTH)
49 50 Rank 1 2 3 4 5 6 7 7 8 8 9 9 10 11 12 13 14	187 166 Vertex 7 113 53 117 2 67 194 211 93 93 94 26 96 190 64	0.0911 0.0901 Value 0.2735 0.1727 0.1602 0.1578 0.1534 0.1534 0.1470 0.1321 0.1305 0.1189 0.1185 0.1185 0.1165 0.1145 0.1092 0.1092 0.1052 0.1048	DaimlerChrysler AG Universita degli Studi di Genova/University of Genova FP7-ICT Organization Fraunhofer-Gesellschaft zur Förderung der angewandten Forschung e.V. CENTRE NATIONAL DE LA RECHERCHE SCIENTIFIQUE - CNRS VTT Technical Research Centre of Finland Thales Group COMMISSARIAT A LENERGIE ATOMIQUE (CEA) Consiglio Nazionale delle Ricerche (CNR) Institut National de Recherche en Informatique et en Automatique (INRIA) Telefonica de Espana SA Ecole Polytechnique Federale de Lausanne - EPFL - Swiss Federal Institute of Technology, Lausanne ETH Zürich - Eidgenössische Technische Hochschule - Swiss Federal Institute of Technology Technische Universität Wien/ Technical University Vienna (TU Wien) Helmholtz-Gemeinschaft (HHG) UPM Universidad Politecnica de Madrid/Madrid Polytechnical University Royal Institute of Technology - Kungliga Tekniska Högskolan (KTH) Alcatel-Lucent Politecnico di Milano
49 50 Rank 1 2 3 4 5 6 7 7 8 8 9 9 10 11 12 13 14 15	187 166 Vertex 7 113 53 117 2 67 194 211 93 94 26 96 190 64 176	0.0911 0.0901 Value 0.2735 0.1727 0.1602 0.1578 0.1534 0.1534 0.1470 0.1321 0.1305 0.1189 0.1185 0.1185 0.1165 0.1145 0.1092 0.1092 0.1052 0.1048 0.1036	DaimlerChrysler AG Universita degli Studi di Genova/University of Genova FP7-ICT Organization Fraunhofer-Gesellschaft zur Förderung der angewandten Forschung e.V. CENTRE NATIONAL DE LA RECHERCHE SCIENTIFIQUE - CNRS VTT Technical Research Centre of Finland Thales Group COMMISSARIAT A LENERGIE ATOMIQUE (CEA) Consiglio Nazionale delle Ricerche (CNR) Institut National de Recherche en Informatique et en Automatique (INRIA) Telefonica de Espana SA Ecole Polytechnique Federale de Lausanne - EPFL - Swiss Federal Institute of Technology, Lausanne ETH Zürich - Eidgenössische Technische Hochschule - Swiss Federal Institute of Technology Technische Universität Wien/ Technical University Vienna (TU Wien) Helmholtz-Gemeinschaft (HHG) UPM Universidad Politecnica de Madrid/Madrid Polytechnical University Royal Institute of Technology - Kungliga Tekniska Högskolan (KTH) Alcatel-Lucent Politecnico di Milano Philips NV
49 50 Rank 1 2 3 4 5 6 7 7 8 9 9 10 11 12 13 14 15 16	187 166 Vertex 7 113 53 117 2 67 194 211 93 94 26 96 190 64 176 60	0.0911 0.0901 Value 0.2735 0.1727 0.1602 0.1578 0.1534 0.1534 0.1470 0.1321 0.1305 0.1189 0.1185 0.1185 0.1165 0.1145 0.1092 0.1092 0.1052 0.1048 0.1036	DaimlerChrysler AG Universita degli Studi di Genova/University of Genova FP7-ICT Organization Fraunhofer-Gesellschaft zur Förderung der angewandten Forschung e.V. CENTRE NATIONAL DE LA RECHERCHE SCIENTIFIQUE - CNRS VTT Technical Research Centre of Finland Thales Group COMMISSARIAT A LENERGIE ATOMIQUE (CEA) Consiglio Nazionale delle Ricerche (CNR) Institut National de Recherche en Informatique et en Automatique (INRIA) Telefonica de Espana SA Ecole Polytechnique Federale de Lausanne - EPFL - Swiss Federal Institute of Technology, Lausanne ETH Zürich - Eidgenössische Technische Hochschule - Swiss Federal Institute of Technology Technische Universität Wien/ Technical University Vienna (TU Wien) Helmholtz-Gemeinschaft (HHG) UPM Universidad Politecnica de Madrid/Madrid Polytechnical University Royal Institute of Technology - Kungliga Tekniska Högskolan (KTH) Alcatel-Lucent Politecnico di Milano Philips NV IMEC (Interuniversity Micro Electronics Center)
49 50 Rank 1 2 3 4 5 6 7 7 8 9 9 10 11 12 13 14 15 16 17	187 166 Vertex 7 113 53 117 2 67 194 211 93 94 26 96 190 64 176 60 253	0.0911 0.0901 Value 0.2735 0.1727 0.1602 0.1578 0.1534 0.1534 0.1534 0.1470 0.1321 0.1305 0.1189 0.1185 0.1165 0.1145 0.1092 0.1092 0.1052 0.1048 0.1036 0.1008	DaimlerChrysler AG Universita degli Studi di Genova/University of Genova FP7-ICT Organization Fraunhofer-Gesellschaft zur Förderung der angewandten Forschung e.V. CENTRE NATIONAL DE LA RECHERCHE SCIENTIFIQUE - CNRS VTT Technical Research Centre of Finland Thales Group COMMISSARIAT A LENERGIE ATOMIQUE (CEA) Consiglio Nazionale delle Ricerche (CNR) Institut National de Recherche en Informatique et en Automatique (INRIA) Telefonica de Espana SA Ecole Polytechnique Federale de Lausanne - EPFL - Swiss Federal Institute of Technology, Lausanne ETH Zürich - Eidgenössische Technische Hochschule - Swiss Federal Institute of Technology Technische Universität Wien/ Technical University Vienna (TU Wien) Helmholtz-Gemeinschaft (HHG) UPM Universidad Politecnica de Madrid/Madrid Polytechnical University Royal Institute of Technology - Kungliga Tekniska Högskolan (KTH) Alcatel-Lucent Politecnico di Milano Philips NV IMEC (Interuniversity Micro Electronics Center) Siemens AG
49 50 Rank 1 2 3 4 5 6 7 8 9 9 10 11 12 13 14 15 16 17 18	187 166 Vertex 7 113 53 117 2 67 194 211 93 94 26 96 190 64 176 60 253 29	0.0911 0.0901 Value 0.2735 0.1727 0.1602 0.1578 0.1534 0.1534 0.1470 0.1321 0.1305 0.1189 0.1185 0.1165 0.1145 0.1092 0.1092 0.1052 0.1048 0.1036	DaimlerChrysler AG Universita degli Studi di Genova/University of Genova FP7-ICT Organization Fraunhofer-Gesellschaft zur Förderung der angewandten Forschung e.V. CENTRE NATIONAL DE LA RECHERCHE SCIENTIFIQUE - CNRS VTT Technical Research Centre of Finland Thales Group COMMISSARIAT A LENERGIE ATOMIQUE (CEA) Consiglio Nazionale delle Ricerche (CNR) Institut National de Recherche en Informatique et en Automatique (INRIA) Telefonica de Espana SA Ecole Polytechnique Federale de Lausanne - EPFL - Swiss Federal Institute of Technology, Lausanne ETH Zürich - Eidgenössische Technische Hochschule - Swiss Federal Institute of Technology Technische Universität Wien/ Technical University Vienna (TU Wien) Helmholtz-Gemeinschaft (HHG) UPM Universidad Politecnica de Madrid/Madrid Polytechnical University Royal Institute of Technology - Kungliga Tekniska Högskolan (KTH) Alcatel-Lucent Politecnico di Milano Philips NV IMEC (Interuniversity Micro Electronics Center) Siemens AG National Technical University of Athens (NTUA)
49 50 Rank 1 2 3 4 5 6 7 7 8 9 9 10 10 11 12 13 14 15 16 17 18 19 20 21	187 166 Vertex 7 113 53 117 2 67 194 211 93 94 26 96 190 64 176 60 253 29 233	0.0911 0.0901 Value 0.2735 0.1727 0.1602 0.1578 0.1534 0.1534 0.1534 0.1470 0.1321 0.1305 0.1189 0.1185 0.1165 0.1145 0.1092 0.1092 0.1052 0.1048 0.1036 0.1008	DaimlerChrysler AG Universita degli Studi di Genova/University of Genova FP7-ICT Organization Fraunhofer-Gesellschaft zur Förderung der angewandten Forschung e.V. CENTRE NATIONAL DE LA RECHERCHE SCIENTIFIQUE - CNRS VTT Technical Research Centre of Finland Thales Group COMMISSARIAT A LENERGIE ATOMIQUE (CEA) Consiglio Nazionale delle Ricerche (CNR) Institut National de Recherche en Informatique et en Automatique (INRIA) Telefonica de Espana SA Ecole Polytechnique Federale de Lausanne - EPFL - Swiss Federal Institute of Technology, Lausanne ETH Zürich - Eidgenössische Technische Hochschule - Swiss Federal Institute of Technology Technische Universität Wien/ Technical University Vienna (TU Wien) Helmholtz-Gemeinschaft (HHG) UPM Universidad Politecnica de Madrid/Madrid Polytechnical University Royal Institute of Technology - Kungliga Tekniska Högskolan (KTH) Alcatel-Lucent Politecnico di Milano Philips NV IMEC (Interuniversity Micro Electronics Center) Siemens AG National Technical University of Athens (NTUA) University of London - UOL
49 50 Rank 1 2 3 4 5 6 7 7 8 9 9 10 10 11 12 13 14 15 16 17 18 19 20	187 166 Vertex 7 113 53 117 2 67 194 211 93 94 26 96 190 64 176 60 253 29 233 199	0.0911 0.0901 Value 0.2735 0.1727 0.1602 0.1578 0.1534 0.1534 0.1534 0.1534 0.1321 0.1305 0.1189 0.1185 0.1185 0.1165 0.1145 0.1092 0.1092 0.1092 0.1048 0.1036 0.1008 0.1008 0.0988	DaimlerChrysler AG Universita degli Studi di Genova/University of Genova FP7-ICT Organization Fraunhofer-Gesellschaft zur Förderung der angewandten Forschung e.V. CENTRE NATIONAL DE LA RECHERCHE SCIENTIFIQUE - CNRS VTT Technical Research Centre of Finland Thales Group COMMISSARIAT A LENERGIE ATOMIQUE (CEA) Consiglio Nazionale delle Ricerche (CNR) Institut National de Recherche en Informatique et en Automatique (INRIA) Telefonica de Espana SA Ecole Polytechnique Federale de Lausanne - EPFL - Swiss Federal Institute of Technology, Lausanne ETH Zürich - Eidgenössische Technische Hochschule - Swiss Federal Institute of Technology Technische Universität Wien/ Technical University Vienna (TU Wien) Helmholtz-Gemeinschaft (HHG) UPM Universidad Politecnica de Madrid/Madrid Polytechnical University Royal Institute of Technology - Kungliga Tekniska Högskolan (KTH) Alcel-Lucent Politecnico di Milano Philips NV IMEC (Interuniversity Micro Electronics Center) Siemens AG National Technical University of Athens (NTUA) University of London - UOL Katholieke Unive
49 50 Rank 1 2 3 4 5 6 7 7 8 8 9 10 11 12 13 14 15 16 17 18 19 20 21 22	187 166 Vertex 7 113 53 117 2 67 194 211 93 94 26 96 190 64 176 60 253 29 233 199 145 30	0.0911 0.0901 Value 0.2735 0.1727 0.1602 0.1578 0.1534 0.1534 0.1534 0.1305 0.1189 0.1185 0.1185 0.1185 0.1185 0.1185 0.1185 0.1185 0.1185 0.1185 0.1185 0.1185 0.1102 0.1092 0.1092 0.1052 0.1048 0.1036 0.1008 0.0988 0.0980	DaimlerChrysler AG Universita degli Studi di Genova/University of Genova FP7-ICT Organization Fraunhofer-Gesellschaft zur Förderung der angewandten Forschung e.V. CENTRE NATIONAL DE LA RECHERCHE SCIENTIFIQUE - CNRS VTT Technical Research Centre of Finland Thales Group COMMISSARIAT A LENERGIE ATOMIQUE (CEA) Consiglio Nazionale delle Ricerche (CNR) Institut National de Recherche en Informatique et en Automatique (INRIA) Telefonica de Espana SA Ecole Polytechnique Federale de Lausanne - EPFL - Swiss Federal Institute of Technology, Lausanne ETH Zürich - Eidgenössische Technische Hochschule - Swiss Federal Institute of Technology Technology Technology UPM Universität Wien/ Technical University Vienna (TU Wien) Helmholtz-Gemeinschaft (HHG) UPM Universidad Politecnica de Madrid/Madrid Polytechnical University Royal Institute of Technology - Kungliga Tekniska Högskolan (KTH) Alcatel-Lucent Politecnico di Milano Philips NV IMEC (Interuniversity Micro Electronics Center) Siemens AG National Technical University of Athens (NTUA) University of Lo
49 50 Rank 1 2 3 4 5 6 7 7 8 9 10 10 11 12 13 14 15 16 17 18 19 20 21 22 23	187 166 Vertex 7 113 53 117 2 67 194 211 93 94 26 96 190 64 176 60 253 29 233 199 145 30 84	0.0911 0.0901 Value 0.2735 0.1727 0.1602 0.1578 0.1534 0.1534 0.1534 0.1470 0.1321 0.1305 0.1189 0.1185 0.1185 0.1185 0.1185 0.1185 0.1185 0.1165 0.1145 0.1092 0.1092 0.1092 0.1052 0.1048 0.1036 0.1008 0.0988 0.0980 0.0980	DaimlerChrysler AG Universita degli Studi di Genova/University of Genova FP7-ICT Organization Fraunhofer-Gesellschaft zur Förderung der angewandten Forschung e.V. CENTRE NATIONAL DE LA RECHERCHE SCIENTIFIQUE - CNRS VTT Technical Research Centre of Finland Thales Group COMMISSARIAT A LENERGIE ATOMIQUE (CEA) Consiglio Nazionale delle Ricerche (CNR) Institut National de Recherche en Informatique et en Automatique (INRIA) Telefonica de Espana SA Ecole Polytechnique Federale de Lausanne - EPFL - Swiss Federal Institute of Technology, Lausanne ETH Zürich - Eidgenössische Technische Hochschule - Swiss Federal Institute of Technology Technische Universität Wien/ Technical University Vienna (TU Wien) Helmholtz-Gemeinschaft (HHG) UPM Universidad Politecnica de Madrid/Madrid Polytechnical University Royal Institute of Technology - Kungliga Tekniska Högskolan (KTH) Alcatel-Lucent Politecnico di Milano Philips NV IMEC (Interuniversity Micro Electronics Center) Siemens AG National Technical University of Athens (NTUA) University of London - UOL Katholieke Uni
49 50 Rank 1 2 3 4 5 6 7 7 8 8 9 10 11 12 13 14 15 16 17 18 19 20 21 22	187 166 Vertex 7 113 53 117 2 67 194 211 93 94 26 96 190 64 176 60 253 29 233 199 145 30	0.0911 0.0901 Value 0.2735 0.1727 0.1602 0.1578 0.1534 0.1534 0.1534 0.1305 0.1189 0.1185 0.1185 0.1185 0.1185 0.1185 0.1185 0.1185 0.1185 0.1185 0.1185 0.1185 0.1102 0.1092 0.1092 0.1052 0.1048 0.1036 0.1008 0.0988 0.0980	DaimlerChrysler AG Universita degli Studi di Genova/University of Genova FP7-ICT Organization Fraunhofer-Gesellschaft zur Förderung der angewandten Forschung e.V. CENTRE NATIONAL DE LA RECHERCHE SCIENTIFIQUE - CNRS VTT Technical Research Centre of Finland Thales Group COMMISSARIAT A LENERGIE ATOMIQUE (CEA) Consiglio Nazionale delle Ricerche (CNR) Institut National de Recherche en Informatique et en Automatique (INRIA) Telefonica de Espana SA Ecole Polytechnique Federale de Lausanne - EPFL - Swiss Federal Institute of Technology, Lausanne ETH Zürich - Eidgenössische Technische Hochschule - Swiss Federal Institute of Technology Technology Technology UPM Universität Wien/ Technical University Vienna (TU Wien) Helmholtz-Gemeinschaft (HHG) UPM Universidad Politecnica de Madrid/Madrid Polytechnical University Royal Institute of Technology - Kungliga Tekniska Högskolan (KTH) Alcatel-Lucent Politecnico di Milano Philips NV IMEC (Interuniversity Micro Electronics Center) Siemens AG National Technical University of Athens (NTUA) University of Lo

25	205	0.0952	Eindhoven University of Technology
26	13	0.0932	Chalmers University of Technology
27	102	0.0928	Universität Stuttgart/University of Stuttgart
28	33	0.0920	STMicroelectronics NV
29	41	0.0843	FIAT Gruppo
30	122	0.0819	Karlsruher Institut für Technologie/Karlsruhe Institute of Technology - KIT
31	206	0.0819	France Telecom
32	151	0.0803	University of Cambridge (CU)
33	356	0.0791	Technische Universität Berlin/Berlin University of Technology
34	49	0.0779	TNO - Netherlands Organisation for Applied Scientific Research
35	351	0.0779	Universitat Politecnica de Catalunya (UPC)
36	316	0.0775	SAP AG
37	232	0.0747	National and Kapodistrian University of Athens (UOA)
38	456	0.0743	
39	146	0.0707	
40	14	0.0703	
41	149	0.0703	Universita degli Studi di Bologna, University of Bologna
42	242	0.0691	Imperial College London (ImperialCL)
43	183	0.0687	Technische Universität München/Technical University of Munich
44	263	0.0687	Groupe des ecoles des Telecommunications
45	215	0.0683	UPV Universidad Politecnica de Valencia - Politechnical University of Valencia
46	381	0.0679	Alborg Universitet
47	1	0.0675	Budapest University of Technology and Economics (BME)
48	352	0.0667	FORTH, Foundation for Research and Technology - Hellas
49	210	0.0659	
50	343	0.0655	IT - Instituto de Telecomunicacões/Telecommunications Institute

C.2 FPx-Biotech

			FP5-Biotech
Rank	Vertex	Value	Organization
1	16	0.2366	CENTRE NATIONAL DE LA RECHERCHE SCIENTIFIQUE - CNRS
2	33	0.1644	Helmholtz-Gemeinschaft (HHG)
3	51	0.1492	CSIC - Consejo Superior de Investigaciones Científicas/Higher Council for Scientific Research
4	18	0.1323	Institut National de la Sante Et de la Recherche Medicale - INSERM
5	44	0.1283	Max-Planck-Gesellschaft zur Förderung der Wissenschaften eV (MPG)
6	89	0.1187	Institut National de la Recherche Agronomique (INRA)
7	30	0.1131	University of Copenhagen - Koebenhavns Universitet (KU)
8	41	0.1131	Consiglio Nazionale delle Ricerche (CNR)
9	48	0.1059	Universiteit Leiden /Leiden University
10	70	0.1002	Universiteit Utrecht/Utrecht University
11	87	0.0978	University of London - UOL
12	38	0.0962	Karolinska Institutet
13	201	0.0954	Biotechnology and Biological Sciences Research Council (BBSRC)
14	191	0.0954	Wageningen UR (EDU)
15	91	0.0930	Rijksuniversiteit Groningen
16	19	0.0922	Lund University
17	63	0.0890	University of Manchester (ManU)
18	17	0.0842	Imperial College London (ImperialCL)
19	85	0.0778	Universität Zürich - University of Zürich (UZ)
20	32	0.0762	Eberhard Karls Universität Tübingen/Eberhard Karls University of Tuebingen
21	248	0.0730	Georg-August-Universität Göttingen/Georg-August-University Göttingen
22	79	0.0714	Federation Nationale des Centres de Lutte Contre le Cancer (FNLCC)
23	14	0.0690	University of Umea/ Umea Universitet
24	340	0.0690	Katholieke Universiteit Leuven
25	9	0.0690	Technical University of Denmark - Danmarks Tekniske Universitet (DTU)
26	131	0.0690	University of Uppsala
27	15	0.0682	Weizmann Institute of Science (Weizmann)
28	210	0.0658	VIB (Flanders Interuniversity Institute for Biotechnology)
29	66	0.0650	European Molecular Biology Laboratory (EMBL)
30	241	0.0642	University of Helsinki, Helsingin Yliopisto
31	102	0.0642	Universitá di Roma La Sapienza, University of Rome La Sapienza

32	114	በ በራበባ	Polish Academy of Sciences / Polska Akademia Nauk (PAS/PAN)
33	415		Radboud Universiteit Nijmegen
			CIEMAT - Centro de Investigaciones Energeticas, Medioambientales y
34	617	0.0609	Tecnologicas/Centre for Energy, Environmental and Technological Research
35	36	0.0609	University of Newcastle upon Tyne (NCL)
36	141	0.0609	University of Cambridge (CU)
37	31	0.0601	University of Dublin - Trinity College (TCD)
38	97	0.0601	University of York (YorkU)
39	238		Swedish University of Agricultural Sciences (SLU)
40	25		University of Oxford (OU)
41	251		Wageningen UR (ROR)
42	206		Technische Universität Wien/ Technical University Vienna (TU Wien)
43	330		Hebrew University of Jerusalem (HUJ)
44	74	0.0585	Universita degli Studi di Milano, University of Milan
45	52		Institut Pasteur
			ETH Zürich - Eidgenössische Technische Hochschule - Swiss Federal Institute of
46	133	0.0561	Technology
47	34	0.0553	Medical Research Council (MRC), UK
48	198		Wissenschaftsgemeinschaft Gottfried Wilhelm Leibniz e.V.
49	208		Universite de Paris XI (Universite Paris-Sud)
50	791		National Technical University of Athens (NTUA)
20			FP6-Biotech
Rank	Vertex	Value	Organization
1	119	0.3109	Institut National de la Sante Et de la Recherche Medicale - INSERM
2	165		Karolinska Institutet
3	105		CENTRE NATIONAL DE LA RECHERCHE SCIENTIFIQUE - CNRS
4	157		University of London - UOL
5	118		Helmholtz-Gemeinschaft (HHG)
6	52		Imperial College London (ImperialCL)
7	122		Max-Planck-Gesellschaft zur Förderung der Wissenschaften eV (MPG)
8	465	0.2030	University of Helsinki, Helsingin Yliopisto
0	405		CSIC - Consejo Superior de Investigaciones Científicas/Higher Council for Scientific
9	231	0.1933	Research
10	287	0.1923	Universiteit Leiden /Leiden University
11	151		Lund University
12	311		Consiglio Nazionale delle Ricerche (CNR)
12	130		University of Oxford (OU)
13	130		Ludwig-Maximilians-Universität München
15	266		Kings College London - KCL - UOL
15			Katholieke Universiteit Leuven
17	209		Universiteit van Amsterdam/University of Amsterdam
17	199	0.1615	Charite - Universitätsmedizin Berlin
10	199		
19			University of Uppsala
20	10/	0 1501	
20	194	0.1591	Universiteit Utrecht/Utrecht University Universite degli Studi di Milano, University of Milan
21	908	0.1577	Universita degli Studi di Milano, University of Milan
21 22	908 117	0.1577 0.1553	Universita degli Studi di Milano, University of Milan Technische Universität München/Technical University of Munich
21 22 23	908 117 566	0.1577 0.1553 0.1546	Universita degli Studi di Milano, University of Milan Technische Universität München/Technical University of Munich University of Copenhagen - Koebenhavns Universitet (KU)
21 22 23 24	908 117 566 163	0.1577 0.1553 0.1546 0.1519	Universita degli Studi di Milano, University of Milan Technische Universität München/Technical University of Munich University of Copenhagen - Koebenhavns Universitet (KU) Institut Pasteur
21 22 23 24 25	908 117 566 163 133	0.1577 0.1553 0.1546 0.1519 0.1508	Universita degli Studi di Milano, University of Milan Technische Universität München/Technical University of Munich University of Copenhagen - Koebenhavns Universitet (KU) Institut Pasteur Erasmus Universiteit Rotterdam/Erasmus University Rotterdam
21 22 23 24 25 26	908 117 566 163 133 128	0.1577 0.1553 0.1546 0.1519 0.1508 0.1495	Universita degli Studi di Milano, University of Milan Technische Universität München/Technical University of Munich University of Copenhagen - Koebenhavns Universitet (KU) Institut Pasteur Erasmus Universiteit Rotterdam/Erasmus University Rotterdam University of Aarhus - Aarhus Universitet (AU)
21 22 23 24 25 26 27	908 117 566 163 133 128 123	0.1577 0.1553 0.1546 0.1519 0.1508 0.1495 0.1491	Universita degli Studi di Milano, University of Milan Technische Universität München/Technical University of Munich University of Copenhagen - Koebenhavns Universitet (KU) Institut Pasteur Erasmus Universiteit Rotterdam/Erasmus University Rotterdam University of Aarhus - Aarhus Universitet (AU) Medical Research Council (MRC), UK
21 22 23 24 25 26 27 28	908 117 566 163 133 128 123 314	0.1577 0.1553 0.1546 0.1519 0.1508 0.1495 0.1491 0.1491	Universita degli Studi di Milano, University of Milan Technische Universität München/Technical University of Munich University of Copenhagen - Koebenhavns Universitet (KU) Institut Pasteur Erasmus Universiteit Rotterdam/Erasmus University Rotterdam University of Aarhus - Aarhus Universitet (AU) Medical Research Council (MRC), UK Institut National de la Recherche Agronomique (INRA)
21 22 23 24 25 26 27 28 29	908 117 566 163 133 128 123 314 259	0.1577 0.1553 0.1546 0.1519 0.1508 0.1495 0.1491 0.1491 0.1488	Universita degli Studi di Milano, University of Milan Technische Universität München/Technical University of Munich University of Copenhagen - Koebenhavns Universitet (KU) Institut Pasteur Erasmus Universiteit Rotterdam/Erasmus University Rotterdam University of Aarhus - Aarhus Universitet (AU) Medical Research Council (MRC), UK Institut National de la Recherche Agronomique (INRA) COMMISSARIAT A LENERGIE ATOMIQUE (CEA)
21 22 23 24 25 26 27 28 29 30	908 117 566 163 133 128 123 314 259 139	0.1577 0.1553 0.1546 0.1519 0.1508 0.1495 0.1491 0.1491 0.1488 0.1484	Universita degli Studi di Milano, University of Milan Technische Universität München/Technical University of Munich University of Copenhagen - Koebenhavns University (KU) Institut Pasteur Erasmus Universiteit Rotterdam/Erasmus University Rotterdam University of Aarhus - Aarhus Universitet (AU) Medical Research Council (MRC), UK Institut National de la Recherche Agronomique (INRA) COMMISSARIAT A LENERGIE ATOMIQUE (CEA) Albert-Ludwigs-Universität Freiburg
21 22 23 24 25 26 27 28 29	908 117 566 163 133 128 123 314 259	0.1577 0.1553 0.1546 0.1519 0.1508 0.1495 0.1491 0.1491 0.1488 0.1484	Universita degli Studi di Milano, University of Milan Technische Universität München/Technical University of Munich University of Copenhagen - Koebenhavns University of Munich Institut Pasteur Erasmus Universiteit Rotterdam/Erasmus University Rotterdam University of Aarhus - Aarhus Universitet (AU) Medical Research Council (MRC), UK Institut National de la Recherche Agronomique (INRA) COMMISSARIAT A LENERGIE ATOMIQUE (CEA) Albert-Ludwigs-Universität Freiburg European Molecular Biology Laboratory (EMBL)
21 22 23 24 25 26 27 28 29 30	908 117 566 163 133 128 123 314 259 139	0.1577 0.1553 0.1546 0.1519 0.1508 0.1495 0.1491 0.1491 0.1488 0.1484	Universita degli Studi di Milano, University of Milan Technische Universität München/Technical University of Munich University of Copenhagen - Koebenhavns University (KU) Institut Pasteur Erasmus Universiteit Rotterdam/Erasmus University Rotterdam University of Aarhus - Aarhus Universitet (AU) Medical Research Council (MRC), UK Institut National de la Recherche Agronomique (INRA) COMMISSARIAT A LENERGIE ATOMIQUE (CEA) Albert-Ludwigs-Universität Freiburg
21 22 23 24 25 26 27 28 29 30 31	908 117 566 163 133 128 123 314 259 139 210	0.1577 0.1553 0.1546 0.1519 0.1508 0.1495 0.1491 0.1491 0.1488 0.1484 0.1478	Universita degli Studi di Milano, University of Milan Technische Universität München/Technical University of Munich University of Copenhagen - Koebenhavns University of Munich Institut Pasteur Erasmus Universiteit Rotterdam/Erasmus University Rotterdam University of Aarhus - Aarhus Universitet (AU) Medical Research Council (MRC), UK Institut National de la Recherche Agronomique (INRA) COMMISSARIAT A LENERGIE ATOMIQUE (CEA) Albert-Ludwigs-Universität Freiburg European Molecular Biology Laboratory (EMBL) Academy of Sciences of the Czech Republic / AKADEMIE VED CESKE
21 22 23 24 25 26 27 28 29 30 31 32	908 117 566 163 133 128 123 314 259 139 210 289 101	0.1577 0.1553 0.1546 0.1519 0.1508 0.1495 0.1491 0.1491 0.1488 0.1484 0.1478 0.1454	Universita degli Studi di Milano, University of Milan Technische Universität München/Technical University of Munich University of Copenhagen - Koebenhavns University of Munich Institut Pasteur Erasmus Universiteit Rotterdam/Erasmus University Rotterdam University of Aarhus - Aarhus Universitet (AU) Medical Research Council (MRC), UK Institut National de la Recherche Agronomique (INRA) COMMISSARIAT A LENERGIE ATOMIQUE (CEA) Albert-Ludwigs-Universität Freiburg European Molecular Biology Laboratory (EMBL) Academy of Sciences of the Czech Republic / AKADEMIE VED CESKE REPUBLIKY University of Cambridge (CU)
21 22 23 24 25 26 27 28 29 30 31 31 32 33 34	908 117 566 163 133 128 123 314 259 139 210 289 101 466	0.1577 0.1553 0.1546 0.1519 0.1508 0.1495 0.1491 0.1491 0.1488 0.1484 0.1478 0.1454 0.1454 0.1416	Universita degli Studi di Milano, University of Milan Technische Universität München/Technical University of Munich University of Copenhagen - Koebenhavns University of Munich Institut Pasteur Erasmus Universiteit Rotterdam/Erasmus University Rotterdam University of Aarhus - Aarhus Universitet (AU) Medical Research Council (MRC), UK Institut National de la Recherche Agronomique (INRA) COMMISSARIAT A LENERGIE ATOMIQUE (CEA) Albert-Ludwigs-Universität Freiburg European Molecular Biology Laboratory (EMBL) Academy of Sciences of the Czech Republic / AKADEMIE VED CESKE REPUBLIKY University of Cambridge (CU) University of Newcastle upon Tyne (NCL)
21 22 23 24 25 26 27 28 29 29 30 31 31 32 33 34 35	908 117 566 163 133 128 123 314 259 139 210 289 101 289 101 466 205	0.1577 0.1553 0.1546 0.1519 0.1508 0.1495 0.1491 0.1491 0.1488 0.1484 0.1478 0.1454 0.1454 0.1454	Universita degli Studi di Milano, University of Milan Technische Universität München/Technical University of Munich University of Copenhagen - Koebenhavns University of Munich Institut Pasteur Erasmus Universiteit Rotterdam/Erasmus University Rotterdam University of Aarhus - Aarhus Universitet (AU) Medical Research Council (MRC), UK Institut National de la Recherche Agronomique (INRA) COMMISSARIAT A LENERGIE ATOMIQUE (CEA) Albert-Ludwigs-Universität Freiburg European Molecular Biology Laboratory (EMBL) Academy of Sciences of the Czech Republic / AKADEMIE VED CESKE REPUBLIKY University of Cambridge (CU) University of Newcastle upon Tyne (NCL) Istituto Superiore di Sanitá (I.S.S.)
21 22 23 24 25 26 27 28 29 30 31 31 32 33 34 35 36	908 117 566 163 133 128 123 314 259 139 210 289 101 289 101 466 205 89	0.1577 0.1553 0.1546 0.1519 0.1508 0.1495 0.1491 0.1491 0.1488 0.1484 0.1484 0.1478 0.1454 0.1454 0.1454 0.1453 0.1416 0.1399 0.1378	Universita degli Studi di Milano, University of Milan Technische Universität München/Technical University of Munich University of Copenhagen - Koebenhavns University of Munich Institut Pasteur Erasmus Universiteit Rotterdam/Erasmus University Rotterdam University of Aarhus - Aarhus Universitet (AU) Medical Research Council (MRC), UK Institut National de la Recherche Agronomique (INRA) COMMISSARIAT A LENERGIE ATOMIQUE (CEA) Albert-Ludwigs-Universität Freiburg European Molecular Biology Laboratory (EMBL) Academy of Sciences of the Czech Republic / AKADEMIE VED CESKE REPUBLIKY University of Cambridge (CU) University of Newcastle upon Tyne (NCL) Istituto Superiore di Sanitá (I.S.S.) University of Birmingham (BirmU)
21 22 23 24 25 26 27 28 29 30 31 31 32 33 34 35 36 37	908 117 566 163 133 128 123 314 259 139 210 289 101 466 205 89 283	0.1577 0.1553 0.1546 0.1519 0.1508 0.1495 0.1491 0.1491 0.1488 0.1484 0.1478 0.1454 0.1454 0.1454 0.1454 0.1454 0.1399 0.1378 0.1358	Universita degli Studi di Milano, University of Milan Technische Universität München/Technical University of Munich University of Copenhagen - Koebenhavns University of Munich Institut Pasteur Erasmus Universiteit Rotterdam/Erasmus University Rotterdam University of Aarhus - Aarhus Universitet (AU) Medical Research Council (MRC), UK Institut National de la Recherche Agronomique (INRA) COMMISSARIAT A LENERGIE ATOMIQUE (CEA) Albert-Ludwigs-Universität Freiburg European Molecular Biology Laboratory (EMBL) Academy of Sciences of the Czech Republic / AKADEMIE VED CESKE REPUBLIKY University of Cambridge (CU) University of Newcastle upon Tyne (NCL) Istituto Superiore di Sanitá (I.S.S.) University of Birmingham (BirmU) Radboud Universiteit Nijmegen
21 22 23 24 25 26 27 28 29 30 31 31 32 33 34 35 36	908 117 566 163 133 128 123 314 259 139 210 289 101 289 101 466 205 89	0.1577 0.1553 0.1546 0.1519 0.1508 0.1495 0.1491 0.1491 0.1488 0.1484 0.1478 0.1454 0.1423 0.1454 0.1423 0.1416 0.1399 0.1378 0.1358 0.1344	Universita degli Studi di Milano, University of Milan Technische Universität München/Technical University of Munich University of Copenhagen - Koebenhavns University of Munich Institut Pasteur Erasmus Universiteit Rotterdam/Erasmus University Rotterdam University of Aarhus - Aarhus Universitet (AU) Medical Research Council (MRC), UK Institut National de la Recherche Agronomique (INRA) COMMISSARIAT A LENERGIE ATOMIQUE (CEA) Albert-Ludwigs-Universität Freiburg European Molecular Biology Laboratory (EMBL) Academy of Sciences of the Czech Republic / AKADEMIE VED CESKE REPUBLIKY University of Cambridge (CU) University of Newcastle upon Tyne (NCL) Istituto Superiore di Sanitá (I.S.S.) University of Birmingham (BirmU)

41 71 0.1310 Fraunholer-Gesellschaft zur Förderung der angewandten Forschung e.V. 42 256 0.1286 Medizinische Universität Heidelberg 43 256 0.1272 Reprecht-Kafts-Universität Heidelberg 44 206 0.1271 Reprecht-Kafts-Universität Heidelberg 45 386 0.1272 Technical Universitä Zarich-UT2) 46 152 0.1201 Reprecht-Kafts-Universität Zarich-UT2) 47 328 0.1226 Universitä Zarich-UT2) 48 126 0.1241 Universitä Zarich-UT2) 49 134 0.1200 Fondarione Centro San Ruffaele del Monte Tabor 70 0.713 0.1719 Westfälische Wilhelme-Universität Müuster 71 0.710 CENTRE NATIONAL DE LA RECHERCHE SCHENTHFQUE - CNRS 73 0.715 O.1714 (SC - Conse) Superior de Investigaciones Cientificas Higher Council for Scientific 74 0.81 O.1534 Wageningen UK (ROR) 75 0.1744 (SC - Conse) Superior de Investigaciones Cientificas Higher Council for Scientific 76 0.1				
44 226 0.1278 Ruprecht Karls Universität Hiedelberg 45 386 0.1272 Technical University of Denmark - Dammark STelniske Universite (DTU) 46 1525 Universitä Zairch - University of Zinrich (UZ) 47 328 0.1225 Universitä Zairch - Universität Almost - Dammark STelniske Universite (DTU) 48 126 0.1244 Universität Zairch - Universität Munster 49 134 0.1206 Fondazione Centro Sun Karfalea del Monte Tabor 50 733 0.1719 Westfälische Wilhelms-Universität Munster FPT-Biotech Rank Vertex Value Value Organization 1 0.1700 Tistitu National de La Sante Ed de La Recherche Medicale - INSERM Guito Stationale delle Ricerche (CNR) 4 0.1528 Consiglo Nazionale delle Ricerche (CNR) 4 0.1528 Consiglo Nazionale delle Ricerche (CNR) 4 126 0.1234 Mageningen UR (ROR) 4 0.1349 Mageningen UR (ROR)	41	71	0.1310	Fraunhofer-Gesellschaft zur Förderung der angewandten Forschung e.V.
44 206 0.1279 Reprective Ataris-Universitit Heidelberg. 45 386 0.1272 Technical University of Demarks - Damarks Technick Universitet (DTU) 46 152 0.1282 Universitit and the Biologna, University of Bologna 47 138 0.1284 Universitit and the Biologna, University of Bologna 48 126 0.1244 Universitit and the Biologna, University of Bologna 49 134 0.1200 Fondazione Cearro San Kaffaei del Monie Tabor 50 733 0.1174 Westfaliche Willemis-Universität Monister FP7-Biotech FP7-Biotech Technical University of Demarks Central Monister FP7-Biotech Technical University Organization Technistitititit	42	399	0.1296	Wageningen UR (EDU)
44 206 0.1279 Reprective Ataris-Universitit Heidelberg. 45 386 0.1272 Technical University of Demarks - Damarks Technick Universitet (DTU) 46 152 0.1282 Universitit and the Biologna, University of Bologna 47 138 0.1284 Universitit and the Biologna, University of Bologna 48 126 0.1244 Universitit and the Biologna, University of Bologna 49 134 0.1200 Fondazione Cearro San Kaffaei del Monie Tabor 50 733 0.1174 Westfaliche Willemis-Universität Monister FP7-Biotech FP7-Biotech Technical University of Demarks Central Monister FP7-Biotech Technical University Organization Technistitititit	43	256	0.1286	Medizinische Universität Wien/Medical University of Vienna - MUW
45 386 0.1221 Technical University of Denmark - Dammark Staniske Universited ICDU) 46 152 0.1225 University alegil Studi di Bologna, University of Bologna 47 138 0.1254 University alegil Studi di Bologna, University of Bologna 48 126 0.1244 University alegil Studie Witherstutia Zinche, University and Studie 50 733 0.117 Westfälsche Witherne-Universität Zinche PTP-Riodet Rank Vertex Value Organization PTP-Riodet 8 1070 CENTRE NATIONAL DE LA RECHERCHE SCIENTIFIQUE - CNRS 1 0.1704 CEST - Consols Deperior de Investigaciones Cientificas/Higher Council for Scientific Research 4 28 0.1528 Consiglo Nazionale delle Ricerche (CNR) 5 41 0.1505 Max-Planck-Geselbschaft zur Förderung der Wissenschaften eV (MPG) 6 0.10140 University of London - UOL 10 7 20 0.1379 Institu Nationale delle Ricerche (CNR) 8 1066 0.1349 Wageningen UR (ROR) 9 49 0.13	44	206		
46 152 0.1252 Medizinische Hochschule Hannover/Hannover Medical School 47 1538 0.1254 Universiti gitzi Zurich - University of Zurich (UZ) 49 154 0.1200 Fondazione Centro San Raffacle del Monte Tabor 50 733 0.1179 Westfälische Wilhelms-Universität Minster IPT-Biolech Rank Vertex Value Organization IPT-Biolech Rank Vertex Value Organization IPT-Biolech Rank Vertex Value Organization IPT-Biolech Rank Vertex Value Organization IST Consejo Superior de Investigaciones Cientificas/Higher Council for Scientific Research Consejo Superior de Investigaciones Cientificas/Higher Council for Scientific Research Ol 1701 Marseinaschaft (HG) Investigaciones Cientifica Minet ev (MPG) Investigaciones Cientifica Minet ev (MPG) Investigaciones Cienti	45	386		
47 328 0.1255 Universitä Zinch - University of Zinch (UZ) 48 126 0.1240 Fondazione Centro San Ruffacle del Monte Tabor 50 733 0.1179 Westfälische Wilhelms-Universitä Mönster 750 733 0.1179 Westfälische Wilhelms-Universitä Mönster 8 Vertex Value Organization 1 27 0.2100 CENTRE NATIONAL DE LA RECHERCHE SCIENTIFIQUE - CNRS 2 11 0.1900 Institut National de la Satte Et de la Recherche Médicale - INSERM 3 75 0.1714 Research 4 28 0.1525 Consiglo Naz-Planck-Gesellschaft zur Förderung der Wissenschaften eV (MPG) 6 0.1340 Max-Planck-Gesellschaft zur Förderung der Wissenschaften eV (MPG) 7 29 0.1371 Iniversity of London - UOL 10 175 0.1267 Helmboltz-Gemeinschaft (HHG) 11 20 0.1371 Iniversity of Cambridge (CU) 14 171 0.1170 Wissenschaftsgemeinschaft Gottfried Wilhelm Leibniz e V. 15 0.1138 Karolinska Institute Technology 16 12 <td></td> <td></td> <td></td> <td></td>				
44 1124 0.1120 Fondazione Centro San Raffael del Monte Tabor 50 733 0.1179 Westfalische Wilhelms-Universität Münster 70 70 0.1179 Westfalische Wilhelms-Universität Münster 71 0.2109 CENTRE NATIONAL DE LA RECHERCHE SCIENTIFIQUE - CNRS 71 0.1704 Research Consejo Superior de Investigaciones Cientificas/Higher Council for Scientific 73 0.1714 CSC - Consejo Superior de Investigaciones Cientificas/Higher Council for Scientific 74 28 0.1525 Consiglio Nazionale delle Ricerche (CNR) 6 201 0.1461 University of Oxford (OU) 7 29 0.1379 Mageningen UR (ROR) 8 106 0.1349 Wageningen UR (ROR) 9 49 0.1341 University of Cambridge (CU) 11 22 0.1237 Land University of Cambridge (CU) 12 5.5 0.1238 Haholteke Universiteit Leuven 13 92 0.1134 Earobinskan Institutet 14 171 0.1170 Wissenschaftsgemeinschaft Gutfried Wilhelm Leibniz e, V. 15 15 0.	-			
49 134 0.1200 Fondazione Centro San Raffaele del Monte Tabor 733 0.1179 Westfälische Withlems-Universität Münster 8 Value Organization 1 27 0.2109 CENTRE NATIONAL DE LA RECHERCHE SCIENTIFIQUE - CNRS 2 11 0.1900 Institut National de la Sante Et de la Recherche Medicale - INSERM 3 75 0.1714 CEN Consejo Superior de Investigaciones Cientificas/Higher Council for Scientific Research 4 28 0.1528 Consiglio Naz-Planck-Gesellschaft zur Förderung der Wissenschaften eV (MPG) 6 201 0.1461 University of Condon - UOL 7 9 0.1390 Wagerningen UR (ROK) 9 49 0.1341 University of Candon - UOL 11 22 0.1257 Helmboltz-Gemeinschaft (HHG) 11 11 0.1170 Wissenschaftsgemeinschaft Gottried Withelm Leibniz e. V. 12 55 0.1230 Katholicke University of Cambridge (CU) 14 171 0.1170 Wissenschaftsgemeinschaft Gottried Withelm Leibniz e. V. 15 15 0.1164 ETT Zurich - Eigenbosische Technische Hochschule - Swiss Federal				
50 733 0.1179 Westfälische Wilhelms-Universität Münster FP7-Biotech Rank Vertes Value Organization 1 27 0.2109 CENTRE NATIONAL DE LA RECHERCHE SCIENTIFIQUE - CNRS 2 11 0.1900 Institu National de la Sante Ed ela Recherche Medicale - INSERM 3 75 0.1714 CSIC - Consejo Superior de Investigaciones Cientificas/Higher Council for Scientific 4 28 0.1528 Consiglio Nazionale delle Ricerche (CNR) 5 4.1 0.1504 Wageningen UR (ROR) 8 106 0.1344 Wageningen UR (ROR) 9 49 0.1341 University of Cambridge (CU) 11 22 0.1237 Lund University of Cambridge (CU) 13 92 0.1192 University of Cambridge (CU) 14 171 0.1170 Wissenschaftsgemeinschaft Gottfried Wilhelm Leibniz e, V. 15 15 0.1148 Karolinska Institutet 17 19 0.1055 University of Studi di Biologna, University of Biologna				
Runk Vertes Value Organization 1 27 0.2109 CENTRE NATIONAL DE LA RECHERCHE SCIENTIFIQUE - CNRS 2 11 0.1900 Institut National de la Sante Et de la Recherche Medicale - INSERM 3 75 0.1714 Research 4 28 0.1525 Consiglio Nazenha delle Ricerche (CNR) 5 41 0.1505 Max-Planck-Gesellschaft zur Förderung der Wissenschaften eV (MPG) 6 201 0.1461 University of Candon UOL 7 29 0.1379 Invirsity of Candon UOL 10 0.1526 Induvirsity of Candon UOL 11 22 0.1271 Induvirsity of Candon UOL 12 55 0.1203 Katholieke Universiteit Lauven 13 92 0.1192 University of Candoride Gutfied Wilhelm Leibniz e.V. 14 171 0.1108 Wissenschaftsgemeinschaft Gottried Wilhelm Leibniz e.V. 15 0.1148 ETH Zürich - Eidgenössiche Technische Hochschule - Swiss Federal Institute of Technology 16 12 0.1138 Karobinska Institutet </td <td></td> <td></td> <td></td> <td></td>				
Rank Vertex Value Organization 1 27 0.2109 CENTRE NATIONAL DE LA RECHERCHE SCIENTIFIQUE - CNRS 2 11 0.1900 Institut National de la Sante E de la Recherche Medicale - INSERM 3 75 0.1714 Research Research 4 28 0.1528 Consiglio Nazionale delle Ricerche (CNR) 5 441 0.1505 Max-Planck-Gesellschaft zur Förderung der Wissenschaften eV (MPG) 6 201 0.1461 University of Condon UOL 7 29 0.1379 Institut National de la Recherche Agronomique (INRA) 8 106 0.1334 Wageningen UR (ROR) 9 49 0.1304 University of Condon UOL 10 175 0.1237 Land University of Combridge (CU) 11 22 0.1334 Entholicke University of Cambridge (CU) 14 171 0.1174 Karolinska Institute Stevent 15 0.1148 Erd Zirich - Lidgenösische Technische Hochschule - Swiss Federal Institute of Technology 16 12 0.1334	50	/33	0.1179	
1 27 0.2109 CENTRE NATIONAL DE LA RECHERCHE SCIENTIFIQUE - CNRS 2 11 0.1900 Institut National de la Sante Et de la Recherche Medicale - INSERM 3 75 0.1714 CSIC - Consejo Superior de Investigaciones Cientificas/Higher Council for Scientific Research 4 28 0.1525 Consigio Insaionale delle Ricerche (CNR) 5 41 0.1505 Max-Planck-Gesellschaft zur Förderung der Wissenschaften eV (MPG) 6 201 0.1464 University of Oxford (OU) 7 29 0.1304 University of Combon- UOL 10 175 0.1267 Helmholtz-Gemeinschaft (HHG) 11 22 0.132 Lund University of Combridge (CU) 13 92 0.1192 University of Cambridge (CU) 14 171 0.1170 Wissenschaftsgemeinschaft Gottfried Wilhelm Leibniz e.V. 15 15 0.1148 ETH Zürich - Eidgenössische Technische Hochschale - Swiss Federal Institute of Technology 17 19 0.1032 University of Strich - University of Zürich (UZ) 18 235 0.1088 University of Newcastle upon Tyne (NCL) 20 0.424				
2110.1900Institut National de la Sante Et de la Recherche Medicale - INSERM3750.1714CSIC - Consejo Superior de Investigaciones Cientifica/Higher Council for Scientific Research4280.1528Consiglio Nazionale delle Ricerche (CNR)54410.1505Max-Planck-Geselleshaft zur Förderung der Wissenschaften eV (MPG)62010.1461University of Oxford (OU)72.90.1379Institut National de la Recherche Agronomique (INRA)81060.1349Wageningen UR (ROR)9400.1301University of London - VOL101750.1267Land University (Indiversity12550.1230Katholicke Universitiet Leuven13920.1192University of Cambridge (CU)141710.1170Wissenschaftsgemeinschaft Gottfried Wilhelm Leibniz e.V.15150.1448ErTH Zürich - Fidgenössische Technische Hochschule - Swiss Federal Institute of Technology16120.1138Karolinska Institut17190.1095Universiti Zürich - University of Zürich (UZ)20240.1080Institut Pasteur210.1080Institut Pasteur2230.1082University of Newcastle upon Tyne (NCL)234450.1021University of Medicale Lausanne - EPFL - Swiss Federal Institute of Technology, Lausanne234450.0046University of Leiden University242090.0946University of Leiden	Rank	Vertex	Value	Organization
375 0.1714 CSIC - Consejo Superior de Investigaciones Científicas/Higher Council for Scientific Research428 0.1528 Consiglio Nazionale delle Ricerche (CNR)541 0.1505 Max-Planck-Gesellschaft zur Förderung der Wissenschaften eV (MPG)6201 0.1461 University of Oxford (OU)729 0.1379 Institut National de la Recherche Agronomique (INRA)8106 0.1349 Wageningen UR (ROR)949 0.1304 University of London - UOL10175 0.1267 Helmholtz-Gemeinschaft (HHG)11122 0.1231 Land University of Cambridge (CU)14171 0.1170 Wissenschaftsgemeinschaft Gottfried Wilhelm Leibniz e.V.1515 0.1148 ETH Zürich - Eidgenössische Technische Hochschule - Swiss Federal Institute of Technology1612 0.1133 Karolinaka Institutet1719 0.1095 Universiti at deji Studi di Biologna, University of Bologna19211 0.1080 Institut Pasteur2024 0.1038 Universiti at Gerlare de Lausanne - EPFL - Swiss Federal Institute of Technology, Lausanne23 445 0.1028 Universiti et Ginburgh (Edinburgh)(D)24 4009 0.0946 Rijksuniversiteit Groningen23 445 0.1021 Universiteit Coningen24 40.0082 Universiteit Groningen25 154 0.0994 Rijksuniversiteit Groningen26 63 0.09	1	27	0.2109	CENTRE NATIONAL DE LA RECHERCHE SCIENTIFIQUE - CNRS
3 7.5 0.1174 Research 4 28 0.1525 Consiglio Nazionale delle Ricerche (CNR) 5 41 0.1505 Max-Planck-Gesellschaft zur Förderung der Wissenschaften eV (MPG) 6 201 0.1461 University of Oxford (OU) 7 29 0.1379 Institut National de la Recherche Agronomique (INRA) 8 106 0.1349 Wageningen UR (ROR) 9 4.9 0.1304 University of London - UOL 10 175 0.1267 Helmholtz-Gemeinschaft (HHG) 11 22 0.1237 Land University 12 55 0.1230 Katholicke Universitid Euven 13 92 0.1174 HTH Zirich - Eidgenössische Technische Hochschule - Swiss Federal Institute of Technology 14 171 0.1005 Universitä Gelj Studi äl Bologna, University of Bologna 19 211 0.1058 University of Newcastle upon Tyne (NCL) 21 278 0.1036 Wageningen UR (EDU) 22 3 0.1028 Ecole Polytechnique Federale de Lausa	2	11	0.1900	Institut National de la Sante Et de la Recherche Medicale - INSERM
3 7.5 0.1174 Research 4 28 0.1525 Consiglio Nazionale delle Ricerche (CNR) 5 41 0.1505 Max-Planck-Gesellschaft zur Förderung der Wissenschaften eV (MPG) 6 201 0.1461 University of Oxford (OU) 7 29 0.1379 Institut National de la Recherche Agronomique (INRA) 8 106 0.1349 Wageningen UR (ROR) 9 4.9 0.1304 University of London - UOL 10 175 0.1267 Helmholtz-Gemeinschaft (HHG) 11 22 0.1237 Land University 12 55 0.1230 Katholicke Universitid Euven 13 92 0.1174 HTH Zirich - Eidgenössische Technische Hochschule - Swiss Federal Institute of Technology 14 171 0.1005 Universitä Gelj Studi äl Bologna, University of Bologna 19 211 0.1058 University of Newcastle upon Tyne (NCL) 21 278 0.1036 Wageningen UR (EDU) 22 3 0.1028 Ecole Polytechnique Federale de Lausa	2	75	0 1714	CSIC - Consejo Superior de Investigaciones Científicas/Higher Council for Scientific
5 41 0.1505 Max-Planck-Gesellschaft zur Förderung der Wissenschaften eV (MPG) 6 201 0.1461 University of Oxford (OU) 7 29 0.1379 Institut National de la Recherche Agronomique (INRA) 8 106 0.1349 Wageningen UR (ROR) 9 4.9 0.1304 University of London - UOL 10 175 0.1267 Helmholtz-Gemeinschaft (HHG) 11 22 0.1273 Lund University 12 55 0.1230 Katholicke University of Cambridge (CU) 14 171 0.1170 Wissenschaftsgemeinschaft Gottfried Wilhelm Leibniz e.V. 15 0.1148 ETH Zürich - Eidgenössiche Technische Hochschule - Swiss Federal Institute of Technology 16 12 0.1135 Karolinka Institut Zürich - University of Zürich (UZ) 18 253 0.1088 Universit Zürich VIC) 21 0.1088 University of Newcastle upon Tyne (NCL) 22 3 0.1028 Ecole Polytechnique Federale de Lausanne - EPFL - Swiss Federal Institute of Technology, Lausanne 22 1	3	/5	0.1/14	
5 41 0.1505 Max-Planck-Gesellschaft zur Förderung der Wissenschaften eV (MPG) 6 201 0.1461 University of Oxford (OU) 7 29 0.1379 Institut National de la Recherche Agronomique (INRA) 8 106 0.1349 Wageningen UR (ROR) 9 4.9 0.1304 University of London - UOL 10 175 0.1267 Helmholtz-Gemeinschaft (HHG) 11 22 0.1273 Lund University 12 55 0.1230 Katholicke University of Cambridge (CU) 14 171 0.1170 Wissenschaftsgemeinschaft Gottfried Wilhelm Leibniz e.V. 15 0.1148 ETH Zürich - Eidgenössiche Technische Hochschule - Swiss Federal Institute of Technology 16 12 0.1135 Karolinka Institut Zürich - University of Zürich (UZ) 18 253 0.1088 Universit Zürich VIC) 21 0.1088 University of Newcastle upon Tyne (NCL) 22 3 0.1028 Ecole Polytechnique Federale de Lausanne - EPFL - Swiss Federal Institute of Technology, Lausanne 22 1	4	28	0.1528	Consiglio Nazionale delle Ricerche (CNR)
6 201 0.1461 University of Oxford (OU) 7 29 0.1379 Institut National de la Recherche Agronomique (INRA) 8 106 0.1349 Wageningen UR (ROR) 9 49 0.0304 University of London - UOL 10 175 0.1267 Helmholtz-Gemeinschaft (HHG) 11 22 0.1230 Katholicke University of Cambridge (CU) 14 171 0.1170 Wissenschaftsgemeinschaft Gottfried Wilhelm Leibniz e.V. 15 0.1148 ETH Zürich - Eidgenössische Technische Hochschule - Swiss Federal Institute of Technology 16 12 0.1133 Karolinska Institutet 17 19 0.1005 Universität Zürich - University of Zürich (UZ) 18 253 0.10188 University of Newcastle upon Tyne (NCL) 20 24 0.1058 University of Celrale de Lausanne - EPFL - Swiss Federal Institute of Technology, Lausanne 23 445 0.1021 University of Edinburgh (EdinburghU) 24 209 0.0946 Rijksuniversitet Groningen 25 154				
7290.1379Institut National de la Recherche Agronomique (INRA)81060.1349Wageningen UR (ROR)9490.1304University of London - UOL1011750.1267Helmholtz-Gemeinschaft (HHG)11120.1237Lund University120.1237Lund UniversityCambridge (CU)13920.1192University of Cambridge (CU)141170.1170Wissenschaftsgemeinschaft Gottfried Wilhelm Leibniz e.V.15150.1148ETH Zürich - Eidgenössische Technische Hochschule - Swiss Federal Institute of Technology16120.1138Karolinska Institutet17190.1005Universitä degli Studi di Bologna, University of Bologna182250.1084University of Nexcastle upon Tyne (NCL)212740.1036Wageningen UR (EDU)2230.1024Ecole Polytechnique Federale de Lausanne - EPFL - Swiss Federal Institute of Technology. Lausanne234450.1021Universitei Leiden /Leiden University240.0939Universitei Conlogy. Lausanne251.0939Universitei Conlogy. Lausanne26630.0939Universitei Groningen26630.0939Universitei Groningen271790.0931Universite (Guege London (ImperialCL)282.064Alexersite Uterch/Urecht University312480.0864Himperial College London (ImperialCL)33126 <td< td=""><td></td><td></td><td></td><td></td></td<>				
8 106 0.1349 Wageningen UR (ROR) 9 49 0.1304 University of London - UOL 10 175 0.1267 Helmholtz-Gemeinschaft (HHG) 11 22 0.1237 Lund University 12 55 0.1230 Kaholieke Universitei Leuven 13 92 0.1192 University of Cambridge (CU) 14 171 0.1170 Wissenschaftsgemeinschaft Gotfried Wilhelm Leibniz e.V. 15 0.1133 Kafolieke Universität Zürich - University of Zürich (UZ) Image (CU) 16 12 0.1133 Kafolieke University of Strich (UZ) Image (CU) 18 253 0.1088 University af Zürich - University of Zürich (UZ) Image (CU) 21 0.1084 University of Newcastle upon Tyne (NCL) Image (CU) Image (CU) 22 3 0.1028 Ecole Polytechnique Federale de Lausanne - EPFL - Swiss Federal Institute of Technology, Lausanne 23 445 0.0024 Eniperal College London (Imperial College Lond				
9 49 0.1304 University of London - UOL 10 175 0.1267 Helmholtz-Gemeinschaft (HHG) 11 122 0.1237 Lund University 12 0.1237 Lund University of Cambridge (CU) 13 92 0.1192 University of Cambridge (CU) 14 171 0.1170 Wissenschaftsgemeinschaft Gottfried Wilhelm Leibniz e.V. 15 15 0.1148 ETH Zürich - Eidgenössische Technische Hochschule - Swiss Federal Institute of Technology 16 12 0.1138 Karolinska Institutet 17 19 0.1095 Universitä Zürich - University of Zürich (UZ) 18 253 0.1088 University of Newcastle upon Tyne (NCL) 211 0.1080 Institut Pasteur 20 24 0.1028 Ecole Polytechnique Federale de Lausanne - EPFL - Swiss Federal Institute of Technology, Lausanne 23 4455 0.1021 University of Edinburgh (EdinburghU) 24 209 0.0946 Rijksuniversitei Groningen 25 154 0.0024 Imperial College Londo				
10 175 0.1267 Helmholiz-Gemeinschaft (HHG) 11 22 0.1230 Katholicke University et ILeven 13 92 0.1192 University of Cambridge (CU) 14 171 0.1170 Wissenschaftsgemeinschaft Gottfried Wilhelm Leibniz e.V. 15 0.1148 ETH Zürich - Eidgenössiche Technisch Hochschule - Swiss Federal Institute of Technology 16 12 0.1133 Karolinska Institutet 17 19 0.1095 Universitä Zürich - University of Zürich (UZ) 18 253 0.1088 University degli Studi di Bologna, University of Bologna 19 211 0.1086 University of Newcastle upon Tyne (NCL) 21 278 0.1038 Wageningen UR (EDU) 22 3 0.102 Ecole Polytechnique Federale de Lausanne - EPFL - Swiss Federal Institute of Technology, Lausanne 23 445 0.1021 University of Edinburgh (EdinburghU) 24 20 0.0946 University of Edinburgh (EdinburghU) 25 154 0.0931 University of Depmark - Danmarks Tekniske Universitet (DTU) <tr< td=""><td></td><td></td><td></td><td></td></tr<>				
1122 0.1237 Lund University1255 0.1230 Katholicke Universiteit Leuven1392 0.1120 University of Cambridge (CU)14171 0.1170 Wissenschaftsgemeinschaft Gottfried Wilhelm Leibniz e.V.1515 0.1148 ETH Zürich - Eidgenössische Technische Hochschule - Swiss Federal Institute of Technology1612 0.1133 Karolinska Institutet1719 0.1095 Universität adgil Studi di Bologna, University of Bologna19211 0.0080 Institut Pasteur2024 0.1058 University of Newcastle upon Tyne (NCL)2127 0.01036 Wageningen UR (EDU)223 0.1028 Ecole Polytechnique Federale de Lausanne - EPFL - Swiss Federal Institute of Technology, Lausanne23445 0.1021 Universiteit Groningen24209 0.0946 Rijksuniversiteit Groningen25154 0.0946 Rijksuniversiteit Groningen2663 0.0939 Universiteit Orrecht/Urecht University of Milan27179 0.0931 University of Denmark - Danmarks Tekniske Universitet (DTU)3071 0.0821 Imperial College London (ImperialCL)2853 0.0924 University of Denmark - Danmarks Tekniske Universitet (DTU)312448 0.0864 Hirteriy of Aartus - Aarhus Universitet (AU)32130 0.0864 Albert-Ludwigs-Universitä Freiburg33126 0.0797 Department	-	-		
12 55 0.1230 Katholicke Universitei Leuven 13 92 0.1192 University of Cambridge (CU) 14 171 0.1170 WissenschaftSgemeinschaft Gottfried Wilhelm Leibniz e.V. 15 15 0.1148 ETH Zürich - Eidgenössische Technische Hochschule - Swiss Federal Institute of Technology 16 12 0.1138 Karolinska Institutet 17 19 0.1095 Universitä Zürich - University of Zürich (UZ) 18 253 0.1080 Institute Pasteur 20 24 0.1058 University of Newcastle upon Tyne (NCL) 21 278 0.1028 Ecole Polytechnique Federale de Lausanne - EPFL - Swiss Federal Institute of Technology, Lausanne 23 445 0.1021 University of Edinburgh (EdinburghU) 24 209 0.0944 University of Deliburgh (EdinburghU) 25 154 0.0946 Rijksuniversiteit Groingen 26 63 0.0931 Universitei Utrecht/Uriverki University of Milan 27 19 0.0931 Universitei Utrecht/Uriversity 28 <td></td> <td></td> <td></td> <td></td>				
1392 0.1192 University of Cambridge (CU)14171 0.1170 Wissenschaftsgemeinschaft Gottfried Wilhelm Leibniz e.V.1515 0.1148 ETH Zürch - Eidgenössiche Technische Hochschule - Swiss Federal Institute of Technology1612 0.1133 Karolinska Institutet1719 0.1095 Universitä Zürch - University of Zürch (UZ)18253 0.1088 Universita degli Studi di Bologna, University of Bologna19211 0.1080 Institut Pasteur2024 0.1058 University of Newcastle upon Tyne (NCL)21278 0.1036 Wageningen UR (EDU)223 0.1021 University of Edenate de Lausanne - EPFL - Swiss Federal Institute of Technology, Lausanne23445 0.1021 Universiteit Leiden /Leiden University24209 0.0946 Rijksuniversiteit Groningen25 154 0.0946 Rijksuniversiteit Groningen2663 0.0939 Universite degli Studi di Milano, University of Milan27179 0.0931 University of Demmark - Danmarks Tekniske Universitet (DTU)3071 0.0864 Hoperial College London (ImperialCL)29264 0.0909 Technical Universitä Freiburg33126 0.0827 University of Demark - Danmarks Tekniske Universitet (DTU)312445 0.0864 Hoperial College LondovaUniversity of Padova37187 0.0786 Fraunhofer-Gesellschaft zur Förderung der angewandten Forsc				
14 171 0.1170 Wissenschaftsgemeinschaft Gottfried Wilhelm Leibniz e.V. 15 15 0.1148 ETH Zürich - Eidgenössische Technische Hochschule - Swiss Federal Institute of Technology 16 12 0.1133 Karolinska Institutet 17 19 0.1095 Universitä degli Sudi di Bologna, University of Bologna 18 253 0.1088 Universitä degli Sudi di Bologna, University of Bologna 19 211 0.1088 Universiti degli Sudi di Bologna, University of Bologna 20 24 0.1058 University of Newcastle upon Tyne (NCL) 21 278 0.1028 Ecole Polytechnique Federale de Lausanne - EPFL - Swiss Federal Institute of Technology, Lausanne 23 445 0.1021 University of Edinburgh (EdinburghU) 24 209 0.0046 University of Edinburgh (EdinburghU) 25 154 0.09046 University of Donnark - Danmark - Danmark Stepi	12	55		
1515 0.1148 ETH Zürich - Éidgenössische Technische Hochschule - Swiss Federal Institute of Technology1612 0.1138 Karolinska Institutet1719 0.1095 Universität Zürich - University of Zürich (UZ)18253 0.1088 Universitä degli Studi di Bologna, University of Bologna19211 0.1080 Institut Pasteur2024 0.1058 University of Newcastle upon Tyne (NCL)21278 0.1036 Wageningen UR (EDU)223 0.1028 Ecole Polytechnique Federale de Lausanne - EPFL - Swiss Federal Institute of Technology, Lausanne23445 0.1021 University of Edinburgh (EdinburghU)24209 0.0946 University of Edinburgh (EdinburghU)25154 0.0946 University of Denmark - Danmarks Tekniske Universitet (DTU)2663 0.0931 University of Denmark - Danmarks Tekniske Universitet (DTU)29264 0.0909 Technical University of Denmark - Danmarks Tekniske Universitet (DTU)3071 0.0864 Albert-Ladwigs-Universität Freiburg33126 0.0827 University of Upsala34244 0.0760 Faunhofer-Gesellschaft zur Förderung der angewandten Forschung e.V.35259 0.0779 Department for Environment Föod and Rural Affairs (DEFRA), UK3642 0.0760 Kargust-Universität Göttingen/Georg-August-University Göttingen38226 0.0768 Georg-August-Universität Göttingen/Georg-August-University	13	92		
15 1.14 Technology 16 12 0.1143 Karolinska Institutet 17 19 0.1095 Universität Zürich - University of Zürich (UZ) 18 253 0.1080 Institut Pasteur 20 24 0.1036 University of Newcastle upon Tyne (NCL) 21 278 0.1036 Wageningen UR (EDU) 22 3 0.1024 Ecole Polytechnique Federale de Lausanne - EPFL - Swiss Federal Institute of Technology, Lausanne 23 445 0.1021 University of Edinburgh (EdinburghU) 25 154 0.0946 Universitei Groningen 26 6.3 0.0931 Universitei Studi di Milano, University of Milan 27 179 0.0931 Universite Groningen O 28 53 0.0924 Imperial College London (ImperialCL) O 29 264 0.0909 Technical University of Dannark - Dannarks Tekniske Universitet (DTU) 30 71 0.0872 Istituto Superiore di Sanitá (LS.S.) 31 248 0.0864 Universi	14	171	0.1170	Wissenschaftsgemeinschaft Gottfried Wilhelm Leibniz e.V.
15 1.14 Technology 16 12 0.1143 Karolinska Institutet 17 19 0.1095 Universität Zürich - University of Zürich (UZ) 18 253 0.1080 Institut Pasteur 20 24 0.1036 University of Newcastle upon Tyne (NCL) 21 278 0.1036 Wageningen UR (EDU) 22 3 0.1024 Ecole Polytechnique Federale de Lausanne - EPFL - Swiss Federal Institute of Technology, Lausanne 23 445 0.1021 University of Edinburgh (EdinburghU) 25 154 0.0946 Universitei Groningen 26 6.3 0.0931 Universitei Studi di Milano, University of Milan 27 179 0.0931 Universite Groningen O 28 53 0.0924 Imperial College London (ImperialCL) O 29 264 0.0909 Technical University of Dannark - Dannarks Tekniske Universitet (DTU) 30 71 0.0872 Istituto Superiore di Sanitá (LS.S.) 31 248 0.0864 Universi	1.7	1.5		
1612 0.1133 Karolinska Institutet1719 0.1095 Universitä Agli Studi di Bologna, University of Bologna18253 0.1088 Universitä degli Studi di Bologna, University of Bologna19211 0.1080 Institut Pasteur2024 0.1058 University of Newcastle upon Tyne (NCL)21278 0.1036 Wageningen UR (EDU)223 0.1028 Ecole Polytechnique Federale de Lausanne - EPFL - Swiss Federal Institute of Technology, Lausanne23445 0.1021 University of Edinburgh (Edinburgh U)24209 0.0946 Rijksuniversiteit Groningen25154 0.0946 Rijksuniversiteit Groningen2663 0.0939 University of Edinburgh (Edinburgh)2853 0.0924 Imperial College London (ImperialCL)29264 0.0909 Technical University of Denmark - Danmarks Tekniske Universitet (DTU)3071 0.0872 Istituto Superiore di Sanitä (I.S.S.)311248 0.0864 University of Antus - Aarhus Universitet (AU)33126 0.0797 Department for Environment Food and Rural Affairs (DEFRA), UK3642 0.0790 Universita degli Studi di Padova/University of Padova37187 0.0788 Ruprecht-Karls-Universität Heidelberg38226 0.0768 Georg-August-Universität Göttingen/Georg-August-University Göttingen39128 0.0768 Georg-August-Universität Göttingen/Georg-August-University G	15	15	0.1148	
1719 0.1095 Universitä Zürich - University of Zürich (UZ)18253 0.1088 Universita degli Studi di Bologna, University of Bologna19211 0.1086 Insitut Pasteur2024 0.1086 University of Newcastle upon Tyne (NCL)21278 0.1036 Wageningen UR (EDU)223 0.1028 Ecole Polytechnique Federale de Lausanne - EPFL - Swiss Federal Institute of Technology, Lausanne23445 0.1021 University of Edinburgh (EdinburghU)24209 0.0946 Rijksuniversiteit Groningen2663 0.0930 University of Edinburgh (EdinburghU)25154 0.0946 Rijksuniversiteit Groningen2663 0.0930 University of Denmark - Danmarks Tekniske Universitet (DTU)29264 0.0909 Technicersity of Danmark - Danmarks Tekniske Universitet (DTU)3071 0.0872 Iniversity of Aarhus - Aarhus Universitet (AU)31248 0.0864 Albert-Ludwigs-Universitä Freiburg33126 0.0864 Albert-Ludwigs-Universitä Freiburg33126 0.0797 Department for Environment Food and Rural Affairs (DEFRA), UK3642 0.0768 Fraunhofer-Gesellschaft zur Förderung der angewandten Forschung e.V.35259 0.0797 Department for Environment Food and Rural Affairs (DEFRA), UK3642 0.0768 Ruprecht-Karls-Universität Heidelberg38226 0.0768 Georg-August-Universität Heidelberg </td <td>16</td> <td>12</td> <td>0.1133</td> <td></td>	16	12	0.1133	
182530.1088Universita degli Studi di Bologna, University of Bologna192110.1080Institut Pasteur20240.1036University of Newcastle upon Tyne (NCL)212780.1036Wageningen UR (EDU)2230.1028Ecole Polytechnique Federale de Lausanne - EPFL - Swiss Federal Institute of Technology, Lausanne234450.1021Universiteit Leiden /Leiden University242090.0946Universiteit Groningen251540.0946Rijksuniversiteit Groningen26630.0939Universiteit Otrecht/Utrecht University of Milan271790.0931Universiteit Utrecht/Utrecht University28530.0924Imperial College London (ImperialCL)292640.0909Technical University of Denmark - Danmarks Tekniske Universitet (DTU)30710.0872Istituto Superiore di Sanitá (I.S.S.)312480.0864University of Upsala331260.0827University of Upsala3422440.0805Fraunhofer-Gesellschaft zur Förderung der angewandten Forschung e.V.352590.0797Department for Environment Food and Rural Affairs (DEFRA), UK36420.0768Georg-August-Universität Heidelberg382260.0768Georg-August-Universität Göttingen/Georg-August-University Göttingen391280.0768Biotechnology and Biological Sciences Research Council (BBSRC)440.0730Kings Co				
19 211 0.1080 Institut Pasteur 20 24 0.1058 University of Newcastle upon Tyne (NCL) 21 278 0.1036 Wageningen UR (EDU) 22 3 0.1028 Ecole Polytechnique Federale de Lausanne - EPFL - Swiss Federal Institute of Technology, Lausanne 23 445 0.1021 Universitei Leiden /Leiden University 24 209 0.0946 Universitei Coroningen 25 154 0.0946 Rijksuniversiteit Groningen 26 63 0.0939 University of Denmark - Danmarks Tekniske Universitet (DTU) 28 53 0.0924 Imperial College London (ImperialCL) 29 264 0.0909 Technical University of Denmark - Danmarks Tekniske Universitet (DTU) 30 71 0.0872 Istituto Superiore di Sanitá (LS.S.) 31 248 0.0864 Niversity of Uppsala 33 126 0.0827 University of Uppsala 34 244 0.0805 Fraunhofer-Gesellschaft zur Förderung der angewandten Forschung e.V. 35 259 0.0790 Department for Environment Food and Rural Affairs (DEFRA), UK				
20240.1058University of Newcastle upon Tyne (NCL)212780.1036Wageningen UR (EDU)2230.1028Ecole Polytechnique Federale de Lausanne - EPFL - Swiss Federal Institute of Technology, Lausanne234450.1021Universiteit Leiden /Leiden University242090.0946Universiteit Calien /Leiden University242090.0946Universiteit Groningen26630.0939Universiteit Groningen271790.0931Universiteit Utrecht/Utrecht University28530.0924Imperial College London (ImperialCL)292640.0909Technical University of Denmark - Danmarks Tekniske Universitet (DTU)30710.0872Istituto Superiore di Sanitá (I.S.S.)312480.0864University of Aarhus - Aarhus Universitet (AU)321300.0864Albert-Ludwigs-Universitä Freiburg331260.0827University of Uppsala342440.0805Fraunhofer-Gesellschaft zur Förderung der angewandten Forschung e.V.352590.0797Department for Environment Food and Rural Affairs (DEFRA), UK36420.0768VTT Technical Research Centre of Finland403410.0768VTT Echnical Research Centre of Finland412060.0738Biotechnology and Biological Sciences Research Council (BBSRC)424400.0730Kings College London - KCL - UOL432660.0738Biotechnology an	-			
212780.1036Wageningen UR (EDU)2230.1028Ecole Polytechnique Federale de Lausanne - EPFL - Swiss Federal Institute of Technology, Lausanne234450.1021Universiteit Leiden /Leiden University242090.0946Universiteit Groningen26630.0939Universiteit Groningen26630.0931Universiteit University of Milano, University of Milan271790.0931Universiteit Urecht/Utrecht University28530.0924Imperial College London (ImperialCL)292640.0909Technical University of Denmark - Danmarks Tekniske Universitet (DTU)30710.0872Istituto Superiore di Sanitá (I.S.S.)312480.0864University of Aarhus - Aarhus Universitet (AU)321300.0864Albert-Ludwigs-Universitä Freiburg331260.0827University of Uppsala342440.0805Fraunhofer-Gesellschaft zur Förderung der angewandten Forschung e.V.352590.0797Department for Environment Food and Rural Affairs (DEFRA), UK36420.0790Universitä degli Studi di Padova/University of Padova371870.0782Ruprecht-Karls-Universität Heidelberg382260.0768Georg-August-Universität Göttingen/Georg-August-University Göttingen403410.0760Academy of Sciences of the Czech Republic / AKADEMIE VED CESKE REPUBLIKY412060.0738Biotechnology and Biological Scienc				
2230.1028Ecole Polytechnique Federale de Lausanne - EPFL - Swiss Federal Institute of Technology, Lausanne234450.1021Universiteit Leiden /Leiden University242090.0946University of Edinburgh (EdinburghU)251540.0946Rijksuniversiteit Groningen26630.0939Universiteit Groningen271790.0931Universiteit Utrecht/Utrecht University of Milan271790.0901Iuniversiteit Utrecht/Utrecht University28530.0924Imperial College London (ImperialCL)292640.0909Technical University of Denmark - Danmarks Tekniske Universitet (DTU)30710.0872Istituto Superiore di Sanitá (I.S.S.)312480.0864University of Aarhus - Aarhus Universitet (AU)321300.0864Albert-Ludwigs-Universitä Freiburg331260.0827University of Uppsala342440.0805Fraunhofer-Gesellschaft zur Förderung der angewandten Forschung e.V.352590.0797Department for Environment Food and Rural Affairs (DEFRA), UK36420.0768VTT Technical Research Centre of Finland403410.0760Regret-Karls-Universität Göttingen/Georg-August-University Göttingen391280.0760Regret Ludwigs College London - KCL - UOL412060.0738Biotechnology and Biological Sciences Research Council (BBSRC)424400.0730Kings College London - KCL - UOL </td <td></td> <td></td> <td></td> <td></td>				
2230.1028 Technology, Lausanne234450.1021Universiteit Leiden Leiden University242090.0946University of Edinburgh (EdinburghU)251540.0946Rijksuniversiteit Groningen26630.0939Universita degli Studi di Milano, University of Milan271790.0931Universiteit Utrecht/Utrecht University28530.0924Imperial College London (ImperialCL)292640.0909Technical University of Denmark - Danmarks Tekniske Universitet (DTU)30710.0872Istituto Superiore di Sanitá (I.S.S.)312480.0864University of Aarhus - Aarhus Universitet (AU)321300.0864Albert-Ludwigs-Universitä Freiburg331260.0827University of Uppsala342440.0805Fraunhofer-Gesellschaft zur Förderung der angewandten Forschung e.V.352590.0797Department for Environment Food and Rural Affairs (DEFRA), UK36420.0760Universitä degli Studi di Padova/University of Padova371870.0782Ruprecht-Karls-Universitä Heidelberg382260.0768VTT Technical Research Centre of Finland403410.0760Academy of Sciences of the Czech Republic / AKADEMIE VED CESKE REPUBLIKY412060.0738Biotechnology and Biological Sciences Research Council (BBSRC)424400.0730Kings College London - KCL - UOL432660.0730 <td< td=""><td>21</td><td>278</td><td>0.1036</td><td></td></td<>	21	278	0.1036	
23Hetchnology, Lausanne234450.1021Universiteit Leiden /Leiden University242090.0946University of Edinburgh (EdinburghU)251540.0946Rijksuniversiteit Groningen26630.0939Universite degli Studi di Milano, University of Milan271790.0931Universiteit Utrecht/Utrecht University28530.0924Imperial College London (ImperialCL)292640.0909Technical University of Denmark - Danmarks Tekniske Universitet (DTU)30710.0872Istituto Superiore di Sanitá (I.S.S.)312480.0864University of Aarhus - Aarhus Universitet (AU)321300.0864University of Upsala331260.0827University of Upsala342440.0805Fraunhofer-Gesellschaft zur Förderung der angewandten Forschung e.V.352590.0797Department for Environment Food and Rural Affairs (DEFRA), UK36420.0790Universitä degli Studi di Padova/University of Padova371870.0788Ruprecht-Karls-Universität Heidelberg382260.0768Georg-August-Universität Göttingen/Georg-August-University Göttingen403410.0760Academy of Sciences of the Czech Republic / AKADEMIE VED CESKE REPUBLIKY412060.0738Biotechnology and Biological Sciences Research Council (BBSRC)424400.0730USC Universited e Santiago de Compostela - University of Santiago de Compostela <td>22</td> <td>3</td> <td>0.1028</td> <td></td>	22	3	0.1028	
242090.0946University of Edinburgh (EdinburghU)251540.0946Rijksuniversiteit Groningen26630.0939Universiteit Groningen271790.0931Universiteit Utrecht/Utrecht University of Milan271790.0931Universiteit Utrecht/Utrecht University28530.0924Imperial College London (ImperialCL)292640.0909Technical University of Denmark - Danmarks Tekniske Universitet (DTU)30710.0872Istituto Superiore di Sanitá (I.S.S.)312480.0864University of Aarhus - Aarhus Universitet (AU)321300.0864Albert-Ludwigs-Universitä Freiburg331260.0827University of Uppsala342440.0805Fraunhofer-Gesellschaft zur Förderung der angewandten Forschung e.V.352590.0797Department for Environment Food and Rural Affairs (DEFRA), UK36420.0790Universita degli Studi di Padova/University of Padova371870.0782Ruprecht-Karls-Universität Heidelberg382260.0768Georg-August-Universität Göttingen/Georg-August-University Göttingen391280.0760REPUBLIKY412060.0738Biotechnology and Biological Sciences Research Council (BBSRC)424400.0730Kings College London - KCL - UOL432660.0730USC Universidade de Santiago de Compostela - University of Santiago de Compostela441110.07				Technology, Lausanne
251540.0946Rijksuniversiteit Groningen26630.0939Universita degli Studi di Milano, University of Milan271790.0931Universiteit Utrecht/Utrecht University28530.0924Imperial College London (ImperialCL)292640.0909Technical University of Denmark - Danmarks Tekniske Universitet (DTU)30710.0872Istituto Superiore di Sanitá (I.S.S.)312480.0864University of Aarhus - Aarhus Universitet (AU)321300.0864Albert-Ludwigs-Universitä Freiburg331260.0827University of Uppsala342440.0805Fraunhofer-Gesellschaft zur Förderung der angewandten Forschung e.V.352590.0797Department for Environment Food and Rural Affairs (DEFRA), UK36420.0790Universita degli Studi di Padova/University of Padova371870.0782Ruprecht-Karls-Universität Heidelberg382260.0768Georg-August-Universität Göttingen/Georg-August-University Göttingen391280.0760Academy of Sciences of the Czech Republic / AKADEMIE VED CESKE REPUBLIKY412060.0730Kings College London - KCL - UOL432660.0730Kings College London - KCL - UOL441110.0723Medical Research Council (MRC), UK45100.0715Weizmann Institute of Science (Weizmann)462980.0715Radboud Universiteit Nijmegen47440				
26630.0939Universita degli Studi di Milano, University of Milan271790.0931Universiteit Utrecht/Utrecht University28530.0924Imperial College London (ImperialCL)292640.0909Technical University of Denmark - Danmarks Tekniske Universitet (DTU)30710.0872Istituto Superiore di Sanitá (I.S.S.)312480.0864University of Aarhus - Aarhus Universitet (AU)321300.0864Albert-Ludwigs-Universität Freiburg331260.0827University of Uppsala342440.0805Fraunhofer-Gesellschaft zur Förderung der angewandten Forschung e.V.352590.0797Department for Environment Food and Rural Affairs (DEFRA), UK36420.0790Universita degli Studi di Padova/University of Padova371870.0782Ruprecht-Karls-Universität Heidelberg382260.0768Georg-August-Universität Göttingen/Georg-August-University Göttingen391280.0768VTT Technical Research Centre of Finland403410.0760ReEPUBLIKY412060.0738Biotechnology and Biological Sciences Research Council (BBSRC)424400.0730Kings College London - KCL - UOL432660.0730Kings College London - KCL - UOL441110.0723Medical Research Council (MRC), UK45100.0715Weizmann Institute of Science (Weizmann)462980.0715Radb	24	209		
271790.0931Universiteit Utrecht/Utrecht University28530.0924Imperial College London (ImperialCL)292640.0909Technical University of Denmark - Danmarks Tekniske Universitet (DTU)30710.0872Istituto Superiore di Sanitá (LS.S.)312480.0864University of Aarhus - Aarhus Universitet (AU)321300.0864Albert-Ludwigs-Universität Freiburg331260.0827University of Uppsala342440.0805Fraunhofer-Gesellschaft zur Förderung der angewandten Forschung e.V.352590.0797Department for Environment Food and Rural Affairs (DEFRA), UK36420.0790Universita degli Studi di Padova/University of Padova371870.0782Ruprecht-Karls-Universität Heidelberg382260.0768Georg-August-Universität Göttingen/Georg-August-University Göttingen391280.0760Academy of Sciences of the Czech Republic / AKADEMIE VED CESKE REPUBLIKY412060.0738Biotechnology and Biological Sciences Research Council (BBSRC)424400.0700Kings College London - KCL - UOL432660.0730USC Universidade de Santiago de Compostela - University of Santiago de Compostela441110.0723Medical Research Council (MRC), UK45100.0715Weizmann Institute of Science (Weizmann)462980.0715Radboud Universiteit Nijmegen47440.0678Johann		154	0.0946	Rijksuniversiteit Groningen
28530.0924Imperial College London (ImperialCL)292640.0909Technical University of Denmark - Danmarks Tekniske Universitet (DTU)30710.0872Istituto Superiore di Sanitá (I.S.S.)312480.0864University of Aarhus - Aarhus Universitet (AU)321300.0864Albert-Ludwigs-Universität Freiburg331260.0827University of Uppsala342440.0805Fraunhofer-Gesellschaft zur Förderung der angewandten Forschung e.V.352590.0797Department for Environment Food and Rural Affairs (DEFRA), UK36420.0790Universita degli Studi di Padova/University of Padova371870.0782Ruprecht-Karls-Universität Heidelberg382260.0768Georg-August-Universität Göttingen/Georg-August-University Göttingen391280.0760Academy of Sciences of the Czech Republic / AKADEMIE VED CESKE REPUBLIKY412060.0730Kings College London - KCL - UOL432660.0730USC Universidade de Santiago de Compostela - University of Santiago de Compostela441110.0723Medical Research Council (MRC), UK45100.0715Weizmann Institute of Science (Weizmann)462980.0715Radboud Universiteit Nijmegen47440.0678Johann Wolfgang Goethe-Universität Frankfurt am Main	26	63	0.0939	Universita degli Studi di Milano, University of Milan
28530.0924Imperial College London (ImperialCL)292640.0909Technical University of Denmark - Danmarks Tekniske Universitet (DTU)30710.0872Istituto Superiore di Sanitá (I.S.S.)312480.0864University of Aarhus - Aarhus Universitet (AU)321300.0864Albert-Ludwigs-Universität Freiburg331260.0827University of Uppsala342440.0805Fraunhofer-Gesellschaft zur Förderung der angewandten Forschung e.V.352590.0797Department for Environment Food and Rural Affairs (DEFRA), UK36420.0790Universita degli Studi di Padova/University of Padova371870.0782Ruprecht-Karls-Universität Heidelberg382260.0768Georg-August-Universität Göttingen/Georg-August-University Göttingen391280.0760Academy of Sciences of the Czech Republic / AKADEMIE VED CESKE REPUBLIKY412060.0730Kings College London - KCL - UOL432660.0730USC Universidade de Santiago de Compostela - University of Santiago de Compostela441110.0723Medical Research Council (MRC), UK45100.0715Weizmann Institute of Science (Weizmann)462980.0715Radboud Universiteit Nijmegen47440.0678Johann Wolfgang Goethe-Universität Frankfurt am Main	27	179	0.0931	Universiteit Utrecht/Utrecht University
292640.0909Technical University of Denmark - Danmarks Tekniske Universitet (DTU)30710.0872Istituto Superiore di Sanitá (I.S.S.)312480.0864University of Aarhus - Aarhus Universitet (AU)321300.0864Albert-Ludwigs-Universität Freiburg331260.0827University of Uppsala342440.0805Fraunhofer-Gesellschaft zur Förderung der angewandten Forschung e.V.352590.0797Department for Environment Food and Rural Affairs (DEFRA), UK36420.0790Universita degli Studi di Padova/University of Padova371870.0782Ruprecht-Karls-Universität Heidelberg382260.0768Georg-August-Universität Göttingen/Georg-August-University Göttingen391280.0760Academy of Sciences of the Czech Republic / AKADEMIE VED CESKE REPUBLIKY412060.0738Biotechnology and Biological Sciences Research Council (BBSRC)424400.0700Kings College London - KCL - UOL432660.0730Kings College London - KCL - UOL432660.0730Medical Research Council (MRC), UK441110.0723Medical Research Council (MRC), UK45100.0715Weizmann Institute of Science (Weizmann)462980.0715Radboud Universiteit Nijmegen47440.0678Johann Wolfgang Goethe-Universität Frankfurt am Main	28			
30 71 0.0872 Istituto Superiore di Sanitá (I.S.S.) 31 248 0.0864 University of Aarhus - Aarhus Universitet (AU) 32 130 0.0864 Albert-Ludwigs-Universität Freiburg 33 126 0.0827 University of Uppsala 34 244 0.0805 Fraunhofer-Gesellschaft zur Förderung der angewandten Forschung e.V. 35 259 0.0797 Department for Environment Food and Rural Affairs (DEFRA), UK 36 42 0.0790 Universita degli Studi di Padova/University of Padova 37 187 0.0782 Ruprecht-Karls-Universität Heidelberg 38 226 0.0768 Georg-August-Universität Göttingen/Georg-August-University Göttingen 39 128 0.0768 VTT technical Research Centre of Finland 40 341 0.0760 Academy of Sciences of the Czech Republic / AKADEMIE VED CESKE REPUBLIKY 41 206 0.0738 Biotechnology and Biological Sciences Research Council (BBSRC) 42 440 0.0730 Kings College London - KCL - UOL 43 266 0.0730 Kings College London - KCL - UOL 44 111 0.0723 Medical Research Council (MRC), UK 45 10 0.0715 Weizmann Institute of Science (Weizmann) 46 298 0.0715 Radboud Universitet Nijmegen 47 44 0.0678 Johann Wolfgang Goethe-Universität Frankfurt am Main				
312480.0864University of Aarhus - Aarhus Universitet (AU)321300.0864Albert-Ludwigs-Universität Freiburg331260.0827University of Uppsala342440.0805Fraunhofer-Gesellschaft zur Förderung der angewandten Forschung e.V.352590.0797Department for Environment Food and Rural Affairs (DEFRA), UK36420.0790Universita degli Studi di Padova/University of Padova371870.0782Ruprecht-Karls-Universität Heidelberg382260.0768Georg-August-Universität Göttingen/Georg-August-University Göttingen391280.0760Academy of Sciences of the Czech Republic / AKADEMIE VED CESKE REPUBLIKY412060.0738Biotechnology and Biological Sciences Research Council (BBSRC)424400.0730Kings College London - KCL - UOL432660.0730USC Universidade de Santiago de Compostela - University of Santiago de Compostela441110.0723Medical Research Council (MRC), UK45100.0715Weizmann Institute of Science (Weizmann)462980.0715Radboud Universiteit Nijmegen47440.0678Johann Wolfgang Goethe-Universität Frankfurt am Main				
321300.0864Albert-Ludwigs-Universität Freiburg331260.0827University of Uppsala342440.0805Fraunhofer-Gesellschaft zur Förderung der angewandten Forschung e.V.352590.0797Department for Environment Food and Rural Affairs (DEFRA), UK36420.0790Universita degli Studi di Padova/University of Padova371870.0782Ruprecht-Karls-Universität Heidelberg382260.0768Georg-August-Universität Göttingen/Georg-August-University Göttingen391280.0768VTT Technical Research Centre of Finland403410.0760Academy of Sciences of the Czech Republic / AKADEMIE VED CESKE REPUBLIKY412060.0738Biotechnology and Biological Sciences Research Council (BBSRC)424400.0730Kings College London - KCL - UOL432660.0730USC Universidade de Santiago de Compostela - University of Santiago de Compostela441110.0723Medical Research Council (MRC), UK45100.0715Weizmann Institute of Science (Weizmann)462980.0715Raboud Universiteit Nijmegen47440.0678Johann Wolfgang Goethe-Universität Frankfurt am Main				
331260.0827University of Uppsala342440.0805Fraunhofer-Gesellschaft zur Förderung der angewandten Forschung e.V.352590.0797Department for Environment Food and Rural Affairs (DEFRA), UK36420.0790Universita degli Studi di Padova/University of Padova371870.0782Ruprecht-Karls-Universität Heidelberg382260.0768Georg-August-Universität Göttingen/Georg-August-University Göttingen391280.0768VTT Technical Research Centre of Finland403410.0760Academy of Sciences of the Czech Republic / AKADEMIE VED CESKE REPUBLIKY412060.0738Biotechnology and Biological Sciences Research Council (BBSRC)424400.0730Kings College London - KCL - UOL432660.0730Weizmann Institute of Science (Weizmann)462980.0715Radboud Universiteit Nijmegen47440.0678Johann Wolfgang Goethe-Universität Frankfurt am Main				
342440.0805Fraunhofer-Gesellschaft zur Förderung der angewandten Forschung e.V.352590.0797Department for Environment Food and Rural Affairs (DEFRA), UK36420.0790Universita degli Studi di Padova/University of Padova371870.0782Ruprecht-Karls-Universität Heidelberg382260.0768Georg-August-Universität Göttingen/Georg-August-University Göttingen391280.0768VTT Technical Research Centre of Finland403410.0760Academy of Sciences of the Czech Republic / AKADEMIE VED CESKE REPUBLIKY412060.0738Biotechnology and Biological Sciences Research Council (BBSRC)424400.0730Kings College London - KCL - UOL432660.0730USC Universidade de Santiago de Compostela - University of Santiago de Compostela441110.0723Medical Research Council (MRC), UK45100.0715Weizmann Institute of Science (Weizmann)462980.0715Radboud Universiteit Nijmegen47440.0678Johann Wolfgang Goethe-Universität Frankfurt am Main				
352590.0797Department for Environment Food and Rural Affairs (DEFRA), UK36420.0790Universita degli Studi di Padova/University of Padova371870.0782Ruprecht-Karls-Universität Heidelberg382260.0768Georg-August-Universität Göttingen/Georg-August-University Göttingen391280.0768VTT Technical Research Centre of Finland403410.0760Academy of Sciences of the Czech Republic / AKADEMIE VED CESKE REPUBLIKY412060.0738Biotechnology and Biological Sciences Research Council (BBSRC)424400.0730Kings College London - KCL - UOL432660.0730USC Universidade de Santiago de Compostela - University of Santiago de Compostela441110.0723Medical Research Council (MRC), UK45100.0715Weizmann Institute of Science (Weizmann)462980.0715Radboud Universiteit Nijmegen47440.0678Johann Wolfgang Goethe-Universität Frankfurt am Main				
36420.0790Universita degli Studi di Padova/University of Padova371870.0782Ruprecht-Karls-Universität Heidelberg382260.0768Georg-August-Universität Göttingen/Georg-August-University Göttingen391280.0768VTT Technical Research Centre of Finland403410.0760Academy of Sciences of the Czech Republic / AKADEMIE VED CESKE REPUBLIKY412060.0738Biotechnology and Biological Sciences Research Council (BBSRC)424400.0730Kings College London - KCL - UOL432660.0730USC Universidade de Santiago de Compostela - University of Santiago de Compostela441110.0723Medical Research Council (MRC), UK45100.0715Weizmann Institute of Science (Weizmann)462980.0715Radboud Universiteit Nijmegen47440.0678Johann Wolfgang Goethe-Universität Frankfurt am Main				
371870.0782Ruprecht-Karls-Universität Heidelberg382260.0768Georg-August-Universität Göttingen/Georg-August-University Göttingen391280.0768VTT Technical Research Centre of Finland403410.0760Academy of Sciences of the Czech Republic / AKADEMIE VED CESKE REPUBLIKY412060.0738Biotechnology and Biological Sciences Research Council (BBSRC)424400.0730Kings College London - KCL - UOL432660.0730USC Universidade de Santiago de Compostela - University of Santiago de Compostela441110.0723Medical Research Council (MRC), UK45100.0715Weizmann Institute of Science (Weizmann)462980.0715Radboud Universiteit Nijmegen47440.0678Johann Wolfgang Goethe-Universität Frankfurt am Main				
382260.0768Georg-August-Universität Göttingen/Georg-August-University Göttingen391280.0768VTT Technical Research Centre of Finland403410.0760Academy of Sciences of the Czech Republic / AKADEMIE VED CESKE REPUBLIKY412060.0738Biotechnology and Biological Sciences Research Council (BBSRC)424400.0730Kings College London - KCL - UOL432660.0730USC Universidade de Santiago de Compostela - University of Santiago de Compostela441110.0723Medical Research Council (MRC), UK45100.0715Weizmann Institute of Science (Weizmann)462980.0715Radboud Universiteit Nijmegen47440.0678Johann Wolfgang Goethe-Universität Frankfurt am Main				
391280.0768VTT Technical Research Centre of Finland403410.0760Academy of Sciences of the Czech Republic / AKADEMIE VED CESKE REPUBLIKY412060.0738Biotechnology and Biological Sciences Research Council (BBSRC)424400.0730Kings College London - KCL - UOL432660.0730USC Universidade de Santiago de Compostela - University of Santiago de Compostela441110.0723Medical Research Council (MRC), UK45100.0715Weizmann Institute of Science (Weizmann)462980.0715Radboud Universiteit Nijmegen47440.0678Johann Wolfgang Goethe-Universität Frankfurt am Main				
403410.0760Academy of Sciences of the Czech Republic / AKADEMIE VED CESKE REPUBLIKY412060.0738Biotechnology and Biological Sciences Research Council (BBSRC)424400.0730Kings College London - KCL - UOL432660.0730USC Universidade de Santiago de Compostela - University of Santiago de Compostela441110.0723Medical Research Council (MRC), UK45100.0715Weizmann Institute of Science (Weizmann)462980.0715Radboud Universiteit Nijmegen47440.0678Johann Wolfgang Goethe-Universität Frankfurt am Main				
403410.0700REPUBLIKY412060.0738Biotechnology and Biological Sciences Research Council (BBSRC)424400.0730Kings College London - KCL - UOL432660.0730USC Universidade de Santiago de Compostela - University of Santiago de Compostela441110.0723Medical Research Council (MRC), UK45100.0715Weizmann Institute of Science (Weizmann)462980.0715Radboud Universiteit Nijmegen47440.0678Johann Wolfgang Goethe-Universität Frankfurt am Main	39	128	0.0768	
A12060.0738Biotechnology and Biological Sciences Research Council (BBSRC)424400.0730Kings College London - KCL - UOL432660.0730USC Universidade de Santiago de Compostela - University of Santiago de Compostela441110.0723Medical Research Council (MRC), UK45100.0715Weizmann Institute of Science (Weizmann)462980.0715Radboud Universiteit Nijmegen47440.0678Johann Wolfgang Goethe-Universität Frankfurt am Main	40	241	0.0760	
424400.0730Kings College London - KCL - UOL432660.0730USC Universidade de Santiago de Compostela - University of Santiago de Compostela441110.0723Medical Research Council (MRC), UK45100.0715Weizmann Institute of Science (Weizmann)462980.0715Radboud Universiteit Nijmegen47440.0678Johann Wolfgang Goethe-Universität Frankfurt am Main	40	541	0.0760	REPUBLIKY
424400.0730Kings College London - KCL - UOL432660.0730USC Universidade de Santiago de Compostela - University of Santiago de Compostela441110.0723Medical Research Council (MRC), UK45100.0715Weizmann Institute of Science (Weizmann)462980.0715Radboud Universiteit Nijmegen47440.0678Johann Wolfgang Goethe-Universität Frankfurt am Main	41	206	0.0738	
432660.0730USC Universidade de Santiago de Compostela - University of Santiago de Compostela441110.0723Medical Research Council (MRC), UK45100.0715Weizmann Institute of Science (Weizmann)462980.0715Radboud Universiteit Nijmegen47440.0678Johann Wolfgang Goethe-Universität Frankfurt am Main	42			
432600.0750Compostela441110.0723Medical Research Council (MRC), UK45100.0715Weizmann Institute of Science (Weizmann)462980.0715Radboud Universiteit Nijmegen47440.0678Johann Wolfgang Goethe-Universität Frankfurt am Main				USC Universidade de Santiago de Compostela - University of Santiago de
441110.0723Medical Research Council (MRC), UK45100.0715Weizmann Institute of Science (Weizmann)462980.0715Radboud Universiteit Nijmegen47440.0678Johann Wolfgang Goethe-Universität Frankfurt am Main	43	266	0.0730	
45100.0715Weizmann Institute of Science (Weizmann)462980.0715Radboud Universiteit Nijmegen47440.0678Johann Wolfgang Goethe-Universität Frankfurt am Main	4.4	111	0 0722	
462980.0715Radboud Universiteit Nijmegen47440.0678Johann Wolfgang Goethe-Universität Frankfurt am Main				
47 44 0.0678 Johann Wolfgang Goethe-Universität Frankfurt am Main				
48 155 0.0678 University of Helsinki, Helsingin Yliopisto				
	48	155	0.0678	University of Helsinki, Helsingin Yliopisto

49	301	0.0671	COMMISSARIAT A LENERGIE ATOMIQUE (CEA)
50	34	0.0671	Hebrew University of Jerusalem (HUJ)

C.3 FPx-Nano

Rank Vertex Value Organization	
1 114 0.3022 Fraunhofer-Gesellschaft zur Förderung der angewandten Forse	chung e.V.
2 171 0.2658 CENTRE NATIONAL DE LA RECHERCHE SCIENTIFIQU	JE - CNRS
3 172 0.2195 Consiglio Nazionale delle Ricerche (CNR)	
4 173 0.2175 CSIC - Consejo Superior de Investigaciones Científicas/Highe	er Council for Scientific
Research	
5 402 0.2021 TNO - Netherlands Organisation for Applied Scientific Resear	rch
6 196 0.1990 COMMISSARIAT A LENERGIE ATOMIQUE (CEA)	
7 66 0.1955 VTT Technical Research Centre of Finland	
8 151 0.1681 FIAT Gruppo	
9 209 0.1499 Universiteit Twente	
10 186 0.1437 Katholieke Universiteit Leuven	
11 270 0.1430 Ecole Polytechnique Federale de Lausanne - EPFL - Swiss Federale de Lausanne - EPFL - Sw	deral Institute of
Technology, Lausanne	
12 282 0.1383 Royal Institute of Technology - Kungliga Tekniska Högskolar	
13 299 0.1291 Technical University of Denmark - Danmarks Tekniske Unive	ersitet (DTU)
14 85 0.1244 Universität Stuttgart/University of Stuttgart	115.1.11
15 245 0.1236 Fundacion INASMET Asociacion de Investigacion Metalúrgio	ca del País Vasco
16 190 0.1229 EADS European Aeronautic Defence and Space Company	
17 477 0.1182 ARMINES - Structure de Recherche Contractuelle	
18 43 0.1148 Helsinki University of Technology, Teknillinen Korkeakoulu	
19 16 0.1136 Rheinisch-Westfälische Technische Hochschule (RWTH) Aac	chen/RWTH Aachen
Oliversity	(A N I)
20 158 0.1132 Polish Academy of Sciences / Polska Akademia Nauk (PAS/P	AN)
21 184 0.1117 Helmholtz-Gemeinschaft (HHG)	malagy VIT
22 237 0.1094 Karlsruher Institut für Technologie/Karlsruhe Institute of Tech 23 9 0.1094 Russian Academy of Sciences	inology - KH
2390.1094Russian Academy of Sciences241090.1070Centro Tecnologico Tekniker	
25 382 0.11 Siemens AG	a Enderal Laboratairea
26 112 0.1039 Engenossische Materialpfulungs- und Poischungsanstalt/Swis for Materials Testing and Research - EMPA	ss rederal Laboratories
27 144 0.1039 University of Cambridge (CU)	
28 167 0.1020 Max-Planck-Gesellschaft zur Förderung der Wissenschaften e	V (MPG)
29 213 0.1005 Joint Research Centre (JRC) - Commission of the European C	
30 94 0.0993 Universidade do Minho - University of Minho	ommunicos
31 350 0.0916 Politecnico di Milano	
32 187 0.0896 Magyar Tudomanyos Akademia - Hungarian Academy of Scie	ences (MTA)
33 86 0.0866 University of Manchester (ManU)	
34 1496 0.0842 DAppolonia SPA	
35 179 0.0842 Technische Universität Darmstadt/Darmstadt University of Te	chnology
36 131 0.0842 University College Cork, National University of Ireland, Cork	
37 92 0.0815 Queens University of Belfast (QUB)	
38 327 0.0815 Linköping University (LIU)	
39 258 0.0811 National Center for Scientific Research Demokritos (NCSR)	
Budapesti Mueszaki es Gazdasagtudomanyi Egyetem - Budan	est University of
40 342 0.0796 Technology and Economics (BME)	-
Academy of Sciences of the Czech Republic / AKADEMIE V	ED CESKE
REPUBLIKY	
42 160 0.0788 Technische Universität München/Technical University of Mur	nich
43 219 0.0777 Lund University	
44 133 0.0777 University of Patras	
45 176 0.0773 Politecnico di Torino	
46 312 0.0773 Technische Universität Wien/ Technical University Vienna (T	U Wien)
47 95 0.0769 Imperial College London (ImperialCL)	
48 383 0.0750 Slovak Academy of Sciences/Slovenska akademia vied	
49 137 0.0750 Jozef Stefan Institute (JSI)	
50 132 0.0750 University of Birmingham (BirmU)	

			FP7-Nano
Rank	Vertex	Value	Organization
1	99	0.2681	Fraunhofer-Gesellschaft zur Förderung der angewandten Forschung e.V.
2	2	0.1968	Consiglio Nazionale delle Ricerche (CNR)
3	1	0.1847	
4	48		Technical University of Denmark - Danmarks Tekniske Universitet (DTU)
5	33	0.1461	
6	538		VTT Technical Research Centre of Finland
7	43		Joint Research Centre (JRC) - Commission of the European Communities
8	215	0.1157	TNO - Netherlands Organisation for Applied Scientific Research
9	325	0.1122	Ecole Polytechnique Federale de Lausanne - EPFL - Swiss Federal Institute of Technology, Lausanne
10	55	0.1087	CSIC - Consejo Superior de Investigaciones Cientificas/Higher Council for Scientific Research
11	165	0.1076	Universität Stuttgart/University of Stuttgart
12	465	0.1053	SINTEF - Foundation for Scientific and Industrial Research at the Norwegian Institute of Technology/NTNU
13	262	0.1053	FIAT Gruppo
14	188	0.1024	
15	314	0.0984	Swerea IVF
16	373	0.0955	Imperial College London (ImperialCL)
17	125	0.0915	Eindhoven University of Technology
18	104	0.09	BASF AG
19	132	0.0892	
20	36	0.0875	Eidgenössische Materialprüfungs- und Forschungsanstalt/Swiss Federal Laboratoires for Materials Testing and Research - EMPA
21	129	0.0811	Academy of Sciences of the Czech Republic / AKADEMIE VED CESKE REPUBLIKY
22	61	0.0788	ETH Zürich - Eidgenössische Technische Hochschule - Swiss Federal Institute of Technology
23	183	0.0742	ACCIONA INFRAESTRUCTURAS SA
23	100	0.0742	
25	435	0.0725	
26	45	0.0725	
27	87	0.0708	
28	366	0.0690	
29	12	0.0679	Karlsruher Institut für Technologie/Karlsruhe Institute of Technology - KIT
30	74	0.0679	Max-Planck-Gesellschaft zur Förderung der Wissenschaften eV (MPG)
31	24		National Technical University of Athens (NTUA)
32	398	0.0673	
33	673	0.0667	electricite de France (EDF)
34	145	0.0662	Rheinisch-Westfälische Technische Hochschule (RWTH) Aachen/RWTH Aachen University
35	115	0.0639	Politecnico di Milano
36	112	0.06	Bayer AG
37	702	0.0621	ARMINES - Structure de Recherche Contractuelle
38	300	0.0621	Bundesanstalt für Materialforschung und Materialprüfung/Federal Institute for Material Research and Testing
39	118	0.0616	University of Manchester (ManU)
40	357	0.0610	Steinbeis-Stiftung für Wirtschaftsförderung
40	469	0.0604	Universita degli Studi di Pisa/University of Pisa
42	374	0.0604	Politecnico di Torino
43	231	0.0593	Centro Tecnologico Tekniker
44	46	0.0593	National Institute of Public Health and Environment (RIVM)
45	139	0.0593	Universita degli Studi di Bologna, University of Bologna
46	277	0.0593	EADS European Aeronautic Defence and Space Company
47	190	0.0581	Det Norske Veritas A/S
48	11	0.0575	Helsinki University of Technology, Teknillinen Korkeakoulu
49	354	0.0575	Czech Technical University / CESKE VYSOKE UCENI TECHNIKE V PRAZE
50	386	0.0564	Consorzio Interuniversitario Nazionale per la Scienza e Tecnologia dei Materiali (INSTM)

D Top 10 German organizations with the highest degree centrality values in total FPx-Nanoscience networks that collaborate with Turkey in FP6- and FP7

To identify whether Turkey's most central German collaboration partners (in terms of degree centrality, appendix B) in FPx-ICT TUR networks are as well central positioned in the total ICT networks (Appendix C), Table D.1 to D.3 display German organizations with the ten highest degrees in the total FP*x*-*y* networks, restricted to organizations appearing as well in networks with Turkish participation (FP*x*-*y* TUR) in FP5-FP7.

Table D.1: Overview of German organizations with the highest degrees in total FPx-ICT networks that collaborate with Turkey in FP5-FP7

		Tot	al ICT	network	- Degree centrality of	Gei	rman or	ganizati	ions		
	FP5				FP6		FP7				
Rank	Organization	Т	value	Rank	Organization	Т	value	Rank	Organization	Т	value
1	Fraunhofer Society	R	0.17	1	Fraunhofer Society (*)	R	0.39	1	Fraunhofer Society (*)	R	0.27
3	Siemens AG	Ι	0.09	3	Siemens AG	Ι	0.19	12	Helmholtz Association - HHG	R	0.11
6	Helmholtz Association - HHG (*)	R	0.08	16	University of Stuttgart	U	0.14	15	Alcatel-Lucent	I	0.11
16	DaimlerChrysler AG	I	0.06	18	Helmholtz Association - HHG (*)	R	0.13	23	RWTH Aachen University	U	0.10
17	RWTH Aachen University	U	0.06	32	Karlsruhe Institute of Technology - KIT	R	0.11	27	University of Stuttgart	U	0.09
67	University of Hamburg	U	0.04	46	RWTH Aachen University	U	0.09	30	Karlsruhe Institute of Technology - KIT	R	0.08
78	University of Bremen	U	0.04	49	DaimlerChrysler AG	I	0.09	33	Berlin University of Technology (*)	U	0.08
91	Rheinisch Friedrich- Wilhelms-University Bonn	U	0.04	64	Dresden University of Technology	U	0.08	43	Technical University of Munich	U	0.07
95	Albert-Ludwigs- University Freiburg	U	0.03	65	SAP AG	I	0.08	83	German Research Center for Artificial Intelligence - DFKI	R	0.05
				78	University Duisburg-Essen	U	0.08	86	University Duisburg-Essen	U	0.05

(*) Organization is as well central in the top 30 FPx-ICT TUR network. T - Organization type: U - university; R - research organization; I - industry; C - consulting.

Source: Own illustration according to data of EUPRO/AIT.

Table D.2: Overview of German organizations with the highest degrees in total FPx-Biotech networks that collaborate with Turkey in FP5-FP7

Total Biotech network - Degree centrality of German organizations										
FP5		FP6				FP7				
	Rank	Organization	Т	value	Rank	Organization	Т	value		
	5	Helmholtz Association - HHG	R	0.24	10	Helmholtz Association - HHG	R	0.13		
No German	7	Max Planck Society - MPG	R	0.20	14	Leibniz Association (*)	R	0.12		
participation in FP5-Biotech TUR	14	Ludwig-Maximilians- University München	U	0.18	38	Georg-August-University Göttingen	U	0.08		
	18	Charite - Berlin University of Medicine (*)	U	0.16	47	Johann Wolfgang Goethe- University Frankfurt am Main	U	0.07		

22	Technical University of Munich (*)	U	0.16	68	Rheinisch Friedrich- Wilhelms-University Bonn (*)	U	0.06
30	Albert-Ludwigs-University Freiburg	U	0.15	77	Saarland University	U	0.05
31	European Molecular Biology Laboratory (EMBL)	R	0.15				

(*) Organization is as well central in the top 30 FPx-Biotech TUR network. T - Organization type: U - university; R - research organization; I - industry; C - consulting.

Source: Own illustration according to data of EUPRO/AIT.

Table D.3: Overview of German organizations with the highest degrees in total FPx-Nanoscience networks that collaborate with Turkey in FP6- and FP7

	Total Nano network - Degree centrality of German organizations								
	FP6		FP7						
Rank	Organization	Т	value	Rank	Organization	Τ	value		
1	Fraunhofer Society (*)	R	0.30	1	Fraunhofer Society (*)	R	0.27		
14	University of Stuttgart (*)	U	0.12	27	Helmholtz Association - HHG (*)	R	0.07		
16	EADS European Aeronautic Defence and Space Company	Ι	0.12	28	Dresden University of Technology	U	0.07		
19	RWTH Aachen University	U	0.11	29	Karlsruhe Institute of Technology - KIT	R	0.07		
21	Helmholtz Association - HHG	R	0.11	30	Max Planck Society - MPG	R	0.07		
22	Karlsruhe Institute of Technology - KIT	R	0.11	34	RWTH Aachen University	U	0.07		
35	Darmstadt University of Technology (*)	U	0.08	46	EADS European Aeronautic Defence and Space Company	Ι	0.06		
51	Leibniz Association	R	0.07	93	Siemens AG	Ι	0.04		
75	Leibniz University of Hannover (*)	U	0.06						
98	DaimlerChrysler AG (*)	Ι	0.05						

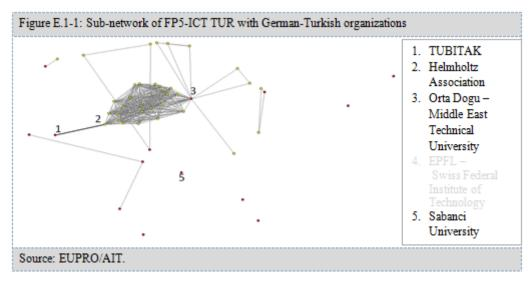
(*) Organization is as well central in the top 30 FPx-Nano TUR network. T - Organization type: U - university; R - research organization; I - industry; C - consulting.

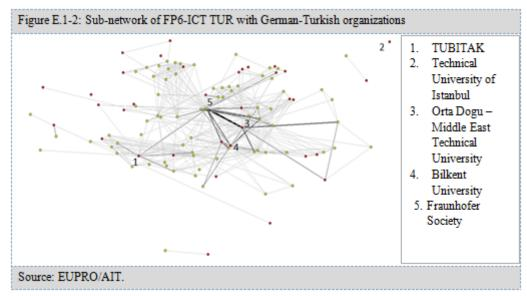
Source: Own illustration according to data of EUPRO/AIT.

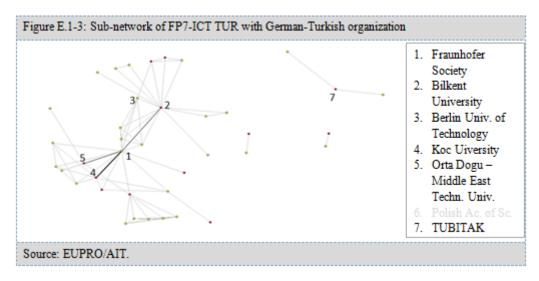
E Graphical illustration of FPx-y TUR networks with exclusively German and Turkish cooperation partners

Figure E.1 to Figure E.3 display FP*x-y* TUR networks with exclusively German and Turkish cooperation partners. Turkish and German organizations are colored in red and yellow, respectively. It is noticeable that most Turkish organizations are linked to German partners.

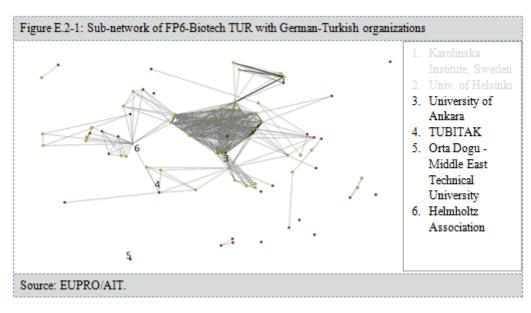
E.1 FPx-ICT TUR






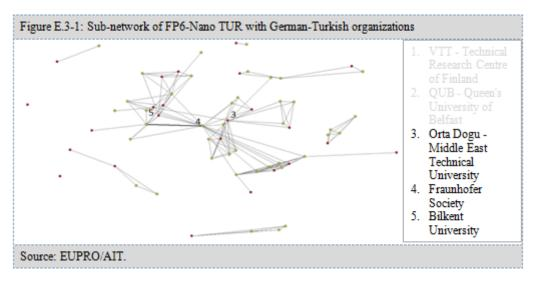



H.2 FPx-Biotech TUR





E.3 FPx-Nano TUR





FZID Discussion Papers

Competence Centers:

IK: ICT: CRFM: HCM: CM: MM: ECO:	Innovation and Knowledge Information Systems and Communication Systems Corporate Finance and Risk Management Health Care Management Communication Management Marketing Management Economics
ECO:	Economics

Download FZID Discussion Papers from our homepage: <u>https://fzid.uni-hohenheim.de/71978.html</u>

Nr.	Autor	Titel	cc
01-2009	Julian P. Christ	NEW ECONOMIC GEOGRAPHY RELOADED: Localized Knowledge Spillovers and the Geography of Innovation	IK
02-2009	André P. Slowak	MARKET FIELD STRUCTURE & DYNAMICS IN INDUSTRIAL AUTOMATION	IK
03-2009	Pier Paolo Saviotti and Andreas Pyka	GENERALIZED BARRIERS TO ENTRY AND ECONOMIC DEVELOPMENT	IK
04-2009	Uwe Focht, Andreas Richter, and Jörg Schiller	INTERMEDIATION AND MATCHING IN INSURANCE MARKETS	НСМ
05-2009	Julian P. Christ and André P. Slowak	WHY BLU-RAY VS. HD-DVD IS NOT VHS VS. BETAMAX: THE CO-EVOLUTION OF STANDARD-SETTING CONSORTIA	IK
06-2009	Gabriel Felbermayr, Mario Larch, and Wolfgang Lechthaler	UNEMPLOYMENT IN AN INTERDEPENDENT WORLD	ECO
07-2009	Steffen Otterbach	MISMATCHES BETWEEN ACTUAL AND PREFERRED WORK TIME: Empirical Evidence of Hours Constraints in 21 Countries	HCM
08-2009	Sven Wydra	PRODUCTION AND EMPLOYMENT IMPACTS OF NEW TECHNOLOGIES – ANALYSIS FOR BIOTECHNOLOGY	IK
09-2009	Ralf Richter and Jochen Streb	CATCHING-UP AND FALLING BEHIND KNOWLEDGE SPILLOVER FROM AMERICAN TO GERMAN MACHINE TOOL MAKERS	IK

Nr.	Autor	Titel	CC
10-2010	Rahel Aichele and Gabriel Felbermayr	KYOTO AND THE CARBON CONTENT OF TRADE	ECO
11-2010	David E. Bloom and Alfonso Sousa-Poza	ECONOMIC CONSEQUENCES OF LOW FERTILITY IN EUROPE	HCM
12-2010	Michael Ahlheim and Oliver Frör	DRINKING AND PROTECTING – A MARKET APPROACH TO THE PRESERVATION OF CORK OAK LANDSCAPES	ECO
13-2010	Michael Ahlheim, Oliver Frör, Antonia Heinke, Nguyen Minh Duc, and Pham Van Dinh	LABOUR AS A UTILITY MEASURE IN CONTINGENT VALUATION STUDIES – HOW GOOD IS IT REALLY?	ECO
14-2010	Julian P. Christ	THE GEOGRAPHY AND CO-LOCATION OF EUROPEAN TECHNOLOGY-SPECIFIC CO-INVENTORSHIP NETWORKS	IK
15-2010	Harald Degner	WINDOWS OF TECHNOLOGICAL OPPORTUNITY DO TECHNOLOGICAL BOOMS INFLUENCE THE RELATIONSHIP BETWEEN FIRM SIZE AND INNOVATIVENESS?	IK
16-2010	Tobias A. Jopp	THE WELFARE STATE EVOLVES: GERMAN KNAPPSCHAFTEN, 1854-1923	HCM
17-2010	Stefan Kirn (Ed.)	PROCESS OF CHANGE IN ORGANISATIONS THROUGH eHEALTH	ICT
18-2010	Jörg Schiller	ÖKONOMISCHE ASPEKTE DER ENTLOHNUNG UND REGULIERUNG UNABHÄNGIGER VERSICHERUNGSVERMITTLER	HCM
19-2010	Frauke Lammers and Jörg Schiller	CONTRACT DESIGN AND INSURANCE FRAUD: AN EXPERIMENTAL INVESTIGATION	HCM
20-2010	Martyna Marczak and Thomas Beissinger	REAL WAGES AND THE BUSINESS CYCLE IN GERMANY	ECO
21-2010	Harald Degner and Jochen Streb	FOREIGN PATENTING IN GERMANY, 1877-1932	IK
22-2010	Heiko Stüber and Thomas Beissinger	DOES DOWNWARD NOMINAL WAGE RIGIDITY DAMPEN WAGE INCREASES?	ECO
23-2010	Mark Spoerer and Jochen Streb	GUNS AND BUTTER – BUT NO MARGARINE: THE IMPACT OF NAZI ECONOMIC POLICIES ON GERMAN FOOD CONSUMPTION, 1933-38	ECO

Nr.	Autor	Titel	CC
24-2011	Dhammika Dharmapala and Nadine Riedel	EARNINGS SHOCKS AND TAX-MOTIVATED INCOME-SHIFTING: EVIDENCE FROM EUROPEAN MULTINATIONALS	ECO
25-2011	Michael Schuele and Stefan Kirn	QUALITATIVES, RÄUMLICHES SCHLIEßEN ZUR KOLLISIONSERKENNUNG UND KOLLISIONSVERMEIDUNG AUTONOMER BDI-AGENTEN	ICT
26-2011	Marcus Müller, Guillaume Stern, Ansger Jacob and Stefan Kirn	VERHALTENSMODELLE FÜR SOFTWAREAGENTEN IM PUBLIC GOODS GAME	ICT
27-2011	Monnet Benoit Patrick Gbakoua and Alfonso Sousa-Poza	ENGEL CURVES, SPATIAL VARIATION IN PRICES AND DEMAND FOR COMMODITIES IN CÔTE D'IVOIRE	ECO
28-2011	Nadine Riedel and Hannah Schildberg- Hörisch	ASYMMETRIC OBLIGATIONS	ECO
29-2011	Nicole Waidlein	CAUSES OF PERSISTENT PRODUCTIVITY DIFFERENCES IN THE WEST GERMAN STATES IN THE PERIOD FROM 1950 TO 1990	IK
30-2011	Dominik Hartmann and Atilio Arata	MEASURING SOCIAL CAPITAL AND INNOVATION IN POOR AGRICULTURAL COMMUNITIES. THE CASE OF CHÁPARRA - PERU	IK
31-2011	Peter Spahn	DIE WÄHRUNGSKRISENUNION DIE EURO-VERSCHULDUNG DER NATIONALSTAATEN ALS SCHWACHSTELLE DER EWU	ECO
32-2011	Fabian Wahl	DIE ENTWICKLUNG DES LEBENSSTANDARDS IM DRITTEN REICH – EINE GLÜCKSÖKONOMISCHE PERSPEKTIVE	ECO
33-2011	Giorgio Triulzi, Ramon Scholz and Andreas Pyka	R&D AND KNOWLEDGE DYNAMICS IN UNIVERSITY-INDUSTRY RELATIONSHIPS IN BIOTECH AND PHARMACEUTICALS: AN AGENT-BASED MODEL	ΙK
34-2011	Claus D. Müller- Hengstenberg and Stefan Kirn	ANWENDUNG DES ÖFFENTLICHEN VERGABERECHTS AUF MODERNE IT SOFTWAREENTWICKLUNGSVERFAHREN	ICT
35-2011	Andreas Pyka	AVOIDING EVOLUTIONARY INEFFICIENCIES IN INNOVATION NETWORKS	IK
36-2011	David Bell, Steffen Otterbach and Alfonso Sousa-Poza	WORK HOURS CONSTRAINTS AND HEALTH	НСМ
37-2011	Lukas Scheffknecht and Felix Geiger	A BEHAVIORAL MACROECONOMIC MODEL WITH ENDOGENOUS BOOM-BUST CYCLES AND LEVERAGE DYNAMICS	ECO
38-2011	Yin Krogmann and Ulrich Schwalbe	INTER-FIRM R&D NETWORKS IN THE GLOBAL PHARMACEUTICAL BIOTECHNOLOGY INDUSTRY DURING 1985–1998: A CONCEPTUAL AND EMPIRICAL ANALYSIS	IK

Nr.	Autor	Titel	CC
39-2011	Michael Ahlheim, Tobias Börger and Oliver Frör	RESPONDENT INCENTIVES IN CONTINGENT VALUATION: THE ROLE OF RECIPROCITY	ECO
40-2011	Tobias Börger	A DIRECT TEST OF SOCIALLY DESIRABLE RESPONDING IN CONTINGENT VALUATION INTERVIEWS	ECO
41-2011	Ralf Rukwid and Julian P. Christ	QUANTITATIVE CLUSTERIDENTIFIKATION AUF EBENE DER DEUTSCHEN STADT- UND LANDKREISE (1999-2008)	IK

Nr.	Autor	Titel	CC
42-2012	Benjamin Schön and Andreas Pyka	A TAXONOMY OF INNOVATION NETWORKS	IK
43-2012	Dirk Foremny and Nadine Riedel	BUSINESS TAXES AND THE ELECTORAL CYCLE	ECO
44-2012	Gisela Di Meglio, Andreas Pyka and Luis Rubalcaba	VARIETIES OF SERVICE ECONOMIES IN EUROPE	IK
45-2012	Ralf Rukwid and Julian P. Christ	INNOVATIONSPOTENTIALE IN BADEN-WÜRTTEMBERG: PRODUKTIONSCLUSTER IM BEREICH "METALL, ELEKTRO, IKT" UND REGIONALE VERFÜGBARKEIT AKADEMISCHER FACHKRÄFTE IN DEN MINT-FÄCHERN	IK
46-2012	Julian P. Christ and Ralf Rukwid	INNOVATIONSPOTENTIALE IN BADEN-WÜRTTEMBERG: BRANCHENSPEZIFISCHE FORSCHUNGS- UND ENTWICKLUNGSAKTIVITÄT, REGIONALES PATENTAUFKOMMEN UND BESCHÄFTIGUNGSSTRUKTUR	IK
47-2012	Oliver Sauter	ASSESSING UNCERTAINTY IN EUROPE AND THE US - IS THERE A COMMON FACTOR?	ECO
48-2012	Dominik Hartmann	SEN MEETS SCHUMPETER. INTRODUCING STRUCTURAL AND DYNAMIC ELEMENTS INTO THE HUMAN CAPABILITY APPROACH	IK
49-2012	Harold Paredes- Frigolett and Andreas Pyka	DISTAL EMBEDDING AS A TECHNOLOGY INNOVATION NETWORK FORMATION STRATEGY	IK
50-2012	Martyna Marczak and Víctor Gómez	CYCLICALITY OF REAL WAGES IN THE USA AND GERMANY: NEW INSIGHTS FROM WAVELET ANALYSIS	ECO
51-2012	André P. Slowak	DIE DURCHSETZUNG VON SCHNITTSTELLEN IN DER STANDARDSETZUNG: FALLBEISPIEL LADESYSTEM ELEKTROMOBILITÄT	IK
52-2012	Fabian Wahl	WHY IT MATTERS WHAT PEOPLE THINK - BELIEFS, LEGAL ORIGINS AND THE DEEP ROOTS OF TRUST	ECO
53-2012	Dominik Hartmann und Micha Kaiser	STATISTISCHER ÜBERBLICK DER TÜRKISCHEN MIGRATION IN BADEN-WÜRTTEMBERG UND DEUTSCHLAND	IK
54-2012	Dominik Hartmann, Andreas Pyka, Seda Aydin, Lena Klauß, Fabian Stahl, Ali Santircioglu, Silvia Oberegelsbacher, Sheida Rashidi, Gaye Onan und Suna Erginkoç	IDENTIFIZIERUNG UND ANALYSE DEUTSCH-TÜRKISCHER INNOVATIONSNETZWERKE. ERSTE ERGEBNISSE DES TGIN- PROJEKTES	ιĸ
55-2012	Michael Ahlheim, Tobias Börger and Oliver Frör	THE ECOLOGICAL PRICE OF GETTING RICH IN A GREEN DESERT: A CONTINGENT VALUATION STUDY IN RURAL SOUTHWEST CHINA	ECO

Nr.	Autor	Titel	CC
56-2012	Matthias Strifler Thomas Beissinger	FAIRNESS CONSIDERATIONS IN LABOR UNION WAGE SETTING – A THEORETICAL ANALYSIS	ECO
57-2012	Peter Spahn	INTEGRATION DURCH WÄHRUNGSUNION? DER FALL DER EURO-ZONE	ECO
58-2012	Sibylle H. Lehmann	TAKING FIRMS TO THE STOCK MARKET: IPOS AND THE IMPORTANCE OF LARGE BANKS IN IMPERIAL GERMANY 1896-1913	ECO
59-2012	Sibylle H. Lehmann, Philipp Hauber, Alexander Opitz	POLITICAL RIGHTS, TAXATION, AND FIRM VALUATION – EVIDENCE FROM SAXONY AROUND 1900	ECO
60-2012	Martyna Marczak and Víctor Gómez	SPECTRAN, A SET OF MATLAB PROGRAMS FOR SPECTRAL ANALYSIS	ECO
61-2012	Theresa Lohse and Nadine Riedel	THE IMPACT OF TRANSFER PRICING REGULATIONS ON PROFIT SHIFTING WITHIN EUROPEAN MULTINATIONALS	ECO

Nr.	Autor	Titel	CC
62-2013	Heiko Stüber	REAL WAGE CYCLICALITY OF NEWLY HIRED WORKERS	ECO
63-2013	David E. Bloom and Alfonso Sousa-Poza	AGEING AND PRODUCTIVITY	HCM
64-2013	Martyna Marczak and Víctor Gómez	MONTHLY US BUSINESS CYCLE INDICATORS: A NEW MULTIVARIATE APPROACH BASED ON A BAND-PASS FILTER	ECO
65-2013	Dominik Hartmann and Andreas Pyka	INNOVATION, ECONOMIC DIVERSIFICATION AND HUMAN DEVELOPMENT	IK
66-2013	Christof Ernst, Katharina Richter and Nadine Riedel	CORPORATE TAXATION AND THE QUALITY OF RESEARCH AND DEVELOPMENT	ECO
67-2013	Michael Ahlheim, Oliver Frör, Jiang Tong, Luo Jing and Sonna Pelz	NONUSE VALUES OF CLIMATE POLICY - AN EMPIRICAL STUDY IN XINJIANG AND BEIJING	ECO
68-2013	Michael Ahlheim and Friedrich Schneider	CONSIDERING HOUSEHOLD SIZE IN CONTINGENT VALUATION STUDIES	ECO
69-2013	Fabio Bertoni and Tereza Tykvová	WHICH FORM OF VENTURE CAPITAL IS MOST SUPPORTIVE OF INNOVATION? EVIDENCE FROM EUROPEAN BIOTECHNOLOGY COMPANIES	CFRM
70-2013	Tobias Buchmann and Andreas Pyka	THE EVOLUTION OF INNOVATION NETWORKS: THE CASE OF A GERMAN AUTOMOTIVE NETWORK	IK
71-2013	B. Vermeulen, A. Pyka, J. A. La Poutré, A. G. de Kok	CAPABILITY-BASED GOVERNANCE PATTERNS OVER THE PRODUCT LIFE-CYCLE	IK
72-2013	Beatriz Fabiola López Ulloa, Valerie Møller, Alfonso Sousa-Poza	HOW DOES SUBJECTIVE WELL-BEING EVOLVE WITH AGE? A LITERATURE REVIEW	HCM
73-2013	Wencke Gwozdz, Alfonso Sousa-Poza, Lucia A. Reisch, Wolfgang Ahrens, Stefaan De Henauw, Gabriele Eiben, Juan M. Fernández-Alvira, Charalampos Hadjigeorgiou, Eva Kovács, Fabio Lauria, Toomas Veidebaum, Garrath Williams, Karin Bammann	MATERNAL EMPLOYMENT AND CHILDHOOD OBESITY – A EUROPEAN PERSPECTIVE	HCM
74-2013	Andreas Haas, Annette Hofmann	RISIKEN AUS CLOUD-COMPUTING-SERVICES: FRAGEN DES RISIKOMANAGEMENTS UND ASPEKTE DER VERSICHERBARKEIT	HCM

75-2013	Yin Krogmann, Nadine Riedel and Ulrich Schwalbe	INTER-FIRM R&D NETWORKS IN PHARMACEUTICAL BIOTECHNOLOGY: WHAT DETERMINES FIRM'S CENTRALITY-BASED PARTNERING CAPABILITY?	ECO, IK
76-2013	Peter Spahn	MACROECONOMIC STABILISATION AND BANK LENDING: A SIMPLE WORKHORSE MODEL	ECO
77-2013	Sheida Rashidi, Andreas Pyka	MIGRATION AND INNOVATION – A SURVEY	IK
78-2013	Benjamin Schön, Andreas Pyka	THE SUCCESS FACTORS OF TECHNOLOGY-SOURCING THROUGH MERGERS & ACQUISITIONS – AN INTUITIVE META- ANALYSIS	IK
79-2013	Irene Prostolupow, Andreas Pyka and Barbara Heller-Schuh	TURKISH-GERMAN INNOVATION NETWORKS IN THE EUROPEAN RESEARCH LANDSCAPE	IK