BMJ Open Holistic needs assessment in outpatient cancer care: a randomised controlled trial

Austyn Snowden , ¹ Jenny Young, ¹ Denis Roberge, ² Stefano Schipani, ^{3,4} Esther Murray,⁵ Claude Richard,⁶ Marie-Therese Lussier,⁷ Craig White ⁶

To cite: Snowden A, Young J, Roberge D, et al. Holistic needs assessment in outpatient cancer care: a randomised controlled trial. BMJ Open 2023;13:e066829. doi:10.1136/ bmjopen-2022-066829

Prepublication history for this paper is available online. To view these files, please visit the journal online (http://dx.doi. org/10.1136/bmjopen-2022-066829).

Received 22 July 2022 Accepted 19 April 2023

ABSTRACT

Design Analyst blinded, parallel, multi-centre, randomised controlled trial (RCT).

Participants People with confirmed diagnoses of cancer (head and neck, skin or colorectal) attending follow-up consultation 3 months post-treatment between 2015 and

Intervention Holistic needs assessment (HNA) or care as usual during consultation.

Objective To establish whether incorporating HNA into consultations would increase patient participation, shared decision making and postconsultation self-efficacy.

Outcome measures Patient participation in the consultations examined was measured using (a) dialogue ratio (DR) and (b) the proportion of consultation initiated by patient. Shared decision making was measured with CollaboRATE and self-efficacy with Lorig Scale. Consultations were audio recorded and timed.

Randomisation Block randomisation.

Blinding Audio recording analyst was blinded to study

Results 147 patients were randomised: 74 control versus 73 intervention.

Outcome No statistically significant differences were found between groups for DR, patient initiative, selfefficacy or shared decision making. Consultations were on average 1 min 46 s longer in the HNA group (respectively, 17 m 25 s vs 15 min 39 s).

Conclusion HNA did not change the amount of conversation initiated by the patient or the level of dialogue within the consultation. HNA did not change patient sense of collaboration or feelings of self-efficacy afterwards. HNA group raised more concerns and proportionally more emotional concerns, although their consultations took longer than treatment as usual.

Implications for practice This is the first RCT to test HNA in medically led outpatient settings. Results showed no difference in the way the consultations were structured or received. There is wider evidence to support the roll out of HNA as part of a proactive, multidisciplinary process, but this study did not support medical colleagues facilitating it. Trial registration number NCT02274701.

@ Author(s) (or their employer(s)) 2023. Re-use permitted under CC BY-NC. No commercial re-use. See rights and permissions. Published by

Check for updates

For numbered affiliations see end of article.

Correspondence to

Professor Austyn Snowden; a.snowden@napier.ac.uk

INTRODUCTION

Patients with cancer experience a wide range of unmet needs including practical, emotional and social concerns, with

STRENGTHS AND LIMITATIONS OF THIS STUDY

- ⇒ This is the first study to attempt to establish the impact of a holistic needs assessment (HNA) on the levels of patient participation within the clinical consultation.
- ⇒ This is also the first study to examine the impact of HNA in a predominantly medical sample of clinical consultations.
- ⇒ Consultation analysts were blinded to the study
- ⇒ 'Time taken for consultation' should have been a primary outcome.
- ⇒ The study took 5 years to recruit.

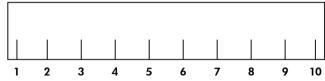
negative consequences on general wellbeing. Holistic needs assessment (HNA, figure 1) is a process designed to elicit systematic support of all patient's needs. 2 Systematic reviews on the role and function of HNA broadly agree on the core domains that make up 'holistic' needs in cancer care: physical, practical, emotional, family/relationship, spiritual, information/support.³ The HNA used in this study was the concerns checklist (figure 1), a list of 48 concerns grouped under the domains described previously. These concerns are rated by the patient at key times in their cancer care to ensure (a) their personally prioritised needs are identified and planned for, and that b) resources are targeted to those in most need.²

An HNA helps focus the consultation on the explicit needs of the patient. This personcentred approach should help patients to share decision making within the consultation because, in theory, HNA should support patients to take a more active and participatory role in it. Patient engagement within consultations is associated with self-efficacy, and self-efficacy is associated with better health outcomes. 45 Therefore, collaboration within consultations, grounded in patient's personally prioritised needs, should lead



BMJ Open: first published as 10.1136/bmjopen-2022-066829 on 4 May 2023. Downloaded from http://bmjopen.bmj.com/ on May 17, 2023 by guest. Protected by copyright.

National Cancer Survivorship Ini	tiative	– Your	Holisti	c Need	s Asse	ssement		Conce	erns che 0001	∍cklist
Living with and beyond cancer – identifying your concerns				-	Patient's name or label					
Completed by: Date: Designation: Contact details:										
This self assessment is optional, he it will also help us identify any info	ormatic	on and	suppor	t you m	ay nee	d in the f	uture.		•	
If any of the problems below have with a health care professional, pl don't want to discuss it now.										
\square I have questions about my diag	nosis/tı	reatme	nt that	l would	like to	discuss.				
Physical concerns Breathing difficulties Passing urine Constipation Diarrhoea Eating or appetite Indigestion Sore or dry mouth Nausea or vomiting Sleep problems/nightmares Tired/exhausted or fatigued Swollen tummy or limb High temperature or fever Getting around (walking) Tingling in hands/feet Pain Hot flushes/sweating Dry, itchy or sore skin Wound care after surgery Memory or concentration Taste/sight/hearing Speech problems My appearance Sexuality	Practical concerns Caring responsibilities Work and education Money or housing Insurance and travel Transport or parking Contact/communication with NHS staff Housework or shopping Washing and dressing Preparing meals/drinks Family/relationship concerns Children Other relatives/friends Emotional concerns Difficulty making plans Loss of interest/activities Unable to express feelings Anger or frustration Guilt Hopelessness Loneliness or isolation Sadness or depression Worry, fear or anxiety			Spiritual or religious concerns Loss of faith or other spiritual concern Loss of meaning or purpose of life Not being at peace with or feeling regret about the past Lifestyle or information needs Support groups Complementary therapies Diet and nutrition Exercise and activity Smoking Alcohol or drugs Sun protection Hobbies Other						
Please mark the scale to show the overall level of concern you've felt over the past week.		1	1	1	ı	1	1	ı	ı	1
You may also wish to score the concerns you have ticked from 1 to 10.	1	2	3	4	5	6	7	8	9	10



WE ARE MACMIL CANCER SUPPORT



ed charity in England and Wales (261017), Scotland (SC039907) and the Isle of Man (604). MAC13689 This document is copyright NCSI © 2012. Macmillan Cancer Support, regist

Figure 1 Holistic needs assessment: the concerns checklist.

to greater patient involvement in decision making and increased likelihood of positive outcomes.⁶

Despite its endorsement in clinical guidelines, outcomes from randomised controlled trials (RCTs) of HNA have been equivocal. A pilot trial of a bespoke HNA tool in a palliative service in the UK found it resulted in worse quality of life outcomes for patients than treatment as usual (TAU). The authors acknowledged that these findings could have been because of the lack of connected follow-up postassessment. Subsequent

researchers⁸ therefore integrated care plans into their RCT of HNA as delivered by allied health professionals. Despite the qualitative element of the study pointing to feelings of greater empowerment for those in the intervention group, this study also found no significant differences between groups (HNA and care as usual) in health-related quality of life measures in women with gynaecological cancer at 3 and 6 months from baseline. They concluded that the trend towards improvement seen in some of the quality-of-life subscales was a



function of trained health professionals using personcentred approaches.⁸

Despite these RCT results the consensus in 2020 supported the use of HNA as part of a connected, systematic multidisciplinary process of focused assessment followed by planned action and review. ^{9 10} It would be helpful to understand if and how HNA works at consultation level because operationalising person centred care is at the heart of current strategic direction in cancer policy in Scotland ^{11 12} and beyond. ¹⁰

This study was designed to test the impact of HNA on consultation dynamics and patient perceptions of shared decision making and self-efficacy. The aim of the trial was to investigate if and how HNA impacted on patient participation during outpatient oncology consultation and patient perceptions of shared decision-making and self-efficacy afterwards. Objectives were to examine:

- 1. The impact of HNA on consultation structure and content.
- 2. The impact of HNA on shared decision-making.
- 3. The impact of HNA on patient-reported self-efficacy. To meet these objectives, the study tested the following hypotheses:
- 1. Use of HNA within clinical consultation will facilitate increased levels of patient participation.
- 2. Use of HNA within clinical consultation will facilitate increased levels of shared decision making.
- 3. Use of HNA within clinical consultation will facilitate increased feelings of self-efficacy.

METHOD Study design

Multi-centre, analyst blinded, RCT conducted across four outpatient oncology clinics in Scotland, UK.¹³ A multidisciplinary steering group oversaw the trial.

Participants: clinicians

Nine clinicians (three consultant oncologists, three surgeons, three cancer nurse specialists) based across four outpatient oncology clinics in Glasgow (see table 1). Two clinics were situated in National Health Service

 Table 1
 Study participants by consultant and intervention

group		
Role	Intervention	Control
Oncologist 1	43	38
Surgeon 1	21	14
Surgeon 2	1	8
Oncologist 2	4	3
Surgeon 3	1	7
CNS 1	3	3
Oncologist 3	1	2
CNS 2		1
CNS 3		1

(NHS) general hospitals and two in an NHS specialist cancer centre. None of the oncologists or surgeons had used HNA previously. All attended a training session on HNA and the study protocol, delivered by a consultant psychologist (EM) and the research team. The aim of the training was to familiarise the clinicians with the study process and equip them with the skills and confidence to respond to the patient's needs as identified through the HNA.

Participants: patients

Individuals with head and neck, skin and colorectal cancer were eligible if over the age of 18, had undergone treatment for their diagnosis and were attending post-treatment outpatient clinic with one of the participating clinicians. All patients had previously met their respective clinician. Exclusion criteria included those deemed incapable of consent and any reason in the opinion of the clinician that may interfere with the patient's ability to take part in an audio-recorded consultation, for example, if the patient had received a laryngectomy.

Participants: sample size

Sample size was 156, calculated on G*Power3 based on the following assumptions¹¹: power=0.8, alpha=0.0125, d=0.5. Alpha was subjected to Bonferroni correction to account for the additional risk of type 1 error in testing four primary outcomes on the same dataset.

TRIAL PROCEDURE

Patients provided written informed consent to participate before they were randomised. Allocation concealment was maintained through sequentially numbered, opaque, sealed envelopes. Block randomisation (block size of 6 and 4) was used to ensure comparable number of patients within each group. The rationale for using different block sizes was so the sequence could not be predicted. As this was the first RCT to examine HNA on consultation dynamics the decision was made not to stratify by sex or age as we did not have sufficient evidence that these factors were related to the outcome measures. Participants attended their appointment 15 min early, at which point they were informed as to which study group they had been randomised to, so that they could then complete relevant study paperwork preconsultation.

Consultation: intervention arm

Patients completed a demographic questionnaire and the HNA (figure 1) prior to consultation. The patient was then asked to hand their completed HNA to their clinician when they entered the consultation room. The researcher accompanied the patient into the room and switched on the voice recorder.

During the consultation the clinician incorporated the HNA into their discussion. As this was usually the patient's first post-treatment appointment (mean 3 months post-treatment) the clinician had some

procedural issues to discuss with the patient first, for example, results from scans, or problems post-treatment. This was usually followed by an examination of the cancer site. The HNA was introduced and discussed after these routine procedures, and any subsequent actions taken by the patient or clinician were recorded in the care plan. The researcher made notes about pauses or nonverbal events throughout to help the team analysing the recordings. At the end of the consultation the recording was stopped. Immediately postconsultation, participants returned to the waiting room with the researcher where they completed two short outcome measures, Collabo-RATE¹⁴ and The Lorig Self-Efficacy scale. ¹⁵ 16

Control group: TAU

As with the intervention group, the researcher greeted the patient in the waiting room and re-confirmed consent. The patient completed the demographic questionnaire, and the researcher accompanied the patient into the consultation room, switched on the recorder at the beginning and switched it off at the end, making notes on pauses, details of participants and pertinent events as per intervention group. The control group also completed the postconsultation self-report measures on collaboration and self-efficacy.

OUTCOME MEASURES

Hypothesis 1 tests 'patient participation' within the consultation. Patient participation was obtained by calculating two different primary outcome measures of patient involvement during consultation:

- 1. *Patient initiative* (PI) represents the proportion of the consultation initiated by the patient as opposed to the clinician.
- 2. *Dialogue ratio* (DR) measures the degree of collaboration between the speakers during the conversation.

To obtain these aggregate measures consultation audiorecordings were coded by team members blinded to group allocation. Coding was based on the MEDICODE scheme, ¹⁷ a coding framework consisting of overarching categories and themes common to medical consultations. The analyst coded sections of the consultation under relevant categories and noted (a) whether the patient or clinician initiated the theme (PI) and (b) whether the conversation around that theme was monologue, dyad or dialogue (DR).

Patient initiative

PI was calculated as the proportion of patient-initiated themes within the consultation. A patient was coded as having initiated conversation when a new theme was introduced by them. The aggregate PI value falls between 0, meaning the patient had no initiative at all, and 1, indicating the patient initiated all themes discussed within the consultation. Any other score represents the balance of initiative between patient and clinician.

Dialogue ratio

The DR is also presented as a value between 0 and 1. ¹⁸ A theme coded as monologue was assigned a value of 0, a dyad 0.5 and a dialogue 1. An average score was computed for the same aggregate of themes used for the PI score. An average score of 0 would mean that all the themes were covered in monologue, while a score of 1 would mean that all the themes were discussed in dialogue. As with PI, average DR scores were then compared between groups.

Shared decision-making

The primary outcome for hypothesis 2 was score on CollaboRATE, a validated brief measure of shared decision making. ¹⁴ It measures patient perception of how much effort clinicians make to: explain their patients' health issues, listen to the issues that matter most to their patients, and integrate the patients' views and health beliefs.

Self-efficacy

The primary outcome for hypothesis 3 was self-efficacy, as measured by The Lorig Self-Efficacy for Managing Chronic Disease 6-Item Scale. The scale includes items relevant to chronic disease measurement such as symptom control and communicating with physicians. The scale has good internal consistency and construct validity, and it has been extensively used at both clinical and research levels within the cancer patient population.¹⁹

Time taken in consultation

'Time taken per consultation' had not been part of the original protocol, and previous attempts to time consultations had been quite complex.²⁰ The focus of this study was on consultation dynamics that required audio recording, and the research assistant also had to ensure consent and preclinic paperwork had been completed as well as postconsultation metrics too. Because we had hoped other teams would participate in the study we wanted to keep the protocol as simple as possible to minimise dropout due to complexity²¹ it was decided that timing of the consultations might be a measure too far, and so it was excluded from the original protocol. However, because all the consultations were digitally recorded it was possible to retrospectively record the exact length of time taken in each consultation in a consistent way. This had not been anticipated, hence its absence from the planned hypotheses. It was nevertheless available for exploratory analysis.

ANALYTIC PLAN

All data were checked for input errors, missing data, and means and SD were calculated. Data were then tested for assumptions of normality and homogeneity of variance associated with independent groups analysis. If the assumptions were met for a primary outcome, then independent t-tests were run to test for significant differences between the group means. If the assumptions were not met for a particular outcome, then the optimal non-parametric test



would be selected based on the outcomes of assumption testing.²² Exploratory analyses were also conducted iteratively. For full plan, refer protocol. 13

Patient and public involvement

The original idea for this study was conceived in collaboration with patients following a series of presentations of findings from a pilot RCT of the distress thermometer and concerns checklist. 20 Patients from this study had fed back that their consultations had qualitatively improved when clinicians used the concerns checklist. When asked to explain this in more detail they described feeling better listened to and more involved in the consultation. They went on to describe feeling more confident to carry out whatever plan had been discussed in the consultation.

The study protocol focused on exploring these dynamics. DR and PI represented proxy measures of involvement during consultation, CollaboRATE is a valid self-report measure of the degree to which patients felt involved, and self-efficacy was a key element of the improved postconsultation control that patients were describing as a product of this improved involvement. This study was created to replicate and articulate the hypothetical process underpinning the positive experiences reported by patients at feedback events.

RESULTS Participants

From November 2015 to February 2020, 275 patients appointed to outpatient follow-up were approached by

clinicians for participation (see figure 2). Eleven declined and 264 were enrolled. There was an average of 3 months between enrolment and follow-up, and 113 patients were lost to the study in this time. By March 2020, 151 patients had participated when the study was suspended due to COVID-19 restrictions.

All 151 participants were white, Scottish, with mean age of 64.5 (11.5) years. There were 101 men and 50 women. Most were married and the whole sample had a mean Scottish Indicator of Multiple Deprivation quintile category of 4.7 (3.1), five being most deprived. Of those declaring a highest qualification 15 had a degree, 15 A levels/highers, two masters degrees, 25 standard grades and 16 vocational qualifications. Apart from sex, demographics were balanced between the two groups (table 2). The majority were treated for head and neck cancers (n=121), with 23 treated for skin cancers and 7 colorectal. Treatment was chemorad (n=31), radiotherapy (n=37) and surgery (n=43). Patients were predominantly treated by two clinicians, oncologist one (n=86) and surgeon one (n=35), with the other seven clinicians contributing the remaining 35 consultations. Nurses contributed eight consultations, close to 1 in every 20 (table 1).

Use of HNA within clinical consultation will facilitate increased levels of patient participation

Mean scores for PI and DR were computed for each group (table 3). There were no outliers in the data, as assessed by inspection of boxplots. Scores for PI in both groups were normally distributed, as assessed by Shapiro-Wilk's

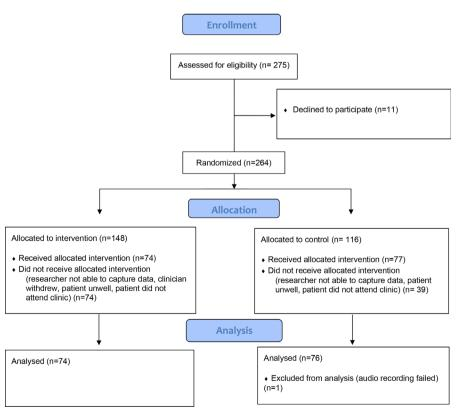


Figure 2 Flow of participants through the trial.

Participant	Intervention (n=74)	Control (n=77)	Descriptive	Intervention (n=74)	Control (n=77)
Age and sex			Cancer		
Male	52	49	Head and neck	60	61
Mean (SD) age	64.9 (10.2) years	60.3 (9.8) years	Colorectal	3	4
Female	22	28	Skin	11	12
Mean (SD) age	66.9 (12.0) years	70 (10.2) years	Treatment		
			ChemoRad	14	17
Status			Radiotherapy	21	16
Single	8	11	Surgery	21	22
Married	55	50	Missing	18	22
Divorced	4	5			
Widow	7	8	Clinician seen		
Missing	0	3	Oncologist	48	43
			Surgeon	23	29
Mean SIMD (SD)	5.21 (3.0)	4.35 (3.1)	Nurse specialist	3	5

test (p>0.05), and there was homogeneity of variances, as assessed by Levene's test (p=0.055). PI scores were lower for the intervention group (0.25 ± 0.10) than control group (0.26 ± 0.13) , a non-significant difference of -0.012 (95% CI -0.06 to 0.04), t(145)=-0.439, p=0.661.

Scores for DR in both groups were normally distributed, as assessed by Shapiro-Wilk's test (p>0.05), and there was homogeneity of variances, as assessed by Levene's test (p=0.051). DR scores were lower for the intervention group (0.38 \pm 0.15) than control group (0.40 \pm 0.19), a nonsignificant difference of -0.013 (95% CI -0.05 to 0.02), t(145)=-0.691, p=0.49.

These results did not support hypothesis 1. Use of HNA within clinical consultation did not facilitate increased levels of patient participation.

Use of HNA within clinical consultation will facilitate increased levels of shared decision making

Table 3 shows the mean scores for CollaboRATE were very similar in both groups. There were no outliers in the data, as assessed by inspection of a boxplot. Scores for both groups were normally distributed, as assessed by Shapiro-Wilk's test (p>0.05), and there was homogeneity of variances, as assessed by Levene's test (p=0.649). CollaboRATE scores were higher for the intervention

Table 3 Primary outcome measures Intervention Control **Outcome measure** (n=74)(n=77)Mean (SD) dialogue ratio (DR) 0.384 (0.100) 0.398 (0.129) Mean (SD) patient initiative (PI) 0.253 (0.146) 0.265 (0.185) Mean (SD) CollaboRATE 25.43 (4.1) 25.03 (4.4) Mean (SD) Lorig Self-Efficacy 8.1 (1.7) 7.5 (1.7)

group (25.43 ± 4.1) than control group (25.03 ± 4.4), a non-significant difference of 0.4 (95% CI –1.77 to 0.97), t(149)=–0.58, p=0.562. Hypothesis 2 was not supported: use of HNA did not lead to greater feelings of shared decision making and collaboration.

Use of HNA within clinical consultation will facilitate increased feelings of self-efficacy

The difference in means for the Lorig Self-Efficacy measure were tested using independent samples t-test. There were no outliers in the data, as assessed by inspection of a boxplot. Lorig scores for both groups were normally distributed, as assessed by Shapiro-Wilk's test (p>0.05), and there was homogeneity of variances, as assessed by Levene's test for equality of variances (p=0.809). Lorig scores were higher for the intervention group (8.07±1.7) than control group (7.5±1.7), a non-significant difference of 0.57 (95% CI 0.02 to 1.11),

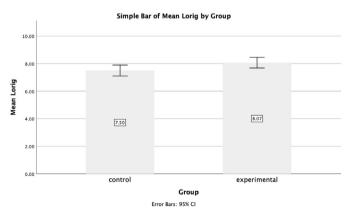


Figure 3 Barchart: Mean scores for Lorig Self-Efficacy scale by group, with 95% Cls.



 Table 4
 Breakdown of consultations according to

 problems and concerns discussed

problems and concerns discussed					
Complexity of the discussions	Intervention	Control			
Total number of concerns discussed	609	487			
Average number of concerns discussed per consultation	8.3	6.6			
Proportions of different concerns raised per category					
Cancer (HNA=73; TAU=74)	12.00%	15.20%			
Other health problems (HNA=59; TAU=26)	9.70%	5.30%			
Physical concerns (HNA=382; TAU=362)	62.70%	74.30%			
Emotional concerns (HNA=28; TAU=12)	4.60%	2.50%			
Practical concerns (HNA=18; TAU=2)	3.00%	0.40%			
Relationship concerns (HNA=5; TAU=2)	0.80%	0.40%			
Support needs (HNA=8; TAU=8)	1.30%	1.60%			
Spiritual concerns (HNA=1; TAU=0)	0.20%				
HNA level of concerns (HNA=35; TAU=1)	5.70%	0.20%			
HNA, holistic needs assessment; TAU, treatment as usual.					

t(146)=2.04, p=0.043 (figure 3). Use of HNA within clinical consultation did not facilitate increased levels of self-efficacy postconsultation.

Exploratory analyses

You will recall that 'time in consultation' was not a primary outcome, but the digital audio-recordings provided accurate timings of consultation, nonetheless. These times were on average nearly 2min longer for the intervention group (17min 25 s) than control group (15min 39 s). Using HNA within these clinical consultations took longer than not using HNA. The content of the consultations also differed (table 4), with more concerns discussed overall in the intervention group, and a shift away from discussing physical concerns towards emotional, practical and other health problems.

DISCUSSION

Use of HNA within post-treatment, outpatient consultation did not facilitate increased levels of PI, did not change the consultations in terms of overall monologue-dialogue, did not facilitate any greater sense of collaboration and did not increase feelings of self-efficacy immediately post-consultation. HNA took up more consultation time than TAU. This lack of support for HNA is consistent with other RCTs designed to establish its impact. ^{7 23} It is inconsistent with the wider literature showing that undertaken as part of a proactive and well connected multidisciplinary

process, HNA has improved outcomes from both patients and clinicians. ¹⁰ ²⁴ It may be that the outcome measures used were not sensitive enough, or that the impact of HNA may have been more nuanced, given there were observable differences between the groups.

For example, a higher number of concerns were discussed in the intervention group (8.3vs 6.6) (table 4). It is possible this increase could be a function of the extra time taken in the intervention groups, but this would not explain the changes seen in the content of these consultations. Focus tended to remain on cancer and physical health in TAU group whereas 'other health problems', 'practical' and 'emotional concerns' were more prevalent in the intervention group (table 4). HNA apparently facilitated a more complex consultation, giving patients 'permission' to discuss difficult problems they may otherwise not have raised. If HNA could become integral rather than additional, then it seems HNA could facilitate a more holistic, patient targeted consultation. However, the study did not show that this would be the best use of consultation time.

Since this trial started, research into HNA has grown considerably. A systematic review in 2019 found mixed outcomes from the included trials, with some finding improvement in quality of life but most not. A similar picture emerged from a 2022 scoping review of 'Cancer Care Reviews' that included HNAs. These reviews concluded, like Ahmed *et al* that it is the way in which these discussions are integrated that is key. If they are disconnected from other services they are seen as a tick box exercise or not remembered at all. The setting needs to be conducive to confidential discussions, personnel need to be trained, confident and skilled in delivering HNA as part of a connected multidisciplinary process. 10 24

Conditions in this study broadly met those facilitative criteria, so it may be that oncologists and surgeons are not the best members of the multidisciplinary team to be facilitating HNA. This study showed oncologists generated mainly physical needs (table 4). This is consistent with their specialism. When psychologists conduct HNA, patients tend to prioritise mainly emotional concerns, non-clinical social colleagues facilitate mainly money and housing needs. 28 29 Allied health professionals and nurses generate the broadest range of needs. 23 30 In other words, patient expectations of the consultation, including the role of any assessment in it, are largely consistent with their interpretations of what the consultation is for.²⁷ If generalisable, then the best way to articulate the widest range of holistic needs is to have the assessment facilitated by non-specialists.

The Western policy push for care to be personalised and holistic has been widely accepted in principle but remains difficult to operationalise, which is why studies like this are useful. HNA makes sense to patients when they know what it is for, it appears at optimal times as part of an ongoing process, making the best use of multidisciplinary specialists to support them with their evolving



concerns.²⁷ This study has shown that these optimal times and places should not include outpatient follow-up care conducted by oncologists and surgeons.

Limitations

The main weakness of the study was that it only examined a snapshot in time. Given HNA is ideally used at various points on the patient journey this was problematic. The focus of the study was on the mechanism of action during consultation, and no study had previously examined the HNA consultation in this depth. Nevertheless, some follow-up would have helped further contextualise the results. Another weakness was the study sample. It was all white, which was unexpected as 17.3% of the local population identified as an ethnic minority in the 2011 census, and this is known to have subsequently increased.

An anticipated weakness was the potential for crossover learning, given the same clinicians delivered both intervention and TAU (table 2). As stated in the protocol, crossover learning would not improve the likelihood of clinicians establishing patient's specific holistic needs, 13 but it is feasible that a consistently person-centred approach could account for the equivalent scoring in consultation participation. The levels of PI and DR seen in both groups implied inclusive levels of patient centredness, and this is likely to have been the case before the study. The original plan had been to conduct some prestudy interviews to benchmark the baseline 'treatment as usual' levels of all study metrics, 13 but this proved impractical when it became clear we were going to struggle to recruit to power. We therefore had to use all data for the study. and while this is a weakness of the study, it is evidence of good practice from all the clinicians.

Patient participation within the consultation was quantified using MEDICODE, a method of parsing conversations according to two simple metrics. However, aggregating values of DR and PI to account for the whole consultation had not been done previously. Studies using MEDICODE that have showed variations between consultations have shown variation in specific themes as opposed to the whole consultation. This appeared to be the case again here. The intervention group discussed emotional issues 28 times as opposed to the TAU group's 12. This suggests that HNA did change consultation content, and that MEDICODE is of more use at this granular level. There may be better metrics to summarise participation in consultations at a more general level.

It would have been interesting to see if a change in dynamics would have been seen had HNA been introduced at the beginning of the consultation in the intervention group. While developing the protocol, participating clinicians were keen to maintain focus on the primary purpose of their consultations, namely: disseminating test results, organising further tests and examinations, discussing prognosis and treatment. The research team agreed that the study should not disturb these discussions but rather follow them. It is therefore unsurprising that HNA took longer, because it was conducted in addition

to TAU. Further, the only opportunity for HNA facilitated variation in consultation style happened at the end of the traditional consultation. These extra 1 min and 46 s would likely have had to be completely patient led to impact on the overall consultation metrics. It is much more likely that the balance of the consultation continued as before the introduction of the HNA, and this is born out in the results for DR and PI.

CONCLUSION

The importance of being able to talk about holistic concerns in cancer care is well understood, as is the importance of clinicians systematically supporting people to meet their individual health and social care needs. HNA is known to facilitate this process, so this RCT aimed to understand the mechanism of action of HNA by finding out whether and how it changed consultation dynamics in outpatient follow-up consultation. Results showed there was no change. Both groups were equivalently person-centred. There was no impact on patient involvement during the consultation, or sense of collaboration or self-efficacy just after. While there was evidence of more emotional concerns being discussed in the intervention group, these consultations were also nearly 2 min longer.

The wider evidence supports the integration of HNA into a multidisciplinary process of proactive, patient-led health and social cancer care, and the results of this study are best interpreted from that perspective. Oncologists and surgeons are expensive, highly specialist members of the multidisciplinary team. Results of this study suggest that health and social care colleagues other than they are best placed to facilitate HNA.

Author affiliations

¹Edinburgh Napier University, School of Nursing Midwifery and Social Care, Edinburgh, UK

²Département de médecine de famille et de médecine d'urgence, University of Quebec in Montreal. Montreal. Quebec. Canada

³Clinical Oncology, Beatson West of Scotland Cancer Centre, Glasgow, UK

⁴School of Cancer Sciences, University of Glasgow, Glasgow, UK

⁵Psychology, Beatson West of Scotland Cancer Centre, Glasgow, UK

⁶MEDICODE, University of Quebec in Montreal, Montreal, Quebec, Canada

⁷Faculté de médecine - Département de médecine de famille et de médecine d'urgence, University of Montreal, Montreal, Quebec, Canada

Twitter Austyn Snowden @austynsnowden

Acknowledgements We would like to thank all patients and clinicians involved in this study, in particular Jeremy McMahon, Dawn Storey and Elaine Ross at The Beatson West of Scotland Cancer Centre, Glasgow, Scotland.

Contributors AS contributed to the study design, data analysis and manuscript writing. JY contributed to data collection, preparation of materials, data analysis and manuscript writing. CR, DR, EM, M-TL and CW contributed to data analysis and made comments on the paper. SS contributed to preparation of materials, data collection and comments on manuscript. AS accepts full responsibility for the work and the conduct of the study, had access to the data, and controlled the decision to publish.

Funding The study was funded by Macmillan Cancer Support (grant EA/3937229).

Competing interests M-TL, CR and DR received funding to analyse the consultation data using MEDICODE.



Patient and public involvement Patients and/or the public were involved in the design, or conduct, or reporting, or dissemination plans of this research. Refer to the Methods section for further details.

Patient consent for publication Not applicable.

Ethics approval This study involves human participants and was approved by West of Scotland Research Ethics Committee (14/WS/0126) and also approved by the Clinical Trials Executive Committee within the Beatson West of Scotland Cancer Centre on 13 June 2014. NHS Research & Development approval followed on 26 August 2014. Participants gave informed consent to participate in the study before taking part.

Provenance and peer review Not commissioned; externally peer reviewed.

Data availability statement Data are available upon reasonable request. Anonymised summary data are available on reasonable request. No audio recordings are available.

Open access This is an open access article distributed in accordance with the Creative Commons Attribution Non Commercial (CC BY-NC 4.0) license, which permits others to distribute, remix, adapt, build upon this work non-commercially, and license their derivative works on different terms, provided the original work is properly cited, appropriate credit is given, any changes made indicated, and the use is non-commercial. See: http://creativecommons.org/licenses/by-nc/4.0/.

ORCID iDs

Austyn Snowden http://orcid.org/0000-0001-9321-622X Craig White http://orcid.org/0000-0001-8695-8014

REFERENCES

- 1 Berglund G, Bolund C, Gustafsson UL, et al. One-Year follow-up of the "starting again" group rehabilitation programme for cancer patients. Eur J Cancer 1994;30A:1744–51.
- 2 Young J, Cund A, Renshaw M, et al. Improving the care of cancer patients: holistic needs assessment. Br J Nurs 2015;24:S17–20.
- 3 Goni-Fuste B, Crespo I, Monforte-Royo C, et al. What defines the comprehensive assessment of needs in palliative care? An integrative systematic review. Palliat Med 2021;35:651–69.
- 4 Nielsen BK, Mehlsen M, Jensen AB, et al. Cancer-Related selfefficacy following a consultation with an oncologist. Psychooncology 2013;22:2095–101.
- 5 Mystakidou K, Tsilika E, Parpa E, et al. Relationship of general selfefficacy with anxiety, symptom severity and quality of life in cancer patients before and after radiotherapy treatment. Psychooncology 2013;22:1089–95.
- 6 Elwyn G, Laitner S, Coulter A, et al. Implementing shared decision making in the NHS. BMJ 2010;341:c5146.
- 7 Ahmed N, Hughes P, Winslow M, et al. A pilot randomized controlled trial of a holistic needs assessment questionnaire in a supportive and palliative care service. J Pain Symptom Manage 2015;50:587–98.
- 8 Sandsund C, Towers R, Thomas K, et al. Holistic needs assessment and care plans for women with gynaecological cancer: do they improve cancer-specific health-related quality of life? A randomised controlled trial using mixed methods. BMJ Support Palliat Care 2020:10:e16.
- 9 Clarke AL, Roscoe J, Appleton R, et al. Promoting integrated care in prostate cancer through online prostate cancer-specific holistic needs assessment: a feasibility study in primary care. Support Care Cancer 2020;28:1817–27.
- Williamson S, Hack TF, Bangee M, et al. The patient needs assessment in cancer care: identifying barriers and facilitators to implementation in the UK and Canada. Support Care Cancer 2021:29:805–12.
- 11 The Scottish Government. Consultation analysis: new cancer strategy consultation analysis. Edinburgh, 2022.

- 12 Rimmer B, Crowe L, Todd A, et al. Assessing unmet needs in advanced cancer patients: a systematic review of the development, content, and quality of available instruments. J Cancer Surviv 2022:16:960–75.
- 13 Snowden A, Young J, White C, et al. Evaluating holistic needs assessment in outpatient cancer care -- a randomised controlled trial: the study protocol. BMJ Open 2015;5:e006840.
- 14 Elwyn G, Barr PJ, Grande SW, et al. Developing collaborate: a fast and frugal patient-reported measure of shared decision making in clinical encounters. Patient Educ Couns 2013;93:102–7.
- 15 Lorig K, Stewart A, Ritter P, et al. Outcome measures for health education and other health care interventions. 2455 Teller Road, Thousand Oaks California 91320 United States: Sage Publications, 1996
- 16 Holman H, Lorig K. Patient self-management: a key to effectiveness and efficiency in care of chronic disease. *Public Health Rep* 2004:119:239–43.
- 17 Richard C, Lussier M-T. Measuring patient and physician participation in exchanges on medications: dialogue ratio, preponderance of initiative, and dialogical roles. *Patient Educ Couns* 2007:65:329–41
- 18 Sibley A, Latter S, Richard C, et al. Medication discussion between nurse prescribers and people with diabetes: an analysis of content and participation using MEDICODE. J Adv Nurs 2011;67:2323–36.
- 19 Lorig KR, Sobel DS, Ritter PL, et al. Effect of a self-management program on patients with chronic disease. Eff Clin Pract 2001;4:256–62.
- 20 Snowden A, White CA, Christie Z, et al. Helping the clinician help me: towards listening in cancer care. *Br J Nurs* 2012;21:S18.
- 21 Snowden A, Young J. A screening tool for predicting gatekeeping behaviour. *Nurs Open* 2017;4:187–99.
- 22 Lund M, Lund A. Dealing with violations of normality [Internet]. Laerd Statistics 2017. Available: https://statistics.laerd.com/premium/spss/ istt/independent-t-test-in-spss-12.php
- 23 Sandsund C, Towers R, Thomas K, et al. Holistic needs assessment and care plans for women with gynaecological cancer – do they improve cancer specific health related quality of life? A mixedmethods study. European Journal of Cancer 2017;72:S175.
- 24 Young J, Snowden A. A J curve of interprofessional change: co-locating non-health partners in an oncology unit. *Br J Nurs* 2020;29:S10–6.
- 25 Gopal DP, Ahmad T, Efstathiou N, et al. What is the evidence behind cancer care reviews, a primary care cancer support tool? A scoping review. J Cancer Surviv 2022:1–19.
- 26 Johnston L, Young J, Campbell K. The implementation and impact of holistic needs assessments for people affected by cancer: a systematic review and thematic synthesis of the literature. Eur J Cancer Care (Engl) 2019;28:e13087.
- 27 Briggs L, Cooper J, Cox K, et al. Concerns, coping and the electronic holistic needs assessment: experiences of UK breast cancer survivors. J Res Nurs 2020;25:97–110.
- 28 Snowden A, Young J, Savinc J. Evaluation of improving the cancer journey. Final report [Internet]. Edinburgh, 2020. Available: https://www.napier.ac.uk/research-and-innovation/research-search/outputs/evaluation-of-improving-the-cancer-journey-final-report
- 29 Freilich J, Wiking E, Nilsson GH, et al. Patients' ideas, concerns, expectations and satisfaction in primary health care-a questionnaire study of patients and health care professionals' 'erspectives. Scand J Prim Health Care 2019;37:468–75.
- 30 Snowden A, Fleming MP. Validation of the electronic holistic needs assessment. *Springerplus* 2015;4:623.
- 31 Johnson Girard V, Hill A, Glaser E, et al. Optimizing communication about topical corticosteroids: a quality improvement study [formula: see text]. J Cutan Med Surg 2020;24:240–8.
- 32 Turner JP, Richard C, Lussier M-T, et al. Deprescribing conversations: a closer look at prescriber-patient communication. Ther Adv Drug Saf 2018;9:687–98.