

eCommons@AKU

Libraries

1-2023

A bibliometric analysis of biomedical research productivity in Africa South of Sahara 2010-2022

Jackline Kiwelu

Peter Gatiti

Alice Akiteng Okure

Follow this and additional works at: https://ecommons.aku.edu/libraries



Part of the Library and Information Science Commons



A Bibliometric Analysis of Biomedical Research Productivity in Africa South of Sahara 2010-2022

CJSSM

ISSN 2518-8623

Volume 1. Issue 2 pp. 1-20, January 2023 www.cavendish.ac.ug

email: secretarycjssm@cavendish.ac.ug

Jackline Kiwelu

Kampala International University **Email**: jackline.mayende@kiu.ac.ug

How to cite this article:

Kiwelu, J; Gatiti, P & Okure, A. (2023). A bibliometric analysis of biomedical research productivity in Africa, South of Sahara 2010-2022. Cavendish Journal of Social Science and Management, 1(2).

Peter Gatiti

Aga Khan University Nairobi **Email**: peter.gatiti@aku.edu

Alice Akiteng Okure

Cavendish University Uganda **Email**: aakiteng@cavendish.ac.ug

Abstract

The purpose of this study was to analyze biomedical research productivity in Africa South of Sahara indexed in Scopus. Using a retrospective bibliometric analysis with Scopus databases, data covering 2010-2022 from 41 South of Sahara countries was retrieved and analysed using H-Index, webometrics and impact factor. The results show that the biomedical research output by Africa South of Sahara was 2,207 documents, almost half (1,087) from South Africa alone followed by Nigeria (282), Kenya (236) and Uganda (193). The least was Somalia, one (01) document. Overall, the University of Cape Town in South Africa had the highest publications (269) as compared to other researchers. Out of the 193 documents published in Uganda, Makerere University had the highest (93). Bekker, Linda-Gail from the University of Cape Town registered the highest H-index of 82. COVID 19 pandemic as topic, attracted publishing of 1,666 documents. The overall analysis reveals that research productivity was more on cure, treatment and less on prevention measures, diagnosis and drug safety. The practical implications highlight that the study provide valid method of measuring the research productivity trends, gaps for aiding research direction, policy, decision, funds allocation and evaluation. The study identified the biomedical research patterns and brings out the gaps in the discipline for further research.

Keywords: Biomedical Research Productivity, Africa South of Sahara, Citation, Bibliometrics Analysis Impact Factor, Webometrics,



Introduction

Biomedical research productivity varies according to countries, regions and economic capabilities. For instance, in developed countries which have strong financial capabilities, research productivity is high compared to developing countries especially Africa, South of Sahara (Rahman, 2003). Research productivity is synonymous to innovation for community development (Owen, Macnaghten & Stilgoe, 2012). Governments, non-governmental organizations and development partners dedicate a lot of funds in research aiming at discovering new ideas for solving human problems, advance knowledge and spur development (Thelwall, Kousha, Dinsmore & Dolby, 2016). The main output of biomedical research is always to bring out evidence based cure, avoidance, investigation of illnesses and death. "It also includes broad investigation of the underlying processes in living organisms; and determination of the effectiveness and safety of drugs, methods and devices used to diagnose, support and maintain individuals during and after treatment of diseases" (European Medical Research Councils 2011) as cited by Nwagwu (2016).

Measuring the research output in terms of a country, institutions and organization is crucial. Publication counts and citation analysis through various metrics are used to measure research productivity for decision and policy making (Rowlands, 2003). Shari, Haddow, Genoni (2012); Karanatsiou, Misirlis &Vlachopoulou (2017); Aliguliyev and Adigozalova (2018) agree that measuring of research productivity is done using tools such as bibliometrics, scientometrics, informetrics, webometrics and altmetrics. These tools evaluate the research output for quality and impact (Thelwall, Kousha, Dinsmore & Dolby, 2016). More so bibliometric are useful indicators for scientific productivity, trends and researchers' contributions (Androl, 2016).

Bibliometrics studies are useful in determining the quality of research and providing direct and indirect types of evidence. The indirect metrics that denote research quality include "number of publications in high-impact journals," h-index and citation frequency (Nazmus Saquib, 2018).

The term 'bibliometrics' emerged in 1960s and was introduced by Pritchard in 1969 (Yand & Yuan, 2017). According to the Institute for Scientific Information (ISI) and Science Citation Index (SCI), bibliometrics is a special field of study in library science and can be used to evaluate research output in many disciplines (Karanatsiou, Misirlis & Vlachopoulou, 2017). Although bibliometric studies flourished in the twenty first century, this technique has not been embraced in a majority of countries in Africa. Therefore, this study makes a contribution to the academic community as it investigates patterns of authorship in biomedical research in Africa.

Governments and development partners are engaging funds in biomedical research aiming at discovering new ideas for solving human health related problems, advance the medical field and generate more innovations (International Development Research Centre, 2022 & WHO 2022). The main output of biomedical research is always to bring out evidence based cure, avoidance, investigation of illnesses and death. "It also includes broad investigation of the underlying processes in living organisms; and determination of the effectiveness and safety of drugs, methods and devices used to diagnose, support and maintain individuals during and after treatment of diseases" (European Medical Research Councils, 2011) as cited by Nwagwu



(2016). However, to evaluate the extent of the research productivity in this field, to establish the gaps and the research impact is important to foster direction of research and aid policy making.

General Objective: To analyze biomedical research productivity including authors impact in Africa South of Sahara that is indexed in Scopus.

Specific Objectives

- To quantify biomedical research worldwide in relation to Africa South of Sahara
- To analyze biomedical research production in Africa South of Sahara according to various bibliographic patterns.
- To compare biomedical research productivity within countries and institutions of affiliation
- To carry out citation analysis of biomedical research and the impact of scholars from Africa
- To recommend areas of further research in biomedical studies

Review of related literature

The main output of biomedical research is always to bring out evidence based cure, avoidance, investigation of illnesses and death. This area of study also includes broad investigation of the underlying processes in living organisms; and determination of the effectiveness and safety of drugs, methods and devices used to diagnose, support and maintain individuals during and after treatment of diseases (European Medical Research Councils 2011) as cited by Nwagwu (2016 p 44). Additionally biomedical research examines the prevention and cure of diseases in human and animals involving variety of scientists such as biologists and chemists where their experiments go through sufficient evaluation before approval (California Biomedical Research Association, 2018).

Kokwaro & Kariuki (2001) and Zofou [et al] (2011) agree that biomedical research in Africa South of Saharah lack sufficient support though it is a solution to human health. Lack of research facilities, funds and government support has been highlighted as some of the major hindrances. However the international collaborations and public-private partnerships have made attempts in addressing the identified challenges (Agnandji.[et al], 2012).

Bibliometrics Studies

The growth of science and technology has made it easy the production of articles, books and other information materials. This has thus brought the need to evaluate the information materials for quality assurance and impact (Karanatsiou, Misirlis & Vlachopoulou, 2017). The justification for research funds and the societal impact has also contributed to the use of metrics (Reed, Ferré, Martin-Ortega, Blanche, Lawford-Rolfe, Dallimer & Holden 2021). Libraries and research institutions use bibliometrics for aiding decision making and service quality in various ways such as evaluating journal articles for relevancy in research and identification of high impact journals (Ashiq, Ur Rehman, Muneeb, & Ahmad 2022). Thomson Reuters (2008);



Diem and Wolter (2013) agree that bibliometrics evaluate research performance in any discipline for the benefit of libraries and research bodies. Researchers also get to know the areas of research in a specific discipline which has not been well researched and would hence be in need of more research.

There are a number of techniques for measuring metrics. These are such as bibliometrics, scientometrics, informetrics, webometrics and altmetrics (Shari, Haddow, Genoni 2012; Siluo & Qingli, 2017).

According to Jacobs (2010), there are three types of bibliometrics analysis:

- (i) Descriptive bibliometrics analyzing documents using simple indicators such as counting the documents according to authors.
- (ii) Evaluative bibliometrics Using citation techniques to assess the impact of scholarly works such as h-index and journal index.
- (iii) Relational bibliometrics using co-authorship and co-citation to measure similarity and patterns.

Bibliometrics Laws

Various authors (Hood and Wilson, 2001; Ingwersen, 2011; Qiu et al, 2017) ascertain that bibliometrics has theoretical background in three laws as proposed by Bradford in 1934, Latka in 1929 and Zipf in 1949.

Bradford's law

The Bradford's law proposed by Bradford in 1934 provide guidelines to librarians to determine core journals that are most useful in a certain discipline (IFLA, 2010). The law says that scatter articles in a given subject over journals in a nuclear way in form of 1: b: b2 which can be interpreted as 1= database, b= Journals devoted to a specific discipline and b2 number of articles in those specific journals that are useful.

Lotka's law

The Lotka's law proposed by Lotka In 1926 is useful in measuring scientific productivity (IFLA, 2010). Further, it provide a theory of authorship characteristics in research. Librarians and institutions should be aware of a given discipline and the areas that have been frequently researched. An institution or a country research productivity can as well be established through frequency measurements. Lotka's law concentrates on inverse squire law. The relationship between the number of publications(X) and the number of authors(Y).

Zipf's law

Zipf's law proposed by Zipf in 1949 looks at the frequency of words used within a text, in a language and in a collection of words. In order to calculate the frequency, words are ranked in a descending order to get the frequency (Sorell, nd).



Journal ranking studies

Journals are ranked using the number of citations received after a certain period of time, the Impact Factor (IF) and immediacy index. A highly cited journal would be highly ranked which means that there would be a possibility of many authors wishing to publish is such a journal.

Impact factor was introduced by the founder of the Institute for Scientific Information, Eugene Garfield in 1955 (Karanatsiou, Misirlis & Vlachopoulou, 2017). Journal Impact Factor (JIF) is calculated as follows:

Number of citations of the journal in the last two years Number of citable articles

Publication or article usage is measured using SCImago Journal Rank, Eigen factor and Citation analysis. SCImago Journal Rank measures scientific influence of scholarly journals in relation to the citations and its importance. Eigenfactor measures citation impact from one journal to another.

Another metric is H-index which was proposed by Hirsch in 2005. It is used to statistically measure researcher's productivity and the finding can be used to advice career development for researchers, access to research funding and make promotion decisions (Karanatsiou, Misirlis & Vlachopoulou, 2017).

Methodology

A retrospective bibliometric analysis with Scopus database was used to identify all publications in 41 countries of Africa South of Sahara from 2010 to 2022. Documents by authors were captured. Scopus databases were found suitable for this study because they capture the widely published research and high impact. Therefore it provides the necessary data for the bibliometric study.

Limitations

 The following countries were not included in the study: - Seychelles, South Sudan, Togo, Comoros, Mayotte, Central Africa Republic, Sao Tome and Principe, Congo Brazzavile, Djibouti, Eritrea, Guinea-Bissau, South Sudan, Western Sahara, and Reunion.

Sources of data

BMC medical ethics, health research policy and system, Plos one, BMJ Open and South African medical Journal. The bibliometric techniques used in the study were: - H-Index, webometrics, impact factor.

Search strategy

Biomedical Research Worldwide:



Biomedical Research Africa South of Saharah:

TITLE-ABS-KEY (biomedical AND research) AND PUBYEAR > 2009 AND PUBYEAR < 2023 AND (LIMIT-TO (AFFILCOUNTRY, "Angola") OR LIMIT-TO (AFFILCOUNTRY, "Benin") OR LIMIT-TO (AFFILCOUNTRY, "Botswana") OR LIMIT-TO (AFFILCOUNTRY, "Burkina Faso") OR LIMIT-TO (AFFILCOUNTRY, "Burundi") OR LIMIT-TO (AFFILCOUNTRY, "Cameroon") OR LIMIT-TO (AFFILCOUNTRY , "Chad") OR LIMIT-TO (AFFILCOUNTRY , "Congo") OR LIMIT-TO (AFFILCOUNTRY , "Cote d'Ivoire") OR LIMIT-TO (AFFILCOUNTRY , "Democratic Republic Congo") OR LIMIT-TO (AFFILCOUNTRY, "Ethiopia") OR LIMIT-TO (AFFILCOUNTRY, "Gabon") OR LIMIT-TO (AFFILCOUNTRY, "Gambia") OR LIMIT-TO (AFFILCOUNTRY, "Ghana") OR LIMIT-TO (AFFILCOUNTRY, "Guinea") OR LIMIT-TO (AFFILCOUNTRY, "Guinea-Bissau") OR LIMIT-TO (AFFILCOUNTRY , "Kenya") OR LIMIT-TO (AFFILCOUNTRY , "Liberia") OR LIMIT-TO (AFFILCOUNTRY , "Madagascar") OR LIMIT-TO (AFFILCOUNTRY , "Malawi") OR LIMIT-TO (AFFILCOUNTRY , "Mali") OR LIMIT-TO (AFFILCOUNTRY , "Mauritania") OR LIMIT-TO (AFFILCOUNTRY, "Mauritius") OR LIMIT-TO (AFFILCOUNTRY, "Mozambique") OR LIMIT-TO (AFFILCOUNTRY , "Namibia") OR LIMIT-TO (AFFILCOUNTRY , "Niger") OR LIMIT-TO (AFFILCOUNTRY , "Nigeria") OR LIMIT-TO (AFFILCOUNTRY , "Rwanda") OR LIMIT-TO (AFFILCOUNTRY, "Senegal") OR LIMIT-TO (AFFILCOUNTRY, "Sierra Leone") OR LIMIT-TO (AFFILCOUNTRY, "South Africa") OR LIMIT-TO (AFFILCOUNTRY, "Sudan") OR LIMIT-TO (AFFILCOUNTRY, "Swaziland") OR LIMIT-TO (AFFILCOUNTRY, "Tanzania") OR LIMIT-TO (AFFILCOUNTRY , "Uganda") OR LIMIT-TO (AFFILCOUNTRY , "Zambia") OR LIMIT-TO (AFFILCOUNTRY, "Zimbabwe"))

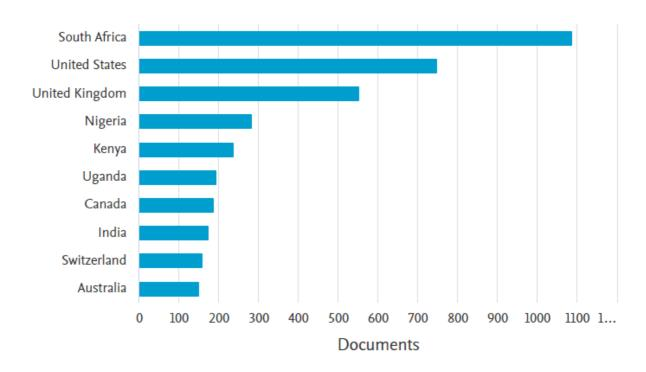
Results and Discussions

The bibliometrics analysis of document search and counts from 2010 to 2022 shows that out of 96,740 biomedical research documents listed in SCOPUS worldwide, only 2,207 are from Africa South of Sahara. The 2,207 documents from Africa South of Saharah were analysed further by country and the results as presented in figure 1 below:

Figure 1: Documents by country or teritory

Documents by country or territory

Compare the document counts for up to 15 countries/territories.



From above figure, it is evident that in the field of biomedical research South Africa published the highest number of documents (1,087) while Somalia published the lowest number of documents (1). Nigeria published most documents in West Africa (282), while Kenya published the most documents in East Africa (236) and was followed by Uganda (193) documents.

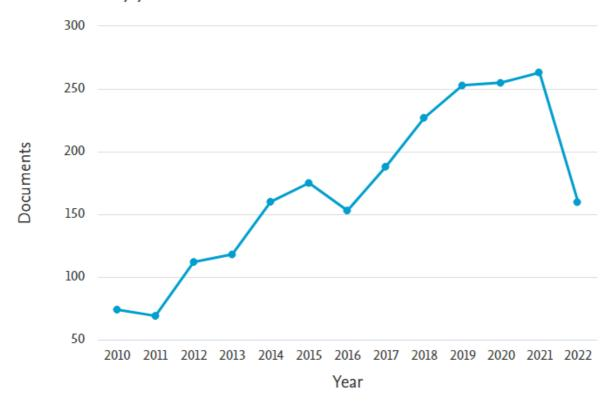
Biomedical research productivity in Africa South of Sahara according to various bibliographic patterns

Bibliometrics analysis of biomedical research documents in Africa South of Sahara was done in relation to various bibliographic patterns such as year, source, affiliation, type of document and subject in relation to Lokta's law. The results are presented in figure 2 below:

Figure 2: Year of Publication



Documents by year



As indicated in figure 2, the biomedical research productivity grew steadily between 2018 and 2021 during the peak of COVID 19 pandemic where 1,666 publication were specifically published on COVID 19 related issues as further presented in table 1 below:-

Table 1: COVID 19 publication by year

1,666 document results Year ↓ Documents ↑ 2022 280 2021 781 2020 604 2019 1

The following analysis can be used to find out the kind of documents where the biomedical research findings were communicated.

Figure 3: Documents by Source

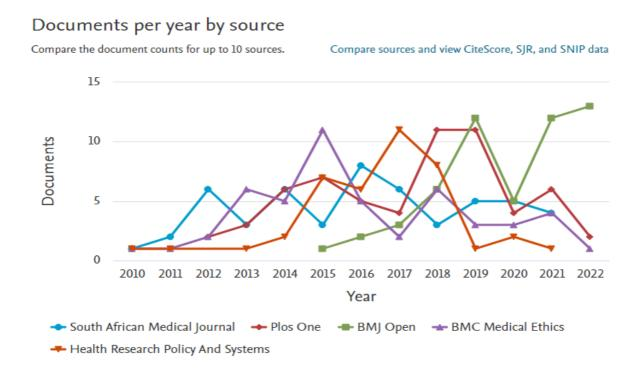


Figure 3 above shows that Plos One had the highest number of publications (61), followed by BMJ Open with 54 publications though it started publishing in 2015.

Bibliometrics analysis can also be used to measure the research productivity according to the institution of affiliation. This type of measurement enables funders to determine which institutions are capable of undertaking research in a given area. The results are plotted in figure 4 below:

Figure 4: publication by affiliation

Documents by affiliation ①

Compare the document counts for up to 15 affiliations.

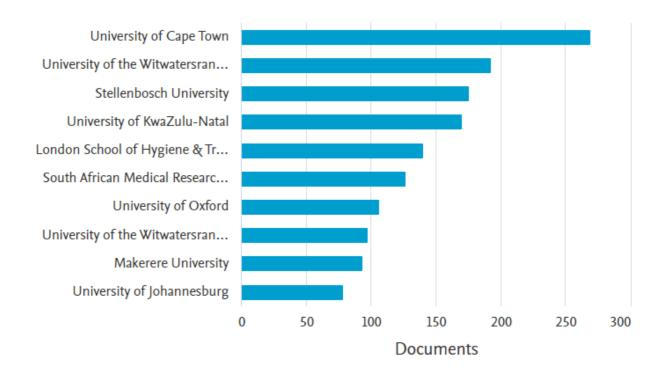
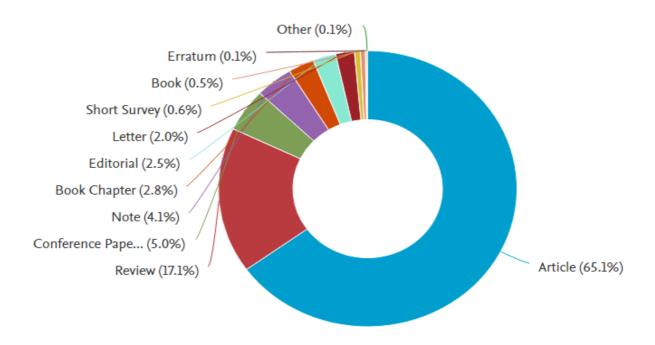


Figure 4 above shows that the University of Cape Town had the highest number of publications (269) in comparison to the other institutions. In East Africa, Makerere University had the highest number of publications (93). In the context of webometric ranking, University of Cape Town was number 1 and Makerere University was number 09. In the impact rank, the University of Cape Town maintained the top position while Makerere University dropped to number 18 while Kampala International University rose significantly to the sixth position.

Analysis of document types was carried out inorder to measure the prefered mode of communicating biomedical findings. The results are presented in figure 5 below:

Figure 5: Publications by Type

Documents by type



Through the use of bibliographic coupling technique, the publications were grouped according to type. The majority were journal articles with 65.1%, followed by reviews with 17.1%. These findings indicate that biomedical researchers prefer to communicate their findings through journal articles as compared to other publications type. These findings agree with Subramanyam (2013) who pointed out that journal articles are the preferred source of scientific information.

The analysis of the subfields was done through as indicated in figure 6 below:-

Figure 6: Publications by Subject

Documents by subject area

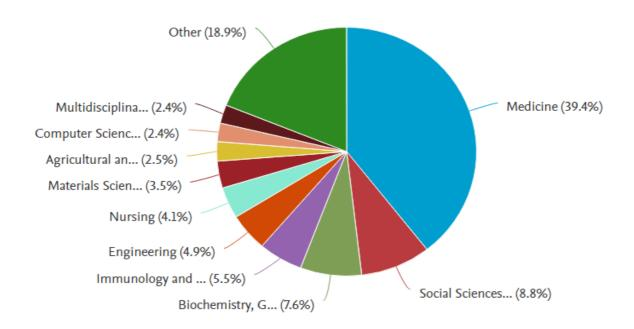


Figure 6 above indicates that the majority of the biomedical research productivity was done in medicine with 39.4%. Other subjects covered in the data include:- social sciences, biochemistry, Immunology, nursing, pharmacology, agriculture, engineering, psychology, arts and humanities. According to the European Medical Research Councils (2011), the main output of biomedical research is to bring out evidence based cure, avoidance, investigation of illnesses and death. In addition, biomedical research also includes broad investigation of the underlying processes in living organisms; and determination of the effectiveness and safety of drugs, methods and devices used to diagnose, support and maintain individuals during and after treatment of diseases. This implies that the biomedical research productivity in Africa South of Sahara is mainly done in treatment leaving out prevention, diagnosis and drug safety.

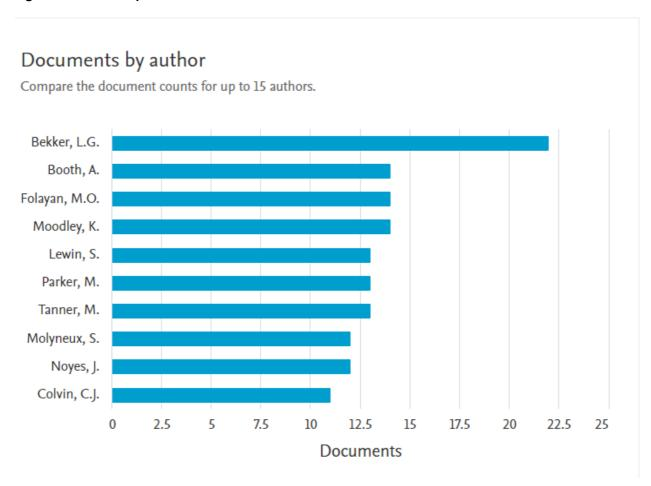
4.3 Biomedical Productivity Societal Impact

The societal impact of research is measured using citation analysis and h-index in relation to the researcher/author and institution of affiliation. H-index is a bibliometrics index that is statistically used to measure researchers productivity and usage impact. It is measured in relation to the number of publications and the citations they receive in a certain period of time.

The impact of authors is indicated in figure 7 and more analysis on the h-index results presented as figure 8.

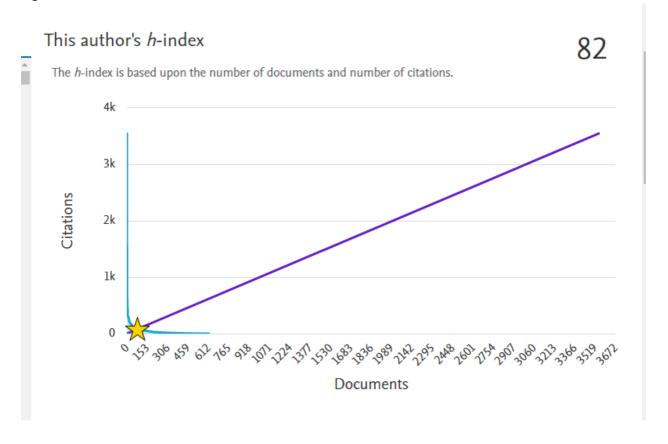


Figure 7: Author Impact Factor



Bekker, Linda-Gail had the highest research productivity with 22 publications. His highest cited article being "Pre-exposure chemoprophylaxis for HIV prevention in men who have sex with men" which was cited 3,547 times by 2010. The second was Booth A, with the highest cited article being "A typology of reviews: an analysis of 14 review types and associated methodologies" which was cited 3,673. These findings show the different level of research productivity and impact between researchers in the same discipline. Bekker was more productive yet less impactful while Booth was less productive but more impactful.

Figure 8: Prof. Bekker, Linda-Gail H-Index



Conclusion

Literature evaluation through bibliometrics provide evidenced based support to decision-making and policy making in research institutions and libraries. Bibliometrics evaluation indicators such as publication counts, citation analysis, and journal impact factor have become effective in directing biomedical research investment, productivity, discipline coverage and international collaboration. For effective and efficient bibliometrics, other literature analysis measurements like webometrics, SCImago Journal Rank and Eigenfactor can be used. Biomedical research productivity in Africa South of Sahara is low compared to other regions. Decision makers and policy makers should direct more funds biomedical research in the region of Africa South of Sahara. The findings of this study implies that biomedical research productivity is more on medicine and cure compared to the other areas of biomedical research such as prevention, diagnosis and drug safety. This means that there is research gap in biomedical research in the areas of prevention, diagnosis and drug safety.

REFERENCES

- 1. Agnandji S.T., Tsassa V., Conzelmann C., Köhler C.& Ehni H(2012). Patterns of biomedical science production in a sub-Saharan research center, *BMC Medical Ethics*, p.1-7 http://login.research4life.org/tacsgr1doi_org/10.1186/1472-6939-13-3
- 2. Aliguliyev R.M, Adigozalova N.A (2018). Journal Impact Factor Weighted by SJR and 5-Year IF indicators of Citing Sources. *Journal of Scientometric Research*, 7(2):94-106. doi:10.5530/jscires.7.2.15.BibTex
- 3. Androl (2016). Bibliometrics: tracking research impact by selecting appropriate metrics. Asian Journal of Andrology. https://www.ncbi.nlm.nih.gov/pmc/articles/PMC4770502/
- 4. Ashiq, M., Ur Rehman, S., Muneeb, D. and Ahmad, S. (2022). Global research on library service quality: a bibliometric analysis and knowledge mapping. *Global Knowledge, Memory and Communication*, Vol. 71 No. 4/5, pp. 253-273. https://doi.org/10.1108/GKMC-02-2021-0026
- 5. Beck, S. E., & Manuel, K. (2008). Practical research methods for librarians and information professionals. New York: Neal-Schuman. DOI: 10.3163/1536-5050.96.4.020
- California Biomedical Research Association (2018). What Is Biomedical Research?
 Downloaded on 24/10/2018 from: http://statesforbiomed.org/education/background-on-biomedical-research/what-is-biomedical-research/
- 7. Cybermetrics Lab (2022). Ranking web of Universities by July 2022 https://www.webometrics.info/en/Africa
- 8. Diem A. & Wolter S.C. (2013). The Use of Bibliometrics to Measure Research Performance in Education Sciences; Research in Higher Education, Vol. 54, No. 1 (pp. 86-114) https://www.jstor.org/stable/23355360
- 9. EKN(2018). The Swedish Export Credic Agency downloaded on 28th September 2018 from https://www.ekn.se/en/countries/africa-south-of-sahara/
- 10. Franceschet, M. 2010. Journal influence factors. *Journal of Informetrics*, Vol.4, no.3: 239-248.
- 11. Hood W.W. & Wilson C.S. (2001). The literature of bibliometrics, scientometrics and informetrics, Scientometrics, Vol. 52, No. 2. Pp. 291–314
- 12. International Federation of Library Associations (IFLA), (2010). International Federation of Library Associations Journal, Vol. 36, No. 4. Pp. 41-320
- 13. The International Development Research Centre (IDRC) (2020). Funding on 06 December 2022 from https://www.idrc.ca/en/funding
- 14. Isfandyari-Moghaddam A., Danesh F., Hadji-Azizi N. (2015). Webometrics as a method for identifying the most accredited free electronic journals: The case of medical sciences, *The Electronic Library*, Vol. 33 Issue: 1, pp.75-87, https://doi.org/10.1108/EL-10-2012-0141



- 15. Jacobs D. (2010). Demystification of Bibliometrics, Scientometrics, Informetrics and Webometrics. 11th DIS Annual Conference 2010, 2nd 3rd September, Richardsbay, University of Zululand, South Africa
- 16. Jacsó, P. (2010). Differences in the rank position of journals by Eigenfactor metrics and the five-year impact factor in the Journal Citation Reports and the Eigenfactor Project web site", Online Information Review, Vol. 34 Issue: 3, pp.496-508, https://doi.org/10.1108/14684521011054099
- 17. Karanatsiou D., Misirlis N., Vlachopoulou M., (2017). Bibliometrics and altmetrics literature review: Performance indicators and comparison analysis, Performance Measurement and Metrics, Vol. 18 Issue: 1, pp.16-27, https://doi.org/10.1108/PMM-08-2016-0036
- 18. Kokwaro, G., & Kariuki, S. (2001). Medical research in Africa: problems and some solutions. Malawi medical journal: the journal of Medical Association of Malawi, 13(3), 40.
- 19. Majumder A.K. (2018). Challenges of using different bibliometrics and data analysis software. https://www.projectguru.in/publications/bibliometrics-challenges-data-analysis downloaded on 21st October 2018.
- 20. National Institute of Health (2018). Sub-Saharan African Region Information, Grants and Resources downloaded on 25th October 2018 from: https://www.fic.nih.gov/WorldRegions/Pages/SubSaharanAfrica.aspx
- 21. Nazmus, Saquib (2018). A call to action to improve research quality in Saudi Arabia. *International journal of health sciences*, 12(4), 1-2
- 22. Nwagwu W.E.(2016): Revue de l'enseignement supérieur enAfrique, Journal of Higher Education in Africa, Vol. 14, No. 1, pp. 43-83 https://www.jstor.org/stable/90016100
- 23. Qiu, J., Zhao, R., Yang, S., & Dong, K. (2017). Informetrics: Theory, Methods and Applications: chapter 4 concentration and scattering distribution of literature information; Bradford's law. Springer Singapore. DOI 10.1007/978-981-10-4032-0_4
- 24. Rahman M. (2003). Biomedical Research Productivity: factors across the countries. International Journal of Technology Assessment in Health Care. V.19:no.1 pp. 249-260. https://www.cambridge.org/core
- 25. Rowlands I. (2003). Knowledge production, consumption and impact: policy indicators for a changing world, Aslib Proceedings, Vol. 55 Issue: 1/2, pp.5-12, https://doi.org/10.1108/00012530310462652
- 26. Reed, M.S. Ferré, M. Martin-Ortega, J. Blanche, RLawford-Rolfe, R. Dallimer, M. Holden,
 - (2021). Evaluating impact from research: A methodological framework, Research Policy, Volume 50, Issue 4. 104147
- 27. Shari S., Haddow G., Genoni P. (2012). Bibliometric and webometric methods for assessing research collaboration", *Library Review*, Vol. 61 Issue: 8/9, pp.592-607, https://doi.org/10.1108/00242531211292097
- 28. Siluo Y & Qingli Y. (2017). Are scientometric, Informetrics and Bibliometrics different?: conference paper; https://www.researchgate.net/publication/318940072
- 29. Subramanyam R.V.(2013). Art of reading a journal article: Methodically and effectively. Journal of oral and maxillofacial pathology: JOMFP, 17(1), 65-70.



- 30. Togia A. and Afrodite Malliari A. (2017). Research Methods in Library and Information Science: Chapter from the book Qualitative versus Quantitative Research. Greece: Intech http://dx.doi.org/10.5772/intechopen.68749
- 31. Thelwall M., Kousha K., Dinsmore A., Dolby K. (2016). Alternative metric indicators for funding scheme evaluations, Aslib Journal of Information Management, Vol. 68 Issue: 1, pp.2-18, https://doi.org/10.1108/AJIM-09-2015-0146
- 32. Thomson Reuters (2008). Using bibliometrics: a guide to evaluating research performance with citation data [White paper]. London: Thomson Reuters
- 33. Owen R., Macnaghten P. & Stilgoe J. (2012). Responsible research and innovation: from science in society to science for society with society, Science and Public Policy, vol.39, pp.751-760, doi:10.1093/scipol/scs093
- 34. Webster, B.M. (2005). International presence and impact of the UK biomedical research, 1989-2000. *Aslib Proceedings*, 57 (1), 22 47. Doi: 10.1108/00012530510579057 Wilson, V. (2012). Research Methods: Bibliometrics. Evidence Based Library and Information Practice, 7(3), 121-123. https://doi.org/10.18438/B82C9K
- 35. WHO (2022). Investments on grants for biomedical research by funder, type of grant, health category and recipient downloaded on 06 December 2022 from https://www.who.int/observatories/global-observatory-on-health-research-and-development/monitoring/investments-on-grants-for-biomedical-research-by-funder-type-of-grant-health-category-and-recipient
- 36. Wilson, V. (2012). Research Methods: Bibliometrics. Evidence Based Library and Information Practice, 7(3), 121-123. https://doi.org/10.18438/B82C9K
- 37. Zitt M. (2005). Facing Diversity of Science: A Challenge for Bibliometric Indicators, Measurement, 3(1), 38–49
- 38. Zofou, D., Abimbola, S., Norice, N., Samje, M., Zoumana, I., Oyediran, O., Oraka, C., & Kadigi, D. (2011). The needs of Biomedical Science Training in Africa: Perspectives from the experience of young scientists. *African Journal of Health Professions Education*, 3(2), 9. doi:10.7196/AJHPE.136



References

Abbas, I. M. (2010). State, class and management of local government in Nigeria. Zaira: Ahmadu Bello University press limited.

Abari, A. (2016). Assessment of the role of government councils in grassroots development in Borno State, Nigeria" A Masters in Public Administration (MPA) Dissertation Submitted to the Department of Public Administration, University of Maiduguri, Borno State, Nigeria.

Abutudu, M. (2011). The challenges and opportunities for improving the local government system in Nigeria. Paper presented at the Third Biennial National Conference on Community Development in Nigeria, Grand Hotel, Asaba, November, 20–24, 2011. Retrieved from: www.communitylifeproject.org

Adebayo, A. (1986). Power in politics. Ibadan: Spectrum Books Limited Arewa Forum

Adeyemi, O. O. (2012). Corruption and local government administration in Nigeria: A discourse of core issues. *European Center of Sustainable Development*. Published by ECSDEV, Via dei Fiori, 34, 00172, Rome, Italy

Anam, B. E. (2011). Understanding rural and community development. Calabar: Kingsview publishers

Anam, B. E. (2020). Local government administration in Nigeria: A discourse. Calabar: Ethereal Bliss

Asobie, H.A. (1991). The search for accountability in Nigeria. Paper presented at the international conference on democratic transaction and structural adjustment in Nigeria, held at the Nigerian Institute of International Affairs, Lagos, 9-12.

Awa, E.O. (1992). Theories and strategies of African rural development, in Olisa, M.S.O. &Obiukwu, J.I., *Rural development in Nigeria: Dynamics and strategies*. Awka: Mekslink Publishers Nig.

Bana, J. (2016). Assessment of the factors affecting the performance of local government councils in Borno State, Nigeria. A Masters in Public Administration (MPA) Dissertation Submitted to the Department of Public Administration, University of Maiduguri, Borno State, Nigeria

Borno State Government (1996). Report of the Administrative Panel of Enquiry into the Affairs of Damboa Local Government Council from May, 1994 to March, 1996.

Borno State Government (1994). Report of the Sub-Committee on the Review of the Case of Abba Gumsu (DPM) Shani Local Government September, 1993 to April, 1994.

Borno State Government (2003). Report of the Review Committee on the Termination of Appointment of Local Government Staff Employed between 1st June, 2002 to 31st May, 2003.



Briggs, D. A.& Bolanta, K.S. (1992). The issue of corruption" in (Eds), Imobighe, T.A, The politics of the second republic. Kuru Jos: National Institute for policy and strategic studies Kuru.

Dlakwa, H. D. (2005). Transparency and accountability being a paper presented at a workshop for local government Directors, Yola, 2005.

Federal Government of Nigeria (1979). Constitution of Federal Republic of Nigeria, Lagos: Federal Government Press. Federal Republic of Nigeria (1979), Guidelines for Local Government Reforms, Kaduna: Government Printers.

Financial Memoranda (1991). Federal Republic of Nigeria Guidelines for Local Government Reforms (1976), Abuja: States and Local Government Affairs Office, the Presidency (Reproduced).

Okoli, M. U (2005).Local government administrative system: An introductory and comparative approach. Onitsha: Abbot Books LTD

Diejomaoh, I. & Eboh, E. (2010). Local governments in Nigeria: Relevance and effectiveness in poverty reduction and economic development. *Journal of Economics and Sustainable Development*, 1(1), 12–28.

lbeto, I. & Chinyeaka, J. (2012). Issues and challenges in local government project monitoring and evaluation in Nigeria: The way forward. *European Scientific Journal*, 8(18), 180–185.

Khalil, S. & Adelabu, S.A. (2011). Modeling local government system in Nigeria. Kuwait Chapter of Arabian Journal of Business and Management Review, 1(1).

Lacroix, T. (2011). Migration, rural development, poverty and food security: A comparative perspective. Oxford: International Migration Institute, University of Oxford.

Mamu, M.A (2003). Comment in restructuring the third tier. Weekly Trust September, 6-12, 11.

Otigba, E. (2013). Fundamentals of rural development in Nigeria. Yola: Adukwu Books.

Tenuche, M. & Ogwo, B. (2005). Obstacles to community development and how to combat them in, Omale, I. & Ebiloma, J. (ed) *Principles and community development in Nigeria*. Makurdi: Aboki Publishers.

Ugwu, N. (2000).Local government administration in Nigeria. Onitsha: Abbot Publishers

