

Regular Article - Theoretical Physics

Global fits of simplified models for dark matter with GAMBIT

I. Scalar and fermionic models with s-channel vector mediators

Christopher Chang^{1,a}, Pat Scott², Tomás E. Gonzalo^{3,4}, Felix Kahlhoefer^{3,4}, Anders Kvellestad⁵, Martin White⁶

- ¹ School of Mathematics and Physics, The University of Queensland, St. Lucia, Brisbane, QLD 4072, Australia
- ² Quantum Brilliance Pty Ltd, The Australian National University, Daley Road, Acton, ACT 2601, Australia
- ³ Institute for Theoretical Particle Physics and Cosmology (TTK), RWTH Aachen University, 52056 Aachen, Germany
- ⁴ Institute for Theoretical Particle Physics (TTP), Karlsruhe Institute of Technology (KIT), 76128 Karlsruhe, Germany
- ⁵ Department of Physics, University of Oslo, 0316 Oslo, Norway

Received: 12 October 2022 / Accepted: 12 March 2023 © The Author(s) 2023

Abstract Simplified models provide a useful way to study the impacts of a small number of new particles on experimental observables and the interplay of those observables, without the need to construct an underlying theory. In this study, we perform global fits of simplified dark matter models with GAMBIT using an up-to-date set of likelihoods for indirect detection, direct detection and collider searches. We investigate models in which a scalar or fermionic dark matter candidate couples to quarks via an s-channel vector mediator. Large parts of parameter space survive for each model. In the case of Dirac or Majorana fermion dark matter, excesses in LHC monojet searches and relic density limits tend to prefer the resonance region, where the dark matter has approximately half the mass of the mediator. A combination of vector and axial-vector couplings to the Dirac candidate also leads to competing constraints from direct detection and unitarity violation.

Contents

1	Intro	oduction	
2	Mod	dels	
	2.1	Scalar DM	
	2.2	Dirac fermion DM	
	2.3	Majorana fermion DM	
3	Con	straints	
	3.1	Relic abundance	
	3.2	Direct detection	
	3.3	Indirect detection	

Published online: 24 March 2023

3.4 Collider searches for WIMPs using monojet event					
3.5 Collider searches for the mediator using dijet events					
3.6 Nuisance parameter likelihoods					
4 Results					
4.1 Scalar DM					
4.2 Dirac fermion DM					
4.3 Majorana fermion DM					
4.4 Future prospects					
5 Conclusions					
References					

1 Introduction

The Standard Model (SM) remains enormously successful as a theory of particle physics, but is widely thought to be incomplete and expected to be superseded by a more complete theory. One of the many motivations for searching for beyond-Standard Model (BSM) physics is to explain the dark matter (DM) evident in a number of astrophysical and cosmological observations [1–3]. The Weakly-Interacting Massive Particle (WIMP) hypothesis, in which DM is assumed to consist of a new species that interacts with a strength at least as weak as the weak nuclear force, is amongst the leading DM explanations due to its ability to explain the observed cosmological relic abundance of DM [4] at the same time as potentially being very tightly constrained in the near future by current experimental technologies [5].

Whilst there are plenty of UV-complete theories that include viable WIMP candidates, it is advantageous to take a model-independent approach and construct a low-energy effective theory that includes the relevant phenomenology



⁶ ARC Centre of Excellence for Dark Matter Particle Physics and CSSM, Department of Physics, University of Adelaide, Adelaide, SA 5005, Australia

^a e-mail: christopher.chang@uq.net.au (corresponding author)

for our current experimental probes, whilst remaining agnostic about the high energy physics that we cannot currently observe. The simplest way to construct such a theory is to write down an *effective field theory* (EFT), in which the SM Lagrangian density is extended with a number of effective operators that encode possible DM–SM interactions. An EFT is valid up to some scale Λ , at which point one would start to resolve the physics that generates the operators in the low energy description. This typically makes EFTs useful for studying the impact of low energy experimental probes, such as indirect [6–11] and direct [12–16] DM detection experiments, but difficult for higher-energy probes such as the ATLAS and CMS experiments at the Large Hadron Collider (LHC) [17–23]. A detailed study of EFTs for Dirac DM has recently been performed by the GAMBIT collaboration [24].

An alternative, and only slightly more complicated, approach is to explicitly add a particle that mediates interactions between the DM candidate and SM species, giving what is popularly known as a *simplified model*. Most such models are themselves also EFTs. Previous reviews of such models can be found in Refs. [5,18,25–30]. In the limit of large mediator masses, the EFT approach may be recovered, but simplified models remain the preferred way to investigate the simultaneous impact of high energy collider and low energy DM probes [31–33] on the landscape of possible DM–SM interactions.

There are a plethora of studies of simplified DM models in the literature, including most notably a global scan of an *s*-channel vector-mediated Dirac fermion DM model performed by the MasterCode Collaboration [34]. In this paper, we perform global fits of *s*-channel vector-mediated scalar, Dirac and Majorana fermion DM models, using GAMBIT v2.3 [35]. Setting up global fits of multiple simplified models in a single study has recently become more accessible with the tool for automatically generating GAMBIT code, GUM [36]. We complement the work of Ref. [34] by also considering scalar and Majorana fermion DM, and Dirac fermion DM with both vector and axial vector DM couplings. The latter requires thorough treatment of direct detection signatures to allow concurrent contribution from spin-dependent and spin-independent interactions.

Performing global fits of these models is of interest, due to the high degree of interplay between different experiments. In the case of Dirac DM, it has been shown in the EFT limit that requiring the relic abundance to be saturated can be incompatible with constraints from laboratory experiments for low DM masses [24]. We find that this incompatibility remains when the EFT is promoted to a simplified model. This lower bound on the DM mass is also present in the complex scalar DM model, where collider searches have very little influence on this bound. Suppressed direct detection signals in the Majorana DM model give no such lower bound on the DM mass, and result in much weaker exclusion as compared to the

Dirac DM model. We also find that the combination of both vector and axial-vector couplings in the Dirac DM model leads to an interplay of constraints from direct detection and unitarity violation. Exclusion from strong spin-independent direct detection signals, given a vector coupling, overlaps with unitarity violation from the axial-vector coupling to give an exclusion that would not be present when fixing either to zero.

This paper is structured as follows. In Sect. 2, we describe the different simplified DM models that we study. Section 3 contains a detailed description of the experimental likelihoods that we include in our analysis. Section 4 contains the details of our global fit technique and our results, and Sect. 5 presents our conclusions. The samples from our scans and the corresponding GAMBIT input files and plotting scripts can be downloaded from Zenodo [37].

2 Models

We consider three models in this work, distinguished by the nature of the DM candidate:

- spin 0 (complex scalar)
- spin $\frac{1}{2}$ (Dirac)
- spin $\frac{1}{2}$ (Majorana).

In all cases, we assume that DM is a singlet under the SM gauge group. All three models have a spin 1 (vector) mediator. A thorough treatment of vector DM with a vector mediator requires the derivation of new unitarity limits, and we thus defer this option to Paper II of this series [38]. To enforce absolute stability of the DM candidate, we assume it to be odd under a new \mathbb{Z}_2 symmetry under which the SM fields and the mediator are even. We take the mediator to be a real vector. This could typically arise in an extension of the SM gauge group by an abelian symmetry group such as U(1). We assume that none of the models gives rise to observable mixing between the mediator and any SM particles; this is required in order to reinterpret most of the experimental results that we consider. The models that we consider also assume that the mass generation mechanism that applies to the new particles has no observable effect on any of the experimental results that we consider. This could be achieved by, for example, the existence of a dark Higgs mechanism where the mass scale of the dark Higgs is well above both the mediator and DM masses. A detailed study of the case where this assumption breaks down for one model can be found in [39]. The models that we consider remain valid provided that the details of the encompassing higher order theory remain sufficiently decoupled at energy scales probed by current experiments.



Eur. Phys. J. C (2023) 83:249 Page 3 of 19 249

For each model, we assume purely vector couplings to quarks (no axial-vector couplings) to prevent severe constraints from electroweak precision tests, and no lepton couplings¹ to avoid restrictive dilepton searches [42]. We also assume Minimal Flavour Violation to avoid constraints from flavour physics, and for simplicity, we assume equal couplings between up and down-type quarks. These together require universal quark couplings (g_q) to the mediator.

2.1 Scalar DM

The Lagrangian density of our simplified model with a complex scalar DM candidate is

$$\mathcal{L}_{\text{BSM}} = \partial_{\mu}\phi^{\dagger}\partial^{\mu}\phi - m_{\text{DM}}^{2}\phi^{\dagger}\phi$$

$$-\frac{1}{4}F_{\mu\nu}'F^{\prime\mu\nu} - \frac{1}{2}m_{\text{M}}^{2}V_{\mu}V^{\mu} + g_{\text{q}}V_{\mu}\bar{q}\gamma^{\mu}q$$

$$+ig_{\text{DM}}^{V}V_{\mu}\Big(\phi^{\dagger}(\partial^{\mu}\phi) - (\partial^{\mu}\phi^{\dagger})\phi\Big), \tag{1}$$

where V_{μ} is the mediator field, ϕ is the scalar DM candidate and $F'_{\mu\nu}$ is the mediator field strength tensor. The model has four free parameters: the DM mass $m_{\rm DM}$, the mediator mass $m_{\rm M}$, the mediator-WIMP coupling $g^{\rm V}_{\rm DM}$ and the mediator-quark coupling $g_{\rm q}$. The DM candidate must be a complex scalar to avoid vanishing $g^{\rm V}_{\rm DM}$. This model is similar to one introduced in Ref. [43], differing by the absence of lepton couplings.

The decay width of the mediator to quark q, for all three models is

$$\Gamma(V_{\mu} \to \bar{q}q) = \frac{|g_{\rm q}|^2 m_{\rm M}}{4\pi} \sqrt{1 - \frac{4m_{\rm q}^2}{m_{\rm M}^2}} \left(1 + \frac{2m_{\rm q}^2}{m_{\rm M}^2}\right), \tag{2}$$

while the decay width to the scalar DM candidate is

$$\Gamma(V_{\mu} \to \phi^{\dagger} \phi) = \frac{|g_{\rm DM}^{\rm V}|^2 m_{\rm M}}{48\pi} \left(1 - \frac{4m_{\rm DM}^2}{m_{\rm M}^2}\right)^{3/2}.$$
 (3)

2.2 Dirac fermion DM

The simplified model with Dirac fermion DM has the Lagrangian density

$$\mathcal{L}_{\text{BSM}} = i \bar{\chi} \gamma^{\mu} \partial_{\mu} \chi - m_{\text{DM}} \bar{\chi} \chi$$

$$- \frac{1}{4} F'_{\mu\nu} F'^{\mu\nu} - \frac{1}{2} m_{\text{M}}^{2} V_{\mu} V^{\mu} + g_{\text{q}} V_{\mu} \bar{q} \gamma^{\mu} q$$

$$+ V_{\mu} \bar{\chi} (g_{\text{DM}}^{\text{V}} + g_{\text{DM}}^{\text{A}} \gamma^{5}) \gamma^{\mu} \chi, \tag{4}$$

where χ represents the fermion DM candidate and the mediator and quark fields are given as before. The model has five free parameters, including the WIMP and mediator masses and the mediator-quark coupling, defined as before. Note, however, that this time there are two possible mediator-WIMP couplings, representing vector $(g_{\rm DM}^{\rm V})$ and axial-vector $(g_{\rm DM}^{\rm A})$ couplings. We vary $g_{\rm DM}^{\rm V}$ and $g_{\rm DM}^{\rm A}$ independently in our scans, allowing for possible interference effects between interactions mediated by the two.

The decay width to a given quark is given by Eq. (2) while the decay width to the Dirac fermion DM candidate is

$$\Gamma(V_{\mu} \to \bar{\chi}\chi) = \frac{m_{\rm M}}{12\pi} \sqrt{1 - \frac{4m_{\rm DM}^2}{m_{\rm M}^2}} \times \left(|g_{\rm DM}^{\rm V}|^2 \left(1 + \frac{2m_{\rm DM}^2}{m_{\rm M}^2} \right) + |g_{\rm DM}^{\rm A}|^2 \left(1 - \frac{4m_{\rm DM}^2}{m_{\rm M}^2} \right) \right). \tag{5}$$

The axial-vector coupling in the fermion DM model implies that perturbative unitarity may be violated. The violation of unitarity stems from the omission of a dark Higgs boson in the simplified model and is analagous to the unitarity violation in the Standard Model without a Higgs boson. We adopt the bound of Ref. [42] for this:

$$m_{\rm DM} \le \sqrt{\frac{\pi}{2}} \frac{m_{\rm M}}{g_{\rm DM}^{\rm A}}.\tag{6}$$

We apply this as an additional constraint, rejecting as theoretically invalid any parameter points that do not satisfy Eq. (6).

2.3 Majorana fermion DM

The model Lagrangian of the BSM additions in the case of Majorana fermion DM is:

$$\mathcal{L}_{\text{BSM}} = \frac{1}{2} i \bar{\psi} \gamma^{\mu} \partial_{\mu} \psi - \frac{1}{2} m_{\text{DM}} \bar{\psi} \psi$$

$$- \frac{1}{4} F'_{\mu\nu} F'^{\mu\nu} - \frac{1}{2} m_{\text{M}}^2 V_{\mu} V^{\mu} + g_{\text{q}} V_{\mu} \bar{q} \gamma^{\mu} q$$

$$+ \frac{1}{2} g_{\text{DM}}^{\text{A}} V_{\mu} \bar{\psi} \gamma^5 \gamma^{\mu} \psi. \tag{7}$$

Unlike the Dirac Fermion case, Majorana DM prevents pure vector couplings to the mediator, and so this model has four free parameters. Like the Dirac fermion case, perturbative unitarity will be violated due to the presence of axial-vector couplings. The same bound (Eq. 6) on parameters is applicable in this case, to exclude regions where unitarity is violated.



¹ Leptophobic mediators could be accommodated in some extensions of the SM gauge group, such as gauged baryon number [40] or anomaly-free extensions that require multiple new singlet fermions [41].

249 Page 4 of 19 Eur. Phys. J. C (2023) 83:249

The decay width to a given quark is given by Eq. (2) while the decay width to the Majorana fermion DM candidate is

$$\Gamma(V_{\mu} \to \bar{\psi}\psi) = \frac{|g_{\rm DM}^{\rm A}|^2 m_{\rm M}}{12\pi} \left(1 - \frac{4m_{\rm DM}^2}{m_{\rm M}^2}\right)^{3/2}.$$
 (8)

3 Constraints

DM-SM interactions are constrained by a broad range of astrophysical, cosmological and particle physics measurements

We have implemented likelihoods for DM direct and indirect detection experiments, the measurement of the DM relic abundance and collider searches with the ATLAS and CMS experiments. For this we employ GUM [36], the GAMBIT Universal Model Machine. GUM generates the necessary model-specific module functions for GAMBIT 2.3, along with interfaces to the relevant backend codes that contain calculations for each DM observable. For the fermionic DM models, we supplement these likelihoods with the unitarity bound of Eq. (6).

In Table 1 we provide a summary of the likelihoods for different measurements sensitive to BSM physics included in our scans. For searches where BSM effects are sought above some existing SM-induced event rate, we also give the value $\ln \mathcal{L}^{bg}$ that each likelihood takes in the pure SM case, where BSM physics is absent and only background events are observed. In other cases, i.e. likelihoods corresponding to values of parameters of the SM itself, or of the relic density of DM, we simply give the best-case likelihood that results from predictions or parameters exactly matching their centrally measured values.

The details for these likelihoods, and their implementation in GAMBIT, are given in the following subsections.

3.1 Relic abundance

The number density $n_{\text{\tiny DM},eq}$ of DM particles in thermal equilibrium in the early Universe changes with time according to the Boltzmann equation [68]

$$\frac{dn_{\scriptscriptstyle \rm DM}}{dt} + 3Hn_{\scriptscriptstyle \rm DM} = -\langle \sigma v_{\rm rel} \rangle \left((n_{\scriptscriptstyle \rm DM} n_{\scriptscriptstyle \rm DM}) - (n_{\scriptscriptstyle \rm DM} n_{\scriptscriptstyle \rm DM})_{\rm eq} \right), \quad (9)$$

where H(t) is the Hubble rate and $n_{\rm DM} n_{\rm DM} = n_{\rm DM}^2$ for Majorana DM. $\langle \sigma v_{\rm rel} \rangle$ is the thermally averaged cross-section times the relative velocity and is given by

$$\langle \sigma v_{\rm rel} \rangle = \int_{4m_{\rm DM}^2}^{\infty} ds \, \frac{\sqrt{s - 4m_{\rm DM}^2} (s - 2m_{\rm DM}^2) \, K_1 \left(\frac{\sqrt{s}}{T}\right)}{8m_{\rm DM}^4 \, T \, K_2^2 \left(\frac{m_{\rm DM}}{T}\right)} \, \sigma v_{\rm lab}, \tag{10}$$



Table 1 A summary of all likelihoods included in our scans

Experiment	$\ln \mathcal{L}^{bg}$	$\ln \mathcal{L}^{max}$
CDMSlite [44]	-16.68	
CRESST-II [45]	-27.59	
CRESST-III [46]	-27.22	
DarkSide 50 [47]	-0.09	
LUX 2016 [48]	-1.47	
PICO-60 [49,50]	-1.496	
PandaX [51,52]	-3.436	
XENON1T [53]	-3.651	
LZ 2022 [54]	0	
LHC Dijets [55–63]	0	
ATLAS monojet [64]	0	
CMS monojet [65]	0	
Fermi-LAT [66]	-33.245	
<i>Planck</i> 2018: Ωh^2 [67]		5.989
Nuisances (see Table 3)		6.728

For likelihoods that search for DM events above an SM background, we also give the SM-only (i.e. background-only) log-likelihood ln \mathcal{L}^{bg} for comparison. For the remaining likelihoods, where there is no 'SM background' to sensibly speak of, we give the maximum achievable value of the log-likelihood ln \mathcal{L}^{max} , which corresponds to the case of a 'perfect fit' where the predicted value of the relic density or the chosen value of a nuisance parameter is exactly equal to its measured value

where $K_{1,2}$ are the modified Bessel functions and $v_{\rm lab}$ is the velocity of one of the annihilating DM particles or antiparticles in the rest frame of the other (see Ref. [69] for further discussion). Dirac fermion WIMPs give a total contribution to the observed DM density of $n_{\rm DM} + n_{\rm DM} = 2n_{\rm DM}$ (where a possible initial asymmetry has been neglected [70]).

We use GUM to generate tree-level annihilation cross-sections for each model using CalcHEP v3.6.27 [71,72]. We obtain the WIMP relic density by using the DarkBit interface to DarkSUSY v6.2.5 [73,74] to numerically solve Eq. (9) at each parameter point, assuming no departures from the standard cosmological history. For alternative scenarios, see Ref. [75]. We compare the resulting value to the *Planck* 2018 measurement of $\Omega_{\rm DM,obs}\,h^2=0.120\pm0.001$ [67]. We include a 1% theoretical error on our computed relic density values, added in quadrature with the quoted *Planck* uncertainty. More details on this prescription can be found in Refs. [35,76].

Given the Planck measurement of the DM relic abundance, it is interesting to consider both the case where our hypothesised WIMPs constitute all of DM, and the case where they form only a subcomponent. In the former case, we use the Planck measurement to define a Gaussian likelihood based on the predicted WIMP abundance. In the latter case, we modify the likelihood such that it is flat if the predicted value

Eur. Phys. J. C (2023) 83:249 Page 5 of 19 249

is smaller than the observed one; details can be found in Ref. [35].

We rescale all predicted direct detection signals by the fraction

$$f_{\rm DM} \equiv \Omega_{\rm DM}/\Omega_{\rm DM,obs}.$$
 (11)

where $\Omega_{\rm DM} \equiv \Omega_\phi + \Omega_{\phi^\dagger} = 2\Omega_\phi$ for scalar DM, $\Omega_{\rm DM} \equiv \Omega_\chi + \Omega_{\bar\chi} = 2\Omega_\chi$ for Dirac DM and $\Omega_{\rm DM} \equiv \Omega_\psi$ for Majorana DM. Similarly, we rescale all indirect detection signals from DM–DM annihilation by $f_{\rm DM}^2$. Note that this encodes the two assumptions that $f_{\rm DM}$ is the same in all astrophysical systems, and the conservative assumption that any extra DM components are not visible to any of the astrophysical experiments that we consider.

3.2 Direct detection

Direct detection experiments search for the scattering of DM particles off nuclei in some highly pure detector material, by measuring the nuclear recoil energy spectrum. The differential event rate with respect to the recoil energy E_R is

$$\frac{\mathrm{d}R}{\mathrm{d}E_{\mathrm{R}}} = \frac{\rho_0}{m_{\mathrm{T}}m_{\mathrm{DM}}} \int_{v_{\mathrm{min}}}^{\infty} vf(v) \frac{\mathrm{d}\sigma}{\mathrm{d}E_{\mathrm{R}}} \mathrm{d}^3 v, \tag{12}$$

where ρ_0 is the local density of DM at our point in the Galactic halo, $m_{\rm T}$ is mass of each target nucleus and f(v) describes the local velocity distribution of the DM. Nuclear recoils of energy E_R occur above some minimum DM velocity, which is given by

$$v_{\min}(E_{\rm R}) = \sqrt{\frac{m_T E_{\rm R}}{2\,\mu^2}},\tag{13}$$

with $\mu = m_{\rm T} \, m_{\rm DM}/(m_{\rm T} + m_{\rm DM})$ the reduced mass of the DM-nucleus system.

Both the local density and the local velocity distribution of DM are subject to sizeable uncertainties. We therefore include the relevant quantities as nuisance parameters in our scans (see Sect. 3.6). The remaining part of Eq. (12) is the differential scattering cross-section ${\rm d}\sigma/{\rm d}E_{\rm R}$. In calculating this, one can make use of the knowledge that the scattering of WIMPs from the Galactic halo on nuclei is non-relativistic, typically involving momentum transfers below 200 MeV. If the mediator mass is much heavier than this scale (as assumed in our study), the mediator can be integrated out of the theory, and its contribution to scattering processes can instead be modelled using a non-relativistic EFT written as

$$\mathcal{L}_{NR} = \sum_{i,N} c_i^N(q^2) \mathcal{O}_i^N, \tag{14}$$

Table 2 Effective Operator matching to each model

Interaction	Effective operator	Relevant models
Scalar	$1_{\mathrm{DM}}1_{\mathrm{N}}$	Scalar
Vector	$1_{\rm DM}1_{\rm N}$	Dirac
Axial-vector	$i\hat{\mathbf{S}}\cdot\left(\hat{\mathbf{S}}_{\mathrm{N}}\times\frac{\hat{q}}{m_{\mathrm{N}}}\right),\hat{\mathbf{S}}\cdot\hat{\mathbf{v}}^{\perp}1_{\mathrm{N}}$	Dirac, Majorana

The axial-vector couplings are momentum or velocity suppressed. Couplings to each operator follow [81]

where the higher-dimensional operators \mathcal{O}_i^N depend only on the spins of the WIMP and the nucleon $(\vec{S}_{DM} \text{ and } \vec{S}_N)$, the momentum transfer \vec{q} and the DM-nucleon relative velocity \vec{v} [12,77,78]. A systematic classification of the non-relativistic operators that can result from the reduction of simplified models can be found in Refs. [77,79], giving 16 operators in total.

One can then proceed by translating the parameters of the simplified model to the coefficients of the relevant operators $c_i^N(q^2)$ in the non-relativistic EFT. The relevant operators for our simplified models are provided in Table 2. The associated prefactors are passed to DDCalc v2.2.0 [76,80] (through the DirectDM code, following Appendix A in [24]). We use DDCalc to compute the differential cross-section for each operator \mathcal{O}_i^N and target element of interest, and to perform the velocity integral in Eq. (12) in order to obtain the differential event rate. DDCalc then implements detector effects and computes the final predicted number of events N_p at each experiment, by convolving the differential rate with the product $\phi(E_R)$ of the energy resolution and detector acceptance,

$$N_{\rm p} = M T_{\rm exp} \int \phi(E_{\rm R}) \, \frac{\mathrm{d}R}{\mathrm{d}E_{\rm R}} \, \mathrm{d}E_{\rm R},\tag{15}$$

where M is the detector mass and $T_{\rm exp}$ is the exposure time. In this work, we use direct detection data from the most recent XENON1T analysis [53], LUX 2016 [48], PandaX 2016 and 2017 [51,52], CDMSlite [44], CRESST-II and CRESST-III [45,46], PICO-60 2017 and 2019 [49,50], DarkSide-50 [47] and LZ [54].

² To implement the LZ likelihood, we take the publicly available efficiency function and consider only events below the mean of the nuclear recoil band, which effectively reduces the exposure by a factor of 2. We find that the published LZ bound is accurately reproduced for DM masses above 100 GeV under the assumption that LZ observed no signal-like events. For smaller DM masses, our approach is unable to reproduce the downward fluctuation in the background, which leads to a stronger observed exclusion limit than the expected one. Our LZ limit is therefore conservative in this mass range, which is however inconsequential for our analysis.



249 Page 6 of 19 Eur. Phys. J. C (2023) 83:249

3.3 Indirect detection

The processes that led to DM being in thermal equilibrium in the early Universe also allow for annihilation in the present day. Annihilation products can thus potentially be seen originating from regions of high DM density. Of the possible products, gamma rays are particularly useful to search for, given that they should point back to the source without deflection. In recent years, both satellite and ground-based gamma ray observations have been used to constrain the possible interactions of DM.

An especially strong set of constraints on annihilating DM comes from observations of dwarf spheroidal galaxies [82]. For a binned histogram of the DM-induced γ -ray flux, the flux from a target k in bin i can be written in the form Φ_i . J_k , where Φ_i includes the relevant particle physics, and J_k includes the relevant astrophysics (see Ref. [76] for more details).

The velocity dependence of the annihilation cross-section

$$\langle \sigma v \rangle = a + bv^2 + \mathcal{O}(v^4), \tag{16}$$

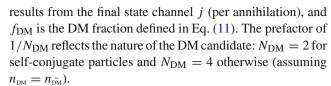
plays a strong role in the sensitivity of indirect detection searches to different models. If a=0, the leading-order term in the annihilation cross-section is proportional to v^2 (p-wave annihilation), and the low average DM velocities in the dwarf spheroidal galaxies will result in a suppression of the predicted gamma-ray signals, compared to velocity-independent s-wave annihilation (where $a \neq 0$). The two primary channels of annihilation are through the s-channel to a pair of quarks, and the t-channel to a pair of mediator particles.

In the case of scalar DM, annihilation to quarks is p-wave and annihilation to mediators is s-wave. When the latter channel is open ($m_{\rm DM} > m_{\rm M}$), it will dominate gamma-ray signals. The Dirac DM model has dominant s-wave annihilations to both quarks and mediators. Without vector couplings to DM or axial-vector quark couplings, the Majorana DM model's annihilation into quarks has no s-wave contribution. Like the scalar DM model, annihilation is s-wave to mediators when $m_{\rm DM} > m_{\rm M}$ [5]. Only s-wave contributions are large enough to impact searches towards dwarf spheroidals in the models that we consider, so we do not include the p-wave contributions in our gamma-ray flux predictions. The Dirac fermion is therefore the only one of our models that leads to significant indirect detection signals when $m_{\rm DM} < m_{\rm M}$.

The s-wave contribution gives a particle physics factor of

$$\Phi_{i} = \frac{f_{\rm DM}^{2}}{N_{\rm DM}} \sum_{j} \frac{(\sigma v)_{0,j}}{4\pi m_{_{\rm DM}}^{2}} \int_{\Delta E_{i}} dE \, \frac{dN_{\gamma,j}}{dE},\tag{17}$$

where $(\sigma v)_{0,j}$ denotes the zero-velocity limit of the cross-section for DM, $\bar{\rm DM} \to j$, $N_{\gamma,j}$ is the number of photons that



We use CalcHEP to compute the annihilation cross-sections for each model, using the GUM interface. Each annihilation channel can produce either primary or secondary photons; the yields $dN_{\gamma,j}/dE$ are provided by DarkBit based on tabulated Pythia runs provided by DarkSUSY.

The astrophysics factor J_k for each dwarf spheroidal galaxy k is given by the line-of-sight integral over the DM distribution, assuming an NFW DM halo profile and the solid angle Ω ,

$$J_k = \int_{\Delta\Omega_k} d\Omega \int_{\text{l.o.s.}} ds \, \rho_{\text{DM}}^2 \simeq D_k^{-2} \int d^3x \, \rho_{\text{DM}}^2, \tag{18}$$

where D_k is the distance to the galaxy. We use the Pass-8 combined analysis of 15 dwarf spheroidal galaxies performed by the *Fermi*-LAT Collaboration using 6 years of LAT data [66], computing the likelihood with the DarkBit interface to gamLike v1.0.1. The log-likelihood $\ln \mathcal{L}_{\rm exp}$ is constructed from the product $\Phi_i \cdot J_k$ summed over all targets and energy bins,

$$\ln \mathcal{L}_{\text{exp}} = \sum_{k=1}^{N_{\text{dSphs}}} \sum_{i=1}^{N_{\text{eBins}}} \ln \mathcal{L}_{ki} \left(\Phi_i \cdot J_k \right). \tag{19}$$

An additional likelihood contribution comes from treating the J_k factors of each dwarf spheroidal galaxy as nuisance parameters, giving $\ln \mathcal{L}_J = \sum_k \ln \mathcal{L}(J_k)$ [66,76]. The full likelihood, profiled over the J factors, is then given by

$$\ln \mathcal{L}_{\text{dSphs}}^{\text{prof.}} = \max_{\{J_k\}} \left(\ln \mathcal{L}_{\text{exp}} + \ln \mathcal{L}_J \right). \tag{20}$$

An alternative to dwarf spheroidal measurements is to look for evidence of DM annihilation in the centre of our Galaxy. Although *Fermi*-LAT Galactic Centre limits are not nearly as robust as those from dwarf spheroidal galaxies, the forthcoming Cherenkov Telescope Array (CTA) is expected to probe thermally-produced WIMPs up to particle masses of several TeV [83]. We briefly consider the future impact of CTA observations on the viable parameter space of our simplified models in Sect. 4.4.

3.4 Collider searches for WIMPs using monojet events

The simplified models defined in Sect. 2 allow for pair production of WIMPs in proton–proton collisions at the LHC. This process becomes visible if one of the incoming partons



Eur. Phys. J. C (2023) 83:249 Page 7 of 19 249

radiates a jet through initial state radiation, giving a potential signal of events with a single jet plus missing transverse energy (\rlap/E_T). In this study, we include CMS and ATLAS searches for monojet events based respectively on 137 fb⁻¹ [65] and 139 fb⁻¹ [64] of Run II data. We neglect other signatures such as monophoton events, which are known to give weaker constraints on our simplified models than monojet searches [84–86].

For a given parameter point of a simplified model, the key theory input to the monojet search likelihood for an LHC experiment is the set of predicted event yields in each bin of the missing transverse energy distribution. In each bin, the yield is given by

$$N = L \times \sigma \times (\epsilon A),\tag{21}$$

where L is the integrated luminosity, σ is the total production cross-section, and ϵA is the product of the efficiency and acceptance for passing the kinematic selections that define the analysis.

The quantity ϵA can be obtained by combining a Monte Carlo simulation of DM production with a simulation of the ATLAS/CMS detector. The standard approach to this in GAMBIT is to run the Pythia Monte Carlo generator at each point in the global fit to simulate events, followed by a fast detector simulation based on four-vector smearing with typical resolution functions [87]. The problem for monojet events, however, is that the expected signatures crucially depend on the ISR model used to simulated jet radiation in order to correctly predict the transverse missing energy distribution [88]. We have therefore performed a more detailed simulation using MadGraph aMC@NLO [89] (v3.1.1), interfaced to Pythia v8.3 [90] for parton showering and hadronization. We use the CKKW prescription to perform the matching between MadGraph and Pythia. We computed matrix elements for MadGraph starting from Universal FeynRules Output (UFO) files [91], generated with FeynRules [92] and employing a 5-flavour scheme. We used MadAnalysis 5 [93] to perform detector simulation and implement each of the ATLAS and CMS monojet analyses in order to compute ϵA . As this set of simulations is too computationally expensive to run during the global fit, we precomputed grids of the cross sections (σ) and ϵA factors for each LHC experiment in advance, and interpolated them at runtime using ColliderBit in order to obtain predicted LHC signal yields. We then fed the predicted yields to the likelihood functions contained in ColliderBit in order to obtain the final constraints.

Our interpolation grids were defined as follows:

mediator mass: 20 values, 50 GeV-10 TeV
 DM/mediator mass ratio: 31 values, 0.1-40
 quark-mediator coupling: 6 values, 0.01-1.0

- **DM-mediator couplings**: 7 values (each), 0.01–3.0.

We used the ratio of DM and mediator masses, rather than the masses themselves, so as to be able to include a higher density of points across the resonance region, where rapid changes in signal prediction occur. In order to avoid simulating points unnecessarily, we did not simulate parameter combinations that violate Eq. (6). We limit the DM mass/mediator mass ratio to 0.1, as below this one can safely extrapolate to small DM masses. After imposing the unitarity requirement on the grid points, the total numbers of points are 26040 (Scalar DM), 8880 (Majorana DM) and 62160 (Dirac DM).

The CMS analysis that we include has 66 exclusive signal regions. The Collaboration have published a covariance matrix that allows all of these to be used simultaneously in constructing the likelihood function. We use the "simplified likelihood" method [94], which approximates the full experimental likelihood function by a Poisson counting term convolved with a multi-dimensional Gaussian likelihood describing the correlated systematic uncertainties on the background predictions:

$$\mathcal{L}_{\text{CMS}}(s, \boldsymbol{\gamma}) = \prod_{i=1}^{66} \left[\frac{(s_i + b_i + \gamma_i)^{n_i} e^{-(s_i + b_i + \gamma_i)}}{n_i!} \right] \times \frac{1}{\sqrt{\det 2\pi \Sigma}} e^{-\frac{1}{2} \boldsymbol{\gamma}^T \boldsymbol{\Sigma}^{-1} \boldsymbol{\gamma}}.$$
 (22)

For each signal region i, the observed counts, expected signal and expected background yields are represented by n_i , s_i and b_i , respectively. The term γ_i quantifies the deviation from the nominal expected yields due to systematic uncertainties in signal region i. The set $\{\gamma_i\}$ thus gives 66 nuisance parameters in total for this particular analysis. The covariance matrix Σ provided by CMS encodes the correlations between the various γ_i factors. We supplement these by adding the signal yield uncertainties in quadrature along the diagonal. For every parameter point, we profile out the 66 γ_i parameters so that the final CMS likelihood is defined solely in terms of the simplified model signal estimates s:

$$\mathcal{L}_{\text{CMS}}(s) \equiv \mathcal{L}_{\text{CMS}}(s, \hat{\hat{\boldsymbol{\gamma}}}), \tag{23}$$

where $\hat{\hat{\gamma}}$ denotes the combination of background nuisance parameters resulting in the highest value of the likelihood for the given signal s.

The ATLAS analysis does not come with a published covariance matrix, nor with a published likelihood in the HistFactory format of Ref. [95]. The conservative course of action is therefore to calculate a likelihood using the signal region with the best expected sensitivity. To maximize the sensitivity of this procedure, we combine the three highest missing energy bins so that $E_T > 1000 \,\text{GeV}$ is the high-



249 Page 8 of 19 Eur. Phys. J. C (2023) 83:249

est bin in the analysis. This is justified by the fact that the systematic uncertainties in the background estimations for these bins (and hence their correlations) are negligible. The ATLAS likelihood is then given by

$$\mathcal{L}_{\text{ATLAS}}(s_i) \equiv \mathcal{L}_{\text{ATLAS}}(s_i, \hat{\gamma}_i), \tag{24}$$

where $\mathcal{L}_{ATLAS}(s_i, \hat{\gamma}_i)$ is the single-bin equivalent of Eq. (22), whilst i labels the signal region that would give the lowest likelihood in the case $n_i = b_i$.

Assuming that the ATLAS and CMS searches are independent, we then calculate a total log-likelihood for LHC monojet searches as $\ln \mathcal{L}_{LHC} = \ln \mathcal{L}_{CMS} + \ln \mathcal{L}_{ATLAS}$.

Note, however, that the choice of different ATLAS signal regions for different parameter points leads to a large variation in the effective likelihood normalisation between different parameter points. The standard ColliderBit solution is to instead set the LHC log-likelihood contribution to the total difference in log-likelihood between the signal and background-only (s=0) cases:

$$\Delta \ln \mathcal{L}_{LHC} = \ln \mathcal{L}_{LHC}(s) - \ln \mathcal{L}_{LHC}(s = 0). \tag{25}$$

Positive values of this quantity indicate that a DM model fits the observed data better than the background-only hypothesis. In cases where there are small excesses in the LHC data, this can lead to regions of the simplified model parameter space fitting the data better than other regions that might be indistinguishable from the SM. As our global fit results are presented as 1σ and 2σ confidence regions defined using the likelihood ratio $\mathcal{L}(\Theta)/\mathcal{L}(\Theta_{\text{best-fit}})$ around the best-fit parameters $\Theta_{\text{best-fit}}$, this can exclude parameter regions that exhibit only a little worse agreement with the data than the SM. Whilst this is of course the correct result in the case where one takes excesses at face value and attempts to fit them. it can also be instructive to consider LHC results under the conservative assumption that any excesses simply arise from statistical fluctuations rather than BSM physics. We therefore run separate scans for this latter case, where we "cap" the LHC likelihood as

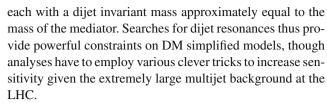
$$\Delta \ln \mathcal{L}_{LHC}^{cap}(s) = \min[\Delta \ln \mathcal{L}_{LHC}(s), \Delta \ln \mathcal{L}_{LHC}(s = \mathbf{0})]$$

$$= \min[\Delta \ln \mathcal{L}_{LHC}(s), 0]. \tag{26}$$

More detail on this procedure can be found in Ref. [96].

3.5 Collider searches for the mediator using dijet events

Because our simplified models explicitly include a mediator particle that interacts with SM quarks, it is possible for the LHC to produce a mediator that decays to quarks, rather than WIMPs. This should generate an excess of dijet events,



Assuming that a narrow width approximation holds, $\sigma(\mathrm{pp} \to V_{\mu} \to \mathrm{qq}) \approx \sigma(\mathrm{pp} \to V_{\mu}) \times BR(V_{\mu} \to \mathrm{qq})$. In this case, $\sigma \propto g_{\mathrm{q}}^2$, so we implement ATLAS and CMS dijet limits by appropriately scaling the published limits by the mediator-quark coupling and the branching ratio into quarks, following the same approach as Ref. [34]. We interpolate these published limits in m_{M} during our scans and select the most constraining search for a given mediator mass. This way, we are able to recast the published limits without using Monte Carlo simulation.

We then compare our results to the coupling upper limits $(g_{q,\text{excl}})$ provided by a broad range of LHC dijet searches [55–63], using a likelihood of the form

$$\ln \mathcal{L}_{\text{dijet}} = -2 \left(\frac{g_{\text{q,pred}}^4 \times BR(V_{\mu} \to \text{qq})^2}{g_{\text{q,excl}}^4} \right). \tag{27}$$

The factor of -2 arises because $g_{q,excl}$ is taken from the 95% confidence limit on the coupling provided by each analysis, corresponding to $\Delta \chi^2 = 4$. This produces coupling upper limits as shown in Fig. 1.

There is a high degree of variation with mediator mass in the limits presented from each analysis, due to the signal prediction moving in and out of different experimental analysis bins. The effect of these variations will not show up strongly in our later results, as we profile over the model couplings

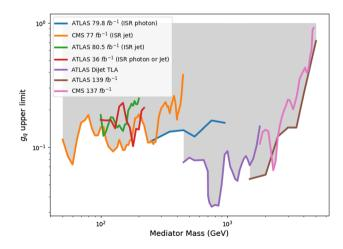


Fig. 1 Quark coupling upper limits from each dijet search included in our likelihood Eq. (27). For a given mediator mass, the 95% confidence dijet limit that we use in our likelihood is the one that is the most constraining (i.e. closest to the bottom of this plot)



Eur. Phys. J. C (2023) 83:249 Page 9 of 19 249

Table 3 Ranges scanned over for model and nuisance parameters

Parameters	Range
DM mass, $m_{\rm DM}$	[50, 10,000] GeV
Mediator mass, $m_{\rm M}$	[50, 10,000] GeV
Quark-mediator coupling, g_q	[0.01, 1.0]
Mediator-DM coupling (vector), $g_{\rm DM}^{\rm V}$	[0.01, 3.0]
Mediator-DM coupling (axial vector), $g_{\mathrm{DM}}^{\mathrm{A}}$	[0.01, 3.0]
Nuisance parameters	Value ($\pm 3\sigma$ range)
Local DM density, ρ_0	[0.2, 0.8] GeV cm ⁻³
Most probable speed, v_{peak}	$240(24)\mathrm{km}\mathrm{s}^{-1}$
Galactic escape speed, $v_{ m esc}$	$528(75)\mathrm{km}\mathrm{s}^{-1}$

The axial-vector coupling is present only in the Dirac fermion model. Hadronic input parameters are given at $\mu=2\,\mathrm{GeV}$

Table 4 Approximate best-fit points for each model

LHC	Relic density	Best fit $m_{\rm DM}$ (GeV)	Best fit m _M (GeV)	Best fit gq	Best fit $g_{\rm DM}^{\rm V}$	Best fit g_{DM}^{A}	$\Delta \ln \mathcal{L}$
Scalar DM							
Full	Upper limit	4965	10,000	0.0100	2.333	_	-0.019
Full	All DM	4532	9203	0.0101	0.825	_	-0.469
Dirac fermio	on DM						
Full	Upper limit	262	537	0.0301	0.0100	0.990	4.48
Capped	Upper limit	146	300	0.0108	0.0103	2.525	-0.089
Full	All DM	588	1320	0.0369	0.0100	0.754	0.881
Capped	All DM	3762	7744	0.0151	0.0118	0.536	-0.559
Majorana fe	rmion DM						
Full	Upper limit	50	114	0.0130	_	0.243	4.779
Capped	Upper limit	668	1400	0.0139	_	0.763	0.001
Full	All DM	69.1	166	0.0104	_	0.307	3.12
Capped	All DM	2423	5079	0.0279	-	0.125	-0.449

 $\Delta \ln \mathcal{L}$ values are defined as $\ln \mathcal{L} - \ln \mathcal{L}^{bg}$, where the background-only likelihood is detailed in Table 1

and the highest likelihood points will tend to be where dijet constraints are unconstraining.

3.6 Nuisance parameter likelihoods

The model parameters for each of our simplified models are supplemented by a series of nuisance parameters, which contribute to our astrophysical likelihoods. We give a complete list of nuisance parameters in Table 3.

Our treatment of the local DM density ρ_0 follows the default prescription in DarkBit, which assumes that ρ_0 is lognormally distributed with central value $\rho_0 = 0.40\,\mathrm{GeV\,cm^{-3}}$ and error $\sigma_{\rho_0} = 0.15\,\mathrm{GeV\,cm^{-3}}$. The asymmetric scan range for ρ_0 in Table 3 reflects this log-normal distribution. All other nuisance parameters are scanned over their 3σ range as provided in Table 3.

We treat the Milky Way halo in the same way as in our previous studies of Higgs portal and DM EFTs [80,97]. The DM

velocity follows a Maxwell-Boltzmann distribution, with uncertainties on the peak of the distribution and the Galactic escape velocity described by Gaussian likelihoods with $v_{\rm peak} = 240 \pm 8\,{\rm km\,s^{-1}}$ [98] and $v_{\rm esc} = 528 \pm 25\,{\rm km\,s^{-1}}$ (based on *Gaia* data [99]), respectively.

4 Results

We have performed comprehensive scans of each simplified model parameter space using the differential evolution sampler Diver v1.0.4 [100] with a population of 10,000 and a convergence threshold of 10^{-6} . We present results as profile likelihood maps in planes of the parameters and/or derived quantities. We carried out scans for the cases where the observed DM relic density is taken as an upper limit or as a two-sided measurement, and also for the cases where the LHC likelihood is capped or uncapped. This gives four com-



249 Page 10 of 19 Eur. Phys. J. C (2023) 83:249

binations of scans for each model. The parameter points with the highest likelihoods for each model are given in Table 4.

Table 3 outlines our complete list of parameters and their associated scan ranges. We do not consider models with large fine-tuning or large hierarchies between the different couplings, as this may be challenging to achieve when considering plausible UV embeddings of the simplified models. In order to equally explore each order of magnitude in the Lagrangian parameters, we sampled them using log-uniform priors. For nuisance parameters, we sampled using flat priors. We stress, however, that these 'prior' distributions play no formal role in the final statistical analysis of the profile likelihood maps that we present, but merely provide efficiently distributed starting guesses from which to hunt for best-fit points and map likelihood functions.

4.1 Scalar DM

Results from global scans of the scalar DM model are shown in Fig. 2. Any excesses present in the mono-jet likeli-

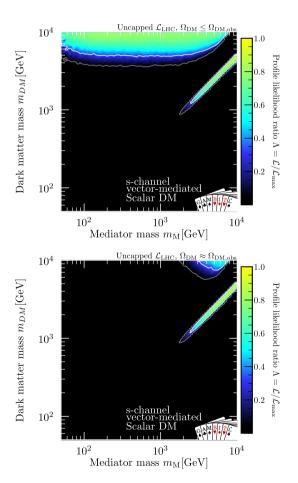


Fig. 2 Scalar DM profile likelihood, profiling over couplings. The observed relic density of DM is taken as an upper limit (top) or to consist entirely of the scalar DM candidate (bottom). 1σ and 2σ contours are shown in white and grey respectively

hoods can only be fitted by models that are already robustly excluded by other searches, so we do not show any results for this model based on the capped collider likelihood.

The results show two separate regions allowed at the 2σ level. The shape of the surviving parameter space is defined primarily by the relic abundance. The viable parameter space is split in two corresponding to the two DM annihilation channels, along the resonance for s-channel annihilation into a pair of quarks, and $m_{\rm DM} > m_{\rm M}$, where t-channel annihilation into a pair of mediators is possible. In regions either side of the diagonal resonance region, DM is overproduced and the model is inconsistent with relic density measurements. Highest likelihood points lie along the resonance, where $2m_{\rm DM} \approx m_{\rm M}$ and annihilation is enhanced, bringing the DM relic density down to or below the observed value. This region is most preferred toward the upper mass limits of the scan, where the best-fit point lies (see Table 4).

When requiring that the scalar DM candidate explains all of DM (Fig. 2), mediator masses up to approximately 2 TeV are excluded. Toward lower mediator masses the strength of the effective coupling used to calculate direct detection signals is increased. To escape direct detection bounds, the highest likelihood moves toward regions that underproduce the relic abundance. This can be seen clearly in Fig. 3, where we plot the relic density as a function of the mediator mass (left) and DM mass (right), in the scan where the model was allowed to underproduce the DM abundance. Whether the relic density is taken as an upper limit or a two-sided constraint, DM masses below approximately 1 TeV are excluded. This exclusion is, of course, dependent on the limits of the quark coupling g_q in the scan, and reducing this lower bound will expand the allowed region.

Direct detection limits give the lower bound on DM masses, along the resonance region in both scans and also when $m_{\rm DM} > m_{\rm M}$ in Fig. 2 (top) since these experiments are more constraining for lighter DM masses (provided that the mass is well above the energy threshold of the experiment). These experiments also drive the best-fit point towards the border of the scan, where the predicted signal decreases. Near the boundaries of the scan, this likelihood estimate is close enough to the zero signal likelihood that the magnitude of the profile likelihood ratios would not be noticeably changed by extending the scan limits to higher mediator masses.

Indirect detection limits give a slight preference to the region along the resonance. This is because when $m_{\rm DM} > m_{\rm M}$, t-channel annihilation of DM to mediator particles (and subsequent decays to SM products) would produce an observable effect on gamma-ray searches. This signal would be in weak tension with the absence of a positive detection thus far. This effect is reduced toward the lower mediator masses, as gamma ray predictions are scaled by the relic abundance which significantly underpredicts the DM abundance for lower $m_{\rm M}$.



Eur. Phys. J. C (2023) 83:249 Page 11 of 19 249

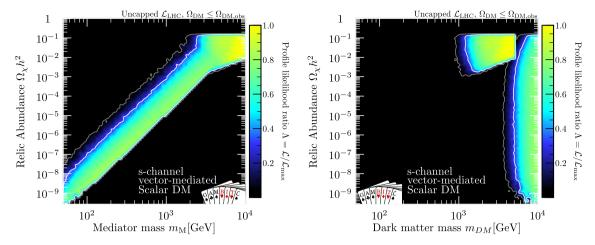


Fig. 3 Relic Density of the scalar DM model as a function of the mediator mass (left) and DM mass (right). The results are shown for the scan where the observed relic density of DM is allowed to exceed the abundance of the scalar DM candidate. 1σ and 2σ contours are shown in white and grey respectively

Dijet searches contribute by giving preference to models with lower quark couplings, but monojet searches do not have a strong influence on the overall profile likelihood at all.

Given that the likelihood is weakly dependent on the couplings, and dependent primarily on the ratio of the mediator and DM masses, a reasonable estimate for the number of effective degrees of freedom would be 1 or 2. We compute an approximate *p*-value of the best-fit likelihood against the background only scenario described in Table 1 whenever the background only scenario is preferred. At the best-fit point, for 1–2 effective degrees of freedom, the *p*-value is between 0.85 and 0.98 when allowing the scalar DM to underpredict the relic abundance, and between 0.33 and 0.63 when saturating the abundance. Neither of these are statistically distinct from the Standard Model.

4.2 Dirac fermion DM

The constraints on the Dirac fermion DM model are shown in Fig. 4. As with the scalar DM, a large portion of the non-excluded parameter space lies on the resonance region where $2m_{\rm DM} \approx m_{\rm M}$.

Excesses in the monojet collider searches are partially fit by the model. This leaves a highly-preferred region around a mediator mass of 500 GeV (Fig. 4, top left). In Fig. 5, we show the signal for the best-fit point that would contribute to the CMS monojet search [65]. The signal regions in this search are split into three years of data taking, with a strong difference between SM prediction and data in the last year. This difference is present in the simplified likelihood only, but was not present in their joint fit of control and signal regions. The model cannot entirely fit the 2018 excess without strongly over predicting the signal in the two other years. If these excesses are assumed to simply be statistical fluctu-

ations, and the monojet likelihood is capped (Fig. 4, right), then the surviving parameter space opens up.

For the sake of illustration, we also show the bounds from unitarity that apply to this model in the top right panel of Fig. 4. There is no strong preference toward the unitarity bound as the profile likelihood in this region is in fact very flat in $g_{\rm DM}^{\rm A}$ – a fact reflected in the range of best-fit couplings shown in Table 4.

Relic density limits have a strong influence on the exclusion contours, such that the allowed regions lie either on the resonance or, in the case where collider likelihoods are capped, where $m_{\rm DM} > m_{\rm M}$. The model overproduces DM below the resonance region, where $m_{\rm M} > 2m_{\rm DM}$. Requiring that the DM candidate constitute all of the observed DM excludes regions along the resonance where $m_{\rm DM} \lesssim$ 300 GeV and regions off the resonance where $m_{\rm M} \lesssim$ 600 GeV, where the model cannot escape direct detection bounds without underproducing the DM abundance. This shifts the best-fit point to higher masses around DM mass of 1300 GeV, and reduces the ability of the best fit to fit the monojet excesses. This suppression of the likelihood of the best fit (compared to that found when imposing the relic density as an upper limit) opens up some of the parameter space off resonance at the very limits of the 2σ region. For the results where we cap the collider likelihood, the best-fit likelihood is also reduced by requiring the DM abundance to be saturated, which broadens the surviving parameter space along the resonance region. Figure 6 shows that if the monojet excesses were explained by this model, rather than by statistical fluctuations in the experiments, this particle would not saturate the DM relic abundance. Additional DM candidates would be required to explain the observed relic abundance.

The combination of direct detection, relic abundance and unitarity constraints provide the shape of the off-resonance



249 Page 12 of 19 Eur. Phys. J. C (2023) 83:249

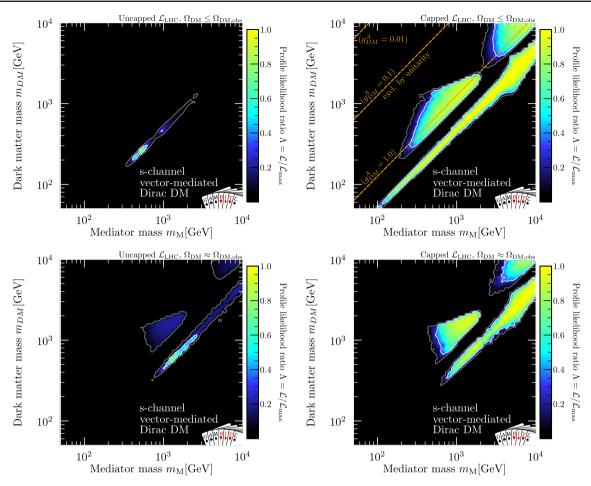
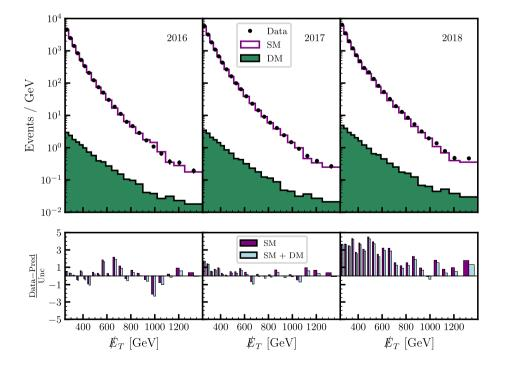


Fig. 4 Profile likelihood for the Dirac fermion DM model. The observed relic density of DM is taken as an upper limit (top) or to consist entirely of the Dirac DM candidate (bottom). The collider like-

lihood is either uncapped (left), or capped to prevent preference over the Standard Model (right). 1σ and 2σ contours are shown in white and grey respectively

Fig. 5 Missing energy spectra for the CMS monojet search. The SM background prediction (purple) and the observed event counts (black) are taken from Ref. [65]. The green distribution shows the signal prediction for the best-fit Dirac DM model. The bottom panel shows the residuals, defined as (data — prediction)/uncertainty for both the SM and the SM + DM predictions





Eur. Phys. J. C (2023) 83:249 Page 13 of 19 249

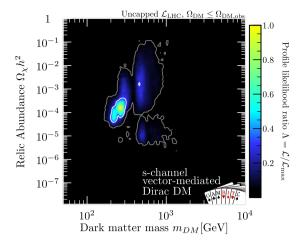
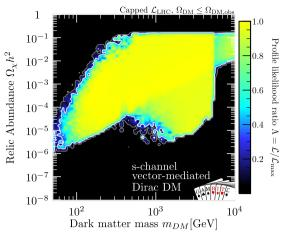


Fig. 6 Profile likelihood as a function of relic density of the Dirac fermion DM model, allowing the model to underproduce the relic abundance. The capped collider result is shown on the right. We do not show

region seen in the capped collider results (Fig. 4 right) and the uncapped collider results when requiring a saturated relic abundance (Fig. 4 bottom left). To avoid unitarity violation, the model is excluded for larger g_{DM}^A . This in turn may prevent sufficient annihilation and cause the predicted relic abundance to exceed the observed value. Direct detection experiments provide a lower bound on the mediator mass for a given DM mass and g_{DM}^{V} . Since the strength of the direct detection signals is primarily from the g_{DM}^{V} coupling, and the unitarity bound is from the $g_{\rm DM}^{\rm A}$ coupling, this shape in parameter space would differ in either the pure vector or pure axial-vector coupling cases (as studied in Ref. [34]). If the g_0 limit was lowered, this allowed region would expand such that the two off-resonance regions would become one. Indirect detection searches do not play a strong role in the overall exclusion contours for this model.

Since the model is preferred over the Standard Model when the collider likelihood is uncapped, we only calculate a *p*-value for the capped collider scans. At the best-fit point, for 1–2 effective degrees of freedom, the *p*-value is between 0.67 and 0.91 when allowing the Dirac fermion to underpredict the relic abundance, and between 0.29 and 0.57 when saturating the abundance. These are not statistically distinct from the Standard Model.

For the narrow width approximation to hold, the ratio of mediator decay width to mediator mass must remain low. Figure 7 shows that this ratio increases with higher mediator masses and lower DM masses. In the surviving parameter space of the scan, this ratio can reach at most roughly 0.4–0.5. As this is close to the limit that would prevent accurate recasting of dijet search limits, doubt could be raised about the validity of applying these limits. However, this occurs in regions where dijet limits are unconstraining. In all regions



the dependence on mediator mass as it does not differ greatly from the dependence on DM mass. 1σ and 2σ contours are shown in white and grey respectively

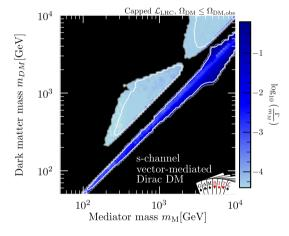


Fig. 7 Ratio of mediator decay width to mass for all regions allowed in Fig. 4 (top right)

where collider limits contribute noticeably, the model safely satisfies the narrow width approximation.

The results differ from those in Ref. [34] as we present combined fits of all 5 model parameters varying concurrently, whereas they separate the model into pure vector/axial-vector cases. We also allow the model to fit monojet excesses and give an overall preference over the Standard Model, where they do not. In this way, this study is complementary to [34] without presenting duplication of their results.

4.3 Majorana fermion DM

Results from global scans of the Majorana fermion DM model are shown in Fig. 8. Like the Dirac fermion model, there is a strong preference over the background along the



249 Page 14 of 19 Eur. Phys. J. C (2023) 83:249

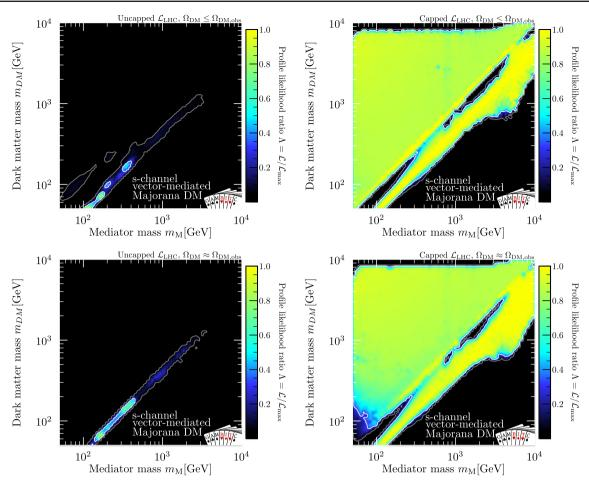


Fig. 8 Profile likelihood for the Majorana fermion DM model. The observed relic density of DM is taken as an upper limit (top) or a two-sided measurement that the model must match (bottom). The collider

likelihood is either uncapped (left), or capped to prevent preference over the Standard Model (right). 1σ and 2σ contours are shown in white and grey respectively

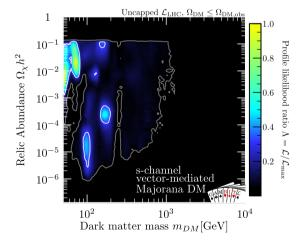
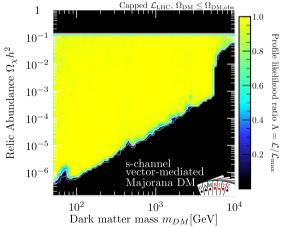


Fig. 9 Relic density of the Majorana fermion DM model, allowing the model to underproduce the relic abundance. Capped collider results are shown on the right. As with the Dirac model, we do not show the



dependence on mediator mass as it does not differ greatly from the dependence on DM mass. 1σ and 2σ contours are shown in white and grey respectively



Eur. Phys. J. C (2023) 83:249 Page 15 of 19 249

resonance. The collider excess is predominantly fit along the resonance region.

Figure 8 (right) shows how capping the collider likelihood expands the 2σ contours, with little exclusion when $m_{\rm DM} > m_{\rm M}$. The reason this region is much larger in the Majorana models compared to the Dirac model, is that the direct detection signals from axial-vector couplings are suppressed in the non-relativistic limit. The presence of vector couplings in the Dirac model give rise to strong enough direct detection signals such that this region is not allowed for the scanned coupling ranges, i.e. even with $g_{\rm DM}^{\rm V} = 0.01$.

As with the Dirac fermion and scalar models, relic density limits play a strong role in determining the shape of the allowed regions such that abundance measurements exclude regions with a high mediator mass and low DM mass. Figure 9 shows the relic abundance as a function of the DM mass. The best-fit point appears to under-predict the relic abundance, although there is little preference for the best-fit point over a region that saturates the abundance. Requiring that the DM candidate saturates the relic abundance, in Fig. 8 (bottom), shifts the location of the best-fit point slightly towards higher mediator/DM masses, however the capped collider results are very similar regardless of whether the abundance is saturated or not. The approximate p-value for 1–2 effective degrees of freedom is between 0.34 and 0.64 in the case of a saturated relic abundance and a capped collider likelihood. The best-fit points for the other three scans gave preferences over the Standard Model.

The preference for the resonance regions over the $m_{\rm DM} > m_{\rm M}$ region in the fits with capped $\mathcal{L}_{\rm LHC}$ is because in the latter region of parameter space, the gamma-ray flux is not negligible when the annihilation channel into mediators is open. This increase in the annihilation cross-section at late times is not matched by a drop in the relic density fraction, as p-wave annihilation dominates at early times. The result is that the Fermi-LAT likelihood gives a preference to regions where $m_{\rm DM} < m_{\rm M}$.

4.4 Future prospects

The upcoming Cherenkov Telescope Array (CTA) has the potential to probe the surviving parameter space of these models. Figure 10 shows the annihilation cross section, rescaled by the DM fraction (see Sect. 3.1 for details), overlayed with projections of the sensitivity after initial construction for the CTA experiment [83]. The scalar DM model may only be affected at the upper limits of DM masses in the scan, above 5 TeV. The strongest projected limits will occur for the Dirac fermion model. CTA would seem to have minimal impact on the Majorana model. All of the parameter space that would be constrained corresponds to the off-resonance regions, where $m_{\rm DM} > m_{\rm M}$.

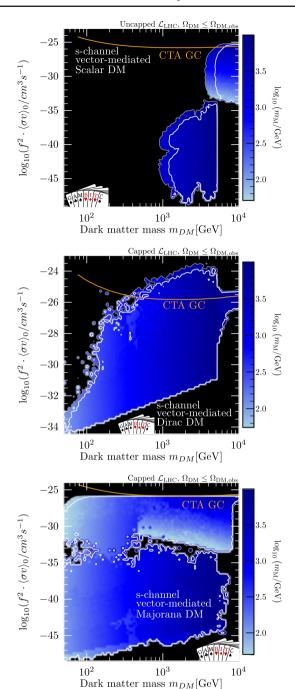


Fig. 10 Allowed parameter space as a function of the DM mass and rescaled annihilation cross section. Capped collider likelihoods are shown for Dirac (middle) and Majorana (bottom) DM as these are the least constraining. The non-capped likelihood is shown for the scalar DM model (top). The solid red line indicates the projected "initial construction" sensitivity of the Cherenkov Telescope Array (CTA) towards the Galactic Centre (GC). The contour is coloured to indicate the mediator mass that gives the highest likelihood for a given DM mass

We show the predicted number of signal events in DAR-WIN, a next-generation direct detection experiment [101], as a function of the DM mass in Fig. 11. Each model has the



249 Page 16 of 19 Eur. Phys. J. C (2023) 83:249

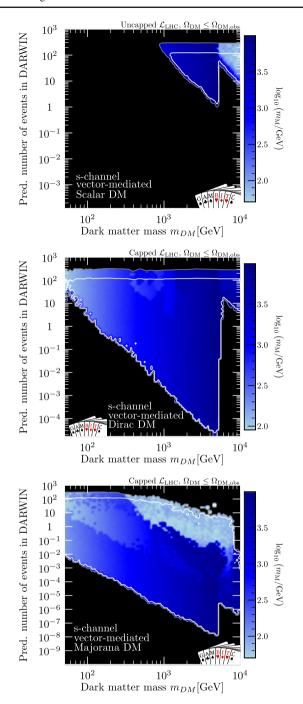


Fig. 11 Mediator mass as a function of the predicted number of signal events in the DARWIN experiment. Capped collider likelihoods are shown for Dirac (middle) and Majorana (bottom) DM as these are the least constraining. The non-capped likelihood is shown for the scalar DM model (top). The contour is coloured to indicate the mediator mass that gives the highest likelihood for a given DM mass

potential to produce tens or even more than a hundred events. DARWIN will therefore prove useful for constraining all the models that we consider here. This should strongly constrain both the scalar and Dirac fermion DM models, including much of the off-resonance regions. For the Majorana model, the DARWIN experiment may impact the lowest DM masses,

but much of the high mediator mass regions would remain untouched.

5 Conclusions

In this work we performed global scans with GAMBIT of three simplified DM models that interact with quarks via an s-channel vector mediator. We found that in the case of scalar DM, a great deal of parameter space with high DM mass and low mediator mass survives, provided that it does not constitute all of the observed relic abundance of DM. Requiring that the model saturates the relic abundance restricts the parameter space to lie either towards the upper mass bounds in this study, or along the region with resonant enhancement in the cross-section. Global constraints on Dirac fermion DM are driven by small excesses in monojet searches, which prefer DM masses of around 260 GeV and mediator masses of around 540 GeV. In these regions, the candidate could only constitute a subcomponent of the total relic abundance; requiring that it saturates the DM abundance raises the preferred region to mediator masses of roughly 1.3 TeV and DM masses of 580 GeV. Assuming that the collider excesses are only background fluctuations, we also perform scans where the LHC likelihood can only exclude the parameter regions that fit the data worse than the SM. We then see the parameter space open up much more, allowing regions with nonresonant production to survive. Similarly Majorana fermion DM also fits these monojet excesses, and can do so whilst saturating the DM relic abundance. For all of the simplified models that we studied, direct detection, dijet searches and relic abundance measurements provide complementary limits. A lower bound on the DM mass was found for the scalar and Dirac DM models from competing constraints from relic abundance and laboratory experiments, as was found for the EFT in Ref. [24]. This bound is strongly dependent on the scan limits on the couplings. We showed with projections for the CTA and DARWIN experiments that these will be capable of exploring some of the remaining parameter space of the scalar and Dirac fermion models. Also, improvements to dijet limits from Run 3 of the LHC should lower the upper bound on mediator-quark couplings, which will further restrict the surviving parameter space when combined with other constraints.

Acknowledgements We thank PRACE for awarding us access to Joliot-Curie at CEA. This project was also undertaken with assistance of resources and services from National Computational Infrastructure, which is supported by the Australian Government. This work was in part performed using the Cambridge Service for Data Driven Discovery (CSD3), part of which is operated by the University of Cambridge Research Computing on behalf of the STFC DiRAC HPC Facility (www.dirac.ac.uk). The DiRAC component of CSD3 was funded by BEIS capital funding via STFC capital Grants ST/P002307/1 and ST/R002452/1 and STFC operations grant ST/R00689X/1. DiRAC is



Eur. Phys. J. C (2023) 83:249 Page 17 of 19 249

part of the National e-Infrastructure. PS acknowledges funding support from the Australian Research Council under Future Fellowship FT190100814. TEG and FK were funded by the Deutsche Forschungsgemeinschaft (DFG) through the Emmy Noether Grant No. KA 4662/1-1 and Grant 396021762-TRR 257. This article made use of pippi v2.2 [102]. MJW is supported by the ARC Centre of Excellence for Dark Matter Particle Physics (CE200100008).

Data Availability Statement This manuscript has associated data in a data repository. [Authors' comment: This supplementary repository is provided by Zenodo (DOI: https://doi.org/10.5281/zenodo.7647893), and contains all input files, plotting scripts and data samples required to reproduce the results shown in this study.]

Open Access This article is licensed under a Creative Commons Attribution 4.0 International License, which permits use, sharing, adaptation, distribution and reproduction in any medium or format, as long as you give appropriate credit to the original author(s) and the source, provide a link to the Creative Commons licence, and indicate if changes were made. The images or other third party material in this article are included in the article's Creative Commons licence, unless indicated otherwise in a credit line to the material. If material is not included in the article's Creative Commons licence and your intended use is not permitted by statutory regulation or exceeds the permitted use, you will need to obtain permission directly from the copyright holder. To view a copy of this licence, visit http://creativecommons.org/licenses/by/4.0/.

Funded by SCOAP³. SCOAP³ supports the goals of the International Year of Basic Sciences for Sustainable Development.

References

- F. Zwicky, Die Rotverschiebung von extragalaktischen Nebeln. Helv. Phys. Acta 6, 110–127 (1933)
- D. Clowe, M. Bradač et al., A direct empirical proof of the existence of dark matter. ApJ 648, L109–L113 (2006). arXiv:astro-ph/0608407
- D.N. Spergel, R. Bean et al., Three-year Wilkinson Microwave Anisotropy Probe (WMAP) observations: implications for cosmology. ApJS 170, 377–408 (2007). arXiv:astro-ph/0603449
- B.W. Lee, S. Weinberg, Cosmological lower bound on heavy neutrino masses. Phys. Rev. Lett. 39, 165–168 (1977)
- G. Arcadi, M. Dutra et al., The waning of the WIMP? A review of models, searches, and constraints. Eur. Phys. J. C 78, 203 (2018). arXiv:1703.07364
- J. Goodman, M. Ibe et al., Gamma ray line constraints on effective theories of dark matter. Nucl. Phys. B 844, 55–68 (2011). arXiv:1009.0008
- M. Beltran, D. Hooper, E.W. Kolb, Z.C. Krusberg, Deducing the nature of dark matter from direct and indirect detection experiments in the absence of collider signatures of new physics. Phys. Rev. D 80, 043509 (2009). arXiv:0808.3384
- K. Cheung, P.-Y. Tseng, T.-C. Yuan, Gamma-ray constraints on effective interactions of the dark matter. JCAP 06, 023 (2011). arXiv:1104.5329
- R. Harnik, G.D. Kribs, An effective theory of Dirac dark matter. Phys. Rev. D 79, 095007 (2009). arXiv:0810.5557
- A. De Simone, A. Monin, A. Thamm, A. Urbano, On the effective operators for Dark Matter annihilations. JCAP 02, 039 (2013). arXiv:1301.1486
- C. Karwin, S. Murgia, T.M.P. Tait, T.A. Porter, P. Tanedo, Dark matter interpretation of the Fermi-LAT observation toward the Galactic Center. Phys. Rev. D 95, 103005 (2017). arXiv:1612.05687

 J. Fan, M. Reece, L.-T. Wang, Non-relativistic effective theory of dark matter direct detection. JCAP 1011, 042 (2010). arXiv:1008.1591

- P. Agrawal, Z. Chacko, C. Kilic, R.K. Mishra, A classification of dark matter candidates with primarily spin-dependent interactions with matter. (2010). arXiv:1003.1912
- A. Crivellin, U. Haisch, Dark matter direct detection constraints from gauge bosons loops. Phys. Rev. D 90, 115011 (2014). arXiv:1408.5046
- M. Hoferichter, P. Klos, J. Menéndez, A. Schwenk, Analysis strategies for general spin-independent WIMP-nucleus scattering. Phys. Rev. D 94, 063505 (2016). arXiv:1605.08043
- F. Kahlhoefer, S. Wild, Studying generalised dark matter interactions with extended halo-independent methods. JCAP 10, 032 (2016). arXiv:1607.04418
- O. Buchmueller, M.J. Dolan, C. McCabe, Beyond effective field theory for dark matter searches at the LHC. JHEP 01, 025 (2014). arXiv:1308.6799
- J. Abdallah et al., Simplified models for dark matter searches at the LHC. Phys. Dark Universe 9-10, 8–23 (2015). arXiv:1506.03116
- J. Abdallah et al., Simplified models for dark matter and missing energy searches at the LHC. (2014). arXiv:1409.2893
- S.A. Malik et al., Interplay and characterization of dark matter searches at colliders and in direct detection experiments. Phys. Dark Universe 9–10, 51–58 (2015). arXiv:1409.4075
- G. Busoni, A. De Simone, E. Morgante, A. Riotto, On the validity of the effective field theory for dark matter searches at the LHC. Phys. Lett. B 728, 412–421 (2014). arXiv:1307.2253
- G. Busoni, A. De Simone, J. Gramling, E. Morgante, A. Riotto, On the validity of the effective field theory for dark matter searches at the LHC, part II: complete analysis for the s-channel. JCAP 06, 060 (2014). arXiv:1402.1275
- 23. G. Busoni, A. De Simone, T. Jacques, E. Morgante, A. Riotto, On the validity of the effective field theory for dark matter searches at the LHC part III: analysis for the *t*-channel. JCAP **09**, 022 (2014). arXiv:1405.3101
- GAMBIT: P. Athron et al., Thermal WIMPs and the scale of new physics: global fits of Dirac dark matter effective field theories. Eur. Phys. J. C 81, 992 (2021). arXiv:2106.02056
- C. Arina, Impact of cosmological and astrophysical constraints on dark matter simplified models. Front. Astron. Space Sci. 5, 30 (2018). arXiv:1805.04290
- A. De Simone, T. Jacques, Simplified models vs. effective field theory approaches in dark matter searches. Eur. Phys. J. C 76, 367 (2016). arXiv:1603.08002
- A. Albert et al., Recommendations of the LHC Dark Matter Working Group: comparing LHC searches for dark matter mediators in visible and invisible decay channels and calculations of the thermal relic density. Phys. Dark Universe 26, 100377 (2019). arXiv:1703.05703
- A. Boveia et al., Recommendations on presenting LHC searches for missing transverse energy signals using simplified s-channel models of dark matter. Phys. Dark Universe 27, 100365 (2020). arXiv:1603.04156
- F. Kahlhoefer, Review of LHC dark matter searches. Int. J. Mod. Phys. A 32, 1730006 (2017). arXiv:1702.02430
- E. Morgante, Simplified dark matter models. Adv. High Energy Phys. 2018, 5012043 (2018). arXiv:1804.01245
- F. D'Eramo, B.J. Kavanagh, P. Panci, You can hide but you have to run: direct detection with vector mediators. JHEP 08, 111 (2016). arXiv:1605.04917
- L.M. Carpenter, R. Colburn, J. Goodman, T. Linden, Indirect detection constraints on s and t channel simplified models of dark matter. Phys. Rev. D 94, 055027 (2016). arXiv:1606.04138
- D. Abercrombie et al., Dark matter benchmark models for early LHC Run-2 searches: report of the ATLAS/CMS dark



249 Page 18 of 19 Eur. Phys. J. C (2023) 83:249

- matter forum. Phys. Dark Universe **26**, 100371 (2019). arXiv:1507.00966
- E. Bagnaschi et al., Global analysis of dark matter simplified models with leptophobic spin-one mediators using MasterCode. Eur. Phys. J. C 79, 895 (2019). arXiv:1905.00892
- GAMBIT Collaboration: P. Athron, C. Balázs et al., GAMBIT: the global and modular beyond-the-standard-model inference tool. Eur. Phys. J. C 77, 784 (2017). arXiv:1705.07908. Addendum in [103]
- GAMBIT Collaboration: S. Bloor, T.E. Gonzalo et al., The GAM-BIT universal model machine: from Lagrangians to likelihoods. Eur. Phys. J. C 81, 1103 (2021). arXiv:2107.00030
- GAMBIT Collaboration, Supplementary data: global fits of simplified models for dark matter with GAMBIT. I. Scalar and fermionic models with s-channel vector mediators, Zenodo (2022). https://doi.org/10.5281/zenodo.7647893
- C. Chang, P. Scott et al., Global fits of simplified models for dark matter with GAMBIT II. Vector dark matter with an s-channel vector mediator. (2022). arXiv:2209.13266
- M. Duerr, F. Kahlhoefer, K. Schmidt-Hoberg, T. Schwetz, S. Vogl, How to save the WIMP: global analysis of a dark matter model with two s-channel mediators. JHEP 09, 042 (2016). arXiv:1606.07609
- M. Duerr, P. Fileviez Perez, Theory for baryon number and dark matter at the LHC. Phys. Rev. D 91, 095001 (2015). arXiv:1409.8165
- 41. J. Ellis, M. Fairbairn, P. Tunney, Anomaly-free dark matter models are not so simple. JHEP **08**, 053 (2017). arXiv:1704.03850
- F. Kahlhoefer, K. Schmidt-Hoberg, T. Schwetz, S. Vogl, Implications of unitarity and gauge invariance for simplified dark matter models. JHEP 02, 016 (2016). arXiv:1510.02110
- 43. C. Boehm, P. Fayet, Scalar dark matter candidates. Nucl. Phys. B 683, 219–263 (2004). arXiv:hep-ph/0305261
- SuperCDMS: R. Agnese et al., New results from the search for low-mass weakly interacting massive particles with the CDMS low ionization threshold experiment. Phys. Rev. Lett. 116, 071301 (2016). arXiv:1509.02448
- CRESST: G. Angloher et al., Results on light dark matter particles with a low-threshold CRESST-II detector. Eur. Phys. J. C 76, 25 (2016). arXiv:1509.01515
- CRESST: A.H. Abdelhameed et al., First results from the CRESST-III low-mass dark matter program. Phys. Rev. D 100, 102002 (2019). arXiv:1904.00498
- DarkSide: P. Agnes et al., DarkSide-50 532-day dark matter search with low-radioactivity argon. Phys. Rev. D 98, 102006 (2018). arXiv:1802.07198
- LUX: D.S. Akerib et al., Results from a search for dark matter in the complete LUX exposure. Phys. Rev. Lett. 118, 021303 (2017). arXiv:1608.07648
- PICO: C. Amole et al., Dark matter search results from the PICO-60 C₃F₈ bubble chamber. Phys. Rev. Lett. 118, 251301 (2017). arXiv:1702.07666
- 50. PICO: C. Amole et al., Dark matter search results from the complete exposure of the PICO-60 C_3F_8 bubble chamber. Phys. Rev. D **100**, 022001 (2019). arXiv:1902.04031
- PandaX-II: A. Tan et al., Dark matter results from first 98.7 days of data from the PandaX-II experiment. Phys. Rev. Lett. 117, 121303 (2016). arXiv:1607.07400
- PandaX-II: X. Cui et al., Dark matter results from 54-ton-day exposure of PandaX-II experiment. Phys. Rev. Lett. 119, 181302 (2017). arXiv:1708.06917
- XENON: E. Aprile et al., Dark matter search results from a one ton-year exposure of XENON1T. Phys. Rev. Lett. 121, 111302 (2018). arXiv:1805.12562
- LZ: J. Aalbers et al., First dark matter search results from the LUX-ZEPLIN (LZ) experiment. (2022). arXiv:2207.03764

- 55. CMS: A.M. Sirunyan et al., Search for high mass dijet resonances with a new background prediction method in proton–proton collisions at $\sqrt{s} = 13$ TeV. JHEP **05**, 033 (2020). arXiv:1911.03947
- 56. ATLAS: G. Aad et al., Search for new resonances in mass distributions of jet pairs using 139 fb⁻¹ of pp collisions at $\sqrt{s} = 13$ TeV with the ATLAS detector. JHEP **03**, 145 (2020). arXiv:1910.08447
- 57. ATLAS: M. Aaboud et al., Search for low-mass dijet resonances using trigger-level jets with the ATLAS detector in pp collisions at $\sqrt{s}=13$ TeV. Phys. Rev. Lett. **121**, 081801 (2018). arXiv:1804.03496
- 58. CDF: T. Aaltonen et al., Search for new particles decaying into dijets in proton–antiproton collisions at $\sqrt{s} = 1.96$ TeV. Phys. Rev. D **79**, 112002 (2009), arXiv:0812.4036
- 59. ATLAS: M. Aaboud et al., Search for light resonances decaying to boosted quark pairs and produced in association with a photon or a jet in proton–proton collisions at $\sqrt{s} = 13$ TeV with the ATLAS detector. Phys. Lett. B **788**, 316–335 (2019). arXiv:1801.08769
- 60. ATLAS Collaboration, Search for boosted resonances decaying to two b-quarks and produced in association with a jet at \sqrt{s} = 13 TeV with the ATLAS detector. (2018). ATLAS-CONF-2018-052
- 61. CMS: A.M. Sirunyan et al., Search for low mass vector resonances decaying into quark–antiquark pairs in proton–proton collisions at $\sqrt{s}=13$ TeV. Phys. Rev. D **100**, 112007 (2019). arXiv:1909.04114
- 62. ATLAS: M. Aaboud et al., Search for low-mass resonances decaying into two jets and produced in association with a photon using pp collisions at $\sqrt{s}=13$ TeV with the ATLAS detector. Phys. Lett. B **795**, 56–75 (2019). arXiv:1901.10917
- 63. CMS: A.M. Sirunyan et al., Search for low-mass quark–antiquark resonances produced in association with a photon at $\sqrt{s} = 13$ TeV. Phys. Rev. Lett. **123**, 231803 (2019). arXiv:1905.10331
- 64. ATLAS: G. Aad et al., Search for new phenomena in events with an energetic jet and missing transverse momentum in pp collisions at $\sqrt{s}=13$ TeV with the ATLAS detector. Phys. Rev. D **103**(11), 112006 (2021). https://doi.org/10.1103/PhysRevD.103. 112006. arXiv:2102.10874
- 65. CMS Collaboration, Search for new particles in events with energetic jets and large missing transverse momentum in proton-proton collisions at $\sqrt{s}=13$ TeV. CMS-PAS-EXO-20-004 (2021)
- Fermi-LAT: M. Ackermann et al., Searching for dark matter annihilation from Milky Way dwarf spheroidal galaxies with six years of Fermi large area telescope data. Phys. Rev. Lett. 115, 231301 (2015). arXiv:1503.02641
- Planck: N. Aghanim et al., Planck 2018 results. VI. Cosmological parameters. Astron. Astrophys. 641, A6 (2020). arXiv:1807.06209
- 68. P. Gondolo, G. Gelmini, Cosmic abundances of stable particles: improved analysis. Nucl. Phys. A **360**, 145–179 (1991)
- T. Binder, T. Bringmann, M. Gustafsson, A. Hryczuk, Early kinetic decoupling of dark matter: when the standard way of calculating the thermal relic density fails. Phys. Rev. D 96, 115010 (2017). arXiv:1706.07433
- D.E. Kaplan, M.A. Luty, K.M. Zurek, Asymmetric dark matter. Phys. Rev. D 79, 115016 (2009). arXiv:0901.4117
- A. Pukhov, CalcHEP 2.3: MSSM, structure functions, event generation, batchs, and generation of matrix elements for other packages. (2014). arXiv:hep-ph/0412191
- A. Belyaev, N.D. Christensen, A. Pukhov, CalcHEP 3.4 for collider physics within and beyond the Standard Model. Comput. Phys. Commun. 184, 1729–1769 (2013). arXiv:1207.6082
- T. Bringmann, J. Edsjö, P. Gondolo, P. Ullio, L. Bergström, Dark-SUSY 6: an advanced tool to compute dark matter properties numerically. JCAP 1807, 033 (2018). arXiv:1802.03399



Eur. Phys. J. C (2023) 83:249 Page 19 of 19 249

 P. Gondolo, J. Edsjo et al., DarkSUSY: computing supersymmetric dark matter properties numerically. JCAP 0407, 008 (2004). arXiv:astro-ph/0406204

- A. Arbey, F. Mahmoudi, Dark matter and the early Universe: a review. Prog. Part. Nucl. Phys. 119, 103865 (2021). arXiv:2104.11488
- GAMBIT Dark Matter Workgroup: T. Bringmann, J. Conrad et al., DarkBit: a GAMBIT module for computing dark matter observables and likelihoods. Eur. Phys. J. C 77, 831 (2017). arXiv:1705.07920
- A.L. Fitzpatrick, W. Haxton, E. Katz, N. Lubbers, Y. Xu, The effective field theory of dark matter direct detection. JCAP 1302, 004 (2013). arXiv:1203.3542
- N. Anand, A.L. Fitzpatrick, W.C. Haxton, Weakly interacting massive particle-nucleus elastic scattering response. Phys. Rev. C 89, 065501 (2014). arXiv:1308.6288
- J.B. Dent, L.M. Krauss, J.L. Newstead, S. Sabharwal, General analysis of direct dark matter detection: from microphysics to observational signatures. Phys. Rev. D 92, 063515 (2015). arXiv:1505.03117
- GAMBIT Collaboration: P. Athron et al., Global analyses of Higgs portal singlet dark matter models using GAMBIT. Eur. Phys. J. C 79, 38 (2019). arXiv:1808.10465
- S. Baum, R. Catena, J. Conrad, K. Freese, M.B. Krauss, Determining dark matter properties with a XENONnT/LZ signal and LHC Run 3 monojet searches. Phys. Rev. D 97, 083002 (2018). arXiv:1709.06051
- T. Bringmann, C. Weniger, Gamma ray signals from dark matter: concepts, status and prospects. Phys. Dark Universe 1, 194–217 (2012). arXiv:1208.5481
- CTA: A. Acharyya et al., Sensitivity of the Cherenkov Telescope Array to a dark matter signal from the Galactic centre. JCAP 01, 057 (2021). arXiv:2007.16129
- M. Bauer, M. Klassen, V. Tenorth, Universal properties of pseudoscalar mediators in dark matter extensions of 2HDMs. JHEP 07, 107 (2018). arXiv:1712.06597
- N. Zhou, D. Berge, D. Whiteson, Mono-everything: combined limits on dark matter production at colliders from multiple final states. Phys. Rev. D 87, 095013 (2013). arXiv:1302.3619
- A.J. Brennan, M.F. McDonald, J. Gramling, T.D. Jacques, Collide and conquer: constraints on simplified dark matter models using Mono-X collider searches. JHEP 05, 112 (2016). arXiv:1603.01366
- GAMBIT Collider Workgroup: C. Balázs, A. Buckley et al., ColliderBit: a GAMBIT module for the calculation of high-energy collider observables and likelihoods. Eur. Phys. J. C 77, 795 (2017). arXiv:1705.07919

- M.R. Buckley, D. Feld, D. Goncalves, Scalar simplified models for dark matter. Phys. Rev. D 91, 015017 (2015). arXiv:1410.6497
- J. Alwall, M. Herquet, F. Maltoni, O. Mattelaer, T. Stelzer, Mad-Graph 5: going beyond. JHEP 06, 128 (2011). arXiv:1106.0522
- T. Sjostrand, S. Mrenna, P.Z. Skands, A brief introduction to PYTHIA 8.1. Comput. Phys. Commun. 178, 852–867 (2008). arXiv:0710.3820
- C. Degrande, C. Duhr et al., UFO—the universal FeynRules output. Comput. Phys. Commun. 183, 1201–1214 (2012). arXiv:1108.2040
- A. Alloul, N.D. Christensen, C. Degrande, C. Duhr, B. Fuks, FeynRules 2.0—a complete toolbox for tree-level phenomenology. Comput. Phys. Commun. 185, 2250–2300 (2014). arXiv:1310.1921
- 93. E. Conte, B. Fuks, G. Serret, MadAnalysis 5, a user-friendly framework for collider phenomenology. Comput. Phys. Commun. **184**, 222–256 (2013). arXiv:1206.1599
- 94. CMS Collaboration, Simplified likelihood for the re-interpretation of public CMS results. CMS-NOTE-2017-001 (2017)
- ATLAS Collaboration, Reproducing searches for new physics with the ATLAS experiment through publication of full statistical likelihoods. (2019). Report Number: ATL-PHYS-PUB-2019-029
- GAMBIT Collaboration: P. Athron et al., Combined collider constraints on neutralinos and charginos. Eur. Phys. J. C 79, 395 (2019). arXiv:1809.02097
- GAMBIT: P. Athron et al., Thermal WIMPs and the scale of new physics: global fits of Dirac dark matter effective field theories. Eur. Phys. J. C 81, 992 (2021). arXiv:2106.02056
- M.J. Reid et al., Trigonometric parallaxes of high mass star forming regions: the structure and kinematics of the Milky Way. Astrophys. J. 783, 130 (2014). arXiv:1401.5377
- A.J. Deason, A. Fattahi et al., The local high-velocity tail and the galactic escape speed. MNRAS 485, 3514–3526 (2019). arXiv:1901.02016
- GAMBIT Scanner Workgroup: G.D. Martinez, J. McKay et al., Comparison of statistical sampling methods with ScannerBit, the GAMBIT scanning module. Eur. Phys. J. C 77, 761 (2017). arXiv:1705.07959
- DARWIN: J. Aalbers et al., DARWIN: towards the ultimate dark matter detector. JCAP 1611, 017 (2016). arXiv:1606.07001
- P. Scott, Pippi—painless parsing, post-processing and plotting of posterior and likelihood samples. Eur. Phys. J. Plus 127, 138 (2012). arXiv:1206.2245
- 103. GAMBIT Collaboration: P. Athron, C. Balázs et al., GAMBIT: the global and modular beyond-the-standard-model inference tool. Addendum for GAMBIT 1.1: Mathematica backends, SUSYHD interface and updated likelihoods. Eur. Phys. J. C 78, 98 (2018). arXiv:1705.07908. Addendum to [35]

