



Generalized Beta Models and Population Growth: So Many Routes to Chaos

M. Fátima Brilhante ^{1,2}, M. Ivette Gomes ^{2,3,4,*}, Sandra Mendonça ^{2,5}, Dinis Pestana ^{2,3,4} and Pedro Pestana ^{6,7}

- ¹ Departamento de Matemática e Estatística, Faculdade de Ciências e Tecnologia, Universidade dos Açores, Rua da Mãe de Deus, 9500-321 Ponta Delgada, Portugal
- ² Centro de Estatística e Aplicações, Universidade de Lisboa, Campo Grande, 1749-016 Lisboa, Portugal
- ³ Departamento de Estatística e Investigação Operacional, Faculdade de Ciências, Universidade de Lisboa, Campo Grande, 1749-016 Lisboa, Portugal
- ⁴ Instituto de Investigação Científica Bento da Rocha Cabral, Calçada Bento da Rocha Cabral 14, 1250-012 Lisboa, Portugal
- ⁵ Departamento de Matemática—FCEE, Campus Universitário da Penteada, Universidade da Madeira, 9020-105 Funchal, Portugal
- ⁶ Departamento de Ciências e Tecnologia, Universidade Aberta, Rua Almirante Barroso 38, 1000-013 Lisboa, Portugal
- ⁷ Centro de Investigação em Ciência e Tecnologia das Artes, Rua de Diogo Botelho 1327, 4169-005 Porto, Portugal
- * Correspondence: ivette.gomes@fc.ul.pt

Abstract: Logistic and Gompertz growth equations are the usual choice to model sustainable growth and immoderate growth causing depletion of resources, respectively. Observing that the logistic distribution is geo-max-stable and the Gompertz function is proportional to the Gumbel max-stable distribution, we investigate other models proportional to either geo-max-stable distributions (log-logistic and backward log-logistic) or to other max-stable distributions (Fréchet or max-Weibull). We show that the former arise when in the hyper-logistic Blumberg equation, connected to the Beta (p, q) function, we use fractional exponents $p - 1 = 1 \pm 1/\alpha$ and $q - 1 = 1 \pm 1/\alpha$, and the latter when in the hyper-Gompertz-Turner equation, the exponents of the logarithmic factor are real and eventually fractional. The use of a BetaBoop function establishes interesting connections to Probability Theory, Riemann–Liouville's fractional integrals, higher-order monotonicity and convexity and generalized unimodality, and the logistic map paradigm inspires the investigation of the dynamics of the hyper-logistic and hyper-Gompertz maps.

Keywords: Beta and BetaBoop; extreme and geo-extreme distributions; fractional calculus; generalized convexity and unimodality; hyper-logistic and hyper-Gompertz growth; nonlinear maps

1. Introduction

Forecasting the size of populations is essential for resource management, either in demographic studies, for instance, applied to the dynamics of overlapping generations and the equilibrium needed to preserve social security (de la Croix and Michel [1]; Michel et Wigniolle [2]), forestry (Yang et al. [3]; Payandeh and Wang [4]), Life Sciences and Medicine (Laird [5]; Laird et al. [6]; Norton et al. [7]; Bajzer [8]; Waliszewski et al. [9,10]; Waliszewski and Konarski [11–13]; Molski and Konarski, [14], and many others), and growth modeling (Tjørve and Tjørve [15], and references therein).

Most natural populations, after an initial period of exponential expansion followed by an almost linear growth, reach a stable sustainable growth status, for which the logistic function provides a good fit. There are, however, populations whose expansion is immoderate, for instance, the growth of cancer tumor cells, or the spread of epidemics, with the depletion of resources eventually causing ultimate extinction. The most widely



Citation: Brilhante, M.F.; Gomes, M.I.; Mendonça, S.; Pestana, D.; Pestana, P. Generalized Beta Models and Population Growth: So Many Routes to Chaos. *Fractal Fract.* 2023, 7, 194. https://doi.org/10.3390/ fractalfract7020194

Academic Editor: Ricardo Almeida

Received: 9 January 2023 Revised: 6 February 2023 Accepted: 10 February 2023 Published: 15 February 2023



Copyright: © 2023 by the authors. Licensee MDPI, Basel, Switzerland. This article is an open access article distributed under the terms and conditions of the Creative Commons Attribution (CC BY) license (https:// creativecommons.org/licenses/by/ 4.0/). used mathematical models to depict those frameworks are the Verhulst logistic and the Gompertz (Gumbel) population dynamics equations.

The main purpose of this review is to bring together different areas of Mathematics to explore the relevance of some forms of extreme growth. After showing that the widely used logistic and Gompertz models, sketched below, are connected to geo-max-stable (GMS) and to max-stable (MS) extreme value (EV) distributions, we use fractional exponents in the extensions due to Blumberg [16] and to Turner et al. [17,18] to explicit other forms of extreme growth and the dynamics of their associated hyper-logistic and hyper-Gompertz maps.

Important issues to achieve that main purpose are briefly stated next. In Section 2, it is provided an overview of BetaBoop functions,

$$G_{p,q,\Phi,\Psi}(x) = x^{p-1}(1-x)^{q-1} [-\ln(1-x)]^{\Phi-1} (-\ln x)^{\Psi-1} \mathbb{I}_{(0,1)}(x),$$
(1)

for $p, q, \Phi, \Psi > 0$ such that $\int_0^1 G_{p,q,\Phi,\Psi}(x) dx < \infty$ (see Appendix A). We discuss in detail the expansion role played by the factors x^{p-1} and $[-\ln(1-x)]^{\Phi-1}$, the compression role played by the factors $(1-x)^{q-1}$ and $(-\ln x)^{\Psi-1}$, and the connection of $G_{p,2,1,1}$ and of $G_{p,1,1,2}$ to power laws, which are relevant for understanding the connection of hyper-logistic and hyper-Gompertz differential equations (DEs) to several extreme growth models.

BetaBoop functions and BetaBoop random variables (RVs) were initially introduced in Brilhante et al. [19], and their relevance in the investigation of forms of extreme growth has been carried out in Brilhante et al. [20,21] and in Gomes et al. [22].

In Section 3, a description of the unifying role of BetaBoop functions in important issues of fractional calculus, such as the Riemann–Liouville integral, generalized monotonicity, convexity and unimodality, and issues in Probability Theory such as the existence of non-normal/non-Cauchy additive stable laws, is performed. In Section 4, a preliminary discussion of logistic and of Gompertz growth and of the nonlinear maps arising from the Verhulst and from the Gompertz DEs, and a brief sketch of Blumberg hyper-logistic and of Turner hyper-Gompertz growth models is put forward. Section 5 is a brief sketch of max-stability and of geo-max-stability, highlighting the fact that the classical logistic growth and the Gompertz growth are closely related to probabilistic EV models. In Section 6, a general theory of growth with EV contours is discussed. Section 1.3 is a more detailed description of the review organization, and the introductory paragraph of Section 6 further highlights the purposes and most relevant topics discussed.

1.1. From Fibonacci Unbound Growth to Verhulst Sustainable Logistic Growth and Gompertz Extreme Growth

Fibonacci (c. 1170–c. 1250) in his *Liber Abaci* presented the first mathematical model for population growth. From rather crude assumptions, his model for the progeny of an initial couple of rabbits is the sequence of Fibonacci's numbers $\{F_n\}_{n \in \mathbb{N}}$ starting with $\{0, 1\}$ such that $F_{n+2} = F_n + F_{n+1}$. Using generating functions, it is easy to obtain Binet's formula $F_n = \frac{(1+\sqrt{5})^n - (1-\sqrt{5})^n}{2^n \sqrt{5}}$.

The main drawback of Fibonacci's model is the fact that the population will ultimately be infinite (curiously, von Foerster et al. [23] predicted that on Doomsday: Friday, 13 November, A.D. 2026, the human population will become infinite).

Denote by N(t) a population's size at time t. Imposing some natural regularity conditions on N(t), namely that $\frac{d}{dt}N(t) = \sum_{k=1}^{\infty} A_k [N(t)]^k$, Verhulst [24–26] used the second-order approximation $\frac{d}{dt}N(t) = A_1N(t) + A_2[N(t)]^2$, with $A_1 > 0$ and $A_2 < 0$, which can be rewritten as

Verhulst equation:
$$\frac{\mathrm{d}}{\mathrm{d}t}N(t) = rN(t)\left[1 - \frac{N(t)}{K}\right].$$
 (2)

When modeling natural breeding populations, r > 0 is the Malthusian instantaneous growth rate parameter, and the carrying capacity K > 0 is the equilibrium limit size of the

population. This logistic Verhulst equation is more realistic to model sustainable growth: as long as abundant resources allow, there is an initial period of exponential growth, which is followed by more moderate approximately linear growth. Finally, the limitation of natural resources (or success of predators or of competing species) enforces very moderate growth, maintaining the population size and consumption of resources in sustainable equilibrium.

It has been a shock when May [27] published a short note on the very complicated dynamics of the nonlinear map $x_{n+1} = r x_n (1 - x_n)$ resulting from the logistic DE by using Euler's algorithm to obtain a lattice approximating the difference equation to the DE in (2). The far-fetched idea of solving a straightforward quadratic equation using the fixed point method has been the root of explosive theoretical developments in the fields of self-similarity, fractals, chaos, and inspired far-reaching consequences in the applications of Mathematics to many scientific fields. Although some skeptics such as Dubois [28] claimed that "*the chaos emerging from the so-called chaos map is [not] due to [...] fundamental biological properties*", Waliszewski and co-workers and many others insisted on biological examples of fractals, even within our body, such as the growth of cancer tumors, the lungs' fractal geometry, or the fractal circulatory branching network, where blood vessels branch and branch down to the width of a capillary, see Lorthois and Cassot [29]. Consequently, a sketch of the dynamics of maps tied to extremal distributions has been considered.

Not all growth is sustainable, and in the Gompertz model (Laird [5]; Laird et al. [6]; Norton et al. [7]; Bajzer [8]; Waliszewski et al. [9,10]; Waliszewski and Konarski [11–13]; Molski and Konarski, [14]; Tjørve and Tjørve [15])

Gompertz DE:
$$\frac{\mathrm{d}}{\mathrm{d}t}N(t) = r N(t) \left[-\ln\left(\frac{N(t)}{K}\right) \right],$$
 (3)

the retroaction factor $-\ln\left(\frac{N(t)}{K}\right)$ is weaker than the retroaction factor $1 - \frac{N(t)}{K}$ in the Verhulst equation. In fact, as $-\ln\left(\frac{N(t)}{K}\right) = \sum_{n=1}^{\infty} \frac{\left[1 - \frac{N(t)}{K}\right]^n}{n}$, we can consider that the Verhulst model is a first-order approximation of the Gompertz model, partially eliminating moderation exerted by the retroaction factor $-\ln\left(\frac{N(t)}{K}\right)$. As a consequence, population growth is steeper, and the Gompertz model is appropriate for non-sustainable growth, namely cells in cancer tumors.

Observe that the normalized Gompertz function is the Gumbel distribution of maxima; on the other hand, the normalized logistic function is the logistic distribution, the geomaxima distribution in geometrically thinned sequences, see Section 5.

Arguably, in evolutionary terms, populations tend to grow as much as resources in their ecological niches and competition allow, although it is expectable that the stationary saturation level $\frac{N(t)}{K}$ is attained at different speeds. Our aim is to describe models having other extremal characteristics, namely finding the exponents in the natural generalizations of the Verhulst and of the Gompertz Equations (2) and (3), namely in the Blumberg [16] hyper-logistic model

Blumberg DE:
$$\frac{d}{dt} N(t) = r [N(t)]^{p-1} \left[1 - \frac{N(t)}{K} \right]^{q-1}$$
, (4)

in the Turner et al. hyper-Gompertz model

Turner DE:
$$\frac{\mathrm{d}}{\mathrm{d}t}N(t) = r\left[N(t)\right]^{p-1}\left[-\ln\left(\frac{N(t)}{K}\right)\right]^{\Psi-1}$$
(5)

and in the modified hyper-Gompertz model considered in Brilhante et al. [20]

modified Turner DE:
$$\frac{\mathrm{d}}{\mathrm{d}t}N(t) = r\left[1 - N(t)\right]^{q-1} \left[-\ln\left(1 - \frac{N(t)}{K}\right)\right]^{\Phi-1}, \quad (6)$$

whose solutions are proportional to EV probability distributions.

In Equations (2)–(6), the factors $[N(t)]^{p-1}$ and $\left[-\ln\left(1-\frac{N(t)}{K}\right)\right]^{\Phi-1}$ intervene in growth rate expansion, while the retroaction factors $[1-N(t)]^{q-1}$ and $\left[-\ln\left(\frac{N(t)}{K}\right)\right]^{\Psi-1}$ account for moderation of growth rate due to resource limitations. This will be analyzed in depth via their connection to the BetaBoop family of functions defined in (1) and the expansions in power laws in Section 2.1.

1.2. BetaBoop Functions

The unifying tools in our research is the family of BetaBoop functions in (1) and the RVs $X_{p,q,\Phi,\Psi} \frown$ BetaBoop(p,q,Φ,Ψ) with probability density function (PDF)

$$f_{p,q,\Phi,\Psi}(x) = \frac{G_{p,q,\Phi,\Psi}(x)}{\int_0^1 G_{p,q,\Phi,\Psi}(x) \,\mathrm{d}x}$$
(7)

for p, q, Φ, Ψ such that $\int_0^1 G_{p,q,\Phi,\Psi}(t) dt < \infty$, see a sufficient condition in Appendix A.

Why BetaBoop? The immediate reason is that the Beta(p, q) family of PDFs

$$f_{p,q}(x) = f_{X_{p,q,1,1}}(x) = \frac{1}{B(p,q)} x^{p-1} (1-x)^{q-1} \mathbb{I}_{(0,1)}(x), \quad p,q > 0,$$
(8)

where $B(p,q) = \int_0^1 x^{p-1}(1-x)^{q-1} dx$, p,q > 0, is the Beta function or Euler's integral of the first kind, which can be expressed in terms of the Gamma function or Euler's integral of the second kind, $\Gamma(\alpha) = \int_0^\infty x^{\alpha-1} e^{-x} dx$, $\alpha > 0$, namely $B(p,q) = \frac{\Gamma(p) \Gamma(q)}{\Gamma(p+q)}$, is a subfamily of the broader family of BetaBoop PDFs in (7) ($f_{p,q}(x) = f_{p,q,1,1}(x)$), and the ultimate and more serious reason is that we love Betty Boop. As *vox populi* says, "good girls go to Heaven, Betty Boop goes everywhere", so we expect BetaBoops to lead us everywhere—namely, fractional calculus and generalized monotonicity, convexity and unimodality in Section 3, the logistic and the Gompertz population models and associated maps in Section 4; Richards [30], Blumberg [16], and Turner et al. [18] population models, the hyper-logistic and the hyper-Gompertz maps, and population models connected to EV and geo-EV laws in Section 6. In fact, the logistic parabola $G_{2,2,1,1}(x)$ is an inspiring connection between the logistic map and BetaBoop PDFs (in this case, the middle $U_{2:3}$ order statistic (OS) of three independent standard Uniform RVs). For general information on the Gamma and on the Beta functions, see Whittaker and Watson [31] and Erdélyi et al. [32].

1.3. Review Organization

An appropriate starting point is the standard uniform RV, $U \frown \text{Uniform}(0,1)$, with PDF $f_U(x) = f_{1,1,1,1}(x) = 1 \mathbb{I}_{(0,1)}(x)$. As it models ideal equiprobability, it does not seem useful for taking decisions on competing risks, and a very naïve view is that it is solely a simple pedagogical example for illustrating basic concepts on continuous univariate distributions theory. A deeper insight, however, shows that it is central in Probability Theory, namely since Borel [33] used the fact that

$$U \stackrel{\mathrm{d}}{=} \sum_{k=1}^{\infty} \frac{X_k}{2^k}$$
, where $X_k \frown$ Bernoulli $\left(\frac{1}{2}\right)$, i.e., $X_k = \begin{cases} 0 & 1\\ 1/2 & 1/2 \end{cases}$,

to provide a rigorous construction of continuous probability, and under very mild conditions, denoting F_X , the cumulative distribution function (CDF) of the RV X, $F_X(X) \frown$ Uniform(0,1), and therefore, $F_X^{\leftarrow}(U) \stackrel{d}{=} X \frown F_X$, where $F_X^{\leftarrow}(y) = \inf\{x : F_X(x) \ge y\}$ is the generalized inverse function of F_X . This has been a landmark for X-random numbers generation and computational statistics, and as $1 - U \frown$ Uniform(0,1), antithetic random numbers can be simultaneously generated. When a closed form of the CDF F_X does not exist, as it is the case of the standard $Z \frown$ Gaussian(0,1) RV, useful workarounds as the Box–Muller algorithm (Box and Muller [34]) transforming a random pair (U_1, U_2) of independent standard uniform RVs in a random pair (Z_1, Z_2) of independent standard Gaussian RVs are used to construct pseudo-random numbers sequences. Observe also that if $X \frown F_X$ and $Y \frown F_Y$, $F_Y^{\leftarrow}[F_X(X)] \stackrel{d}{=} Y$. For thorough information on the Uniform RV, consult Johnson et al. [35], pp. 276–321.

In Section 2, we present some complementary information on uniform related RVs, and namely, an overview of the many instances of BetaBoop variables. Further, we show that the BetaBoop(p, n, 1, 1), $n \in \mathbb{N}$, and the BetaBoop(p, 1, 1, 2) RVs are signed mixtures of positive power RVs, causing an interplay of expansion and contraction in their associated nonlinear maps, as indicated below.

Section 3 deals with $G_{1,\alpha,1,1}$ in fractional calculus and in higher-order monotonicity and convexity (Hadjisavvas et al. [36]), and some consequences in Probability Theory, namely the definition of generalized unimodality and in refinements of Pólya's class of characteristic functions. Further, $X_{1,\alpha,1,1}^{1/\xi}$ is the Kumaraswamy RV with positive parameters

characteristic functions. Further, $X_{1,\alpha,1,1}^{1/\xi}$ is the Kumaraswamy RV with positive parameters ξ and α (Kumaraswamy, [37]), whose CDF is $F(x) = \begin{cases} 0 & x < 0\\ 1 - (1 - x^{\xi})^{\alpha} & 0 \le x < 1\\ 1 & x \ge 1 \end{cases}$

Section 4 is a preliminary presentation of two iconic population growth models, the Verhulst logistic model and the Gompertz model, and of their lattice counterparts, the logistic map $x_{n+1} = r x_n (1 - x_n) = r G_{2,2,1,1}(x_n)$ and the Gompertz map $x_{n+1} = r x_n (-\ln x_n) = r G_{2,1,2}(x_n)$. As 1 - x is the first-order truncation of $-\ln x$, we can view the logistic model as a first-order approximation of the Gompertz model. Hyper-logistic maps $x_{n+1} = r G_{p,q,1,1}(x_n)$ and hyper-Gompertz maps $x_{n+1} = r G_{p,1,1,\Psi}(x_n)$ are natural extensions, and for appropriate values of the parameters, they are connected with Blumberg [16] and with Turner et al. [17,18] DE population models, respectively.

Section 5 is a brief sketch of extreme value theory (EVT). Aside from the classical independent, identically distributed (IID) framework, we include a brief description of Rachev and Resnick [38] GMS laws. The logistic model is a GMS law in the geometrically thinned framework, and the normalized Gompertz model is the Gumbel CDF of maxima of whole sequences, and the widespread use of those models seems to indicate that dominant species, or cells, have a tendency to grow as much as resources allow. This is further investigated in Section 6, in connection with modeling (linear or logarithmic) of the population growth rate. It is obvious that the Gumbel law dominates the logistic law—as expected when we recall the retroaction factor in the logistic and in the Gompertz maps. The Gompertz model is thus quite successful as a model of immoderate growth of cancerous tumor cells.

The goal of Section 6 is to discuss in depth population models, dealing both with the continuous differential definition and with their recurrence lattice discretization. In Section 6.1, starting from the Tsoularis and Wallace [39] "generalized logistic" encyclopaedic description of population models, we focus on the Blumberg [16] and Turner et al. [17,18] hyper-logistic and hyper-Gompertz models. The logistic paradigm in Section 6.2 serves as guideline for the presentation of those extensions, and the Schwarzian derivative (Singer [40]; Guckenheimer [41]) together with Sharkovskii [42] and Li and Yorke [43] results on period-3 orbits are the basis for the investigation of hyper-logistic and hyper-Gompertz maps. Further, in Section 6.3, we investigate population models tied to other extreme and geo-extreme laws. Finally, in Section 6.4, we discuss Dubois' [28,44] incursive alternative $x_{n+1} = \frac{r x_n}{1+r x_n}$ to the classical logistic map, and his claim that May's [27] "simple mathematical models with very complicated dynamics" result from instabilities of the Euler algorithm.

In the final discussion, Section 7, we indicate some open problems deserving research. Appendix A establishes the existence of $X_{p,q,\Phi,\Psi} \frown$ BetaBoop (p,q,Φ,Ψ) when min $\{p,q\}$ $+ \max{\Phi, \Psi} > 1$. Appendix B sketches some details on the geo-EVT connected solutions for appropriate parameters of Blumberg's differential population models (4), and Appendix C analyzes the max-EVT-connected solutions for appropriate parameters of Turner's differential population models (5) and the min-EVT-connected solutions for appropriate parameters of modified Turner's differential population models (6).

2. From Uniforms to BetaBoops—An Overview

Let $U \sim \text{Uniform}(0,1)$ be a standard uniform RV and $\{U_n\}_{n \in \mathbb{N}}$ a sequence of IID standard uniform RVs. Obviously, $1 - U \stackrel{d}{=} U$. The PDF of $U^{1/p}$ is $f_{U^{1/p}}(x) = p x^{p-1} \mathbb{I}_{(0,1)}(x)$, and the PDF of $1 - U^{1/q}$ is $f_{1-U^{1/q}}(x) = q (1-x)^{q-1} \mathbb{I}_{(0,1)}(x)$. In other words, $U^{1/p}$ Beta(p,1) and $1 - U^{1/q}$ \frown Beta(1,q). Observe that if in the above statement p = n, $n \in \mathbb{N}$, then $U^{1/n} \stackrel{d}{=} U_{n:n}$, the maximum of independent U_1, \ldots, U_n , and if q = n, then $1 - U^{1/n} \stackrel{d}{=} U_{1:n}$, the minimum of independent U_1, \ldots, U_n . More generally, the *k*-th ascending OS, $U_{k:n}$, of the independent U_1, \ldots, U_n is a Beta(k, n+1-k) RV (k and n+1-k are the ascending and the descending ranks, respectively).

Mellin transforms, $\mathcal{M}_X(s) = \mathbb{E}[X^s] = \int_0^\infty x^s \, dF_X(x)$, $X \ge 0$, are very useful in the multiplicative algebra of non-negative independent RVs, since if $X \ge 0$ and $Y \ge 0$ are independent, then $\mathcal{M}_{XY}(s) = \mathcal{M}_X(s) \mathcal{M}_Y(s)$, for general information, see Zolotarev [45]. The Mellin transform of $U \frown$ Uniform(0,1), $\mathcal{M}_U(s) = \mathbb{E}[U^s]$, is $\int_0^1 x^s dx = \frac{1}{1+s}$, $\Re(s) > -1$. As $\int_0^1 x^s \frac{(-\ln x)^{n-1}}{\Gamma(n)} dx = (\frac{1}{1+s})^n$, $\Re(s) > -1$, we conclude that the PDF of the product of *n* independent standard uniform RVs, $\prod_{k=1}^{n} U_k$, is $f_{\prod_{k=1}^{n} U_k}(x) = \frac{(-\ln x)^{n-1}}{\Gamma(n)} \mathbb{I}_{(0,1)}(x)$. Observe also that $\prod_{k=1}^{n} U_k \stackrel{d}{=} \mathcal{X}_n$, where $\mathcal{X}_0 \frown$ Uniform(0, 1) and $\mathcal{X}_{k+1|\mathcal{X}_k} \frown$ Uniform(0, \mathcal{X}_k), $k = 1, \ldots, n-1$, and that $1 - \prod_{k=1}^{n} (1 - U_k) \stackrel{d}{=} \mathcal{Y}_n$, where $\mathcal{Y}_0 \frown$ Uniform(0,1) and $\mathcal{Y}_{k+1|\mathcal{Y}_k} \frown$ Uniform(Y_k , 1), k = 1, ..., n - 1.

As $\mathcal{M}_{U^{1/p}}(s) = \frac{p}{p+s}$, $\Re(s) \ge -p$, and

$$\int_{0}^{1} x^{s} \frac{p^{n}}{\Gamma(n)} x^{p-1} \left(-\ln x\right)^{n-1} \mathrm{d}x = \left(\frac{p}{p+s}\right)^{n}, \ \Re(s) \ge -p,$$

the PDF of the product of *n* independent Beta(p, 1) RVs is

$$f_{\prod_{k=1}^{n} U_{k}^{1/p}}(x) = \frac{p^{n}}{\Gamma(n)} x^{p-1} (-\ln x)^{n-1} \mathbb{I}_{(0,1)}(x).$$

More generally, $f(x) = \frac{p^{\Psi}}{\Gamma(\Psi)} x^{p-1} (-\ln x)^{\Psi-1} \mathbb{I}_{(0,1)}(x)$, $p, \Psi > 0$, is a PDF.

Hence, a huge family of important random models may be defined starting from a sequence of *n* IID standard Uniform(0, 1) RVs, U_1, U_2, \dots, U_n , as exemplified below, where as usual, $U_{k:n}$ denotes the *k*-th ascending OS:

$$\underbrace{\prod_{k=1}^{n} U_{k}}_{\frac{(-\ln x)^{n-1}}{\Gamma(n)} \mathbb{I}_{(0,1)}(x)} \prec \underbrace{\underbrace{U_{1:n}}_{n(1-x)^{n-1} \mathbb{I}_{(0,1)}(x)} \prec \underbrace{\underbrace{U_{k:n}}_{\frac{x^{k-1}(1-x)^{n-k}}{B(k,n+1-k)} \mathbb{I}_{(0,1)}(x)}_{\mathbb{I}_{(0,1)}(x)} \prec \underbrace{\underbrace{U_{n:n}}_{nx^{n-1} \mathbb{I}_{(0,1)}(x)} \prec \underbrace{1-\prod_{k=1}^{n} (1-U_{k})}_{\frac{[-\ln(1-x)]^{n-1}}{\Gamma(n)} \mathbb{I}_{(0,1)}(x)}$$

Any of the PDFs in the underbrackets is readily extended considering non-integer positive exponents. Thus, whenever the BetaBoop function $G_{p,q,\Phi,\Psi}(x)$, in (1), is integrable a sufficient condition is $1 < \min\{\Phi, \Psi\} + \min\{p, q\}$, see Appendix A, $f_{p,q,\Phi,\Psi}(x) =$ $\frac{G_{p,q,\Phi,\Psi}(x)}{\int_0^1 G_{p,q,\Phi,\Psi}(x) dx}, \text{ in (7), is a PDF of a } X_{p,q,\Phi,\Psi} \frown \text{ BetaBoop}(p,q,\Phi,\Psi) \text{ RV.}$

So, the PDFs of products and of OSs of IID standard uniforms in the above inequalities underbrackets are the PDFs of, respectively, BetaBoop(1, 1, 1, n), BetaBoop(1, n, 1, 1), BetaBoop(k, n + 1 - k, 1, 1), BetaBoop(n, 1, 1, 1), and BetaBoop(1, 1, n, 1), and the corresponding positive exponents extensions are:

 $\left\{f_{1,1,1,\Psi}(x) = \frac{1}{\Gamma(\Psi)} \left(-\ln x\right)^{\Psi-1} \mathbb{I}_{(0,1)}(x), \Psi > 0\right\}$, generalized logarithmic PDFs, the p = 1 subfamily of power-logarithmic PDFs, 1.

$$\left\{f_{p,1,1,\Psi}(x) = \frac{p^{\Psi}}{\Gamma(\Psi)} x^{p-1} (-\ln x)^{\Psi-1} \mathbb{I}_{(0,1)}(x), \ p, \Psi > 0\right\};$$

- ${f_{1,q,1,1}(x) = q (1-x)^{q-1} \mathbb{I}_{(0,1)}(x), q > 0}$, the subfamily of Beta(1, q) PDFs;
- $\begin{cases} f_{p,q,1,1}(x) = \frac{1}{B(p,q)} x^{p-1} (1-x)^{q-1} \mathbb{I}_{(0,1)}(x), \ p,q > 0 \end{cases}, \text{ the Beta}(p,q) \text{ PDFs;} \\ \begin{cases} f_{p,1,1,1}(x) = p x^{p-1} \mathbb{I}_{(0,1)}(x), \ p > 0 \end{cases}, \text{ the positive power PDFs, the subfamily of} \end{cases}$ 3.
- 4. $\hat{B}eta(p,1)$ PDFs;
- $\left\{f_{1,1,\Phi,1}(x) = \frac{1}{\Gamma(\Phi)} \left[-\ln(1-x)\right]^{\Phi-1} \mathbb{I}_{(0,1)}(x), \ \Phi > 0\right\}, \text{ reverted generalized logarithmetry}$ 5. mic PDFs, the q = 1 subfamily of

$$\bigg\{f_{1,q,\Phi,1}(x) = \frac{q^{\Phi}}{\Gamma(\Phi)} (1-x)^{q-1} \left[-\ln(1-x)\right]^{\Phi-1} \mathbb{I}_{(0,1)}(x), q, \Phi > 0\bigg\}.$$

It is obvious that the factors $x^{p-1} (= G_{p,1,1,1}(x))$ and $[-\ln(1-x)]^{\Phi-1} (= G_{1,1,\Phi,1}(x))$ are left-skewed, with x^{p-1} dominating $[-\ln(1-x)]^{\Phi-1}$, while the factors $(1-x)^{q-1}$ $(=G_{1,q,1,1}(x))$ and $(-\ln x)^{\Psi-1} (= (G_{1,1,1,\Psi}(x))$ are right-skewed, with $(1-x)^{q-1}$ dominating $(-\ln x)^{\Psi-1}$. In Figure 1, we plot some BetaBoop PDFs, where we observe symmetries with respect to $x = \frac{1}{2}$ due to $f_{p,q,\Phi,\Psi}(x) = f_{q,p,\Psi,\Phi}(1-x)$.

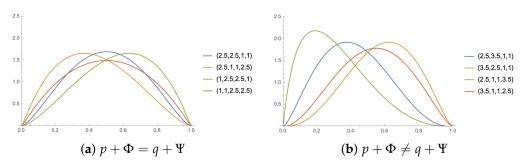


Figure 1. BetaBoop densities.

2.1. BetaBoop (p,q,1,1), BetaBoop(2,1,1,2) and Power Laws The BetaBoop(2, 2, 1, 1) PDF

 $f_{2,2,1,1,}(x) = 6 x (1-x) \mathbb{I}_{(0,1)}(x) = 3 \times \underbrace{2 x \mathbb{I}_{(0,1)}(x)}_{\text{Beta}(2,1)} - 2 \times \underbrace{3 x^2 \mathbb{I}_{(0,1)}(x)}_{\text{Beta}(3,1)}$

is a signed mixture of the Beta(2, 1), with weight 3, and the Beta(3, 1), with weight -2. Similar results hold for Beta(p, n) RVs:

$$f_{p,n,1,1}(x) = \sum_{j=0}^{n-1} (-1)^j \binom{n-1}{j} \frac{\Gamma(p+n)}{(p+j)(n-1)!\Gamma(p)} \underbrace{(p+j) x^{p+j-1} \mathbb{I}_{(0,1)}(x)}_{\text{Beta}(p+j,1)}.$$

So, the BetaBoop(p, q, 1, 1) PDF is a signed mixture of power laws with natural exponents, each positive term contributing to the expansion being followed by a negative term moderating growth.

On the other hand, observe that the BetaBoop(2, 1, 1, 2) PDF can be written as

$$f_{2,1,1,2}(x) = 4 x (-\ln x) \mathbb{I}_{(0,1)}(x) = 4 x \sum_{k=1}^{\infty} \frac{(1-x)^k}{k} \mathbb{I}_{(0,1)}(x) =$$
$$= \sum_{k=1}^{\infty} \underbrace{\frac{4}{k(k+1)(k+2)}}_{w_k} \underbrace{\frac{1}{B(2,k+1)} x (1-x)^k \mathbb{I}_{(0,1)}(x)}_{Beta(2,k+1)},$$

and, therefore, the BetaBoop(2,1,1,2) is a mixture of BetaBoop(2, k + 1, 1, 1) with weights $w_k = \frac{4}{k(k+1)(k+2)}$. Therefore,

$$f_{2,1,1,2}(x) = \sum_{k=1}^{\infty} \frac{4}{k(k+1)(k+2)} \frac{1}{B(2,k+1)} x \sum_{j=0}^{k} (-1)^{j} {k \choose j} x^{j} \mathbb{I}_{(0,1)}(x) =$$
$$= \sum_{k=1}^{\infty} \sum_{j=0}^{k} (-1)^{j} \frac{4}{k(j+2)} {k \choose j} \underbrace{(j+2) x^{j+1} \mathbb{I}_{(0,1)}(x)}_{\text{Beta}(j+2,1)}.$$

So, the BetaBoop(2, 1, 1, 2) PDF is a mixture of power laws with natural exponents, positive weights contributing to expansion and negative weights moderating growth; similarly, the BetaBoop(p, 1, 1, 2) PDF can be re-expressed as a mixture of power laws,

$$f_{p,1,1,2}(x) = \sum_{k=1}^{\infty} \sum_{j=0}^{k} (-1)^{j} \frac{p^{2}}{k(p+j)} \binom{k}{j} \underbrace{(p+j) x^{p+j-1} \mathbb{I}_{(0,1)}(x)}_{\text{Beta}(p+j,1)}.$$

This is indeed relevant for understanding the role of the expansion/contraction effects of the couple of factors in the BetaBoop-connected population growth models that we shall investigate in Section 6 as extensions of the Verhulst population growth model.

Power laws are at the root of scaling and self-similarity, and hence intervene in many areas of the theory of fractals and chaotic dynamics, as explained in detail by Schroeder [46], ch. 12. Karamata's [47] regular variation theory, a useful tool in many branches of Mathematics (Bingham et al. [48]), essentially uses properties of power laws.

Feller [49] observed that Doeblin's [50] and Gnedenko's [51,52] theory of the domains of attraction of the additive stable laws could be simply rephrased in Karamata's framework. Since then, slow variation and regular variation became the election tool for characterizing domains of attraction of stable limit laws, namely in de Haan [53] for a complete characterization of domains of attraction for stable EV laws, in Bingham [54] for a solution of a more general problem of domains of attraction of generalized convolution algebras, and in Kozubowski and Rachev [55] for a characterization of geometric-stable domains of attraction. As far as we are aware, no one pointed out that weak convergence of types problems in Probability Theory are connected to the renormalization group theory in Mathematical Physics, see Stanley [56], and that the appropriateness of the regular variation theory to deal with domains of attraction is a side-effect of the self-similarity resulting from power laws and scaling.

The fact that logistic and hyper-logistic maps and Gompertz and hyper-Gompertz maps are signed measures of power laws is obviously connected to the various forms of equilibrium appropriate to describe diverse population dynamics, from extinction, stagnation, sustainable growth, to the various forms of extreme growth that we shall discuss later.

3. BetaBoop(1,q,1,1), Fractional Calculus, Generalized Monotonicity and Convexity, and Applications in Probability Theory

3.1. Fractional Calculus and Some Applications in Probability Theory

The function $G_{1,\alpha,1,1}$ plays an important role in fractional calculus, namely in the Riemann–Liouville fractional integral. Starting from the Cauchy's iterated integral (Goursat [57]), using $G_{1,n,1,1}(t) = (1-t)^{n-1} \mathbb{I}_{(0,1)}(t)$,

$$I_{x_0}^n[f(x)] = \int_{x_0}^x \int_{x_0}^{t_n} \cdots \int_{x_0}^{t_2} f(t_1) dt_1 dt_2 \dots dt_n = = \int_{x_0}^x f(t) \frac{(x-t)^{n-1}}{(n-1)!} dt = \frac{x^n}{\Gamma(n)} \int_{\frac{x_0}{x}}^1 (1-t)^{n-1} f(tx) dt.$$

Replacing the integer index *n* by $\alpha > 0$, we obtain

$$I_{x_0}^{\alpha}[f(x)] = \int_{x_0}^{x} \frac{(x-t)^{\alpha-1}}{\Gamma(\alpha)} f(t) \, dt = \frac{x^{\alpha}}{\Gamma(\alpha)} \int_{\frac{x_0}{x}}^{1} (1-t)^{\alpha-1} f(tx) \, dt,$$

a suitable generalization of the integral operator to non-integer order, since

- 1. $I_{x_0}^{\alpha}[f(x) + g(x)] = I_{x_0}^{\alpha}[f(x)] + I_{x_0}^{\alpha}[g(x)];$
- 2. $I_{x_0}^{\alpha+\beta}[f(x)] = I_{x_0}^{\alpha} \Big[I_{x_0}^{\beta}[f(x)] \Big];$
- 3. $\lim_{\alpha \to 0} I_{x_0}^{\alpha}[f(x)] = f(x).$

From now on, we consider $x_0 = 0$, and we shall write simply

$$\mathbf{I}^{\alpha}[f(z)] = \frac{z^{\alpha}}{\Gamma(\alpha)} \int_0^1 (1-t)^{\alpha-1} f(tz) \, \mathrm{d}t = \frac{z^{\alpha}}{\Gamma(\alpha)} \int_0^1 G_{1,\alpha,1,1}(t) \, f(tz) \, \mathrm{d}t,$$

which is generally called the Riemann–Liouville fractional integral, although none of them used exactly this form for the fractional integral operator, see Ross [58] and Liouville [59], and interesting points of view on the history of fractional integrals in Dugowson [60].

The non-integer differential operator of order α is defined by

$$D^{\alpha}[f(x)] = \mathrm{I}^{-\alpha}[f(x)] = \frac{\mathrm{d}^n}{\mathrm{d}x^n} \, \mathrm{I}^{n-\alpha}[f(x)],$$

where *n* is any integer greater than α .

The definition of integrals and derivatives of non-integer order may be made in several ways, each of them having its own drawbacks, see, for instance, the use of the Prabhakar fractional integral and of the Liouville–Caputo fractional derivative in Area and Nieto [61]. For an excellent review of the existing definitions and of their limitations, see Lavoie et al. [62] and Luchko [63].

Fractional Calculus is a useful tool in several areas of Probability Theory (Pestana [64]; Gomes and Pestana [65]). The Riemann–Liouville integral played an important role in the theory of the addition of independent RVs. Lévy [66] used the Riemann–Liouville integral to establish the existence of non-normal additive stable laws, i.e., additive stable laws with characteristic exponent $\alpha \in (0, 2)$. Feller [67] used the extension of M. Riesz' potentials and the Riemann–Liouville integral to obtain an asymptotic series for the stable distribution functions, see also Wintner [68]. Wolfe [69] contains an overview of theory and applications of fractional moments.

Some useful references on Fractional Calculus: Oldham and Spanier [70], Samko et al. [71], Daftardar-Gejji [72], Katugampola [73], Herrmann [74], and Luchko [63].

3.2. Higher-Order Monotone Functions, Generalized Convexity, and Applications in Probability Theory

Denote M_n the class of functions $f \ge 0$ and bounded with support $A \subseteq [0, \infty]$; f is monotone of order n, $n = 0, 1, ... \in [0, \infty]$ if $f \in C^n(A)$ and its derivative of order n, $f^{(n)}$ is monotone.

The boundedness of f implies that $f^{(n)}(x) \xrightarrow[x \to \infty]{} 0$, and hence, $f^{(n)}$ is either non-negative and non-increasing or non-positive and non-decreasing. M_0 is the class of monotone and bounded non-negative functions, and obviously, $M_n \subset M_{n-1}$. Functions f with support $A \in [-\infty, 0]$ are monotone of order n if f(-x) is monotone of order n.

If $f \in M_n$, then $|f^{(n)}|$ is non-negative and non-increasing and $(-1)^k f^{(k)}$ is non-negative, non-increasing and convex for k = 0, 1, ..., n - 1. Therefore, M_{∞} is the class of Bernstein [75] completely monotone functions, i.e., Laplace transforms of a bounded and right-continuous non-decreasing function (Feller [76], ch. XIII).

Denote D_n , $n \ge 1$, the class of CDFs F such that $F'(x) \mathbb{I}_{[0,\infty]}(x)$ and $F'(x) \mathbb{I}_{[-\infty,0]}(x)$ are monotone of order n - 1. The extreme points of the convex set D_n are the degenerate distributions at $-\infty$, at 0 and at ∞ , and the non-degenerate extreme points are $F_{n,a}$ defined by

$$F'_{n,a}(x) = \frac{n}{|a|^n} \left(|a| - x \operatorname{sign}(x) \right)^{n-1} \mathbb{I}_{(\min(0,a),\max(0,a))}(x), a \in \mathbb{R} \setminus \{0\},$$

for details, see Pestana and Mendonça [77].

From the Choquet extreme point integral representation theory (Choquet [78]; Phelps [79]),

$$f \in M_n \quad \Longleftrightarrow \quad f(x) = \int_0^{1/x} (1 - xt)^n \, \mathrm{d}G(t), \ x > 0 \,, \tag{9}$$

with G bounded below and non-decreasing, and consequently,

$$F_Y \in D_n \iff Y \stackrel{d}{=} (1 - U^{1/n}) Y_n,$$

with $U \frown$ Uniform(0,1) and Y_n and $1 - U^{1/n}$ independent RVs. For simplicity, assume that G(0) = 0. From (9),

$$x^{n} f\left(\frac{1}{x}\right) = \int_{0}^{x} (x-t)^{n} \, \mathrm{d}G(t) \Longrightarrow \frac{\mathrm{d}^{n}}{\mathrm{d}x^{n}} \left[x^{n} f\left(\frac{1}{x}\right)\right] = n! \, G(x).$$

On the other hand, if we assume that $\frac{d^n}{dx^n} \left[x^n f\left(\frac{1}{x}\right) \right]$ is non-negative and non-decreasing, defining $G(x) = \frac{1}{n!} \frac{d^n}{dx^n} \left[x^n f\left(\frac{1}{x}\right) \right] \mathbb{I}_{(0,\infty)}(x)$, then $h(x) = \int_0^{1/x} (1-xt)^n dG(t) \in M_n$ and $\frac{1}{n!} \frac{d^n}{dx^n} \left[x^n h\left(\frac{1}{x}\right) \right] = \frac{1}{n!} \frac{d^n}{dx^n} \left[x^n f\left(\frac{1}{x}\right) \right]$ implying that $x^n h\left(\frac{1}{x}\right) = x^n f\left(\frac{1}{x}\right) + \sum_{k=0}^n \alpha_k x^k$. Thus, assuming that $\lim_{x \to \infty} f(x) < \infty$ and $\lim_{x \to \infty} h(x) < \infty$, we conclude that $h \equiv f$.

So, *f* with support $A \subseteq (0, \infty)$ is monotone of order *n* iff $0 \leq \lim_{x \to \infty} f(x) < \infty$ and $\frac{d^n}{dx^n} \left[x^n f\left(\frac{1}{x}\right) \right]$ is bounded below and non-decreasing in $(0, \infty)$.

All this can almost trivially be extended using fractional ν instead of n: A function f is said to be monotone of order ν , $\nu > 0$, iff $0 \le \lim_{x \to \infty} f(x) < \infty$ and the fractional derivative $I^{-\nu} \left[x^{\nu} f\left(\frac{1}{x}\right) \right]$ is bounded below and non-decreasing.

Equivalently, $f \in M_{\nu}$ iff $f(x) = \int_0^{1/x} (1 - xt)^{\nu} dG(t)$ with *G* bounded below and non-decreasing in $(0, \infty)$.

Defining the class of fractional unimodal distributions D_{ν} in analogy with D_n ,

$$F_Y \in D_{\nu}, \ \nu = 1, 2, ... \iff Y \stackrel{d}{=} (1 - U^{1/\nu}) Y_{\nu},$$

where $U \frown \text{Uniform}(0,1)$ and Y_{ν} and $1 - U^{1/\nu}$ are independent.

Additional details can be found in Pestana and Mendonça [77]. Further, observe that if $0 < \nu < \mu$, then $M_{\mu} \subset M_{\nu}$ and $D_{\mu} \subset D_{\nu}$, since simple algebra with Mellin transforms

$$\frac{\Gamma(1+s)\,\Gamma(1+\mu)}{\Gamma(1)\,\Gamma(1+\mu+s)} = \frac{\Gamma(1+s)\,\Gamma(1+\nu)}{\Gamma(1)\,\Gamma(1+\nu+s)}\,\frac{\Gamma(1+\nu+s)\,\Gamma(1+\mu)}{\Gamma(1+\nu)\,\Gamma(1+\mu+s)}$$

shows that $1 - U^{1/\mu} = (1 - U^{1/\nu}) X_{1+\nu,\mu-\nu,1,1}$.

The classical result on unimodality—the RV *X* is unimodal with mode at 0 iff X = UY with *U* and *Y* independent (Khinchine [80])—is the special case $\nu = 1$ of the above generalized unimodality $Y = (1 - U^{1/\nu}) Y_{\nu}$, using $1 - U^{1/\nu} \frown$ BetaBoop $(1, \nu, 1, 1)$ (Pestana [64,81]). As $X_{1,\nu,1,1}$ has a mode at 0, generalized unimodality is a natural extension of unimodality. Compare with the Olshen and Savage [82] star-shaped unimodality $X = U^{1/\alpha}Y$ using $X_{\alpha,1,1,1}$ with a mode at 1.

The function $G_{1,q,1,1}$ has been used by Pestana [64] and Pestana and Mendonça [77] to investigate higher-order monotone functions in Probability Theory, and also on refinements of Pólya's characteristic functions (Pestana [83]), namely Sakovič [84] concave characteristic functions.

Further information on convexity: Roberts and Varberg [85] is a good read, and is the source for the following quotation of Jensen: "*It seems to me that the notion of convex function is just as fundamental as positive function or increasing function. If I am not mistaken in this, the notion ought to find its place in elementary expositions of the theory of real functions.*" Hadjisavvas et al. [36] cover a broad diversity of topics, and Vivas and Hernández's [86] preprint presents recent developments. For advanced recent work, consult Sitthiwirattham et al. [87], Sahoo et al. [88], and references therein.

3.3. Fractional Powers of BetaBoop Random Variables

Observe also in what concerns fractional powers of $X_{1,\alpha,1,1} \frown$ BetaBoop $(1,\alpha,1,1)$, that the PDF of $\mathcal{K}_{\xi,\alpha} = X_{1,\alpha,1,1}^{1/\xi}$, $\alpha, \xi > 0$, is $f_{\mathcal{K}_{\xi,\alpha}}(x) = \xi \alpha x^{\xi-1} (1-x^{\xi})^{\alpha-1} \mathbb{I}_{(0,1)}(x)$. So, $X_{1,\alpha,1,1}^{1/\xi}$ is the Kumaraswamy RV with parameters ξ and α (Kumaraswamy, [37]; Jones, [89]). Obviously, the PDFs of Kumaraswamy's generalized RVs $X_{p,q,1,1}^{1/\xi}$ or even $X_{p,q,\Phi,\Psi}^{1/\xi}$ are readily obtained:

Let $Y = X_{p,q,\Phi,\Psi}^{1/\xi}$, with $p,q,\Phi,\Psi,\xi > 0$. The PDF of Y is given by

$$f_{Y}(y) = f_{p,q,\Phi,\Psi}(y^{\xi}) \, \xi \, y^{\xi-1} \, \mathbb{I}_{(0,1)}(y) \, .$$

Therefore,

$$f_{Y}(y) = C \xi^{\Psi} y^{\xi p-1} \left(1 - y^{\xi}\right)^{q-1} \left[-\ln\left(1 - y^{\xi}\right)\right]^{\Phi-1} \left(-\ln y\right)^{\Psi-1} \mathbb{I}_{(0,1)}(y) ,$$

where $C = \frac{1}{\int_0^1 G_{p,q,\Phi,\Psi}(x) \mathrm{d}x}$.

It is worth noticing that $X_{p,1,1,\Psi}^{1/\xi} \stackrel{d}{=} X_{p\xi,1,1,\Psi}$, and in particular, $X_{p,1,1,1}^{1/\xi} \stackrel{d}{=} X_{p\xi,1,1,1}$ and $X_{1,1,1,\Psi}^{1/\xi} \stackrel{d}{=} X_{\xi,1,1,\Psi}$.

4. Logistic Growth, Gompertz Growth, and Extensions of the Logistic Map

As implied in the observation on $f_{2,2,1,1} = f_{U_{2:3}}$ and the logistic map, there is a strong connection tying $r G_{2,2,1,1} : (0,1] \rightarrow (0,1], r \in (0,4]$, to the Verhulst population growth model defined in Equation (2)

$$\frac{\mathrm{d}}{\mathrm{d}t} N(t) = r N(t) \left[1 - \frac{N(t)}{K} \right],$$

with logistic solution $N(t) = \frac{K}{1 + \frac{K - N(0)}{N(0)} e^{-rt}}$ (*K* is the saturation level or carrying capacity, *r* is

the intrinsic growth rate, and in the Verhulst model, the relative growth $\frac{\frac{d}{dt}N(t)}{N(t)}$ decreases linearly with the population size, which will ultimately reach the carrying capacity *K*). Tjørve and Tjørve [90] provide a thorough discussion of the logistic model as a member of the Richards [30] family of growth models, with a useful overview of parameter interpretation.

The quadratic logistic map

$$x_{n+1} = r x_n (1 - x_n), \ r \in (0, 4],$$
(10)

is the classical discrete version obtained from the Verhulst differential population growth model $\frac{d}{dt} \alpha(t) = r \alpha(t) [1 - \alpha(t)], r \in (0, 4], \alpha(t) = \frac{N(t)}{K} \in [0, 1]$, by using Euler's algorithm (for simplicity, we use the same *r*, but this is a shortcut for: " $\alpha(t + \Delta t) = \alpha(t) + \Delta t [r \alpha(t) - r\alpha^2(t)]$, where the time step Δt may be taken equal to 1 in rescaling the growth rate *r*, see Equations (21) and (22) in Section 6.2"). It plays a prominent role in what concerns Chaos Theory since the publication of the pathbreaking analysis of May [27], interesting overviews are given in Schroeder [46], ch. XII, or in Peitgen et al. [91], ch. 10–11.

Observe that for $x \in (0,1)$, we have $\frac{d}{dx} \sum_{k=1}^{\infty} \frac{x^k}{k} = \frac{1}{1-x}$ and $\frac{d}{dx} \sum_{k=1}^{\infty} \frac{(1-x)^k}{k} = -\frac{1}{x}$, so $-\ln(1-x) = \sum_{k=1}^{\infty} \frac{x^k}{k}$ and $-\ln x = \sum_{k=1}^{\infty} \frac{(1-x)^k}{k}$. So, we may regard the logistic map $x_{n+1} = r x_n (1-x_n)$ as a first-order approximation of the "Gompertz map" $x_{n+1} = r x_n (-\ln x_n)$ (or of the map $x_{n+1} = r (1-x_n)(-\ln(1-x_n))$), or even of $x_{n+1} = r (-\ln(1-x_n))(-\ln x_n)$).

The Gompertz map $r G_{2,1,1,2} : (0,1] \rightarrow (0,1], r \in (0,e]$ is the lattice version $x_{n+1} = r x_n (-\ln x_n)$ of the DE $\frac{d}{dt} \alpha(t) = r \alpha(t) [-\ln(\alpha(t))]$ (Laird [5]; Laird et al. [6]; Waliszewski and Konarski [12,13]), obtained using the saturation level $\alpha(t) = \frac{N(t)}{K}$ in the Gompertz population model defined in Equation (3)

$$\frac{\mathrm{d}}{\mathrm{d}t} N(t) = r N(t) \left[-\ln\left(\frac{N(t)}{K}\right) \right] \Longrightarrow N(t) = K \exp(-\mathrm{e}^{-rt+C}),$$

where $e^{C} = -\ln \frac{N(0)}{K}$, proportional to the Gumbel CDF with location and scale parameters -C/r and 1/r, respectively, see details in Appendix B. Tjørve and Tjørve [15] have a coordinated presentation of useful reparameterizations of the Gompertz model in growth modeling.

Blumberg [16] introduced a hyper-logistic growth function, solution of the modified Verhulst DE, $\frac{d}{dt}N(t) = r [N(t)]^{\alpha} \left[1 - \frac{N(t)}{K}\right]^{\gamma}$, which we reparameterize as Equation (4)

$$\frac{\mathrm{d}}{\mathrm{dt}} N(t) = r \left[N(t) \right]^{p-1} \left[1 - \frac{N(t)}{K} \right]^{q-1},$$

for direct association with the BetaBoop functions.

The corresponding $r G_{p,q,1,1}: (0,1] \rightarrow (0,1], r \in \left(0, \left(\frac{p-1}{p+q-2}\right)^{1-p} \left(\frac{q-1}{p+q-2}\right)^{1-q}\right)$, hyper-logistic maps or Beta(p,q) maps $x_{n+1} = r x_n^{p-1} (1-x_n)^{q-1}$ have been investigated by Aleixo et al. [92–94], Brilhante et al. [19–21], Rocha and Aleixo [95], and Gomes et al. [22].

Further, the hyper-Gompertz map $r G_{p,1,1,\Psi}$: $(0,1] \rightarrow (0,1]$, $r \in \left(0, \left(\frac{p-1}{\Psi-1}e\right)^{\Psi-1}\right)$, $p, \Psi > 1, x_{n+1} = r x_n^{p-1} (-\ln x_n)^{\Psi-1}$ (Waliszewski and Konarski [12,13]; Pestana et al. [96]; Rocha and Aleixo [97]) is connected to the Turner et al. [17,18] hyper-Gompertz gener-

alized ecological growth model $\frac{d}{dt} N(t) = r N(t) \left[-\ln \frac{N(t)}{K} \right]^{\gamma}$, $r > 0, \gamma \neq 1$, which we reparameterize as Equation (5),

$$\frac{\mathrm{d}}{\mathrm{d}t}N(t) = r\left[N(t)\right]^{p-1} \left[-\ln\left(\frac{N(t)}{K}\right)\right]^{\Psi-1}.$$

The discussion of the Blumberg [16], Turner et al. [17,18] and other population growth models and their associated maps is postponed to Section 6.

5. Stable and Geo-stable EV Distributions

5.1. Extremes of IID Sequences

Let $\{X_n\}_{n=1}^{\infty}$ be a sequence of IID RVs. For any $n \in \mathbb{N}$, $F_{X_{n:n}}(x) = F_X^n(x)$, with degenerate limit when $n \to \infty$. Non-degenerate limit EV laws are obtained in the context of Khinchine-type limits of classes, when there exist attraction coefficients $a_n > 0$, $b_n \in \mathbb{R}$ such that

$$F_{\frac{X_{n:n}-b_n}{a_n}}(x) = F_X^n(a_n x + b_n) \xrightarrow[n \to \infty]{} G(x)$$
 non degenerate.

and we say that F_X is in the domain of attraction of the MS CDF *G*.

The possible non-degenerate limit distributions *G* satisfy the max-stability equation

$$G(a_{\theta}x + b_{\theta}) = G^{\frac{1}{\theta}}(x).$$
(11)

When b_{θ} , the shift parameter, is zero, then $G(a_{\theta}x) = G^{\frac{1}{\theta}}(x)$ (strict max-stability equation) and we say that the CDF *G* is a strict MS distribution.

Fréchet [98] obtained a first solution of the aforementioned strict max-stability equation, given by $G_{\xi}(x) = \exp(-x^{-1/\xi}) \mathbb{I}_{[0,\infty)}(x)$, $\xi > 0$, rightly called Fréchet CDF. Fisher and Tippet [99] have shown that CDFs *G* of the type

$$G(x) \equiv G_{\xi}(x) = \exp\left[-(1+\xi x)^{-1/\xi}\right] \mathbb{I}_{\{x: 1+\xi x>0\}}(x), \ \xi \in \mathbb{R},$$
(12)

which, when $\xi \to 0$, converges to the Gumbel distribution, $G_0(x) = \exp(-e^{-x})$ for real x, satisfy the functional max-stability Equation (11), and Gnedenko [52] has shown that the general extreme value (GEV) distributions in (12) are the unique MS laws.

Expression (12) is known as von Mises–Jenkinson GEV family of distributions. It is sometimes more convenient to split it into three separate branches:

Fréchet- α distributions: for $\xi > 0$, and using $\alpha = \frac{1}{\xi}$,

$$\Phi_{\alpha}(x) = \exp\left(-x^{-\alpha}\right) \mathbb{I}_{[0,\infty)}(x); \tag{13}$$

Gumbel distribution: for $\xi = 0$,

$$\Lambda(x) = \exp(-e^{-x}) \mathbb{I}_{\mathbb{R}}(x); \tag{14}$$

max-Weibull- α distributions: for $\xi < 0$ and using $\alpha = -\frac{1}{\xi}$,

$$\Psi_{\alpha}(x) = \begin{cases} \exp[-(-x)^{\alpha}] & x < 0\\ 1 & x \ge 0 \end{cases}.$$
 (15)

As min{ X_1, \ldots, X_n } = $-\max\{-X_1, \ldots, -X_n\}$, we obviously have $F_{\min\{X_1, \ldots, X_n\}}(x) = 1 - F_{\max\{X_1, \ldots, X_n\}}(-x)$, and so, in what concerns min-stability, we get:

 $\begin{array}{ll} \text{min-Fréchet-} \alpha \text{ distributions:} & \Phi_{\alpha}^{*}(x) = \left\{ \begin{array}{cc} 1 - \exp[-(-x)^{-\alpha}] & x < 0 \\ 1 & x \geq 0 \end{array} \right. ; \\ \text{min-Gumbel distribution:} & \Lambda^{*}(x) = 1 - \exp(-e^{x}) \, \mathbb{I}_{\mathbb{R}}(x); \end{array}$

Weibull- α distributions: $\Psi^*_{\alpha}(x) = [1 - \exp(-x^{\alpha})] \mathbb{I}_{[0,\infty)}(x).$

Classical EVT deals essentially with the identification of the extreme stable laws and the characterization of the domains of attraction of the Fréchet and Weibull-types achieved by Gnedenko [52], and of the Gumbel-type due to de Haan [53]. For more on EV distributions, see Johnson et al. [35], pp. 1–112. See also the recent overviews by Davison and Huser [100] and by Gomes and Guillou [101].

5.2. Extremes of Geometrically Thinned Sequences

If $X_1, X_2, ..., X_n, ...$ are independent replicas of X, with CDF F_X , and $N \frown$ Geometric(θ) independent of the X_k 's, the CDF of $Y = \max\{X_1, ..., X_N\}$ is

$$\sum_{k=1}^{\infty} F_X^k(x) \,\theta \,(1-\theta)^{k-1} = \frac{\theta \,F_X(x)}{1-(1-\theta) \,F_X(x)}.$$
(16)

From (16), we say that *Y* is a GMS RV (or that F_Y is a GMS CDF) if for all $\theta \in (0, 1)$ there exist $a_\theta > 0$ and $b_\theta \in \mathbb{R}$ such that

$$F_Y(a_\theta x + b_\theta) = \frac{\theta F_Y(x)}{1 - (1 - \theta) F_Y(x)}.$$
(17)

In other words, an RV X is GMS iff it shares the same Khinchine's type with the geometric randomly stopped maxima of independent replicas of itself.

The core theory of max-geo-stability has been developed by Rachev and Resnick [38], and results on thinned sequences with count random subordinator are due to Rényi [102], to Kovalenko [103] and, in all generality, to Kozubowski [104], see also Gnedenko and Korolev [105] for a thorough discussion.

Let us define $G(x) = e^{1-1/F_Y(x)}$, $x > \alpha_{F_Y}$, where $\alpha_F = \inf\{x : F(x) > 0\}$ is the left-endpoint of *F*, and rewrite (17) as

$$\frac{1}{1 - \ln(G(a_{\theta}x + b_{\theta}))} = \frac{\frac{\theta}{1 - \ln(G(x))}}{1 - (1 - \theta)\frac{1}{1 - \ln(G(x))}} \iff \frac{1}{1 - \ln(G(a_{\theta}x + b_{\theta}))} = \frac{1}{1 - \frac{\ln(G(x))}{\theta}}.$$
 (18)

Then, (17) is equivalent to the max-stability Equation (11), $G(a_{\theta}x + b_{\theta}) = G^{\frac{1}{\theta}}(x)$, i.e., *G* is an MS distribution.

Hence, the GMS CDFs, ${}^{\&}G_{\xi}(x) = \frac{1}{1 - \ln G_{\xi}(x)}$, $x > \alpha_F$, are given by

$${}^{g}G_{\xi}(x) \equiv F_{\xi}(x) = \frac{1}{1 - \ln G_{\xi}(x)} = \frac{1}{1 + (1 + \xi x)^{-1/\xi}}, \quad 1 + \xi x > 0.$$
(19)

The GMS CDFs in (19), using $\alpha = \frac{1}{|\xi|}$, can thus be written as one of the following types: Log-logistic distributions, whose natural logarithm follows the logistic distribution, from the classical MS Fréchet- α distribution,

$${}^{g}\Phi_{\alpha}(x) = rac{1}{1+x^{-lpha}} \, \mathrm{I}_{[0,\infty)}(x), \ \alpha > 0;$$

Logistic distribution, from the classical MS Gumbel distribution,

$${}^{g}\Lambda(x) = rac{1}{1+\mathrm{e}^{-x}}\,\mathrm{I}_{\mathbb{R}}(x)\,$$

Backward log-logistic distributions, from the MS max-Weibull- α distribution,

$${}^{g}\Psi_{lpha}(x) = \left\{ egin{array}{cc} rac{1}{1\,+\,(-x)^{lpha}} & x < 0 \ 1 & x \ge 0 \end{array}
ight.$$

The characterization of the domains of attraction of GMS laws are similar to the characterization of the domains of attraction of the classical maxima EV laws, a consequence of tail equivalence results from Resnick [106,107], see also Cline [108].

Obviously, the maximum of a geometrically thinned sequence is necessarily stochastically smaller than the maximum of the full sequence, for the same parent population. Therefore, GMS laws are stochastically smaller than the corresponding classical EV laws, as can be seen in Figure 2.

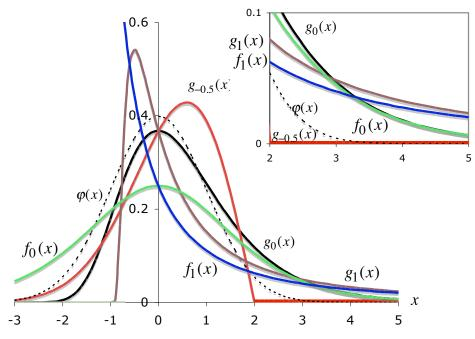


Figure 2. PDFs $g_{\xi}(x) = dG_{\xi}(x)/dx$, for $\xi = -0.5, 0, 1$, together with the normal PDF, $\varphi(x) = \exp(-x^2/2)/\sqrt{2\Phi}$, $x \in \mathbb{R}$, and the GMS PDFs $f_{\xi}(x) = dF_{\xi}(x)/dx$, $\xi = 0, 1$, with G_{ξ} and F_{ξ} given in (12) and (19), respectively.

Noticing again that $\min\{X_1, \ldots, X_n\} = -\max\{-X_1, \ldots, -X_n\}$, similar results exist for min-geo-stability. The min-geo-stable laws are ${}^{g}G_{\xi}^{*}(x) = 1 - {}^{g}G_{\xi}(-x)$, with ${}^{g}G_{\xi}$ given in (19). We thus get ${}^{g}\Phi_{\alpha}^{*} = {}^{g}\Psi_{\alpha}$, ${}^{g}\Lambda^{*} = {}^{g}\Lambda$ and ${}^{g}\Psi_{\alpha}^{*} = {}^{g}\Phi_{\alpha}$; and obviously, min-geo-stable laws are stochastically greater than the corresponding classical minimum EV laws, in what regards stochastic ordering.

5.3. Verhulst Growth and Thinned Maxima, Gompertz Growth, and Maxima of IID Sequences

In particular, in what concerns population growth models (2) and (3), we can now state that the logistic and the Gumbel solutions are both EV models, respectively, in the thinned IID framework and in the full IID framework. In $f_{2,1,1,2}$, the expansion factor x dominates the retroaction $-\ln x$ and the PDF is skewed to the right, while the symmetry of $f_{2,2,1,1}$ implies perfect equilibrium of the expansion factor x and the retroaction factor (1 - x). Therefore, $\mathbb{P}[X_{2,2,1,1} > x] > \mathbb{P}[X_{2,1,1,2} > x]$ for all $x \in (0,1)$, and this implies that the Gompertz model stochastically dominates the Verhulst model—as stated before, ${}^{g}\Lambda \leq \Lambda$. Looking at Figure 3, it is obvious that the retroaction factor $-\ln x$ in $f_{2,1,1,2}$ exerts a weaker control than the retroaction factor 1 - x in $f_{2,2,1,1}$, on the growth of the population. This explains the success of the Gompertz (Gumbel) model in cancerous tumor growth

(Laird [5]; Laird et al. [6]; Bajzer et al. [109]; Waliszewski et al. [9,10]; Waliszewski and Konarski [12]).

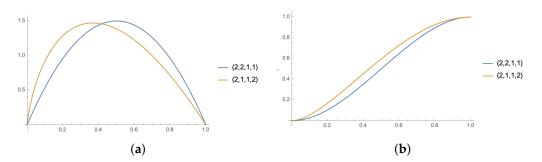


Figure 3. PDFs and CDFs of $X_{2,2,1,1}$ and $X_{2,1,1,2}$. (a) $f_{2,2,1,1}$ and $f_{2,1,1,2}$ densities. (b) $X_{2,2,1,1}$ and $X_{2,1,1,2}$ distribution functions.

Further, Mejzler [110–112] characterized the class \mathcal{M} of limit laws of maxima of non-identically distributed independent RVs, similar to Khinchine's self-decomposable \mathcal{L} -class in the asymptotic additive theory, in terms of log-concavity. Graça Martins and Pestana [113] investigated EVT self-decomposable distributions of Mejzler's class using an idea of Urbanik [114] on refinements of Khinchine's \mathcal{L} class of additive self-decomposable characteristic functions. In this framework, \mathcal{M}_r is the class of CDFs $F(x) = \exp(-K(x))$ with K monotone of order r—thus, \mathcal{M}_{∞} is the class of CDFs $F(x) = \exp(-K(x))$ with Kcompletely monotone, and so a Laplace transform of a non-decreasing function. Observe that e^{-x} , $x^{-\alpha}$, and $(-x)^{\alpha}$ are completely monotone, and therefore, \mathcal{M}_{∞} is a natural but non-trivial extension of EV models.

6. Population Growth Models and New Routes to Chaos

The logistic (2) and the Gompertz (3) population growth models, and their Blumberg hyper-logistic and hyper-Gompertz–Turner extensions are special cases of the Tsoularis and Wallace [39] generalized logistic equation (Section 6.1). The basics on the association of the logistic map to the Verhulst DE in Section 6.2 suggest the association of generalized logistic maps to investigate the dynamics of generalized logistic population growth; the Schwarzian derivative is used to investigate the dynamics of the hyper-logistic and of the hyper-Gompertz maps. In Section 6.3, we investigate population models' connection to EV laws. In Section 6.4, we consider incursive maps and Dubois' [28,44] denial that chaotic complicated dynamics arises from the simple discrete version of the Verhulst equation.

6.1. Generalized Logistic Population Models

Tsoularis and Wallace [39], p. 22, defined a generalized logistic population model N(t)

$$\frac{\mathrm{d}}{\mathrm{d}t}N(t) = r\left[N(t)\right]^{\alpha} \left[1 - \left(\frac{N(t)}{K}\right)^{\beta}\right]^{\gamma}, \quad \alpha, \beta, \gamma > 0.$$
(20)

Special cases relevant in our framework are:

- 1. $\gamma = 1$, the model $\frac{d}{dt} N(t) = r [N(t)]^{\alpha} \left[1 \left(\frac{N(t)}{K}\right)^{\beta} \right]$, investigated by Richards [30], with solution $N(t) = K \left\{ 1 - \left[1 - \left(\frac{K}{N_0}\right)^{\beta} \right] e^{-\beta rt} \right\}^{-1/\beta}$, where $N_0 = N(0)$, i.e., the initial population size. The special case $\alpha = \beta = \gamma = 1$ is the Verhulst logistic model, and the special case $\alpha = 1$ and $\gamma = 0$ is the Malthus exponential growth model.
- 2. $\beta = 1, \frac{d}{dt} N(t) = r [N(t)]^{\alpha} \left[1 \frac{N(t)}{K}\right]^{\gamma}$, Blumberg [16] hyper-logistic DE, in (4), whose dynamics has been investigated by Aleixo et al. [92–94] and Rocha and Aleixo [95].

3. $\alpha = 1 + \beta(1 - \gamma)$, the model $\frac{d}{dt} N(t) = r [N(t)]^{1+\beta(1-\gamma)} \left[1 - \left(\frac{N(t)}{K}\right)^{\beta}\right]^{\gamma}$, $\alpha, \beta, \gamma > 0$, extensively studied by Turner et al. [17,18] under the name generic growth function, with solution

$$N(t) = K \left\{ 1 + \left[\beta(\gamma - 1)K^{\beta(1-\gamma)}rt + \left[\left(\frac{K}{N_0}\right)^{\beta} - 1 \right]^{1-\gamma} \right]^{1/(1-\gamma)} \right\}^{-1/\beta}$$

The case $\frac{\mathrm{d}}{\mathrm{d}t}N(t) = r \left[N(t)\right]^{\beta-1} \left[1 - \left(\frac{N(t)}{K}\right)^{\beta}\right]^{\frac{2}{\beta}}$ (i.e., $1 + \beta(1 - \gamma) = \beta - 1$, $\beta > 1$) is tied to the PDF of the $\mathcal{K}_{\beta,1+\frac{2}{\beta}}$ Kumaraswamy RV.

4. If $\beta \downarrow 0$, the model $\frac{d}{dt}N(t) = r [N(t)]^{\alpha} \left[-\ln\left(\frac{N(t)}{K}\right) \right]^{\gamma}$ (for $\alpha = \gamma = 1$, this is the Gompertz model). If $\alpha = 1$, this hyper-Gompertz DE has the solution

$$N(t) = K \exp\left\{-\left[\left(\gamma - 1\right)rt + \left[-\ln\left(\frac{N_0}{K}\right)\right]^{1-\gamma}\right]^{\frac{1}{1-\gamma}}\right\}.$$

For $\alpha = \gamma = 1$, this is the Gompertz model.

6.2. The Logistic Paradigm and Extensions

May [27] pathbreaking investigation of the surprising very complicated dynamics of the rather simple logistic map connected to the Verhulst population growth model originated a renewal of interest on population growth equilibrium, see the outstanding overview of growth models in Tsoularis and Wallace [39] and references therein.

6.2.1. Logistic Growth

Consider a population of size N(t), and let R(t) be the amount of resources at time t. It is sensible to consider that the amount of resources available decreases with the population growth, the simplest model being that R(t) decreases at constant rate with respect to the population size derivative, $\frac{d}{dt}R(t) = -\xi \frac{d}{dt}N(t)$, where ξ is the amount of resources consumed to produce a new population unit. Solving R(t) in terms of N(t) yields $R(t) = \xi[K - N(t)] = R(0) - \xi N(t)$, where $K = \frac{R(0)}{\xi}$ is the carrying capacity, the overpopulation size that consumes all the resources.

On the other hand, it is natural to assume that the population growth rate $\frac{\frac{d}{dt}N(t)}{N(t)}$ is proportional to the availability of nutrients, i.e., $\frac{\frac{d}{dt}N(t)}{N(t)} = KR(t)$, and hence, $\frac{d}{dt}N(t) = KR(0)N(t)\left(1 - \frac{N(t)}{R(0)/\xi}\right)$, which we shall rewrite in the traditional Verhulst form in (2):

$$\frac{\mathrm{d}}{\mathrm{d}t}N(t) = r N(t) \left(1 - \frac{N(t)}{K}\right) \quad \Longrightarrow \quad N(t) = \frac{K N(0)}{N(0) + (K - N(0)) \,\mathrm{e}^{-rt}}.$$

It is sometimes more convenient to rewrite (2) in terms of the rate $\alpha(t) = \frac{N(t)}{K} \in [0, 1]$,

$$\frac{\mathrm{d}}{\mathrm{d}t}\,\alpha(t) = r\,\alpha(t)(1-\alpha(t))\,,\tag{21}$$

and for lattice observations of the populations size, using $\alpha(n) = \frac{1+\rho}{\rho} x_n$, $r = 1 + \rho$, to approximate (21) with the difference equation

$$x_{n+1} = r x_n (1 - x_n), \ n = 0, 1, \dots,$$
 (22)

known as the logistic map. As pointed out before, the logistic parabola $G_{2,2,1,1}(x) = x (1-x) \mathbb{I}_{(0,1)}(x)$ is proportional to the PDF $f_{U_{2:3}}(x) = 6 x (1-x) \mathbb{I}_{(0,1)}(x)$ of the middle OS $U_{2:3}$ of n = 3 IID standard uniform RVs.

It is obvious that the steady state $x_{n+1} = x_n$ is attained either at the root $x_n = 0$ or at the root $x_n = 1 - \frac{1}{r}$. It seems far-fetched to use the fixed point method and the iterative expression (22) to solve x = f(x) = rx(1-x), namely because whenever $r \notin (1,3)$, we have that $\left| f'\left(1 - \frac{1}{r}\right) \right| \ge 1$, and hence, numerical instabilities are observed outside the range (1,3). As the condition $x_n \in [0,1]$, n = 1,2,..., is fulfilled for $r \in (0,4]$, for $r \in [3,4]$, we observe that as r increases, there are first periodic oscillations in the sequence of iterates (Feigenbaum bifurcations), and then, for $r > 1 + \sqrt{5}$, chaos. For details, consult Schroeder [46], ch. XII, or Peitgen et al. [91], ch. 10–11.

6.2.2. Gompertz and Hyper-Logistic Growth

The assumption on the decrease of resources can be modified, for instance, assuming a logarithmic or polynomial decrease rate of resources.

If instead of $\frac{d}{dt}R(t) = -\xi \frac{d}{dt}N(t)$, we assume now that R(t) decreases at constant rate with the intrinsic growth rate of the population, $\frac{d}{dt}R(t) = -\xi \frac{d}{dt}N(t)$, whose solution is $R(t) = -\xi \ln(N(t)) + c = -\xi \ln\left[\frac{N(t)}{M}\right]$ since at overpopulation *M*, all resources are consumed. Hence, in terms of the rate $\alpha(t) = \frac{N(t)}{K} \in [0, 1]$,

$$\frac{\mathrm{d}}{\mathrm{d}t}\alpha(t) = \xi \,\alpha(t) [-\ln(\alpha(t))] \quad \Longrightarrow \quad \alpha(t) = \mathrm{e}^{-\mathrm{e}^{-\xi t}},$$

the Gompertz (or Gumbel) CDF, see Section 4, and below a discussion of the Gompertz map. With polynomial decreasing resources

$$\frac{\mathrm{d}}{\mathrm{d}t}R(t) = -\xi \left[K - N(t)\right]^{\gamma - 1} \frac{\mathrm{d}}{\mathrm{d}t}N(t) \implies R(t) = \frac{\xi}{\gamma} \left[K - N(t)\right]^{\gamma}$$

(obviously, the case K = 1 is what we assumed for the logistic model) and in terms of the rate $\alpha(t) = \frac{N(t)}{K} \in [0, 1]$, we obtain the hyper-logistic population dynamics model

$$\frac{\mathrm{d}}{\mathrm{d}t}\,\alpha(t) = \,K\frac{\xi K^{\gamma}}{\gamma}\,\alpha(t)[1-\alpha(t)]^{\gamma},$$

a Blumberg equation, see case 2 associated with (20).

6.2.3. The Logistic Map with Random Reproducing Rate

Rewriting (22) as

$$x_{n+1} = 4 r^* x_n (1 - x_n), n = 0, 1, \dots, r^* \in (0, 1],$$

the parameter r^* reflecting the population reproduction rate; in many situations, it makes sense to consider that, instead of a parameter, the reproduction rate is a random variable *R* with support (0,1). For instance, contrarily to intuition, reproduction rate can increase with population density (Allee effect, see Stephens et al. [115], Berec et al. [116], Kramer et al. [117] and Aleixo et al. [92,94]).

The family of PDFs of Beta RVs, $X \frown \text{Beta}(p,q)$, in (8), provides a huge diversity of shapes, and has the advantage of staying within the family of Blumberg hyper-logistic population models. We shall therefore consider the system

$$x_{n+1} = 4 R x_n (1 - x_n), n = 0, 1, \dots, R \frown Beta(p,q).$$

A judicious choice of parameters so that the mode $\frac{p+1}{p+q-2}$ matches the empirical mode can be a useful model. Alternatively, previous empiric information on the central location and on the dispersion of *R* can serve as a guideline to choose the range of the parameters *p* and *q*.

6.2.4. Schwarzian Derivative of Hyper-Logistic and Hyper-Gompertz Maps

The orbit of any point $x \in \mathbb{R}$, i.e., its behavior under iteration of f, is given by the sequence $x, f(x), f(f(x)), f(f(f(x))), \dots$. We denote the points in the orbit $x, f(x), f^{\circ 2}(x), f^{\circ 3}(x), \dots$. If f(p) = p, implying that $f^{\circ n}(p) = p$, we say that p is a fixed point for f, and q is a periodic point of period n for f if $f^{\circ n}(q) = q$. This is the prime period of q if it is the least positive integer n for which $f^{\circ n}(q) = q$.

The Schwarzian derivative of a smooth interval map $f : (0,1) \rightarrow [0,1], f \in C^3$ is defined as

$$S(f(x)) = \frac{f'''(x)}{f'(x)} - \frac{3}{2} \left(\frac{f''(x)}{f'(x)}\right)^2.$$

Singer [40] established its relevance in one-dimensional dynamics showing that the negative Schwarzian derivative of the map $f : I \to I$ implies that for every stable periodic point x of period n, there exists an i < n and a critical point c or endpoint of I such that $y \in [c, f^{\circ i}(x)]$ implies $f^{\circ kn}(y) \to f^{\circ i}(x)$ as $k \to \infty$.

Further, consider the Sharkovskii total ordering (but not well-ordering) of the positive integers

used by Sharkovskii [42] to prove that the existence of period p = 3 implies the existence of any other period length. However, most of those orbits are unstable, as Schroeder [46], pp. 285–286, poetically states, "they are the 'ghosts' of orbits that were stable for smaller r values". Further, Li and Yorke [43] proved that period p = 3 implies chaos: the existence of a period-3 cycle implies the existence of an uncountable infinitude of chaotic points that never map to any cycle. For further information on wandering intervals and sensitivity on initial conditions, consult Harrison [118], and for general information on Schwarzian derivatives, see Cooper [119] and Devaney [120] (ch. 11).

Below, we establish that the hyper-logistic and hyper-Gompertz maps verify Singer [40] and Guckenheimer [41] assumptions, implying thus the nonexistence of wandering intervals. From Sharkovskii [42] and Li and Yorke [43] results, they share with the logistic map instabilities, bifurcations, and chaos when, for the fixed point x^* , r increases beyond the values for which $|f'(x^*)| < 1$. For thorough information on the dynamics of one-dimensional maps, consult Sharkovsky et al. [121].

0

6.2.5. Hyper-Logistic Maps

In what concerns the family of unimodal maps

$$r G_{p,q,1,1}(x) = r x^{p-1} (1-x)^{q-1} : (0,1) \to (0,1),$$

with $r \in \left(0, \left(\frac{p-1}{p+q-2}\right)^{1-p} \left(\frac{q-1}{p+q-2}\right)^{1-q}\right)$ and $p,q > 1,$
 $G'_{p,q,1,1}(x) = 0 \quad \text{for} \quad x = c = \frac{p-1}{p+q-2}, \quad G''_{p,q,1,1}(c) < 0$

and

$$\left(\frac{p-1}{p+q-2}\right)^{1-p} \left(\frac{q-1}{p+q-2}\right)^{1-q} G_{p,q,1,1}(c) = 1$$

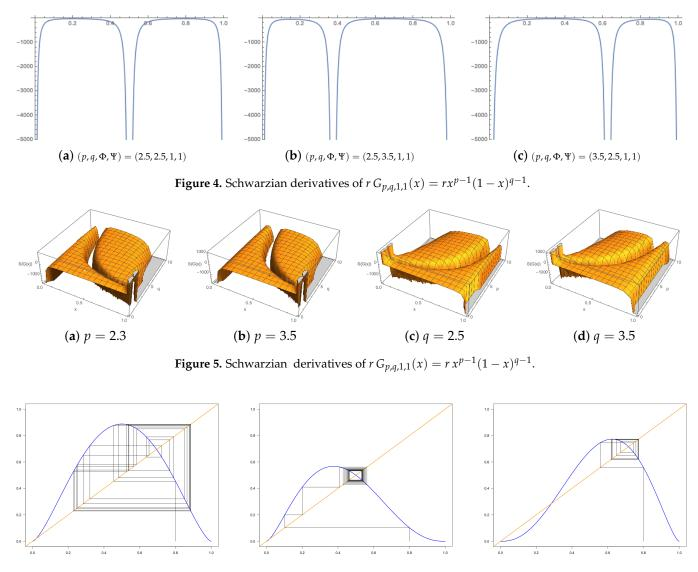
The Schwarzian derivatives are

$$S(G_{p,q,1,1}(x)) = \frac{A}{2x^2(x-1)^2[1+p(x-1)+(q-2)x]^2},$$

where

$$\begin{split} A &= -p^4(x-1)^4 - 4p^3(x-1)^3[1 + (q-2)x] - \\ &\quad - (q^2 - 3q + 2)x^2[6 + 4(q-3)x + (q^2 - 5q + 6)x^2] - \\ &\quad - p^2(x-1)^2[5 + (12q-22)x + (6q^2 - 24q + 23)x^2] - \\ &\quad - 2p(x-1)[1 + (4q-7)x + (6q^2 - 23q + 20)x^2 + (2q^3 - 12q^2 + 23q - 14)x^3]. \end{split}$$

See Figures 4 and 5, and a sample of orbits and of bifurcations in Figures 6 and 7.



(**a**) 7.1 *G*_{2.5,2.5,1,1}

(**b**) 8 *G*_{2.5,3.5,1,1}

Figure 6. Hyper-logistic orbits.

(**c**) 10.9 *G*_{3.5,2.5,1,1}



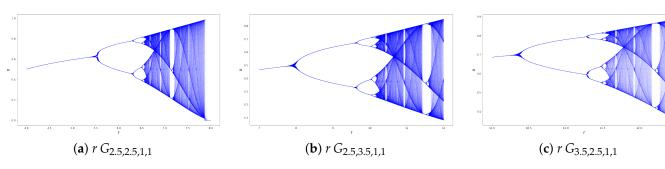


Figure 7. Hyper-logistic bifurcation diagrams.

6.2.6. Hyper-Gompertz Maps

In what concerns the family of unimodal maps

$$r G_{p,1,1,\Psi}(x) = r x^{p-1} (-\ln x)^{\Psi-1} : (0,1) \to (0,1),$$

with $r \in \left(0, \left(\frac{p-1}{\Psi-1}e\right)^{\Psi-1}\right)$ and p, q > 1,

$$G'_{p,1,1,\Psi}(x) = 0$$
 for $x = c = e^{-\frac{\Psi-1}{p-1}}$, $G''_{p,1,1,\Psi}(c) < 0$

and

$$\left(\frac{p-1}{\Psi-1}\,\mathrm{e}\right)^{\Psi-1}G_{p,1,1,\Psi}(c)=1.$$

The Schwarzian derivatives are

$$S(G_{p,1,1,\Psi}(x)) = \frac{B}{2x^2(\ln x)^2[\Psi - 1 + (p-1)\ln x]^2},$$

where

$$B = -\Big[\Psi(\Psi - 1)^2(\Psi - 2) + 4(p - 1)\Psi(\Psi^2 - 3\Psi + 2)\ln x + + (6p^2 - 12p + 5)(\Psi - 1)^2(\ln x)^2 + (4p^3 - 12p^2 + 10p - 2)(\Psi - 1)(\ln x)^3 + + p(p - 1)^2(p - 2)(\ln x)^4\Big].$$

See Figures 8 and 9, and some orbits and bifurcations in Figures 10 and 11.

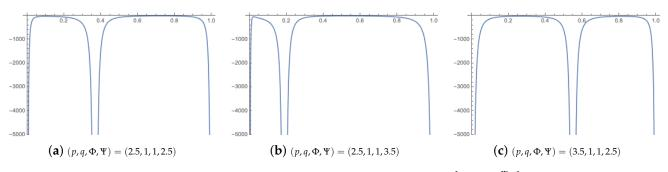


Figure 8. Schwarzian derivatives of $r G_{p,1,1,\Psi}(x) = rx^{p-1}(-\ln x)^{\Psi-1}$.

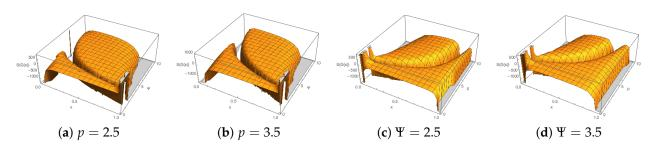


Figure 9. Schwarzian derivatives of $r G_{p,1,1,\Psi}(x) = r x^{p-1} (-\ln x)^{\Psi-1}$.

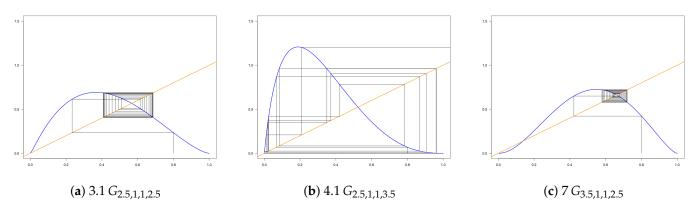


Figure 10. Hyper-Gompertz orbits.

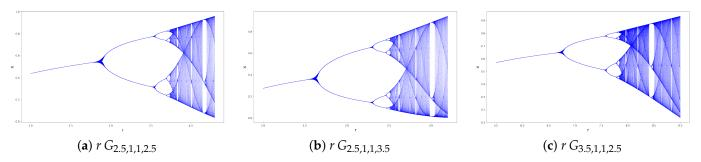


Figure 11. Hyper-Gompertz bifurcation diagrams.

6.3. Population Growth Models and EV Distributions

Rewriting $N(t) = \frac{K}{1+e^{-rt-C}}$, where $e^{-C} = \frac{K-N(0)}{N(0)}$, the solution of the basic Verhulst population growth DE in (2) is proportional to the GMS logistic CDF with location -C/r and scale 1/r.

The solution $N(t) = K \exp(-e^{-rt+C})$ of the Gompertz DE in (3) is proportional to the Gumbel CDF in the classical IID framework, with location and scale parameters -C/r and 1/r, respectively.

Further, the solution $N(t) = \frac{K}{1+t^{-rr}} \mathbb{I}_{[0,\infty)}(x)$ of $\frac{d}{dt} N(t) = \frac{r}{t} N(t) \left[1 - \frac{N(t)}{K}\right]$ is proportional to the log-logistic CDF, also a stable distribution of maxima of geometrically thinned IID RVs.

On the other hand, $\frac{d}{dt}N_{\nu}(t) = r x^{\nu}N_{\nu}(t) \left[-\ln \frac{N_{\nu}(t)}{K}\right]$, r > 0, has solution $N_{\nu}(t) = \exp\left(e^{-\frac{rx^{\nu+1}}{\nu+1}+C}\right)$, *C* constant. Hence, letting $\nu \to -1$ with $C = \frac{r}{\nu+1}$ and using L'Hôpital's rule, we get $\lim_{\nu \to -1} -r \frac{x^{\nu+1}-1}{\nu+1} = -r \ln x$ and we obtain the solution $N_{-1}(t) = \exp(-x^{-1}) \mathbb{I}_{[0,\infty)}(x)$, the Fréchet-1 distribution of maxima in the IID classical Fréchet [98] and Fisher and Tippett [99] setting.

Three equations modeling three patterns of extremes: sustainable logistic growth with the Verhulst model (2), moderate EVT Gumbel growth with the Gompertz model (3), and heavy tailed EVT Fréchet-1 growth with the above $\lim_{\nu\to -1} \frac{d}{dt} N_{\nu}(t) = r x^{\nu} N_{\nu}(t) \left[-\ln \frac{N_{\nu}(t)}{K} \right]$, r > 0, model. The EVT Weibull model has also been used to fit population growth, namely in forests (Yang et al. [3]; Payandeh and Wang [4]).

We can speculate that evolution and adaptation, together with the need to preserve ecological equilibrium frameworks, are at the source of sustainable logistic growth in most natural populations, while viral spread or cancer tumor cell growth tends to overpass the availability of resources.

On the other hand, in adverse situations such as extreme climate, spread of epidemics or catastrophic circumstances such as the periodic "el Niño", populations can decrease to minima compatible with collective species survival. Observe that in subfigures (c) of Figure 6 and Figure 10, there is a fixed point to the left of the mode of that unimodal map. Observe also that the solution of

$$\frac{\mathrm{d}}{\mathrm{d}t}N(t) = r\left[1 - \frac{N(t)}{K}\right]\left[-\ln\left(1 - \frac{N(t)}{K}\right)\right]$$

is proportional to a min-Gumbel CDF. Figure 12 exhibits the pattern of bifurcations and ultimate chaos of the non-linear maps $x_{n+1} = r x_n (-\ln x_n)$ and $x_{n+1} = r (1 - x_n) [-\ln(1 - x_n)]$.

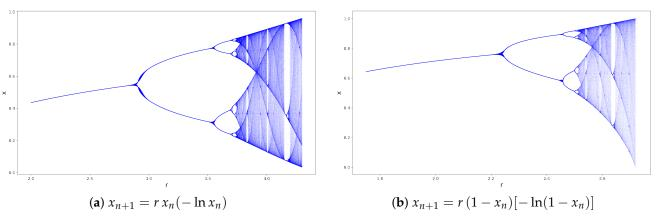


Figure 12. Bifurcation diagrams for the Gompertz map $x_{n+1} = r x_n(-\ln x_n)$ (Gumbel) and for the modified Gompertz map $x_{n+1} = r (1 - x_n)[-\ln(1 - x_n)]$ (min-Gumbel).

In what follows, we examine geo-extreme solutions of the Blumberg [16] hyper-logistic model, and EVT solutions of the Turner et al. [17,18] hyper-Gompertz model.

It is curious to observe that the special case p = q = 2 of the Blumberg model corresponds to the Verhulst Equation (2) with logistic solution, and the special case $p = \Psi = 2$ in the Turner equation is the Gompertz Equation (3) with the solution proportional to the Gumbel CDF —in other words, the limiting case $\xi \to 0$ in the general GMS distribution (19) and in the GEV (12), respectively.

Below, we indicate that in order to obtain the other GMS solutions via the Blumberg equation, we must consider fractional exponents $p - 1 = 1 \pm \frac{1}{\alpha}$ and $q - 1 = 1 \mp \frac{1}{\alpha}$, and that the other EVT-connected solutions via the Turner equation are obtained with p = 1 and $2 \neq \Psi \in \mathbb{R}$.

The solutions of the Blumberg Equation (4), $\frac{d}{dt}N(t) = r [N(t)]^{p-1} \left[1 - \frac{N(t)}{K}\right]^{q-1}$, for any choice of parameters p, q > 0 such that p + q = 4 is a geo-stable EV distribution. More precisely, using fractional exponents $p - 1 = 1 - \frac{1}{\alpha}$ and $q - 1 = 1 + \frac{1}{\alpha}$,

$$\frac{\mathrm{d}N(t)}{\mathrm{d}t} = r \left[N(t) \right]^{1-\frac{1}{\alpha}} \left[1 - \frac{N(t)}{K} \right]^{1+\frac{1}{\alpha}} :$$

- When $\alpha > 0$, we get a solution that is proportional to the log-logistic CDF with shape parameter α , location parameter $-\frac{C}{rK^{-1/\alpha}}$, and scale parameter $\frac{\alpha}{rK^{-1/\alpha}}$;
- When $\alpha < 0$, we get a solution that is proportional to the backward log-logistic CDF with shape parameter $-\alpha$, location parameter $-\frac{C}{rK^{-1/\alpha}}$, and scale parameter $-\frac{\alpha}{rK^{-1/\alpha}}$;
- When $\frac{1}{\alpha} \rightarrow 0$, the solution of the Verhulst equation is proportional to the logistic CDF. Figure 13 exhibits the pattern of bifurcations and ultimate chaos of the non-linear

map $x_{n+1} = r x_n^{1-\frac{1}{2}} (1-x_n)^{1+\frac{1}{2}}$, and the animation in Supplementary materials shows the corresponding evolution of different initial conditions as a function of *r*.

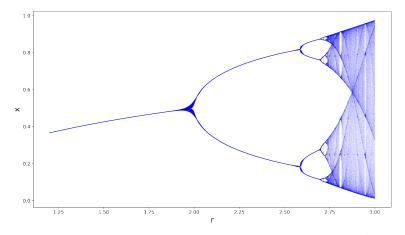


Figure 13. Bifurcation diagram for the Blumberg map $x_{n+1} = r x_n^{1-\frac{1}{2}} (1 - x_n)^{1+\frac{1}{2}}$ (log-logistic-2), see Figure S1 in Supplementary materials.

For mathematical details, see Appendix B.

6.3.2. Turner Equation and EV Models

• For p = 2 and $\Psi = 2 + \frac{1}{\alpha}$, in (5), the solution of

$$\frac{\mathrm{d}}{\mathrm{dt}} N(t) = r N(t) \left[-\ln\left(\frac{N(t)}{K}\right) \right]^{1+\frac{1}{\alpha}}$$

is proportional to the EV Fréchet CDF, in (13), or to the max-Weibull CDF, in (15), when $\alpha > 0$ or $\alpha < 0$, respectively;

• When $\frac{1}{\alpha} \rightarrow 0$ —in other words, when we have the Gompertz Equation (3)—the solution is proportional to the Gumbel CDF, in (14).

On the other hand, the modified Turner equation

$$\frac{\mathrm{d}N(t)}{\mathrm{d}t} = r \left[1 - \frac{N(t)}{K}\right] \left[-\ln\left(1 - \frac{N(t)}{K}\right)\right]^{1 + \frac{1}{\alpha}}.$$

i.e., q = 2 and $\Phi = 2 + \frac{1}{\alpha}$, has the solution

$$N(t) = K \left\{ 1 - \exp\left[-\left(-\frac{t - KC/r}{K\alpha/r} \right)^{-\alpha} \right] \right\}$$

Therefore,

- When $\alpha > 0$, the solution is proportional to the min-Fréchet CDF with shape parameter α , location parameter KC/r, and scale parameter $K\alpha/r$;
- When $\alpha < 0$, the solution is proportional to the Weibull CDF with shape parameter $-\alpha$, location parameter KC/r, and scale parameter $-K\alpha/r$. Figure 14 exhibits the pattern of bifurcations and ultimate chaos of the Turner map $x_{n+1} = r x_n (-\ln x_n)^{1+\frac{1}{2}}$ (see also the animation in Supplementary materials showing the corresponding evolution of different initial conditions as a function of r) and of the modified Turner map $x_{n+1} = r (1 - x_n) [-\ln(1 - x_n)]^{1+\frac{1}{2}}$.

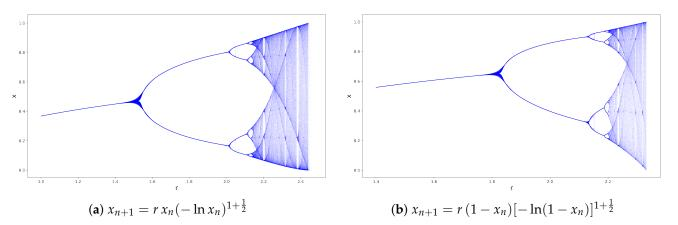


Figure 14. Bifurcation diagrams for the Turner map $x_{n+1} = r x_n (-\ln x_n)^{1+\frac{1}{2}}$ (Fréchet-2, see Figure S2 in Supplementary materials) and for the modified Turner map $x_{n+1} = r (1 - x_n) [-\ln(1 - x_n)]^{1+\frac{1}{2}}$ (Weibull-2).

For mathematical details, see Appendix C.

6.4. Chaos, Indeed?

Dubois [28,44] claimed that the logistic map (10) is not the correct discrete equivalent to the Verhulst logistic DE in (2). His incursive equation

$$x_{n+1} = r x_n (1 - x_{n+1})$$

can be transformed into

$$x_{n+1} = r x_n \left(1 - \frac{r x_n}{1 + r x_n} \right) = \frac{r x_n}{1 + r x_n}$$

which has a stable solution

$$x_n = \frac{r^n x_0}{1 + \frac{(r^n - 1)}{1 - \frac{1}{2}}}$$
(23)

for any value of *r*, since $\left| \frac{r}{(1+rx_n)^2} \right| < 1.$

Thus, (23) is the discrete equivalent to the continuous logistic Verhulst population model, and Dubois [28] concluded that "the chaos emerging from the so-called chaos map is due to instabilities of the Euler algorithm and not from fundamental biological properties of the logistic differential equation".

An investigation of a similar incursive discrete approximation to the Gompertz DE, whose solution is the Gompertz curve, i.e., the Gumbel distribution, when properly normalized, is less satisfactory, since the incursive solution we get approximates a Fréchet-1 distribution instead of the Gumbel distribution.

In fact, consider that the retroaction acts at n + 1, obtaining the difference equation $x_{n+1} = r x_n (-\ln x_{n+1})$, with the same stationary solutions of the Gompertz map $x_{n+1} = r x_n (-\ln x_{n+1})$ —but without bifurcation and ultimate chaos. From $x_{n+1} = r x_n (-\ln x_{n+1})$, we obtain a solution $f_r(x) = rx W(\frac{1}{rx})$, where *W* is Lambert's Logarithmic Product function, taking real values for x > -0.5.

Figure 15a shows that $cx W\left(\frac{1}{cx}\right) \mathbb{I}_{[0,\infty)}(x)$ is a CDF, which is log-concave, and therefore, it is a Mejzler self-decomposable non-stable EV law.

Observe, however, that it is not a good approximation to the Gumbel distribution in $[0, \infty]$. In the graph, c = 2 and the Gumbel distribution is such that the lines meet at the 0.9 quantile, which means that the scale parameter is 0.52688. Although the solution of the Gompertz DE is proportional to the Gumbel distribution, this non-chaotic solution of its discrete counterpart incursive difference equation is patently a rather poor approximation, even for quite large values.

On the other hand, this Logarithmic Product law is in the domain of attraction of the Fréchet distribution with shape parameter 1, whatever the value c > 0, since

$$\lim_{x \to \infty} \frac{1 - ctx W(1/(ctx))}{1 - cx W(1/(cx))} = t^{-1}.$$

In Figure 15b, the comparison of the CDF $2x W\left(\frac{1}{2x}\right) \mathbb{I}_{[0,\infty)}(x)$ and the Fréchet distribution $e^{-\frac{0.44995}{x}} \mathbb{I}_{(0,\infty)}(x)$ (with the scale parameter chosen so that the lines cross at the common 0.9 quantile) shows that this approximation is quite good.

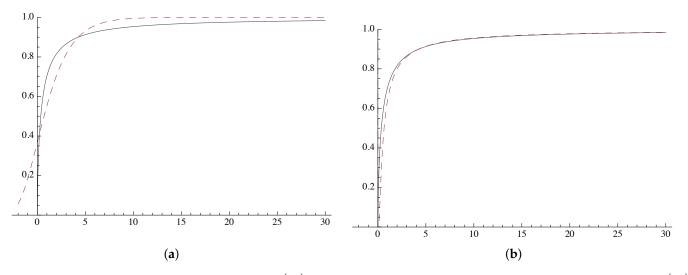


Figure 15. The $2x W\left(\frac{1}{2x}\right) \mathbb{I}_{[0,\infty)}(x)$ solution of the incursive Gompertz map. (**a**) Solid $2x W\left(\frac{1}{2x}\right) \mathbb{I}_{[0,\infty)}(x)$ approximation to dashed $e^{-e^{-0.52688x}}$. (**b**) Solid $2x W\left(\frac{1}{2x}\right) \mathbb{I}_{[0,\infty)}(x)$ approximation to dashed $e^{-\frac{0.44995}{x}} \mathbb{I}_{[0,\infty)}(x)$.

7. Conclusions and Open Problems

Hamlet, who suffered from May–Dubois split personality, annoyed everyone with his "*Chaos or no chaos, that's the question!*", causing poor Ophelia to die of acute boredom cursing Hamlet and the heralds of Doomsday (Foerster et al. [23]). Although we recognize that Dubois [28] presents strong arguments—namely that his incursive solution agrees with the logistic solution of Verhulst's DE in (2)—the fact that following his methodology with the Gompertz-map the incursive recurrence solution is Fréchet-1, while the solution of the DE in (3) is Gumbel, is indeed a weak point and does not contribute to substantiate Dubois' claims.

On the other hand, in biology, there are so many instances of the tendency of immoderate growth, from virus and tumor cells to dominant species or human overpopulation, that instabilities and ultimate chaos seem to be the ubiquitous biological result of such selfish framework (in here, the term "selfish" is used in a loose sense, as in Dawkin's [122], *The Selfish Gene*, voted as the most influential science book of all times). Therefore, although we consider Dubois [28] a challenging paper deserving high credit, May's [27] pathbreaking absurd idea of using the fixed point method to solve a trivial second-order equation has a scientific descent that fully illustrates Einstein's quote "*If at first the idea is not absurd, then there is no hope for it*".

Nonetheless, an interesting open problem is to investigate further incursive recurrence solutions of other nonlinear maps, namely whether they are the right way to approximate the DEs with difference equations.

In addition, a substantial part of this review is to explore EV laws as possible patterns of population growth. It is worth noticing that the widely used logistic and Gompertz (Gumbel) models correspond to the Blumberg [16] p = q = 2 equation and Turner et al. [17,18] $p = \Psi = 2$ equation, respectively.

Further, fractional powers $p = 2 \mp \frac{1}{\alpha}$ and $q = 2 \pm \frac{1}{\alpha}$ in the Blumberg equation lead to log-logistic and backward log-logistic extreme geo-stable models multiplied by the carrying capacity *K*. In what regards the Turner et al. [17,18] equation, p = 2 and $\Psi = 2 \pm \frac{1}{\alpha}$, eventually fractional, lead to the remaining Fréchet- α and min-Weibull- α EV distributions multiplied by the carrying capacity.

The delimitation of several regions (sudden extinction; stability with symbolic sequences CL^{∞} ; stability with symbolic sequences CR^{∞} ; period doubling; chaotic; Allee effect caused extinction; differed extinction) exhibited in Figure 1.3 of Aleixo et al. [94] in what concerns the hyper-logistic maps $x_{n+1} = r x^p (1 - x)$, is still a challenging open problem for the hyper-Gompertz map, namely for the EVT and geo-thinned EVT maps.

In what regards the observation that 1 - x is the first-order approximation of $-\ln x$, implying that the logistic model may be considered a first-order approximation of the Gompertz model, we might as well say that $e^{-x} = 1 - x + \cdots$. Therefore, differential equation models connected to gamma instead of beta or BetaBoop functions present a new field of research.

Recent research work on the logistic equation, namely Area and Nieto [61], using Prabhakar fractional calculus, deserve intense follow-up, namely applying their ideas to the hyper-logistic and to the hyper-Gompertz maps addressed in the present research work. For more information on the area and working methodology, consult El-Sayed et al. [123] and Giusti et al. [124].

Golmankhaneh and Cattani [125] used an analogue of the classical Euler method in fractal calculus useful for solving fractal DEs or for finding approximate analytical solutions, studying a fractal logistic equation using fractal derivative instead of the usual derivative in the Verhulst equation. Golmankhaneh and Fernandez [126] investigated stable distributions in fractal Cantor sets. It would be interesting to develop EVT and geo-EVT stability in fractal sets, namely middle- κ Cantor sets, and to characterize domains of attraction. In what regards extensions of EVT, an explicit description of the \mathcal{M}_{∞} Mejzler class, namely identification of its extreme points and obtaining a Choquet representation, would be an interesting development.

So far, we could not find closed results connected to the $G_{1,1,\Phi,\Psi}$ function, even for simple choices of $\Phi, \Psi \neq 1$. On the other hand, it would be interesting to investigate further the generalized Pareto growth model investigated in Brilhante et al. [21], since the generalized Pareto distribution is closely tied to the GEV distribution.

Supplementary Materials: The following supporting information can be downloaded at: https://www.mdpi.com/article/10.3390/fractalfract7020194/s1.

Author Contributions: Conceptualization, M.F.B., M.I.G., S.M., D.P. and P.P.; methodology, M.F.B., M.I.G., S.M., D.P. and P.P.; software, M.F.B. and P.P.; validation, M.F.B., M.I.G., S.M., D.P. and P.P.; formal analysis, M.F.B., M.I.G., S.M. and D.P.; investigation, M.F.B., M.I.G., S.M., D.P. and P.P.; resources, not applicable; data curation, not applicable; writing—original draft preparation, M.F.B., M.I.G., S.M., D.P. and P.P.; writing—review and editing, M.F.B., M.I.G., S.M., D.P. and P.P.; visualization, M.F.B. and P.P.; supervision, M.I.G.; project administration, M.I.G.; funding acquisition, M.F.B., M.I.G., S.M., D.P. and P.P. All authors have read and agreed to the published version of the manuscript.

Funding: This research was partially funded by National Funds through FCT—Fundação para a Ciência e a Tecnologia, Portugal, project UIDB/MAT/00006/2020 (CEA/UL), and HiTEc Cost Action CA21163.

Institutional Review Board Statement: Not applicable.

Informed Consent Statement: Not applicable.

Data Availability Statement: Not applicable.

Acknowledgments: We are thankful to the reviewers for their constructive indications, and for commenting this long paper in record time.

Conflicts of Interest: The authors declare no conflicts of interest.

Abbreviations

The following abbreviations are used in this manuscript:

- CDF cumulative distribution function
- DE differential equation
- EV extreme value
- EVT extreme value theory
- GEV general extreme value
- GMS geo-max stable
- IID independent, identically distributed
- MS max-stable
- OS order statistic
- PDF probability density function
- RV random variable

Appendix A

Theorem A1. For $p, q, \Phi, \Psi > 0$, consider

$$G_{p,q,\Phi,\Psi}(x) = x^{p-1}(1-x)^{q-1}(-\ln(1-x))^{\Phi-1}(-\ln x)^{\Psi-1}I_{(0,1)}(x),$$

already defined in (1). If $\min\{p,q\} + \min\{\Phi,\Psi\} > 1$, then

$$\int_0^1 G_{p,q,\Phi,\Psi}(x) \,\mathrm{d}x < \infty. \tag{A1}$$

Proof. Let $p, q, \Phi, \Psi > 0$, suppose that $1 < \min\{p, q\} + \min\{\Phi, \Psi\}$ and consider $G_{p,q,\Phi,\Psi}(x)$ in (1). By Hölder's inequality, for $a, b \ge 1$ such that

$$\frac{1}{a} + \frac{1}{b} = 1, \tag{A2}$$

we have

$$\int_{0}^{1} G_{p,q,\Phi,\Psi}(x) dx =$$

$$= \int_{0}^{1} x^{p-1} (1-x)^{q-1} [-\ln(1-x)]^{\Phi-1} (-\ln x)^{\Psi-1} dx$$

$$\leq \left\{ \int_{0}^{1} \left[x^{p-1} (1-x)^{q-1} \right]^{a} dx \right\}^{\frac{1}{a}} \left\{ \int_{0}^{1} \left[[-\ln(1-x)]^{\Phi-1} (-\ln x)^{\Psi-1} \right]^{b} dx \right\}^{\frac{1}{b}}.$$
(A3)

In what concerns the first integral in (A3),

$$\int_0^1 \left[x^{p-1} (1-x)^{q-1} \right]^a \mathrm{d}x,\tag{A4}$$

we have

$$\int_0^1 x^{a(p-1)} (1-x)^{a(q-1)} dx = B(a(p-1)+1, a(q-1)+1),$$

as long as a(1-p) < 1 and a(1-q) < 1. We have four cases:

- 1. If $1 \le p, q$, then conditions a(1-p) < 1 and a(1-q) < 1 are both verified, since $a \ge 1$.
- 2. If 0 < p, q < 1, then

$$a(1-p) < 1 \land a(1-q) < 1 \quad \Longleftrightarrow \quad a < \frac{1}{1-\min\{p,q\}}$$

3. If $0 and <math>1 \le q$, then a(1-p) < 1 and a(1-q) < 1 are verified if

$$a < \frac{1}{1-p} = \frac{1}{1-\min\{p,q\}}$$

4. If 0 < q < 1 and $1 \le p$, then a(1-p) < 1 and a(1-q) < 1 are verified if

$$a < \frac{1}{1-q} = \frac{1}{1-\min\{p,q\}}$$

Hence, if 0 or <math>0 < q < 1, then $\int_0^1 \left[x^{p-1} (1-x)^{q-1} \right]^a dx < \infty$ if

$$a < \frac{1}{1 - \min\{p, q\}}.\tag{A5}$$

Notice that $\frac{1}{1 - \min\{p, q\}} > 1$, if 0 or <math>0 < q < 1. Let us now consider the second integral in (A3),

$$\int_0^1 [-\ln(1-x)]^{b(\Phi-1)} (-\ln x)^{b(\Psi-1)} dx.$$
 (A6)

First notice that, for $\alpha > 0$,

$$\int_0^1 (-\ln x)^{\alpha} dx \stackrel{x=\exp(-y)}{=} \int_0^{+\infty} y^{\alpha} \exp(-y) dy = \Gamma(\alpha+1)$$

and that

$$\int_0^1 [-\ln(1-x)]^{\alpha} dx \stackrel{y=1-x}{=} \int_0^1 (-\ln y)^{\alpha} dx = \Gamma(\alpha+1).$$

We have

$$\int_{0}^{1} [-\ln(1-x)]^{b(\Phi-1)} (-\ln x)^{b(\Psi-1)} dx =$$

$$= \int_{0}^{\frac{1}{e}} [-\ln(1-x)]^{b(\Phi-1)} (-\ln x)^{b(\Psi-1)} dx \qquad (A7)$$

$$+ \int_{1}^{1-\frac{1}{e}} [-\ln(1-x)]^{b(\Phi-1)} (-\ln x)^{b(\Psi-1)} dx$$

$$+ \int_{1-\frac{1}{e}}^{1} \left[-\ln(1-x)\right]^{b(\Phi-1)} (-\ln x)^{b(\Psi-1)} dx,$$
(A8)

and

$$0 < x < \frac{1}{e} \quad \Longleftrightarrow \quad \infty > -\ln x > -\ln \frac{1}{e} = 1 \quad \Longleftrightarrow 1 < -\ln x \tag{A9}$$

$$1 - \frac{1}{e} < x < 1 \quad \Longleftrightarrow \quad 1 - \left(1 - \frac{1}{e}\right) > 1 - x > 0 \iff 1 < -\ln(1 - x).$$
(A10)

Again, we have four cases to consider:

1. $0 < \Phi, \Psi < 1$. In this case, from (A9) we get $(-\ln x)^{b(\Psi-1)} < 1$ and, consequently,

$$\int_{0}^{\frac{1}{e}} [-\ln(1-x)]^{b(\Phi-1)} (-\ln x)^{b(\Psi-1)} dx \leq \int_{0}^{\frac{1}{e}} (-\ln(1-x))^{b(\Phi-1)} dx$$
$$\leq \int_{0}^{1} (-\ln(1-x))^{b(\Phi-1)} dx$$
$$= \Gamma(b(\Phi-1)+1),$$

if

 $b(\Phi-1)+1>0 \quad \Leftrightarrow \quad b<rac{1}{1-\Phi}.$

However, from (A2),

 $\frac{1}{a} + \frac{1}{b} = 1 \quad \Longleftrightarrow \quad b = \frac{a}{a-1}.$ (A11)

Hence, when $0 < \Phi, \Psi < 1$, the integral (A7) is finite if

$$b < \frac{1}{1 - \Phi} \qquad \Longleftrightarrow \qquad \frac{a}{a - 1} < \frac{1}{1 - \Phi} \qquad \Longleftrightarrow \qquad a - a\Phi < a - 1$$
$$\iff \qquad a > \frac{1}{\Phi}. \tag{A12}$$

Again, for $0 < \Phi$, $\Psi < 1$, from (A10), we get $(-\ln(1-x))^{b(\Phi-1)} < 1$ and, consequently,

$$\begin{split} \int_{1-\frac{1}{e}}^{1} [-\ln(1-x)]^{b(\Phi-1)} (-\ln x)^{b(\Psi-1)} dx &\leq \int_{1-\frac{1}{e}}^{1} (-\ln x)^{b(\Psi-1)} dx \\ &\leq \int_{0}^{1} (-\ln x)^{b(\Psi-1)} dx \\ &= \Gamma(b(\Psi-1)+1), \end{split}$$

if

$$b(\Psi - 1) + 1 > 0 \iff b(\Psi - 1) > -1 \iff b(1 - \Psi) < 1 \iff b < \frac{1}{1 - \Psi}$$
$$\iff \frac{a}{a - 1} < \frac{1}{1 - \Psi} \iff a - a\Psi < a - 1 \iff a\Psi > 1$$
$$\iff a > \frac{1}{\Psi}.$$
(A13)

Hence, when $0 < \Phi, \Psi < 1$, the integral (A8) is finite if condition (A13) is satisfied. From (A12) and (A13),

$$a > \max\left\{\frac{1}{\Phi}, \frac{1}{\Psi}\right\} = \frac{1}{\min\{\Phi, \Psi\}}.$$

Finally,

$$\int_{\frac{1}{e}}^{1-\frac{1}{e}} \left[-\ln(1-x)\right]^{b(\Phi-1)} (-\ln x)^{b(\Psi-1)} dx$$

is finite, since $[-\ln(1-x)]^{b(\Phi-1)}(-\ln x)^{b(\Psi-1)}$ is a continuous bounded function in $\left[\frac{1}{e}, 1-\frac{1}{e}\right]$. We conclude that, when $0 < \Phi, \Psi < 1$, the integral (A6) is finite if

$$a > \frac{1}{\min\{\Phi, \Psi\}}.$$
 (A14)

If $1 < \min\{p, q\} + \min\{\Phi, \Psi\}$, then

$$1-\min\{p,q\}<\min\{\Phi,\Psi\}\iff \frac{1}{1-\min\{p,q\}}>\frac{1}{\min\{\Phi,\Psi\}},$$

and it is possible to find *a* such that

$$1 < \frac{1}{\min\{\Phi,\Psi\}} < a < \frac{1}{1 - \min\{p,q\}},$$

which guarantees (A1).

2. For $\Psi \ge 1$ or $\Phi \ge 1$, we will use Hölder's inequality a second time: let $c, d \ge 1$, such that $\frac{1}{c} + \frac{1}{d} = 1$. Then,

$$\int_0^1 [-\ln(1-x)]^{b(\Phi-1)} (-\ln x)^{b(\Psi-1)} dx$$

$$\leq \left\{ \int_0^1 \left[(-\ln(1-x))^{b(\Phi-1)} \right]^c dx \right\}^{\frac{1}{c}} \left\{ \int_0^1 \left[(-\ln x)^{b(\Psi-1)} \right]^d dx \right\}^{\frac{1}{d}}.$$

If $\Phi, \Psi \geq 1$, then

$$\int_{0}^{1} \left[-\ln(1-x) \right]^{cb(\Phi-1)} \mathrm{d}x = \Gamma(cb(\Phi-1)+1)$$
(A15)

and

$$\int_{0}^{1} (-\ln x)^{db(\Psi-1)} dx = \Gamma(db(\Psi-1)+1)$$
(A16)

and, consequently, we can conclude that, in this case,

$$\int_0^1 [-\ln(1-x)]^{b(\Phi-1)} (-\ln x)^{b(\Psi-1)} dx < \infty$$

3. If $\Psi \ge 1$ and $0 < \Phi < 1$, then equality (A15) is verified if

$$cb(\Phi-1)+1>0 \quad \Longleftrightarrow \quad cb(1-\Phi)<1 \quad \Longleftrightarrow \quad c<rac{1}{b(1-\Phi)}.$$

However, $c \ge 1$ and, from (A11),

$$\frac{1}{b(1-\Phi)} > 1 \iff 1 > b(1-\Phi) \iff 1 > \frac{a}{a-1}(1-\Phi)$$
$$\iff a-1 > a - a\Phi \iff 1 < a\Phi \iff \frac{1}{\Phi} < a$$
$$\iff \frac{1}{\min\{\Phi,\Psi\}} < a.$$

4. The case $\Phi \ge 1$ and $0 < \Psi < 1$ is similar to the previous case and we conclude that (A16) is verified if $\frac{1}{\min{\{\Phi,\Psi\}}} < a$.

In short, if $p, q \ge 1$, the integral (A4) is finite and if $\Phi, \Psi \ge 1$, the integral (A6) is finite, which implies (A1). If 0 or <math>0 < q < 1, the integral (A4) is finite if condition (A5) is satisfied and, if $0 < \Phi < 1$ or $0 < \Psi < 1$, the integral (A6) is finite if condition (A14) is satisfied. If $1 < \min\{p,q\} + \min\{\Phi,\Psi\}$, then conditions (A6) and (A18) are satisfied and, consequently, (A1) is satisfied.

We conclude that if $p, q, \Phi, \Psi > 0$ are such that $1 < \min\{p, q\} + \min\{\Phi, \Psi\}$, then

$$\int_0^1 G_{p,q,\Phi,\Psi}(x) \mathrm{d} x < \infty.$$

Appendix B. Blumberg Equation: Exponents Leading to Geo-Extreme Value Models *Appendix B.1. Blumberg Equation with* p + q = 4

Rewriting the Blumberg DE in (4),

$$\frac{\mathrm{d}N(t)}{\mathrm{d}t} = r[N(t)]^{p-1} \left[1 - \frac{N(t)}{K}\right]^{q-1},$$

as

$$\frac{\mathrm{d}N(t)}{\mathrm{d}t} = r \left[N(t)\right]^{\gamma} \left[1 - \frac{N(t)}{K}\right]^{\theta}, \quad \gamma, \theta \in \mathbb{R}^+ \setminus \{1\},$$
(A17)

(i.e., $p = \gamma + 1$ and $q = \theta + 1$), and hereinafter considering y = N(t)/K, the DE in (A17) is transformed into $y' = r^* y^{\gamma} (1 - y)^{\theta}$, with $r^* = r K^{\gamma - 1}$. The solution is

$$\int \frac{\mathrm{d}y}{y^{\gamma}(1-y)^{\theta}} = \int r^* \mathrm{d}t \quad \Longleftrightarrow \quad \frac{y^{1-\gamma}}{1-\gamma} {}_2F_1(1-\gamma,\theta;2-\gamma;y) = r^*t + C,$$

where ${}_{2}F_{1}(a,b;c;z) = \sum_{n=0}^{\infty} \frac{(a)_{n}(b)_{n} z^{n}}{(c)_{n} n!}$, with $(x)_{n} = x(x+1)\cdots(x+n-1)$, is the hypergeometric function (Whittaker and Watson [31]; Erdélyi et al. [32]) and $C \in \mathbb{R}$. When $2 - \gamma = -n, n = 2, 3, \ldots$, we have $1 - \gamma = -(n+1)$, and therefore, the above hypergeometric function diverges. However, if $\gamma \notin \mathbb{N}$ ($\theta > 0$), the hypergeometric function does converge for |y| < 1.

If $\theta = 2 - \gamma$ (i.e., p + q = 4), we have ${}_2F_1(1 - \gamma, 2 - \gamma; 2 - \gamma, y) = (1 - y)^{\gamma - 1}$. In this particular situation, there is a closed form analytical solution for the DE, since

If we consider $\alpha = \frac{1}{1-\gamma}$, we conclude that

$$\frac{\mathrm{d}N(t)}{\mathrm{d}t} = r \left[N(t)\right]^{1-\frac{1}{\alpha}} \left[1 - \frac{N(t)}{K}\right]^{1+\frac{1}{\alpha}} \implies N(t) = \frac{K}{1 + \left(\frac{t + \frac{C}{r K^{-1/\alpha}}}{\frac{\alpha}{r K^{-1/\alpha}}}\right)^{-\alpha}}$$

Therefore, when $\alpha > 0$, we get a solution that is proportional to the log-logistic CDF with shape parameter α , location parameter $-\frac{C}{rK^{-1/\alpha}}$, and scale parameter $\frac{\alpha}{rK^{-1/\alpha}}$. When $\alpha < 0$, the solution is proportional to the backward log-logistic CDF with shape parameter $-\alpha$, location parameter $-\frac{C}{rK^{-1/\alpha}}$, and scale parameter $-\frac{\alpha}{rK^{-1/\alpha}}$. The constant *C* is determined using the information on N(0), i.e., the initial population size.

Appendix B.2. Verhulst Equation, p = q = 2

The classical Verhulst DE in (2) emerges as special case of the Blumberg DE in (4) when p = q = 2 and $\Phi = \Psi = 1$, i.e.,

$$\frac{\mathrm{d}N(t)}{\mathrm{d}t} = r N(t) \left[1 - \frac{N(t)}{K} \right].$$

This DE can be rewritten as y' = r y(1 - y), whose solution is

$$\int \frac{dy}{y(1-y)} = \int r \, dt \iff \ln y - \ln(1-y) = rt + C \iff$$
$$\iff \ln\left(\frac{y}{1-y}\right) = rt + C \iff y = \frac{1}{1 + \exp(-rt - C)}$$

where $C \in \mathbb{R}$. Hence, the solution

$$N(t) = \frac{K}{1 + \exp(-rt - C)}$$

is now proportional to the logistic CDF with location -C/r and scale 1/r.

Appendix B.3. Pareto Populations

As $GEV_{\xi,\lambda,\delta}(y) = \exp(GP_{\xi,\lambda,\delta}(y) - 1)$, where $GP_{\xi,\lambda,\delta}$ denotes the CDF of a generalized Pareto RV, $X_{\xi,\lambda,\delta} \frown GPareto(\xi,\lambda,\delta)$ with shape parameter $\xi \in \mathbb{R}$, location parameter $\lambda \in \mathbb{R}$, and scale parameter $\delta > 0$, we have

$$GP_{\xi,\lambda,\delta}(x) = \begin{cases} 1 - \exp\left(-\frac{x-\lambda}{\delta}\right) & \xi = 0\\ 1 - \left(1 + \xi \frac{x-\lambda}{\delta}\right)^{-\frac{1}{\xi}} & , \quad \xi, \lambda \in \mathbb{R}, \delta > 0, \end{cases}$$

whose support has left-endpoint λ if $\xi > 0$, and is $\left\lfloor \lambda, \lambda - \frac{\delta}{\xi} \right\rfloor$ if $\xi < 0$. It is interesting to observe that if in (A17), we consider the case $\gamma = 0$, i.e., an absent growth factor, the DE

$$\frac{\mathrm{d}N(t)}{\mathrm{d}t} = r \left[1 - \frac{N(t)}{K}\right]^{\theta},$$

which can be rewritten as $y' = r^*(1-y)^{\theta}$, where $r^* = r/K$, has solution

$$\int \frac{\mathrm{d}y}{(1-y)^{\theta}} = \int r \,\mathrm{d}t \iff \frac{(1-y)^{1-\theta}}{\theta-1} = rt + C \iff y = 1 - \left[(\theta-1)(rt+C)\right]^{1/(\theta-1)} \iff \\ \iff y = 1 - \left[1 + (1-\theta-1)\left(rt+C-\frac{1}{\theta-1}\right)\right]^{1/(1-\theta)}.$$

Considering $\xi = \theta - 1$, we get

$$y = 1 - \left[1 + \xi \left(rt + C - \frac{1}{\xi}\right)\right]^{-1/\xi},$$

and therefore, the solution

$$N(t) = K \left\{ 1 - \left[1 + \xi \left(\frac{t - (1/\xi - C)/r}{1/r} \right) \right]^{-1/\xi} \right\}$$

is proportional to the Generalized Pareto CDF with shape parameter ξ , location parameter $(1/\xi - C)/r$, and scale parameter 1/r.

Appendix C. Turner's Equation: Exponents Leading to Extreme Value Models

Appendix C.1. Gompertz Equation and Max-Gumbel Population

The Gompertz DE in (3), i.e., if $p = \Psi = 2$ and $q = \Phi = 1$ in the corresponding BetaBoop $G_{p,q,\Phi,\Psi}$ function,

$$\frac{\mathrm{d}N(t)}{\mathrm{d}t} = r N(t) \left[-\ln\left(\frac{N(t)}{K}\right) \right],$$

can be rewritten as $y' = ry(-\ln y)$ or, equivalently, as $y' = -r(-y)(-\ln y)$. The solution is

$$\int \frac{1}{(-y)(-\ln y)} dy = -\int r \, dt \Longleftrightarrow \int \frac{-1/y}{-\ln y} dy = -rt + C \Longleftrightarrow \ln(-\ln y) = -rt + C$$
$$\iff y = \exp(-e^{-rt+C}),$$

with $C \in \mathbb{R}$. Hence,

$$N(t) = K \exp(-e^{-rt+C})$$

is proportional to the Gumbel CDF with location parameter -C/r and scale parameter 1/r.

Appendix C.2. Turner Equation and Max-GEV Populations

If we consider $p = \gamma + 1$ and $\Psi = \theta + 1$ in the Turner DE

$$\frac{\mathrm{d}N(t)}{\mathrm{d}t} = r \left[N(t)\right]^{p-1} \left[-\ln\left(\frac{N(t)}{K}\right)\right]^{\Psi-1},$$

i.e.,

$$\frac{\mathrm{d}N(t)}{\mathrm{d}t} = r \left[N(t)\right]^{\gamma} \left[-\ln\left(\frac{N(t)}{K}\right)\right]^{\theta}, \ \gamma, \theta \in \mathbb{R}^+ \setminus \{1\},$$
(A18)

it can be rewritten as $y' = r^* y^{\gamma} (-\ln y)^{\theta}$, where $r^* = K^{\gamma-1}r$. The general solution satisfies the equation

$$\int \frac{\mathrm{d}y}{y^{\gamma}(-\ln y)^{\theta}} = \int r^* \mathrm{d}t \iff \int \frac{\mathrm{d}y}{y^{\gamma}(-\ln y)^{\theta}} = r^* t + C \iff$$
$$\underset{x=-\ln y}{\iff} - \int x^{-\theta} \mathrm{e}^{-(1-\gamma)x} \mathrm{d}x = r^* t + C \iff$$
$$\iff (1-\gamma)^{\theta-1} \Gamma(1-\theta, (1-\gamma)x) = r^* t + C,$$

i.e.,

$$(1-\gamma)^{\theta-1}\Gamma\left(1-\theta,(\gamma-1)\ln\left(\frac{N(t)}{K}\right)\right)=r^*t+C,$$

where $C \in \mathbb{R}$ and $\Gamma(a, z) = \int_{z}^{\infty} t^{a-1} e^{-t} dt$, a > 0, is the incomplete gamma function. Observe that whenever a < 0 in the incomplete gamma function, we can use the other form of the incomplete gamma function $\gamma(a, z) = \int_{0}^{a} z^{a-1} e^{-a} dz = \Gamma(a) - \Gamma(a, z)$, since in this case, $\gamma(a, z) = \frac{z^a}{a} F_1(a, a+1; -z)$, where ${}_1F_1(a, b; z) = \sum_{n=0}^{\infty} \frac{(a)_n}{(b)_n} \frac{z^n}{n!}$ is the confluent hypergeometric function. For thorough information on the incomplete gamma function and on the confluent hypergeometric function, consult Whittaker and Watson [31] and Erdélyi et al. [32].

For the special case $\gamma = 1$ (p = 2) in (A18), i.e.,

$$\frac{\mathrm{d}N(t)}{\mathrm{d}t} = r N(t) \left[-\ln\left(\frac{N(t)}{K}\right) \right]^{\theta},$$

the equation can be rewritten as $y' = ry(-\ln y)^{\theta} = (-r)(-y)(-\ln y)^{\theta}$. The solution is

$$\int \frac{\mathrm{d}y}{(-y)(-\ln y)^{\theta}} = -\int r \,\mathrm{d}t \iff \int \frac{-1/y}{(-\ln y)^{\theta}} \mathrm{d}y = -rt + C \iff$$
$$\iff \frac{1}{1-\theta}(-\ln y)^{1-\theta} = -rt + C \iff (-\ln y)^{1-\theta} = -(1-\theta)(rt - C) \iff$$
$$\iff y = \exp\left(-\left(-\left(1-\theta\right)(rt - C)\right)^{1/(1-\theta)}\right).$$

Using $\xi = \theta - 1$, we have

$$y = \exp\left(-\left(\xi(rt-C)\right)^{-1/\xi}\right) \iff \exp\left(-\left(1+\xi(rt-C-\frac{1}{\xi})\right)^{-1/\xi}\right),$$

i.e.,

$$N(t) = K \exp\left(-\left(1 + \xi\left(\frac{t - (C + 1/\xi)/r)}{1/r}\right)\right)^{-1/\xi}\right),$$

which is proportional to the GEV CDF with shape parameter ξ , location parameter $(C + 1/\xi)/r$, and scale parameter 1/r.

Appendix C.3. Modified Gompertz Equation and Min-Gumbel Population

On the other hand, if we consider the DE associated with the BetaBoop $G_{1,2,2,1}$ function, i.e.,

$$\frac{\mathrm{d}}{\mathrm{dt}}N(t) = r\left[1 - \frac{N(t)}{K}\right] \left[-\ln\left(1 - \frac{N(t)}{K}\right)\right],\tag{A19}$$

similar arguments lead to a min-Gumbel solution as seen below.

Rewriting (A19) as $y' = r^*(1 - y)(-\ln(1 - y))$, where $r^* = r/K$, we get the solution

$$\int \frac{\mathrm{d}y}{(1-y)(-\ln(1-y))} = \int r^* \mathrm{d}t \iff \int \frac{1/(1-y)}{-\ln(1-y)} \mathrm{d}y = r^*t + C \iff \\ \iff \ln(-\ln(1-y)) = r^*t + C \iff y = 1 - \exp\left(-\mathrm{e}^{r^*t + C}\right),$$

where $C \in \mathbb{R}$. Thus,

$$N(t) = K\left(1 - \exp\left(-e^{rt/K+C}\right)\right)$$

is proportional to the min-Gumbel CDF with location parameter -KC/r and scale parameter K/r.

Appendix C.4. Modified Turner Equation and Min-GEV Populations

The more general DE,

$$\frac{\mathrm{d}N(t)}{\mathrm{d}t} = r \Big[1 - \frac{N(t)}{K} \Big] \Big[-\ln \Big(1 - \frac{N(t)}{K} \Big) \Big]^{\gamma}, \ \gamma \in \mathbb{R}^+ \setminus \{1\}$$

(i.e., q = 2 and $\Phi = \gamma + 1$), which can be rewritten as

$$y' = r^*(1-y)[-\ln(1-y)]^{\gamma} \iff y' = (-r^*)[-(1-y)][-\ln(1-y)]^{\gamma}$$

with $r^* = r/K$, has the solution

$$\begin{split} &\int \frac{-\frac{1}{(1-y)}}{[-\ln(1-y)]^{\gamma}} dy = -\int r^* dt \Longleftrightarrow \\ & \Longleftrightarrow \int \left(-\frac{1}{1-y}\right) [-\ln(1-y)]^{-\gamma} dy = -r^* t + C \Longleftrightarrow \\ & \longleftrightarrow \frac{[-\ln(1-y)]^{1-\gamma}}{\gamma-1} = -r^* t + C \\ & \Leftrightarrow [-\ln(1-y)]^{1-\gamma} = (\gamma-1)(-r^* t + C) \\ & \Leftrightarrow -\ln(1-y) = [(\gamma-1)(-r^* t + C)]^{1/(1-\gamma)} \\ & \Leftrightarrow 1-y = \exp\{-[(\gamma-1)(-r^* t + C)]^{1/(1-\gamma)}\} \\ & \Leftrightarrow y = 1 - \exp\{-[(\gamma-1)(-r^* t + C)]^{1/(1-\gamma)}\} \,. \end{split}$$

Using $\alpha = \frac{1}{\gamma - 1}$, we have

$$y = 1 - \exp\left[-\left(-\frac{r^*t - C}{\alpha}\right)^{-\alpha}\right] \iff y = 1 - \exp\left[-\left(-\frac{t - C/r^*}{\alpha/r^*}\right)^{-\alpha}\right].$$

Therefore,

$$N(t) = K \left\{ 1 - \exp\left[-\left(-\frac{t - KC/r}{K\alpha/r} \right)^{-\alpha} \right] \right\},$$

i.e.,

- When $\alpha > 0$, the solution is proportional to the min-Fréchet CDF with shape parameter α , location parameter KC/r, and scale parameter $K\alpha/r$;
- When $\alpha < 0$, the solution is proportional to the Weibull CDF with shape parameter $-\alpha$, location parameter KC/r, and scale parameter $-K\alpha/r$.

References

- 1. de la Croix, D.; Michel, P. *A Theory of Growth. Dynamics and Policy in Overlapping Generations*; Cambridge University Press: Cambridge, UK, 2002.
- 2. Michel, P.; Wigniolle, B. Une présentation simple des dynamiques complexes. Rev. Econ. 1993, 44, 885–911.
- 3. Yang, R.C.; Kozak, A.; Smith, J.H.G. The potential of Weibull-type functions as flexible growth curves. *Can. J. For. Res.* **1978**, *8*, 424–431. [CrossRef]
- 4. Payandeh, B.; Wang, Y. Comparison of the modified Weibull and Richards growth function for developing site index equations. *New For.* **1995**, *9*, 147–155. [CrossRef]
- Laird, A.K. Dynamics of tumour growth: Comparison of growth rates and extrapolation of growth curve to one cell. *Br. J. Cancer* 1965, 19, 278–291. [CrossRef]
- 6. Laird, A.K.; Tyler, S.A.; Barton, A.D. Dynamics of normal growth. Br. J. Cancer 1965, 29, 233–248.
- Norton, L.; Simon, R.; Brereton, H.D.; Bogden, A.E. Predicting the course of Gompertzian growth. *Nature* 1976, 264, 542–545. [CrossRef]
- 8. Bajzer, Z. Gompertzian growth as a self-similar and allometric process. *Growth Dev. Aging* **1999**, *63*, 3–11.
- 9. Waliszewski, P.; Molski, M.; Konarski, J. On the holistic approach in cellular and cancer biology: Nonlinearity, complexity, and quasi-determinism of the dynamic cellular network. *J. Surg. Oncol.* **1998**, *68*, 70–78. [CrossRef]
- Waliszewski, P.; Molski, M.; Konarski, J. On the modification of fractal self-space during cell differentiation or tumor progression. *Fractals* 2000, *8*, 195–203. [CrossRef]
- 11. Waliszewski, P.; Konarski, J. Neuronal differentiation and synapse formation occur in space and time with fractal dimension. *Synapse* **2002**, *43*, 252–258. [CrossRef]
- 12. Waliszewski, P.; Konarski, J. Gompertzian curve reveals fractal properties of tumor growth. *Chaos Solitons Fractals* **2003**, *16*, 665–674. [CrossRef]
- 13. Waliszewski, P.; Konarski, J. A Mystery of the Gompertz Function. In *Fractals in Biology and Medicine. Mathematics and Biosciences in Interaction*; Losa, G.A., Merlini, D., Nonnenmacher, T.F., Weibel, E.R., Eds.; Birkhäuser: Boston, MA, USA, 2005; pp. 277–286.
- 14. Molski, M.; Konarski, J. Tumor growth in the space-time temporal fractal dimension. *Chaos Solitons Fractals* **2008**, *36*, 811–818. [CrossRef]
- 15. Tjørve, K.M.C.; Tjørve, E. The use of Gompertz models in growth analyses, and new Gompertz-model approach: An addition to the Unified-Richards family. *PLoS ONE* **2017**, *12*, e0178691. [CrossRef]
- 16. Blumberg, A.A. Logistic growth functions. J. Theor. Biol. 1968, 21, 42–44. [CrossRef] [PubMed]
- 17. Turner, M.E.; Blumenstein, B.A.; Sebaugh, J.L. A generalization of the logistic law of growth. *Biometrics* **1969**, 25, 577–580. [CrossRef]
- 18. Turner, M.E.; Bradley, E.L.; Kirk, K.A.; Pruitt, K.M. A theory of growth. Math. Biosci. 1976, 29, 367–373. [CrossRef]
- 19. Brilhante, M.F.; Gomes, M.I.; Pestana, D. BetaBoop Brings in Chaos. CMSim—Chaotic Model. Simul. J. 2011, 1, 39–50.
- Brilhante, M.F.; Gomes, M.I.; Pestana, D. Extensions of Verhulst Model in Population Dynamics and Extremes. CMSim—Chaotic Model. Simul. J. 2012, 2, 575–591.
- 21. Brilhante, M.F.; Gomes, M.I.; Pestana, D. Modelling risk of extreme events in generalized Verhulst models. *Revstat Stat. J.* 2019, 17, 145–162.
- Gomes, M.I.; Brilhante, M.F.; Pestana, D. Extensions of the Verhulst Model, Order Statistics and Products of Independent Uniform Random Variables. CMSim—Chaotic Model. Simul. J. 2014, 4, 315–322.
- 23. von Foerster, H.; Mora, P.M.; Amiot, L.W. Doomsday: Friday, 13 November, A.D. 2026. Science 1960, 132, 1291–1295.
- 24. Verhulst, P.-F. Notice sur la loi que la population poursuit dans son accroissement. Corresp. Math. Physics 1838, 113–121.
- 25. Verhulst, P.-F. La loi de l'accroissement de la population. Nouv. Mem. Acad. R. Sci. Belles-Lett. Brux. 1845, 18, 1–42.
- 26. Verhulst, P.-F. Deuxième mémoire sur la loi d'accroissement de la population. In *Mémoires de l'Académie Royale des Sciences, des Lettres et des Beaux-Arts de Belgique;* The European Digital Mathematics Library: Brussels, Belgium, 1847; Volume 20, pp. 1–32.
- 27. May, R. Simple mathematical models with very complicated dynamics. Nature 1976, 261, 459–467. [CrossRef]
- Dubois, D.M. Recurrent generation of Verhulst chaos maps at any order and their stabilization diagram by anticipative control. In *The Logistic Map and the Route to Chaos. Understanding Complex Systems;* Ausloos, M., Dirickx, M., Eds.; Springer: Berlin/Heidelberg, Germany, 2006; pp. 53–75.
- Lorthois, S.; Cassot, F. Fractal analysis of vascular networks: Insights from morphogenesis. J. Theor. Biol. 2010, 262, 614–633. [CrossRef] [PubMed]
- 30. Richards, F.J. A flexible growth functions for empirical use. J. Exp. Bot. 1959, 10, 290–300. [CrossRef]
- 31. Whittaker, E.T.; Watson, G.N. A Course of Modern Analysis, 4th ed.; Cambridge University Press: Cambridge, UK, 1963.
- 32. Erdélyi, A.; Magnus, W.; Oberhettinger, F.; Tricomi, F.G. *Higher Transcendental Functions*; McGraw-Hill: New York, NY, USA, 1953; Volume I.
- 33. Borel, E. Les probabilités dénombrables et leurs applications arithmétiques. *Rend. del Circ. Mat. di Palermo* **1909**, 27, 247–271. [CrossRef]
- 34. Box, G.E.P.; Muller, M.E. A Note on the Generation of Random Normal Deviates. Ann. Math. Stat. 1958, 29, 610–611. [CrossRef]
- 35. Johnson, N.L.; Kotz, S.; Balakrishnan, N. Continuous Univariate Distributions; Wiley: New York, NY, USA, 2018; Volume 2.

- 36. Hadjisavvas, N.; Martinez-Legaz, J.E.; Penot, J.P. (Eds.) *Generalized Convexity and Generalized Monotonicity*; Springer: Berlin/Heidelberg, Germany, 2001; Volume 502.
- 37. Kumaraswamy, P. A generalized probability density function for double-bounded random processes. *J. Hydrol.* **1980**, *46*, 79–88. [CrossRef]
- 38. Rachev, S.T.; Resnick, S. Max-geometric infinite divisibility and stability. Commun. Stat. Stoch. Model. 1991, 7, 191–218. [CrossRef]
- 39. Tsoularis, A.; Wallace, J. Analysis of logistic growth models. *Math. Biosci.* **2002**, *179*, 21–55. [CrossRef]
- 40. Singer, D. Stable Orbits and Bifurcation of Maps of the Interval. SIAM J. Appl. Math. 1978, 35, 260–267. [CrossRef]
- Guckenheimer, J. Sensitive dependence on initial conditions for one-dimensional maps. Commun. Math. Phys. 1979, 70, 133–160. [CrossRef]
- 42. Sharkovskii, A.N. Co-existence of cycles of a continuous mapping of the line into itself. Ukr. Math. J. 1964, 16, 61–71.
- 43. Li, T.Y.; Yorke, J.A. Period three implies chaos. Am. Math. Mon. 1975, 82, 985–992. [CrossRef]
- 44. Dubois, D.M. Review of incursive, hyperincursive and anticipatory system—Foundation of anticipation in electromagnetism. *AIP Conf. Proc.* **2000**, *517*, 3–30.
- 45. Zolotarev, V.M. Mellin–Stieltjes Transforms in Probability Theory. Theory Probab. Appl. 1957, 2, 433–460. [CrossRef]
- Schroeder, M. Fractals, Chaos, Power Laws—Minutes from an Infinite Paradise; Dover Publications: Mineola, New York, USA, 2009.
 Karamata, J. Sur un mode de croissance régulière des fonctions. *Mathematica* 1930, 4, 38–53.
- 48. Bingham, N.H.; Goldie, C.M.; Teugels, J.L. Regular Variation; Cambridge University Press: Cambridge, UK, 1987.
- 49. Feller, W. On regular variation and local limit theorems. In Proceedings of the Fifth Berkeley Symposium on Mathematical Statistics and Probability, Berkeley, CA, USA, 21 June–18 July 1965; Neyman, J., Ed.; University of California Press: Berkeley, CA, USA, 1967; Volume II, pp. 373–388.
- 50. Doeblin, W. Sur l'ensemble des puissances d'une loi de probabilités. Stud. Math. 1940, 9, 71–96. [CrossRef]
- 51. Gnedenko, B.V. On the theory of domains of attraction of stable laws. Uchenye Zap. Moskov Gos. Univ. 1940, 30, 61–72.
- 52. Gnedenko, B.V. Sur la distribution limite du terme maximum d'une série aléatoire. Ann. Math. 1943, 44, 423–453. [CrossRef]
- 53. de Haan, L. On Regular Variation and Its Applications to the Weak Convergence of Sample Extremes; Mathematisch Centrum: Amsterdam, The Netherlands, 1970.
- 54. Bingham, N.H. Factorisation theory and domains of attraction for generalised convolution algebras. *Proc. Lond. Math. Soc.* **1971**, 23, 16–30. [CrossRef]
- 55. Kozubowski, T.J.; Rachev, S.T. Univariate geometric stable distributions. J. Comput. Anal. Appl. 1999, 1, 177–217.
- 56. Stanley, H.E. Scaling, universality and renormalization: Three pillars of modern critical phenomena. *Rev. Mod. Phys.* **1999**, *71*, 358–366. [CrossRef]
- 57. Goursat, E. Cours d'Analyse Mathématique; Gabay: Paris, France, 1904.
- 58. Ross, B. The development of fractional calculus 1695–1900. Hist. Math. 1977, 4, 75–89. [CrossRef]
- 59. Liouville, J. Mémoire sur le calcul des différentielles à indices quelconques. Journal de l'École Polytechnique Paris 1832, 13, 71–162.
- 60. Dugowson, S. Les Différentielles Métaphysiques (Histoire et Philosophie de la Généralisation de l'Ordre de Dérivation). Ph.D. Thesis, Université de Paris Nord, Paris, France, 1994.
- 61. Area, I.; Nieto, J.J. Fractional-order logistic differential equation with Mittag-Leffler-type kernel. *Fractal Fract.* **2021**, *5*, 273. [CrossRef]
- 62. Lavoie, J.L.; Osler, T.J.; Tremblay, R. Fractional derivatives and special functions. SIAM Rev. 1976, 18, 240–268. [CrossRef]
- 63. Luchko, Y. Fractional Integrals and Derivatives: "True" versus "False"; MDPI: Basel, Switzerland, 2021.
- 64. Pestana, D. Some Contributions to Unimodality, Infinite Divisibility and Related Topics. Ph.D. Thesis, University of Sheffield, Sheffield, UK, 1978.
- 65. Gomes, M.I.; Pestana, D. The use of fractional calculus in Probability Theory. Port. Math. 1978, 37, 259–271.
- 66. Lévy, P. Sur une application de la dérivée d'ordre non entier au calcul des probabilités. C. R. Acad. Sci. Paris 1923, 176, 1118–1120.
- Feller, W. On a generalization of Marcel Riesz' potentials and the semi-groups generated by them. In *Meddelanden Lunds* Universitetes Matematiska Seminarium; Supplement Band Dedicated to M. Riesz, Gauthier-Villars; Lunds University: Paris, France, 1952; pp. 75–81.
- 68. Wintner, A. On Heaviside's and Mittag-Leffler's generalization of the exponential function, the symmetric stable distributions of Cauchy-Lévy, and a property of the Γ-function. *J. Math. Pures Appl. (Liouville)* **1959**, *38*, 165–182.
- 69. Wolfe, S.J. On Moments of Probability Distribution Functions; Lectures Notes in Mathematics; Springer: Berlin, Germany, 1975; Volume 457.
- 70. Oldham, K.B.; Spanier, J. *The Fractional Calculus; Theory and Applications of Differentiation and Integration to Arbitrary Order;* Dover Publications: Mineola, NY, USA, 2006.
- Samko, S.G.; Kilbas, A.A.; Marichev, O.I. Fractional Integrals and Derivatives: Theory and Applications; Gordon and Breach: New York, NY, USA, 1993.
- 72. Daftardar-Gejji, V. Fractional Calculus: Theory and Applications; Narosa Publishing House: New Delhi, India, 2013.
- 73. Katugampola, U.N. A New Approach To Generalized Fractional Derivatives. Bull. Math. Anal. Appl. 2014, 6, 1–15.
- 74. Herrmann, R. Fractional Calculus—An Introduction for Physicists; World Scientific: Toh Tuck Link, Singapore, 2018.
- 75. Bernstein, S.N. Sur les fonctions absolument monotones. *Acta Math.* **1928**, 52, 1–66. [CrossRef]
- 76. Feller, W. An Introduction to Probability Theory and Its Applications; Wiley: New York, NY, USA, 1971; Volume II.

- Pestana, D.; Mendonça, S. Higher-order monotone functions and Probability Theory. In *Generalized Convexity and Generalized Monotonicity*; Hadjisavvas, N., Martinez-Legaz, J.E., Penot, J.-P., Eds.; Springer: Berlin/Heidelberg, Germany, 2001; Volume 502, pp. 317–331.
- 78. Choquet, G. Lectures on Analysis, II; Benjamin: New York, NY, USA, 1969.
- 79. Phelps, R.R. Lectures on Choquet's Theorem; Springer: Berlin, Heidelberg, Germany, 2001.
- 80. Khinchine, A.Y. On unimodal distributions. Trams. Res. Inst. Math. Mech. 1938, 2, 1–7. (In Russian)
- 81. Pestana, D. A new proof of Khinchine's theorem and concepts of unimodality. Port. Math. 1980, 39, 357–370.
- 82. Olshen, R.A.; Savage, L.J. A generalized unimodality. J. Appl. Probab. 1970, 7, 21–34. [CrossRef]
- 83. Pestana, D. A note on Pólya's theorem. Trab. de Estad. y de Investig. Oper. 1984, 35, 104–111. [CrossRef]
- 84. Sakovič, D.N. On the Characteristic Functions of Concave Distributions. Theor. Prob. Math. Statist. 1975, 6, 103–108.
- 85. Roberts, A.W.; Varberg, D.E. Convex Funtions; Academic Press: New York, NY, USA, 1973.
- Vivas Cortez, M.J.; Hernández, J.E. Generalized Convexity: A Contemporary Vision about Convexity. 2017. Available online: https://www.researchgate.net/publication/325625874_Generalized_Convexity_A_contemporary_vision_about_Convexity (accessed on 9 November 2022).
- Sitthiwirattham, T.; Nonlaopon, K.; Ali, M.A.; Budak, H. Riemann-Liouville fractional Newton's type Iinequalities for differentiable convex functions. *Fractal Fract.* 2022, 6, 175. [CrossRef]
- Sahoo, S.K.; Tariq, M.; Ahmad, H.; Kodamasingh, B.; Shaikh, A.A.; Botmart, T.; El-Shorbagy, M.A. Some novel fractional integral inequalities over a new class of generalized convex function. *Fractal Fract.* 2022, *6*, 42. [CrossRef]
- Jones, M.C. Kumaraswamy's distribution: A beta-type distribution with some tractability advantages. *Stat. Methodol.* 2009, 6, 70–81. [CrossRef]
- Tjørve, E.; Tjørve, K.M.C. A unified approach to the Richards-model family for use in growth analyses: Why we need only two model forms. *J. Theor. Biol.* 2010, 267, 417–425. [CrossRef]
- 91. Peitgen, H.-O.; Jürgens, H.; Saupe, D. Chaos and Fractals, New Frontiers of Science; Springer: New York, NY, USA, 1992.
- Aleixo, S.M.; Rocha, J.L.; Pestana, D. Populational growth models proportional to beta densities with Allee effect. *Am. Inst. Phys.* 2008, 1124, 3–12.
- Aleixo, S.M.; Rocha, J.L.; Pestana, D. Dynamical behaviour in the parameter space: New populational growth models proportional to beta densities. In Proceedings of the ITI 2009, 31th International Conference on Information Technology Interfaces, Cavtat, Croatia, 22–25 June 2009; Luzar-Stiffler, V., Jarec, I., Bekic, Z., Eds.; IEEE: Piscataway, NJ, USA, 2009; pp. 213–218.
- Aleixo, S.M.; Rocha, J.L.; Pestana, D. Probabilistic Methods in Dynamical Analysis: Population Growths Associated to Models Beta (p,q) with Allee Effect. In *Dynamics, Games and Science, in Honour of Maurício Peixoto and David Rand*; Peixoto, M.M., Pinto, A.A., Rand, D.A.J., Eds.; Springer: New York, NY, USA, 2011; Chapter 5; Volume II, pp. 79–95.
- 95. Rocha, J.L.; Aleixo, S.M. Dynamical analysis in growth models: Blumberg's equation. Discret. Contin. Dyn. Syst. 2013, 18, 783–795.
- Pestana, D.; Aleixo, S.M.; Rocha, J.L. Regular variation, Paretian distributions, and the interplay of light and heavy tails in the fractality of asymptotic models. In *Chaos Theory: Modeling, Simulation and Applications*; Skiadas, C.H., Dimotikalis, I., Skiadas, C., Eds.; World Scientific Books: Singapore, 2011; pp. 309–316.
- 97. Rocha, J.L.; Aleixo, S.M. An extension of Gompertzian growth dynamics: Weibull and Fréchet models. *Math. Biosci. Eng.* **2013**, *10*, 379–398.
- 98. Fréchet, M. Sur la loi de probabilité de l'écart maximum. Ann. Soc. PoloNaise Math. 1927, 6, 93–116.
- 99. Fisher, R.A.; Tippett, L.H.C. Limiting form of the frequency distribution of the largest or smallest member of a sample. *Proc. Camb. Philos. Soc.* **1928**, *24*, 180–190. [CrossRef]
- 100. Davison, A.; Huser, R. Statistics of extremes. Annu. Rev. Stat. Its Appl. 2015, 2, 203-235. [CrossRef]
- Gomes, M.I.; Guillou, A. Extreme Value Theory and Statistics of Univariate Extremes: A Review. Int. Stat. Rev. 2015, 83, 263–292.
 [CrossRef]
- 102. Rényi, A. A characterization of the Poisson process. MTA Mat. Kut. Int. Kozl. 1956, 1, 519–527.
- 103. Kovalenko, I.N. On a class of limit distributions for rarefied flows of homogeneous events. Lit. Mat. Sb. 1965, 5, 569–573.
- 104. Kozubowski, T.J. Representation and properties of geometric stable laws. In *Approximation, Probability, and Related Fields;* Anastassiou, G., Rachev, S.T., Eds.; Plenum: New York, NY, USA, 1994; pp. 321–337.
- 105. Gnedenko, B.V.; Korolev, V.Y. Random Summation: Limit Theorems and Applications; CRC Press: Boca Raton, FL, USA, 1996.
- 106. Resnick, S.I. Tail equivalence and its applications. J. Appl. Prob. 1971, 8, 136–156. [CrossRef]
- 107. Resnick, S.I. Products of distribution functions attracted to extreme value laws. J. Appl. Prob. 1972, 8, 781–793. [CrossRef]
- 108. Cline, D. Convolution tails, product tails and domains of attraction. *Probab. Theor.* **1986**, *72*, 529–557. [CrossRef]
- 109. Bajzer, Z.; Vuk-Pavlovic, S.; Huzak, M. Mathematical modeling of tumor growth kinetics. In *A Survey of Models for Tumor-Immune System Dynamics*; Adam, J.A., Bellomo, N., Eds.; Birkhäuser: Boston, MA, USA, 1997; pp. 89–132.
- 110. Mejzler, D. Extreme value limit laws in the nonidentically distributed case. Isr. J. Math. 1987, 57, 1–27. [CrossRef]
- 111. Mejzler, D. Limit distributions for the extreme order statistics. *Can. Math. Bull.* **1978**, *21*, 447–459. [CrossRef]
- 112. Mejzler, D. Asymptotic behaviour of the extreme order statistics in the non identically distributed case. In *Statistical Extremes and Applications*; Epstein, B., Tiago de Oliveira, J., Eds.; D. Reidel: Dordrecht, The Ntherlands, 1984; pp. 535–547.
- 113. Graça Martins, M.E.; Pestana, D. Nonstable limit laws in Extreme Value Theory. In *New Perspectives in Theoretical and Applied Statistics*; Puri, M.L., Vilaplana, J.P., Wertz, W., Eds.; Wiley: Hoboken, NJ, USA, 1987; pp. 449–458.

- 114. Urbanik, K. Limit laws for sequences of normed sums satisfying some stability conditions. In *Multivariate Analysis III*; Academic Press: Cambridge, MA, USA, 1973; pp. 225–237.
- 115. Stephens, P.A.; Sutherland, W.J.; Freckleton, R.P. What is the Allee effect? Oikos 1999, 87, 185–190. [CrossRef]
- 116. Berec, L.; Angulo, E.; Courchamp, F. Multiple Allee effects and population management. *Trends Ecol. Evol.* **2007**, 22, 185–191. [CrossRef]
- 117. Kramer, A.M.; Dennis, B.; Liebhold, A.M.; Drake, J.M. The evidence for Allee effects. Popul. Ecol. 2009, 51, 341–354. [CrossRef]
- 118. Harrison, J. Wandering intervals. In *Dynamical Systems and Turbulence;* Warwick 1980. Lecture Notes in Mathematics; Rand, D., Young, L.S., Eds.; Springer: Berlin/Heidelberg, Germany, 1981; Volume 898.
- Cooper, B. The Schwarzian Derivative in One-Dimensional Dynamics. The University of Chicago Mathematics REU 2020: Participant Papers—Apprentice Program. 2020. Available online: https://math.uchicago.edu/~may/REU2020/REUPapers/ Cooper.pdf (accessed on 24 November 2022).
- 120. Devaney, R.L. An Introduction to Chaotic Dynamical Systems; Chapman and Hall/CRC: Boca Raton, FL, USA, 2022.
- 121. Sharkovsky, A.N.; Kolyada, S.F.; Sivak, A.G.; Fedorenko, V.V. *Dynamics of One Dimensional Maps*; Kluwer Academic Publishers: Dordrecht, The Netherlands, 1997; Volume 407.
- 122. Dawkins, R. The Selfish Gene; Oxford University Press: Oxford, UK, 1976.
- 123. El-Sayed, A.M.A.; El-Mesiry, A.E.M.; El-Saka, H.A.A. On the fractional-order logistic equations. *Appl. Math. Lett.* 2007, 20, 817–823. [CrossRef]
- 124. Giusti, A.; Colombaro, I.; Garra, R.; Garrappa, R.; Polito, F.; Popolizio, M.; Mainardi, F. A practical guide to Prabhakar fractional calculus. *Frac. Calcul. Appl. Anal.* 2020, 23, 9–54. [CrossRef]
- 125. Golmankhaneh, A.K.; Cattani, C. Fractal Logistic Equation. Fractal Fract. 2019, 3, 41. [CrossRef]
- 126. Golmankhaneh, A.K.; Fernandez, A. Random variables and stable distributions on fractal Cantor sets. *Fractal Fract.* **2019**, *3*, 31. [CrossRef]

Disclaimer/Publisher's Note: The statements, opinions and data contained in all publications are solely those of the individual author(s) and contributor(s) and not of MDPI and/or the editor(s). MDPI and/or the editor(s) disclaim responsibility for any injury to people or property resulting from any ideas, methods, instructions or products referred to in the content.