https://doi.org/10.7250/scee.2022.005

ASSESSMENT OF THE DEADWEIGHT LOSS ARISING FROM THE INFORMATION ASYMMETRY IN THE BANKING MARKET

Kristaps FREIMANIS, Maija ŠENFELDE

Riga Technical University, Riga, Latvia
Corresponding author e-mail: kristaps.freimanis 5@rtu.lv

Abstract. Market failures lead to the deadweight (welfare) loss for the society. Assessment of the deadweight loss started with so called the Harberger Triangles, where Harberger offered a clear and persuasive derivation of the triangle method of analyzing the deadweight loss and applied the method to estimate deadweight losses due to income taxes in the United States. Harberger's approach is based on the deviation of market equilibrium measured in terms of price and quantity. When analyzing the information asymmetry as one of the market failures authors have identified in the literature variables for "price" and "quantity". Research hypothesis is that there is the deadweight loss arising from the information asymmetry in euro area. Research then presents the approach how to calculate the deadweight loss arising from the information asymmetry using the following variables: "price" – interest rates (loans). quantity" – exposure of loans on banks' balance sheets. Research methods used: literature analysis, regression analysis, mathematical analysis tools (integrals).

Keywords: banking market, deadweight loss, information asymmetry, market regulation, model construction.

JEL Classification: D60, G18

INTRODUCTION

Market failures lead to the deadweight (welfare) loss for the society. Assessment of the deadweight loss started with so called the Harberger Triangles (Harberger, 1964a; 1964b; 1966; 1971), where Harberger offered a clear and persuasive derivation of the triangle method of analyzing the deadweight loss and applied the method to estimate deadweight losses due to income taxes in the United States. Harberger's approach is based on the deviation of market equilibrium measured in terms of price and quantity. When analyzing the information asymmetry as one of the market failures authors have identified in the literature variables for "price" and "quantity". Research hypothesis is that there is the deadweight loss arising from the information asymmetry in euro area. Research then presents the approach how to calculate the deadweight loss arising from the information asymmetry using the following variables: "price" – interest rates (loans). quantity" – exposure of loans on banks' balance sheets. Results show that econometrically assessed demand functions used in the calculation of the deadweight loss have sufficient explanatory power and statistical significance of the variables.

1. LITERATURE REVIEW

Assessment of the deadweight loss started with so called the Harberger Triangles (Harberger, 1964a; 1964b), where Harberger offered a clear and persuasive derivation of the triangle method of analyzing deadweight loss and applied the method to estimate deadweight losses due to income taxes in the United States. Harberger (1966) shortly thereafter produced estimates of the welfare cost of the United States' capital taxes. In a subsequent survey, Harberger (1971) clarified various aspects of this method and addressed several its perceived shortcomings.

Harberger's approach is based on the deviation of market equilibrium measured in terms of price and quantity (see Fig. 1).

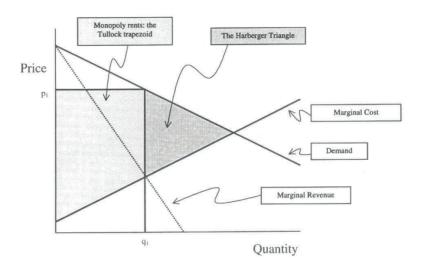


Fig. 1. The Harberger Triangle (Hines, 1999).

Asymmetric information should result in additional charges due to higher risk associated with lack of full understanding of the project or business activity to be cofinanced by the bank. Johnson and So (2017) in the analysis of financial market trading activities concluded that informed traders in the financial market face a leverage constraint that generates a trade-off between smaller price impact in equity markets and additional leverage in options markets. Because informed traders receive correlated signals, this trade-off causes the fraction of informed trade occurring in options versus equity markets to fluctuate over time depending on the nature of the signals informed traders receive. In contrast, uninformed traders' choice of trading venues is relatively uncorrelated, and thus the fraction of uninformed trade in each market is relatively stable over time. As a result, periods of heightened information asymmetry manifest in abnormally high or low option-to-stock volume ratios, relative to the level of ratios that occurs in the absence of private information.

General idea of the deadweight loss identification and visual interpretation reflected in the Fig. 1 has been adjusted for the case of information asymmetry, e.g., by Furubotn and Richter (2005). The case with information asymmetry in the supply side is reflected in the Fig. 2. The deadweight loss is reflected in the triangle from supply function adjustment (S + TC).

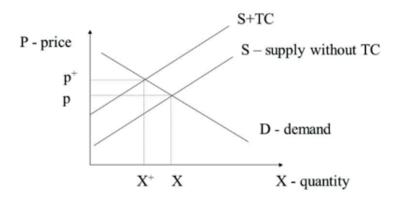


Fig. 2. Deadweight loss due to information asymmetry (Furubotn & Richter, 2005).

Considering that the demand is expressed as p = D(q), supply without transaction costs (TC): p = S(q) and supply with TC: $p = S^*(q)$, the deadweight loss can be expressed as

$$\int_{q(X^*)}^{q(X)} [D(q) - p] dq \tag{1}$$

where $q(X^*)$ – quantity with asymmetric information, q(X) – equilibrium quantity in the competitive market.

To specify variables "price" and "quantity" for banking market, authors have reviewed the articles regarding this aspect and summarized the result in the Table 1.

Table 1. Variables of the Harberger Triangle in the case of information asymmetry (author's developed)

Research paper	Variable for "price"	Variable for "quantity"
DeFusco, Tang, Yannelis, 2022	price, cost, or willingness to pay for the loan as a share of the initial loan amount	share of potential borrowers in the market
Crawford, Pavanini, Schivardi, 2018	credit price (interest rate)	credit supply
Corrado, Schuler, 2017	quadratic loss function	output gap variance, volatility of inflation
Johnson, So, 2017	N/A	option-to-stock, volume ratios
European Central Bank, 2016 Hey, 2003	NPL* price, quality	quantity of NPLs
Einav, Finkelstein, 2011	price (and expected cost) of the insurance contract	quantity of insurance demand

Based on information in the Table 1 authors conclude that most appropriate and widely available (statistical databases of local authorities and supranational bodies, e.g., the European Central Bank) variables for "price" and "quantity" would be "interest rates of loans" and "exposure of loans on banks' balance sheets" accordingly.

2. METHODOLOGY

To develop the methodology for the assessment of economic losses due to information asymmetry authors evaluated available data on the market level, e.g., national, and supranational statistical databases, reports of supervisory authorities and financial statements of banks regarding credit balances, interest incomes and interest rates.

At first, authors define the function following the logic in Formula 1, i.e.,

$$i = f(bal) (2)$$

where bal – exposure of loans on the bank balance sheet, i – loan interest rates.

Subsequently, the deadweight loss from asymmetric information can be expressed as the integral from exposures (*bal*), i.e.,

$$DWL_{as} = \int_{q(X*)}^{q(X)} [D(q) - p] dq = \int_{bal(i*)}^{bal(i)} [D(bal) - i] dbal,$$
(3)

where DWL_{as} – the deadweight loss from asymmetric information, $bal(i^*)$ – exposures with loan interest rates considering asymmetric information, bal(i) – exposures with loan interest rates without asymmetric information.

Empirical literature on testing for asymmetric information (Chiappori, Salanié, 2000; Einav, Jenkins, Levin, 2012; Ioannidou, Pavanini, Peng, 2022) shows that collaterals are used in the models to capture the presence of asymmetric information. Thereby authors have used the following approach to assess the deadweight loss:

$$DWL_{as} = \int_{bal(i*)}^{bal(i)} [D_1(bal) - D_2(bal)]dbal$$
(4)

where $D_1(bal)$ – demand function of uncollateralized loans, $D_2(bal)$ – demand function of collateralized loans.

Demand function i = D(bal) is econometrically assessed based on actual transaction data with following approach to data collection and function's assessment:

- additional control variable of market reference rate, e.g., 3-month EURIBOR or 6-month EURIBOR, which are the most popular reference rates in the loan contracts in the eurozone. This variable is influencing the interest payments of bank's clients, subsequently should be included in the modelling interest income for the bank. In the period when those reference rates were negative in most of the loan contracts adjustment were made to apply "0%" rate. This aspect is taken account in this model.
- additional control variable of bank's administrative costs, e.g., cost-to-income ratio, which measures bank's operational efficiency.

Demand function is based on the actual data since only concluded loan agreements represent the sample of loan applications which were eligible for financing considering all selection criteria (creditworthiness, sufficient amount of initial cash etc.) – thereby representing the customers able to pay.

3. RESULTS

Authors validated the methodology based on euro area data from the European Central Bank and local regulator (Bank of Latvia, 2022; ECB Statistical Data Warehouse, 2022; FCMC Statistics, 2022).

 $D_1(bal)$ – demand function of uncollateralized loans was assessed based on the data of consumer loans, which do not use collaterals as risk minimization measure. Interest rate data excludes the most popular money market index used for loans – 3-month EURIBOR.

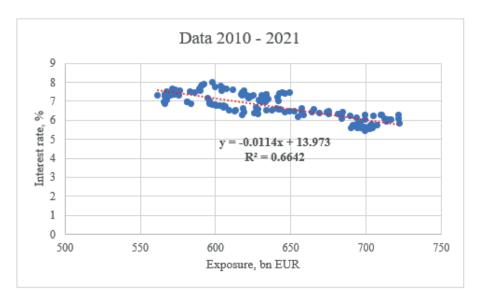


Fig. 3. Demand function of uncollateralized loans (created by the authors based on ECB Statistical Data Warehouse, 2022).

The function is econometrically assessed as follows:

$$D_1(bal) = -0.0114bal + 13.973 (5)$$

 $D_2(bal)$ – demand function of collateralized loans was assessed based on the data of mortgages, which use collaterals as risk minimization measure. Interest rate data excludes the most popular money market index used for loans – 3-month EURIBOR.

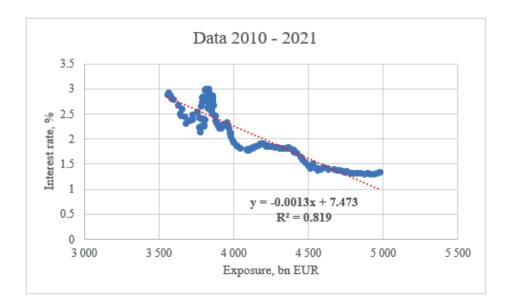


Fig. 4. Demand function of collateralized loans (created by the authors based on ECB Statistical Data Warehouse, 2022).

The function is econometrically assessed as follows:

$$D_2(bal) = -0.0013bal + 7.473 (6)$$

 R^2 for functions are 66 % and 82 % respectively and variables are statistically significant with probability of 95 %.

Finally, the deadweight loss can be assessed as follows,

$$DWL_{as} = \int_{bal(i*)}^{bal(i)} [-0.0101bal + 6.5]dbal$$
 (7)

This function can be used in the euro area banking market for the assessment of information asymmetry.

Including in this formula amounts of bal (i) and bal (i*), which are 650 and 600 bn EUR respectively, the following results can be obtained,

$$DWL_{as} = \int_{600}^{650} [-0.0101bal + 6.5]dbal = 9.375 \ bn \ EUR$$
 (8)

*data has excluded the Cost-to-Income ratio as for the all euro area data points start only from Q2 2015.

Results show that the deadweight loss arising from the information asymmetry in euro area banking market is approximately 9.375 bn EUR.

CONCLUSION

Research results show that the linear function can be used in the euro area banking market for the assessment of the deadweight loss arising from the information asymmetry, which is approximately 9.375 bn EUR.

Research hypothesis is that there is the deadweight loss arising from the information asymmetry in euro area. Considering the abovementioned, **the hypothesis** is confirmed.

The deadweight loss calculation function has been assessed based on econometrically assessed demand functions, which have sufficient explanatory power and statistical significance of the variables.

Data has excluded cost-to-income ratio as for the all euro area data points start only from Q2 2015. In other currency areas or local country-level assessments this ratio could be included as well.

ACKNOWLEDGMENT

This work has been supported by the European Social Fund within the Project No 8.2.2.0/20/I/008 "Strengthening of Ph.D. students and academic personnel of Riga Technical University and BA School of Business and Finance in the strategic fields of specialization" of the Specific Objective 8.2.2 "To Strengthen Academic Staff of Higher Education Institutions in Strategic Specialization Areas" of the Operational Programme "Growth and Employment".

REFERENCES

- Bank of Latvia (2022). *Euribor statistics*. Retrieved from https://bank.lv/statistika/dati-statistika/naudas-tirgus-index/euribor-un-libor
- Chiappori, P.A., Salanié, B. (2000). Testing for Asymmetric Information in Insurance Markets. *Journal of Political Economy*, 108(1), 56–78.
- Corrado, L., Schuler, T. (2017). Interbank market failure and macro-prudential policies. *Journal of Financial Stability*, 33, 133–149.
- Crawford, G. S., Pavanini, N., Schivardi, F. (2018). Asymmetric Information and Imperfect Competition in Lending Markets. *American Economic Review*, 108(7), 1659–1701.
- DeFusco, A. A., Tang, H., Yannelis, C. (2022). *Measuring the Welfare Cost of Asymmetric Information in Consumer Credit Markets*. Working Paper 29270, National Bureau of Economic Research. Retrieved from: https://www.nber.org/system/files/working_papers/w29270/w29270.pdf
- ECB Statistical Data Warehouse (2022). *Interest rates and loan amounts*. Retrieved from ECB data warehouse
- Einav, L., Finkelstein, A. (2011). Selection in Insurance Markets: Theory and Empirics in Pictures. *Journal of Economic Perspectives*, 25(1), 115–138.
- Einav, L., Jenkins, M., Levin, J. (2012). Contract pricing in consumer credit markets. *Econometrica*, 80(4), 1387–1432.
- European Central Bank (2016). Financial Stability Review. Retrieved from https://www.ecb.europa.eu/pub/pdf/other/sfbfinancialstabilityreview201611.en.pdf
- FCMC Statistics (2022). Quarterly bank reports. Retrieved from https://www.fktk.lv/statistika/kreditiestades/
- Furubotn, E.G., Richter, R. (2005). *Institutions and Economic Theory: The Contribution of the New Institutional Economics*. University of Michigan Press, https://doi.org/10.3998/mpub.6715
- Harberger, A. C. (1964a). The measurement of waste. American Economic Review, 54 (3), 58-76
- Harberger, A. C. (1964b). Taxation, resource allocation, and welfare. The role of direct and indirect taxes in the federal revenue system. Princeton, NJ: Princeton University Press, 25–70.
- Harberger, A. C. (1966). Efficiency effects of taxes on income from capital. Effects of corporation income tax. Detroit: Wayne State University Press, 107–117.

RTU 63rd INTERNATIONAL SCIENTIFIC CONFERENCE ON ECONOMICS AND ENTREPRENEURSHIP SCEE'2022 PROCEEDINGS

Harberger, A. C. (1971). Three basic postulates for applied welfare economics. *Journal of Economic Literature*, 9(3), 785–797.

Hey, J. (2003). Intermediate Microeconomics: People are Different. London: McGraw-Hill

Hines, J. J. (1999). Three Sides of Harberger Triangles. *Journal of Economic Perspectives*, 13(2), 167–188. https://doi.org/10.1257/JEP.13.2.167

Ioannidou, V., Pavanini, N., Peng, Y. (2022). Collateral and asymmetric information in lending markets. *Journal of Financial Economics*, 144(1), 93–121.

Johnson, T. L., So, E. C. (2017). A Simple Multimarket Measure of Information Asymmetry. *Management Science*, 64(3), 1055–1080. https://doi.org/10.1287/mnsc.2016.2608

AUTHORS' SHORT BIOGRAPHY



Kristaps Freimanis is 4th year Ph.D. student and Scientific Assistant of Riga Technical University. He received the master's degree in economics (2017) and the bachelor's degree in financial engineering (2014) from Riga Technical University. His research interests include state economic policy, market failures and regulation. Research results have been published in the peer-reviewed journal and international scientific conferences.

E-mail: kristaps.freimanis 5@rtu.lv

ORCID iD: https://orcid.org/0000-0001-6319-5122



Maija Šenfelde is Professor of Macroeconomics and Head of Department of the Territorial Development Management and Urban Economics in Riga Technical University. She received the Doctoral degree in Economics (1993) from Scientific Council of Latvian University. Main fields for research are macroeconomics, international and regional economics. She has published scientific papers in peerreviewed journals and articles and is the author of study books as well.

She has been working for Riga Technical University in different positions. Since 2003 Maija Šenfelde is Professor of Faculty of Engineering Economics and

Management, from 1997 to 2007 she was a Deputy Dean for Studies, from 2009 to 2014 she was Director of Institute of National and Regional Economy, since 2014 she is Head of Department of the Territorial Development Management and Urban Economics. Maija Šenfelde is Expert of Latvian Science Council, Member of Professors Council of Riga Technical University etc.

E-mail: maija.senfelde@rtu.lv

ORCID iD: https://orcid.org/0000-0002-3423-3000