



## **University of Dundee**

## Embracing monogenic parkinson's disease

MJFF Global Genetic Parkinson's Disease Study Group; Vollstedt, Eva-Juliane; Schaake, Susen; Lohmann, Katja; Padmanabhan, Shalini; Brice, Alexis

Published in: Movement Disorders

DOI: 10.1002/mds.29288

Publication date: 2023

*Licence:* CC BY

*Document Version* Publisher's PDF, also known as Version of record

Link to publication in Discovery Research Portal

#### Citation for published version (APA):

MJFF Global Genetic Parkinson's Disease Study Group, Vollstedt, E-J., Schaake, S., Lohmann, K., Padmanabhan, S., Brice, A., Lesage, S., Tesson, C., Vidailhet, M., Wurster, I., Hentati, F., Mirelman, A., Giladi, N., Marder, K., Waters, C., Fahn, S., Kasten, M., Brüggemann, N., Borsche, M., ... Sammler, E. M. (2023). Embracing monogenic parkinson's disease: the MJFF global genetic PD cohort. *Movement Disorders*, *38*(2), 286-303. https://doi.org/10.1002/mds.29288

#### **General rights**

Copyright and moral rights for the publications made accessible in Discovery Research Portal are retained by the authors and/or other copyright owners and it is a condition of accessing publications that users recognise and abide by the legal requirements associated with these rights.

• Users may download and print one copy of any publication from Discovery Research Portal for the purpose of private study or research.

- You may not further distribute the material or use it for any profit-making activity or commercial gain.
- You may freely distribute the URL identifying the publication in the public portal.

#### Take down policy

If you believe that this document breaches copyright please contact us providing details, and we will remove access to the work immediately and investigate your claim.

# RESEARCH ARTICLE

# Embracing Monogenic Parkinson's Disease: The MJFF Global Genetic PD Cohort

Eva-Juliane Vollstedt, MD,<sup>1</sup> Susen Schaake, BSc,<sup>1</sup> Katja Lohmann, PhD,<sup>1</sup> Shalini Padmanabhan, PhD,<sup>2</sup> Alexis Brice, MD,<sup>3</sup> Suzanne Lesage, PhD,<sup>4</sup> Christelle Tesson, PhD,<sup>4</sup> Marie Vidailhet, MD,<sup>3</sup> Isabel Wurster, MD,<sup>5</sup> Faycel Hentati, MD,<sup>6</sup> Anat Mirelman, PhD,<sup>7</sup> Nir Giladi, MD,<sup>8</sup> Karen Marder, MD, MPH,<sup>9</sup> Cheryl Waters, MD,<sup>10</sup> Stanley Fahn, MD,<sup>10</sup> Meike Kasten, MD,<sup>11</sup> Norbert Brüggemann, MD,<sup>12</sup> Max Borsche, MD,<sup>12</sup>
Tatiana Foroud, PhD,<sup>13</sup> Eduardo Tolosa, MD, PhD,<sup>14</sup> Alicia Garrido, MD,<sup>14</sup> Grazia Annesi, PhD,<sup>15</sup> Monica Gagliardi, PhD,<sup>15</sup> Maria Bozi, MD, PhD,<sup>16</sup> Leonidas Stefanis, MD, PhD,<sup>17</sup> Joaquim J. Ferreira, MD, PhD,<sup>18</sup> Leonor Correia Guedes, MD, PhD,<sup>19</sup> Micol Avenali, MD,<sup>20</sup> Simona Petrucci, MD, PhD,<sup>21</sup> Lorraine Clark, PhD,<sup>22</sup> Ekaterina Y. Fedotova, MD,<sup>23</sup> Natalya Y. Abramycheva, PhD,<sup>23</sup> Victoria Alvarez, MD, PhD,<sup>24</sup>

This is an open access article under the terms of the Creative Commons Attribution License, which permits use, distribution and reproduction in any medium, provided the original work is properly cited.

\*Correspondence to: Dr. Christine Klein, Institute of Neurogenetics, University of Lübeck, Ratzeburger Allee, 160 23538 Lübeck, Germany; E-mail: christine.klein@neuro.uni-luebeck.de

Members of the MJFF Global Genetic Parkinson's Disease Study Group are listed in the Appendix.

Relevant conflicts of interest/financial disclosures: Alexis Brice: France Parkinson + FRC Grant (toward the identification of novel recessive genes in Parkinson's disease using homozygosity mapping, exome sequencing, and functional analysis in zebrafish), Grant ANR-EPIG—Agence nationale de recherche (DEcipher the ComplexIty and Plasticity of epigenomic cHaracteristics under influence of Environmental factors in the pathomechanistic Regulation of Parkinson's Disease [DecipherPD]), Grant ANR-JPND—Agence nationale de recherche (Courage PD), Institut de France (Prize Allianz 2018); Faycel Hentati: Glaxo 2000-2001: Genetic epidemiological studies of Parkinson's disease in Tunisia study 1993-2001 study, Genetic GlaxoSmithKline project epidemiological in Tunisia (2002-2002-2004), MJF 2008: Clinicogenetic studies of LRRK2 G2019S in Tunisia MJF 2008, Lundbeck A/S Denmark 2017: An epidemiological and longitudinal study of family members of Parkinson patients carrying LRRK2 gene mutations; Nir Giladi: receives support from the Sieratzki Family Foundation and the Aufzien Academic Center in Tel-Aviv University; Karen Marder: The Michael J. Fox Foundation, Parkinson's Disease Foundation, NIH NS036630, UL1TR000040; Tatiana Foroud: MJFF NIH/NINDS; Eduardo Tolosa: Spanish Network for Research on Neurodegenerative Disorders (CIBERNED)- Instituto Carlos III (ISCIII), and The Michael J. Fox Foundation for Parkinson's Research (MJFF); Lorraine Clark: NIH R21 NS05847 (Clark) Glucocerebrosidase mutations and Parkinson's disease in the Ashkenazim (07/01/05-06/30/07), NIH 2P50 AG008702-21 (Shelanski) Project 3 (Clark) Glucocerebrosidase mutations and dementia with Lewy bodies (06/01/10-05/31/15), NIH R01 NS060113 (Clark) Molecular genetic analysis of lysosomal storage disorder genes in Parkinson's disease (09/29/08-08/31/12), NIH R03 NS113038 (Clark) Development of a GBA p.E326K associated Parkinson's disease and dementia with Lewy body mouse model (07/31/19-06/30/21); Victoria Alvarez: Spanish Fondo de Investigaciones Sanitarias grants (grant number FIS-FEDER PI15/00878); Manuel Menéndez-González; Instituto de Salud Carlos III; Andrea Carmine Belin: Karolinska Institutet Research Funds, the Swedish Parkinson Foundation; Jordi Clarimon: full-time employee at Lundbeck A/S (Denmark); Caroline H. Williams-Gray: This work was supported by the NIHR Cambridge Biomedical Research Centre (BRC-1215-20014). The views expressed are those of the authors and not necessarily those of the NIHR or the Department of Health and Social Care; Yih-Ru Wu: Minister of Science and Technology, Taiwan (NSC 95-2314-B-182A-061, NSC 98-2628-B-182A-001-MY3, NSC102-2314-B-182A-113-MY2), Chang Gung Memorial Hospital, Taipei, Taiwan (CMRPG3H0311–3; CMRPG3K1481); George D. Mellick: Australian NHMRC APP1084560, Identification of Parkinson's disease genes in Queensland families showing patterns of Mendelian inheritance; Jolanta Dorszewska: Grant for independent researchers (Ministry of Science and Higher Education, Poland 10/KG/2018), no. 502-01-11111677-05851, Grant of Poznan University of Medical Sciences, no. 502-14-01111677-10342, The Michael J. Fox Foundation for Parkinson's Research, USA through Prof. Christine Klein, University of Lübeck, Germany; Wataru Satake: AMED (grant numbers 17ek0109207h0001 and 22kk030517h0001 to Wataru SAT-AKE) and JSPS (under grant numbers 21H02836 and 17H04056 to Wataru SATAKE); Shen-Yang Lim: Grants from The Michael J. Fox Foundation; Melinda Barkhuizen: Genetic research funding: National Research Foundation South Africa (doctoral grant), DST/NWU Preclinical Drug Development Platform internal funding, sample collection sponsored by Ampath Laboratories in South Africa; Rachel Saunders-Pullman: NIH 1U01NS107016-01A1, 5U01NS094148-04, Bigglesworth Family Foundation; Mathias Toft: Regional Health Authority South-Eastern Norway; Silke Appel-Cresswell: Pacific Parkinson's Research Institute: Matei Skorvanek: This work was supported by the Operational Programme Integrated Infrastructure, and MS was funded by the ERDF [ITMS2014+:313011V455]; Rejko Krüger: The work of RK is supported by the Fonds National de Recherche (FNR) within the following projects: National Centre for Excellence in Research on Parkinson's disease (NCER-PD), MotaSYN (12719684), MAMaSyn, MiRisk (C17/BM/11676395) and i2TRON DTU. Moreover, RK is supported by The Michael J. Fox Foundation, and the European Union's Horizon2020 research and innovation program (Orchestra). RK serves as an editorial board member of the European Journal of Clinical Investigation, the Journal of Parkinsonism and Related Disorders and the Journal of Neural Transmission. RK has received research grants from Fonds National de Recherche de Luxembourg (FNR) as coordinator of the National Centre for Excellence in Research on Parkinson's disease (NCER-PD), coordinator of the study on COVID-19 National survey for assessing VIral spread by Non-affected CarriErs (CON-VINCE). RK received speaker's honoraria and/or travel grants from Abbvie, Zambon, and Medtronic, and he participated as PI or site-PI for industry-sponsored clinical trials without receiving honoraria; Eng-King Tan: National Medical Research Council (STaR and PD LCG 0002); Péter Klivényi: Hungarian Brain Research Program (2017-1.2.1-NKP-2017-00002 NAP VI/4), no conflict of interest; Maria Skaalum Petersen: Funding obtained from the Faroese Health Assurance Foundation and the Faroese Parkinson Association; Ruey-Meei Wu: Ministry of Science and Technology, Taiwan (R.O.C.); National Taiwan University Hospital, National Taiwan University; Roy N. Alcalay: RNA is funded by the NIH, DoD, the Parkinson's Foundation, and The Michael. J. Fox Foundation; Kathrin Brockmann: The Michael J. Fox Foundation; Christine Klein: Grant by The Michael J. Fox Foundation; all other authors report no specific funding and no conflict of Interest concerning the research related to the manuscript.

Funding agency: This project was funded by The Michael J. Fox Foundation (ID 15015.02).

Received: 22 April 2022; Revised: 20 July 2022; Accepted: 27 July 2022

Published online in Wiley Online Library (wileyonlinelibrary.com). DOI: 10.1002/mds.29288 Manuel Menéndez-González, MD, PhD,<sup>25</sup> Silvia Jesús Maestre, MD, PhD,<sup>26</sup> Pilar Gómez-Garre, PhD,<sup>26</sup> Pablo Mir, MD, PhD,<sup>26</sup> Andrea Carmine Belin, PhD,<sup>27</sup> Caroline Ran, PhD,<sup>27</sup> Chin-Hsien Lin, MD, PhD,<sup>38</sup> Ming-Che Kuo, MD,<sup>28</sup> David Crosiers, MD, PhD,<sup>29</sup> Zbigniew K. Wszolek, MD,<sup>30</sup> Owen A. Ross, PhD,<sup>31</sup> Sussen, Joseph Jankovo, MD,<sup>32</sup> Kenya Nishioka, MD, PhD,<sup>36</sup> Marta Camacho, MSc,<sup>36</sup> Mario Cornejo-Olivas, MD,<sup>37</sup> Luis Torres-Ramirez, MD,<sup>38</sup> Vih-Ru Wu, MD,<sup>39</sup> Guey-Jen Lee-Chen, PhD,<sup>40</sup> Ana Morgadinho, MD,<sup>41</sup>
Teeratorn Pulkes, MD, FRCP, PhD,<sup>42</sup> Pichet Termsarasab, MD,<sup>42</sup> Daniela Berg, MD,<sup>43</sup> Gregor Kuhlenbäumer, MD,<sup>43</sup> Andrea A. Kühn, MD,<sup>44</sup> Friederike Borngräber, MD,<sup>44</sup> Gioseppe de Michele, MD,<sup>45</sup> Ana De Rosa, MD,<sup>45</sup> Alexander Zimprich, MD,<sup>46</sup> Andreas Puschmann, MD, PhD,<sup>47</sup> George D. Mellick, MD,<sup>46</sup>
Jolanta Dorszewska, MD, PhD,<sup>49</sup> Jonathan Carr, MD,<sup>50</sup> Rosangela Ferese, PhD,<sup>51</sup> Stefano Gambardella, PhD,<sup>52</sup> Bruce Chase, PhD,<sup>54</sup> Marcelo Merello, MD, PhD,<sup>56</sup> Timothy Lynch, FRCPI, FRCP, <sup>57</sup> Diana A. Olszewska, MD, PhD,<sup>54</sup> Marcelo Merello, MD, PhD,<sup>56</sup> Tatina Ahmad-Annuar, PhD,<sup>59</sup> Ai Huey Tan, MD, PhD, FRCP,<sup>56</sup> George Alina Ahmad-Annuar, PhD,<sup>56</sup> Melinda Barkhuizen, PhD,<sup>66</sup> Marcia M.G. Pimothy Lynch, FRCPI, FRCP, <sup>57</sup> Diana A. Olszewska, MD, PhD,<sup>56</sup> Stole Tran, MD, PhD,<sup>66</sup> Marcia M.G. Pimothy, PhD,<sup>67</sup> Rachel Saunders-Pullman, MD,<sup>66</sup>
Bart van de Warrenburg, MD, PhD,<sup>69</sup> Susan Bressman, MD,<sup>70</sup> Mathias Toft, MD, PhD,<sup>75</sup> Bejko Krüger, MD,<sup>76</sup> Esther M. Sammer, MD, PhD,<sup>69</sup> Oyander Kilvenyi, MD, <sup>80</sup> Caroly M. Sue, MD, PhD,<sup>74</sup> Oyander Bac-Crong Zhang, MD,<sup>79</sup> Gaetan Garraux, MD, PhD,<sup>84</sup> Eng-King Tan, MD,<sup>68</sup> Oyana Damásio, MD,<sup>86</sup> Péter Klivényi, MD,<sup>87</sup> Vladimir S. Kostic, MD,<sup>88</sup> David Arkadir, MD, PhD,<sup>93</sup> Mariana Spitz, MD, PhD,<sup>94</sup> Otanear Suehowersky, MD,<sup>96</sup> Olaf Riess, MD,<sup>96</sup> Parimal Das, PhD,<sup>97</sup> Brit Mollenhauer, MD,<sup>98</sup> Emilia M. Gatto, MD,<sup>99</sup> Maria Skaalum Petersen, PhD,<sup>100</sup> Nobutaka Hatturi, MD, PhD,<sup>97</sup> Brit Mollenhauer, MD,<sup>9</sup>

the MJFF Global Genetic Parkinson's Disease Study Group

<sup>1</sup>Institute of Neurogenetics, University of Lübeck, Lübeck, Germany

<sup>2</sup>Research Programs, The Michael J. Fox Foundation for Parkinson's Research, New York, New York, USA

<sup>3</sup>Department of Neurology, Sorbonne University, Paris Brain Institute - ICM, Inserm, CNRS, Assistance Publique Hôpitaux de Paris, Pitié-Salpêtrière Hospital, Paris, France

<sup>4</sup>Sorbonne University, Paris Brain Institute – ICM, Inserm, CNRS, Paris, France

<sup>5</sup>Department of Neurodegenerative Diseases, University of Tuebingen, Tuebingen, Baden Wuerttemberg, Germany, Hertie Institute for Clinical

Brain Research and German Centre for Neurodegenerative Diseases, Tuebingen, Germany

<sup>6</sup>Mongi Ben Hmida National Institute of Neurology, Tunis, Tunisia

<sup>7</sup>Laboratory of Early Markers of Neurodegeneration, Neurological Institute, Tel-Aviv Medical Center, Tel-Aviv, Israel; Sackler School of

Medicine, Tel-Aviv University, Tel-Aviv, Israel; Sagol School of Neuroscience, Tel-Aviv University, Tel-Aviv, Israel

<sup>8</sup>Neurological Institute, Tel-Aviv Medical Center, Tel-Aviv, Israel; Sackler School of Medicine, Sagol School of Neuroscience, Tel-Aviv University, Tel-Aviv, Israel

<sup>9</sup>Department of Neurology, Taub Institute for Alzheimer's Disease and the Aging Brain, Columbia University, New York, New York, USA <sup>10</sup>Department of Neurology, Columbia University, New York, New York, USA

<sup>11</sup>Department of Psychiatry and Psychotherapy and Institute of Neurogenetics, University of Lübeck, Lübeck, Germany

<sup>12</sup>Department of Neurology and Institute of Neurogenetics, University of Lübeck, Lübeck, Germany

<sup>13</sup>Department of Medical and Molecular Genetics, Indiana University School of Medicine, Indianapolis, Indiana, USA

<sup>14</sup>Parkinson Disease and Movement Disorders Unit, Neurology Service, Hospital Clínic de Barcelona, Institut d'Investigacions Biomèdiques

August Pi i Sunyer (IDIBAPS), University of Barcelona (UB), Centro de Investigación Biomédica en Red sobre Enfermedades

Neurodegenerativas (CIBERNED:CB06/05/0018-ISCIII), Barcelona, Spain

<sup>15</sup>Institute of Biomedical Research and Innovation, National Research Council, Cosenza, Italy

<sup>16</sup>Parkinson's and Movement Disorders Unit, 2nd Department of Neurology of the University of Athens, Attikon Hospital, Haidari, Athens, Greece; Psychiatry Hospital of Attica "Dafni," Neurology Department, Haidari, Athens, Greece

<sup>17</sup>First Department of Neurology, Medical School of the National and Kapodistrian University of Athens, Eginition Hospital, Athens, Greece
<sup>18</sup>Laboratory of Clinical Pharmacology and Therapeutics, University of Lisbon, Lisbon, Portugal; Instituto de Medicina Molecular João Lobo
Antunes, Faculty of Medicine, University of Lisbon, Lisbon, Portugal

<sup>19</sup>Department of Neuroscience and Mental Health, Neurology Department, Hospital de Santa Maria, CHULN, Lisbon, Portugal; Instituto de Medicina Molecular João Lobo Antunes, Faculty of Medicine, University of Lisbon, Lisbon, Portugal

<sup>20</sup>Neurorehabilitation Unit, IRCCS Mondino Foundation, Pavia, Italy; Department of Brain and Behavioural Sciences, University of Pavia, Pavia, Italy

<sup>21</sup>Department of Clinical and Molecular Medicine, Sapienza University of Rome, Rome, Italy; Sant' Andrea University Hospital, Rome, Italy <sup>22</sup>Department of Pathology and Cell Biology, Vagelos College of Physicians & Surgeons, Columbia University Irving Medical Center, New York, New York, USA; Taub Institute for Research on Alzheimer's Disease and the Aging Brain, Columbia University Irving Medical Center, New York, New York, USA; Laboratory of Personalized Genomic Medicine, Vagelos College of Physicians & Surgeons, Columbia University Inversity Irving Medical Center, New York, New York, USA; Laboratory of Personalized Genomic Medicine, Vagelos College of Physicians & Surgeons, Columbia University Irving Medical Center, New York, New York, USA

<sup>23</sup>Department of Neurogenetics, Research Center of Neurology, Moscow, Russia

<sup>24</sup>Laboratório de Genética, Hospital Universitario Central de Asturias, Oviedo, Asturias, Spain, Instituto de Investigación Sanitaria del

Principado de Asturias (ISPA), Oviedo, Spain

<sup>25</sup>Servicio Neurología. Hospital Universitario Central de Asturias. Oviedo, Spain: Instituto de Investigación: Instituto de Investigación Sanitaria del Principado de Asturias (ISPA), Oviedo, Spain

<sup>26</sup>Unidad de Trastornos del Movimiento, Servicio de Neurología y Neurofisiología Clínica, Instituto de Biomedicina de Sevilla, Hospital

Universitario Virgen del Rocío/CSIC/Universidad de Sevilla, Seville, Spain; Centro de Investigación Biomédica en Red sobre Enfermedades Neurodegenerativas (CIBERNED), Madrid, Spain

<sup>27</sup>Department of Neuroscience, Karolinska Institutet, Stockholm, Sweden

<sup>28</sup>Department of Neurology, National Taiwan University Hospital, Taipei, Taiwan; Department of Neurology, National Taiwan University College of Medicine. Taipei. Taiwan

<sup>29</sup>Department of Neurology, Antwerp University Hospital, Edegem, Belgium; Born Bunge Institute, Department of Neurology, University of

Antwerp, Wilrijk, Belgium; Center for Molecular Neurology, VIB, Wilrijk, Belgium

<sup>30</sup>Department of Neurology, Mayo Clinic, Jacksonville, Florida, USA

<sup>31</sup>Department of Neuroscience, Mayo Clinic, Jacksonville, Florida, USA

<sup>32</sup>Parkinson's Disease Center and Movement Disorders Clinic, Department of Neurology, Baylor College of Medicine, Houston, Texas, USA <sup>33</sup>Department of Neurology, Juntendo University School of Medicine, Bunkyo, Tokyo, Japan

<sup>34</sup>Research Institute for Diseases of Old Age, Graduate School of Medicine, Juntendo University, Bunkyo, Tokyo, Japan

<sup>35</sup>Department of Neurology, Biomedical Research Institute IIB-Sant Pau, Hospital de la Santa Creu i Sant Pau, Barcelona, Spain; Centro de

Investigación Biomédica en Red sobre Enfermedades Neurodegenerativas (CIBERNED), Madrid, Spain

<sup>36</sup>Department of Clinical Neurosciences. University of Cambridge. Cambridge. UK

<sup>37</sup>Neurogenetics Research Center, Instituto Nacional de Ciencias Neurologicas, Lima, Peru; Center for Global Health, Universidad Peruana Cavetano Heredia, Lima, Peru

<sup>38</sup>Movement Disorders Unit, Instituto Nacional de Ciencias Neurologicas, Lima, Peru

<sup>39</sup>Department of Neurology, Chang Gung University, Chang Gung Memorial Hospital, Linkou Medical Center, Taoyuan, Taiwan

<sup>40</sup>Department of Life Science, National Taiwan Normal University, Taipei, Taiwan

<sup>41</sup> Movement Disorders Clinic, Department of Neurology, Centro Hospitalar e Universitário de Coimbra, Coimbra, Portugal

<sup>42</sup>Division of Neurology, Department of Medicine, Ramathibodi Hospital, Mahidol University, Bangkok, Thailand

<sup>43</sup>Department of Neurology, Christian-Albrechts-Universität, Kiel, Germany

<sup>44</sup>Movement Disorder and Neuromodulation Unit, Charité, Universitätsmedizin Berlin, Department of Neurology, Berlin, Germany <sup>45</sup>Department of Neurosciences and Reproductive and Odontostomatological Sciences, Federico II University, Naples, Italy

<sup>46</sup>Department of Neurology, Medical University, Vienna, Austria

<sup>47</sup> Department of Neurology, Clinical Sciences, Lund University, Lund, Sweden; Department of Neurology, Skåne University, Lund, Sweden <sup>48</sup>Griffith Institute for Drug Discovery (GRIDD), School of Environment and Science, Griffith University, Brisbane, Queensland, Australia <sup>49</sup>Laboratory of Neurobiology, Department of Neurology, Poznan University of Medical Sciences, Poznan, Poland

<sup>50</sup>Division of Neurology, Department of Medicine, Faculty of Medicine and Health Sciences, Stellenbosch University, Cape Town, South Africa

<sup>51</sup>IRCCS Neuromed, Localita' Camerelle, Pozzilli, Isernia, Italy; Department of Biomolecular Sciences, University of Urbino "Carlo Bo", Urbino, Italy

<sup>52</sup>Department of Neurology, NorthShore University HealthSystem, Evanston, Illinois,, USA

<sup>53</sup>Department of Neurology, NorthShore University HealthSystem, Evanston Illinois and Department of Neurology, University of Chicago, Chicago, Illinois., USA

<sup>54</sup>Sección Movimientos Anormales. Departamento de Neurociencias. Fleni, Buenos Aires. Argentina: Argentine National Scientific and Technological Research Council (CONICET), Buenos Aires, Argentina

<sup>55</sup>Department of Neurology, The University of Tokyo, Tokyo, Japan

<sup>56</sup>Sección Movimientos Anormales, Departamento de Neurociencias, Fleni, Buenos Aires, Argentina; Argentine National Scientific and

Technological Research Council (CONICET), Argentina; Pontificia Universidad Católica Argentina (UCA), Buenos Aires, Argentina

<sup>57</sup> Department of Neurology, The Dublin Neurological Institute at the Mater Misericordiae University Hospital, Dublin, Ireland; School of

Medicine and Medical Sciences. University College Dublin. Dublin. Ireland

<sup>58</sup>Division of Neurology and the Mah Pooi Soo & Tan Chin Nam Centre for Parkinson's & Related Disorders, Faculty of Medicine, University of Malaya, Kuala Lumpur, Malaysia

<sup>59</sup>Department of Biomedical Science, Faculty of Medicine, University of Malaya, Kuala Lumpur, Malaysia

<sup>60</sup>Behavioural Genetics Unit, Department of Genetics, Research Centre, King Faisal Specialist Hospital and Research Center, Riyadh, Saudi Arabia

<sup>61</sup>Department of Neurology, Istanbul Faculty of Medicine, Istanbul University, Istanbul, Turkey

62 Department of Neurology, Medical University in Warsaw, Warsaw, Poland

<sup>63</sup>Department of Neurology, School of Medicine, Koç University, Istanbul, Turkey

<sup>64</sup>Department of Neurology, University of Health Sciences, Sişli Hamidiye Etfal Training and Research Hospital, İstanbul, Turkey

65 Hospital Israelita Albert Einstein, São Paulo, Brazil; Department of Neurology and Neurosurgery, Universidade Federal de São Paulo, São Paulo, Brazil

<sup>66</sup>DST/NWU Preclinical Drug Development Platform, North-West University, Potchefstroom, North-West, South Africa

<sup>67</sup>Department of Genetics, Institute of Biology Roberto Alcantara Gomes, State University of Rio de Janeiro, Rio de Janeiro, Brazil <sup>68</sup>Department of Neurology, Icahn School of Medicine at Mount Sinai, New York, New York, USA

<sup>69</sup>Department of Neurology, Donders Institute for Brain, Cognition, and Behavior, Radboud University Medical Centre, Nijmegen,

The Netherlands

<sup>70</sup>Department of Neurology, Beth Israel Medical Center, New York, New York, USA; Department of Neurology at Albert Einstein College of

Medicine, New York, New York, USA <sup>71</sup>Department of Neurology, Oslo University Hospital, Oslo, Norway; Institute of Clinical Medicine, University of Oslo, Oslo, Norway <sup>r2</sup>Pacific Parkinson's Research Centre, Division of Neurology, Department of Medicine, Vancouver, British Columbia, Canada <sup>73</sup>Edmond J. Safra Program in Parkinson's Disease, Division of Neurology, Department of Medicine, University of Toronto, Toronto Western Hospital, Toronto, Ontario, Canada <sup>74</sup>Department of Neurology, Pavol Jozef Šafárik University in Košice, Košice, Slovakia: Department of Neurology, University Hospital L. Pasteur, Kosice, Slovakia <sup>75</sup>Department of Clinical Genetics, Erasmus MC University Medical Center Rotterdam, Rotterdam, The Netherlands <sup>76</sup>Luxembourg Centre for Systems Biomedicine (LCSB), University of Luxembourg, Esch-sur-Alzette, Luxembourg; Transversal Translational Medicine, Luxembourg Institute of Health (LIH), Strassen, Luxembourg; Parkinson Research Clinic, Centre Hospitalier de Luxembourg (CHL), Luxembourg, Luxembourg <sup>77</sup> Neurology Department, Ninewells Hospital and Medical School, Dundee, United Kingdom: MRC Protein Phosphorylation and Ubiguitylation Unit. University of Dundee. Dundee. UK <sup>78</sup>Behavioral and Movement Disorders Section, Ribeirão Preto Medical School, University of São Paulo, Brazil <sup>79</sup>Department of Neurology, Second Affiliated Hospital, College of Medicine, Zhejiang University, Hangzhou, China <sup>80</sup>Department of Neurology, Centre Hospitalier Universitaire (CHU) de Liège, Liège, Belgium; MoVeRe Group, GIGA-CRC In Vivo Imaging, University of Liege, Liège, Belgium <sup>81</sup>Medical Genetic Center, Department of Neurology, Asan Medical Center, University of Ulsan College of Medicine, Seoul, South Korea <sup>82</sup>Department of Neurology, Yonsei University College of Medicine, Seoul, South Korea; Department of Neurology, Yongin Severance Hospital, Yonsei University Health System, Yongin, South Korea <sup>83</sup>Institute of Neurogenomics, Helmholtz Zentrum Muenchen, Neuherberg, Germany; Neurogenetics, Technische Universitaet Muenchen, Munich, Germany; Institute of Human Genetics, Klinikum rechts der Isar der TUM, Munich, Germany; Munich Cluster for Systems Neurology (SyNergy), Munich, Germany <sup>84</sup>Department of Neurogenetics, Kolling Institute, University of Sydney, Sydney, New South Wales, Australia; Department of Neurology, Royal North Shore Hospital, St Leonards, New South Wales, Australia <sup>85</sup>Department of Neurology, National Neuroscience Institute, Duke NUS Medical School, Singapore General Hospital, Singapore, Singapore <sup>86</sup>Department of Neurology, Hospital de Santo António - Centro Hospitalar Universitário do Porto, Porto, Portugal; UnIGENe, Instituto de Biologia Molecular e Celular (IBMC), Instituto de Investigação e Inovação em Saúde (i3S), Universidade do Porto, Portugal <sup>87</sup> Department of Neurology, University of Szeged, Szeged, Hungary <sup>88</sup>Department for Neurodegeneration, Clinic for Neurology CCS, Belgrade, Serbia <sup>89</sup>Department of Neurology, Hadassah Medical Center and the Hebrew University, Jerusalem, Israel <sup>90</sup>Neurocenter, Turku University Hospital, Turku, Finland; Clinical Neurosciences, Faculty of Medicine, University of Turku, Turku, Finland <sup>91</sup>Department of Neurology and Neurosurgery, Universidade Federal de São Paulo, São Paulo, Brazil <sup>92</sup>Department of Clinical Genetics, Odense University Hospital, Odense C, Denmark <sup>93</sup>Department of Neurology, Milan Center for Neuroscience, University of Milano-Bicocca/San Gerardo Hospital, Monza, Italy <sup>94</sup>Neurology Service, State University of Rio de Janeiro, Rio de Janeiro, Brazil <sup>95</sup>Department of Medicine, Medical Genetics and Pediatrics, University of Alberta, Edmonton, Alberta, Canada <sup>ae</sup>Institute of Medical Genetics and Applied Genomics, University of Tuebingen, Tuebingen, Germany <sup>97</sup>Centre for Genetic Disorders, Institute of Science, Banaras Hindu University, Varanasi, Uttar Pradesh, India <sup>98</sup>Movement Disorder Paracelsus-Elena-Klinik, Kassel, Germany; Department of Neurology, University Medical Center Göttingen, Göttingen, Germany <sup>99</sup>Movement Disorders, Department of Neurology, Instituto de Neurosciencias Buenos Aires, Buenos Aires, Argentina <sup>100</sup>Centre of Health Science. University of the Faroe Islands. Tórshavn, Faroe Islands: Department of Occupational Medicine and Public Health. The Faroese Hospital System. Torshavn. Faroe Islands <sup>101</sup>Neurogenetics Research Centre, IRCCS Mondino Foundation, Pavia; Department of Molecular Medicine, University of Pavia, Pavia, Italy <sup>102</sup>Department of Neurology, St. Olavs Hospital, Trondheim, Norway <sup>103</sup>Department of Neuroscience, Norwegian University of Science and Technology, Trondheim, Norway <sup>104</sup>Department of Neuromedicine and Movement Science, Norwegian University of Science and Technology, Trondheim, Norway <sup>105</sup>Movement Disorders, Neurological Institute, Tel-Aviv Medical Center, Tel-Aviv, Israel; Sagol School of Neuroscience, Tel-Aviv University, Tel-Aviv, Israel; Sackler School of Medicine, Tel-Aviv University, Tel-Aviv, Israel <sup>106</sup>Fixel Institute, Department of Neurology, University of Florida, Gainesville, Florida, USA <sup>107</sup>Sorbonne University, Paris Brain Institute - ICM, Inserm, CNRS, Assistance Publique Hôpitaux de Paris, Pitié-Salpêtrière Hospital, Department of Neurology, Paris, France ABSTRACT: Background: As gene-targeted therapies literature and availability of clinical data and clinical trialare increasingly being developed for Parkinson's disease ready cohorts is limited. (PD), identifying and characterizing carriers of specific

**Objective:** The objectives are to (1) establish an international cohort of affected and unaffected individuals with PD-linked variants; (2) provide harmonized and qualitycontrolled clinical characterization data for each included

genetic pathogenic variants is imperative. Only a small

fraction of the estimated number of subjects with mono-

genic PD worldwide are currently represented in the

and Conditions (https://onlinelibrary.wiley.

on Wiley Online Library for rules of use; OA articles are governed by the applicable Creative Commons License

15318257, 0, Downlo

aded from https://mc

disorders onlinelibrary wiley.com/doi/10.1002/nds.29288 by NHS Education for Scotland NES, Edinburgh Central Office, Wiley Online Library on [16/02/2023]. See the Terms

individual; and (3) further promote collaboration of researchers in the field of monogenic PD.

**Methods:** We conducted a worldwide, systematic online survey to collect individual-level data on individuals with PD-linked variants in *SNCA*, *LRRK2*, *VPS35*, *PRKN*, *PINK1*, *DJ-1*, as well as selected pathogenic and risk variants in *GBA* and corresponding demographic, clinical, and genetic data. All registered cases underwent thorough quality checks, and pathogenicity scoring of the variants and genotype–phenotype relationships were analyzed.

**Results:** We collected 3888 variant carriers for our analyses, reported by 92 centers (42 countries) worldwide. Of the included individuals, 3185 had a diagnosis of PD (ie, 1306 *LRRK2*, 115 *SNCA*, 23 *VPS35*, 429 *PRKN*, 75 *PINK1*, 13 *DJ-1*, and 1224 *GBA*) and 703 were unaffected (ie, 328 *LRRK2*, 32 *SNCA*, 3 *VPS35*,

1 *PRKN*, 1 *PINK1*, and 338 *GBA*). In total, we identified 269 different pathogenic variants; 1322 individuals in our cohort (34%) were indicated as not previously published.

**Conclusions:** Within the MJFF Global Genetic PD Study Group, we (1) established the largest international cohort of affected and unaffected individuals carrying PD-linked variants; (2) provide harmonized and quality-controlled clinical and genetic data for each included individual; (3) promote collaboration in the field of genetic PD with a view toward clinical and genetic stratification of patients for gene-targeted clinical trials. © 2023 The Authors. *Movement Disorders* published by Wiley Periodicals LLC on behalf of International Parkinson and Movement Disorder Society.

Key Words: Parkinson's disease; monogenic PD

Rapidly advancing sequencing technologies offer new and cost-effective approaches to increasingly define genetic subtypes of common diseases. An illustrative example is Parkinson's disease (PD) that can be genetically stratified into subgroups of patients with well-established, albeit individually rare, genetic forms of PD. These are due to pathogenic variants in *LRRK2*, *SNCA*, *VPS35*, *PRKN*, *PINK1*, *DJ-1*, and *GBA*, the latter acting as the strongest known genetic risk factor of PD.<sup>1</sup>

As a relatively common disease with only up to 10% accounting for genetic subtypes,<sup>2</sup> PD is not considered a hereditary disorder per se. As genetic testing is not a common or even standard element of the diagnostic workup due to the absence of gene-specific therapies, it is currently most often performed in a research setting. However, scientific interest in publications on clinical-genetic screening studies of well-established PD genes is continuously declining, whereas the advent of first gene-targeted therapies<sup>3,4</sup> immediately calls for well-characterized clinical trial-ready cohorts of variant carriers.

To address the lack of systematic data resources on monogenic PD, our team established the Movement Disorder Society Genetic Mutation Database (MDSGene, www.mdsgene.org). Although the actual number of PD patients with a genetic cause is estimated at  $\sim$ 650,000, ie,  $\sim$ 10% of the  $\sim$ 0.65 million PD patients worldwide,<sup>2,5</sup> only a small fraction (n = 2120) of monogenic PD patients with individual patient information are contained in the international medical literature published in the English language. Availability of quantitative clinical data is limited, and there is a strong focus on motor symptoms and on select ethnicities in the literature.<sup>6,7</sup> However, frequency, clinical expression, and penetrance of genetic variants may vary considerably across different populations and ethnicities.<sup>8</sup> For example, a landmark study comparing patients with the same pathogenic

variant in *LRRK2* in a Norwegian and a Tunisian sample revealed a much higher proportion of affected variant carriers among the Tunisians than the Norwegians at a 60-year age cut-off. Knowing, understanding, and considering these population-specific factors facilitate the composition of study samples tailored to specific research questions or clinical trials.

The MDSGene resource served to systematically identify researchers following monogenic PD patients, 98% of whom expressed interest to jointly build up the MJFF Global Monogenic PD Study Group<sup>8</sup> to address the following aims: (1) establish an international cohort of individuals with PD-linked variants; (2) provide harmonized and quality-controlled clinical characterization data for each included individual; (3) further promote the collaboration of researchers in the field of monogenic PD with a view toward demographic, clinical, and genetic stratification of patients for gene-targeted clinical trials.

# **Patients and Methods**

## **Data Collection Process**

To collect individual-level data on the patients that had been reported to us in the first phase of the MJFF Global Genetic PD Project,<sup>9</sup> we developed an online survey. We focused on carriers of variants in genes associated with monogenic PD (*LRRK2*, *SNCA*, *VPS35*, *PRKN*, *PINK1*, *DJ-1*), but also included variants in the strongest genetic risk factor for PD, ie, *GBA*. Variants in other PD-linked genes were not included in the analyses (Appendix S1: Table 1). We collected detailed genetic information alongside demographic data, disease status, pedigrees, motor scales, nonmotor scales, risk factors, and medication (31 items, Appendix S1: Table 2). All members of the MJFF Global Genetic PD Study Group were invited to participate, and new members were included upon recommendation or request. The survey was open from October 2018 to March 2019, including two rounds of reminders and additional customized extensions of the deadline upon request by several study centers. After 1 year, from September to October 2020, we reopened the survey for its first annual update and invited members of the study group to update their data and to add newly identified individuals with PD-linked variants. An important part of the data collection process was the communication with study centers to keep them informed about the project, to address any questions regarding the survey, and to ensure a high quality of the collected data.

#### Nomenclature

The nomenclature of the genes follows the recommendations of the HUGO Gene Nomenclature Committee (www.genenames.org) with the exception of *PARK7* that we refer to as *DJ-1*. Variants are annotated corresponding to the following transcript IDs: *LRRK2*: NM\_198578.3, *SNCA*: NM\_000345.3, *VPS35*: NM\_018206.5, *PRKN*: NM\_004562.2, *PINK1*: NM\_032409.2, *DJ-1*: NM\_001123377.1, *GBA*: NM\_000157.3.

#### Inclusion and Exclusion Criteria

All registered variant carriers underwent thorough quality checks regarding both clinical and genetic data (Fig. 1). The mandatory minimal data set for eligible samples comprised information on the genetic variant, sex, disease status, and age at onset. In case of any missing or contradictory information, we asked the submitting researcher for clarification. Duplicate submissions and samples with an unresolved clinical or genetic status were excluded from further analyses.

Variants in LRRK2, SNCA, VPS35, PRKN, PINK1, and DJ-1 were excluded if they had a minor allele

frequency (MAF)  $\geq 1\%$  based on the ethnicity with the maximal MAF in the gnomAD Browser v.2.1.1 (https:// gnomad.broadinstitute.org), dbSNP (http://www.ncbi. nlm.nih.gov/snp/). Individuals with pathogenic variants in more than one PD gene were excluded, but those harboring an additional known risk variant in LRRK2 (p.R1628P) or GBA (p.R83C, p.E365K, p.T408M, p.N409S, p.L483P, p.V499L, p.R535H) were included in our analyses. For GBA, we only included the four most frequent variants (p.E365K, p.T408M, p. N409S, p.L483P). Although p.N409S and p.L483P are considered pathogenic variants due to their causal link to Gaucher's disease and are rare (<0.5% globally according to gnomAD), p.E365K and p.T408M are classified as PD risk variants with a global MAF of >0.5%.<sup>10</sup> Analyses for GBA exclude digenic variant carriers; that is, all included individuals have been reported to carry one variant in GBA only.

#### **Pathogenicity Scoring**

Variants of eligible individuals underwent pathogenicity scoring. The presumed pathogenicity of a genetic variant was taken from MDSGene for previously scored variants or assessed using MDSGene criteria, (https://mdsgene.org/methods). The score is based on four items, including information on segregation, variant frequency in patients and controls, in-silico prediction using the Combined Annotation Dependent Depletion (CADD) score (http://cadd.gs.washington. edu/), and functional evidence extracted from published in-vitro and in-vivo studies. Based on these categories, a pathogenicity score was devised, and variants were classified as definitely pathogenic, probably pathogenic, possibly pathogenic, or benign.<sup>6</sup> The MDSGene pathogenicity scoring was designed for causative, monogenic causes but is not applicable to variants with an MAF >1% such as risk variants in GBA.

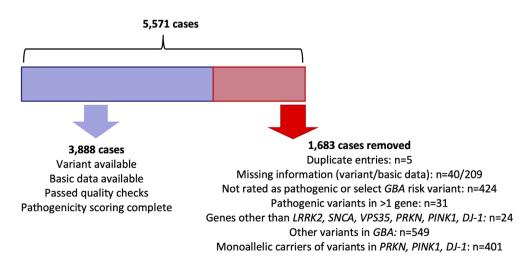


FIG. 1. Number of cases registered in the online survey and number of cases excluded after quality control and evaluating pathogenicity including reasons for exclusion.

6

#### **Statistical Analyses**

All statistical analyses were performed using *SPSS* 26.0.0.0 (IBM, Armonk, NY). For median values, the interquartile range (IQR) is displayed in parentheses.

## **Results**

#### The MJFF Global Genetic PD Cohort

To establish the cohort, we contacted researchers from 232 centers all over the world and obtained data from 92 centers in 42 countries. In total, 5571 cases were registered in our database, of whom 3888 were included in our analyses (1683 cases were excluded; for details, see Fig. 1).

Of these, 3175 had PD (ie, 1306 *LRRK2*, 115 *SNCA*, 23 *VPS35*, 429 *PRKN*, 75 *PINK1*, 3 *DJ-1*, and 1224 *GBA*) and 703 were unaffected individuals (ie, 328 *LRRK2*, 32 *SNCA*, 3 *VPS35*, 1 *PRKN*, 1 *PINK1*, and 338 *GBA*). These numbers exclude monoallelic carriers of variants in *PRKN* (PD: n = 217, unaffected: n = 89), *PINK1* (PD: n = 56, unaffected: n = 45), and *DJ-1* (PD: n = 4, unaffected: n = 3). Forty-four individuals carried pathogenic variants in other genes linked to forms of parkinsonism or related movement disorders (Appendix S1: Table 1). Individuals originated from 65 countries worldwide (Fig. 2A), and the predominant ethnicity was white (90%) (Fig. 2B).

The break-up of centers per continent is as follows: Europe: n = 48; Asia: n = 15; North America: n = 13; South America: n = 8; Australia: n = 3; Africa: n = 2(Fig. 3A). About 75% of the world population (5.9 billion) inhabits the countries of origin included in our cohort, whereas the countries of 25% of the world population (~2 billion individuals) are not yet represented in the MJFF Global Genetic PD Cohort (Fig. 3B).

#### Data Completeness

Per inclusion criteria, basic data such as age at onset were complete for all participants. Availability of clinical data across the cohort ranged from more basic features (77% for disease duration) to more complex assessment of nonmotor symptoms (41% for cognition). Motor scales were available for 51% (MDS-UPDRS or UPDRS) and 47% (Hoehn and Yahr Stage) of the individuals with PD, respectively. Information on medication was reported for 60% of the sample, and risk factor data (smoking, caffeine) were available for a subset (20%) of individuals.

### **Gene-Specific Findings**

The median age at onset of PD was younger in individuals with variants in recessively inherited genes than in those with variants in dominantly inherited genes and *GBA* (Fig. 4 and Appendix S1: Tables 4–6). Gene-specific findings for dominantly (*LRRK2*, *SNCA*, *VPS35*) and recessively inherited genes (*PRKN*, *PINK1*, *DJ-1*) and *GBA* are summarized in the following paragraphs (Appendix S1: Tables 4–8; Supplementary Information 1–10; Figs. 7–49): For details on the genetic spectrum, see Appendix S1: Figures 1–6.

### LRRK2

A total of 1308 individuals with PD (50% women) and 328 unaffected individuals (54% women) with variants in *LRRK2* were registered. Most participants were white (93%), including individuals who identify as Berber (20%) and Ashkenazi Jewish (17%). The most common countries of origin were Tunisia (20%), Spain (14%), and Israel (11%). The median age at onset of PD was 57 years (interquartile range [IQR]: 48–65 years) with a predominantly late onset (>40 years, n = 1167, 89%) and only a small fraction of patients with an early onset (20–40 years, n = 141, 11%). The median disease duration at the time of inclusion was 8 years (4–14, 9% missing data). Forty-eight percent of the individuals with PD and 89% of unaffected individuals reported a family history of PD.

### **SNCA**

We obtained data on 147 individuals with variants in SNCA (115 with PD [52% women], 32 unaffected [56% women]). The majority were white (97%), and 45% originated from Greece. The median age at onset was 45 years (IQR: 38–52 years), and most patients had a late onset of PD (>40 years, n = 79, 69%), but early onset was also reported (20– 40 years, n = 36, 31%). The median disease duration at the time of inclusion was 6 years (IQR: 3–9 years, 12% missing data). Eighty-nine percent of the PD cases and 100% of the unaffected individuals reported a family history of PD.

### VPS35

Twenty-six individuals had variants in VPS35 (23 individuals with PD [61% women] and three unaffected individuals [33% women]). All individuals were white, and the most common countries of origin were Germany (27%), France (19%), and Austria (15%). The median age at onset was 48 years (44–56 years), 21 individuals had a late onset (>40 years, 91%), and two had an early onset of PD (20–40 years, 9%). The disease duration was 11 years (5–15). Ninety percent of the individuals with PD and 67% of unaffected individuals reported a family history of PD.

### PRKN

Our cohort includes 646 individuals with PD (50% women) and 90 unaffected individuals (51% women)

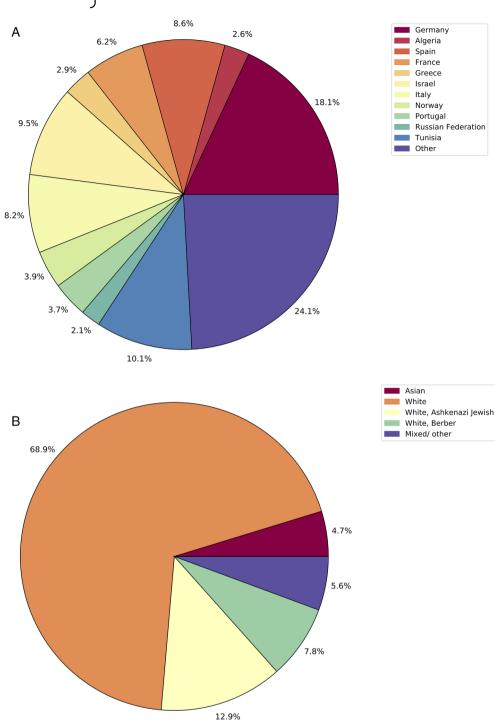


FIG. 2. (A) Reported country of origin of all samples (with and without Parkinson's disease [PD]). Information missing for 941 individuals (22%). Other countries of origin included (all at <1%): Armenia, Argentina, Australia, Austria, Azerbaijan, Belgium, Bolivia, Canada, China, Czech Republic, Denmark, Ecuador, Estonia, Faroe Islands, Finland, Guadeloupe, Hungary, India, Indonesia, Jersey, Republic of Korea, Lebanon, Libya, Luxembourg, Malaysia, Mexico, Morocco, Netherlands, Peru, Philippines, Pakistan, Saudi Arabia, Serbia, Singapore, Slovakia, South Africa, Sudan, Switzerland, Thailand, Tonga, Ukraine, Venezuela, Vietnam. (B) Reported ethnicity of all samples (with and without PD). Other ethnicities/combinations reported in </=2% are summarized in "Mixed/other."

with variants in *PRKN*. Of these, 431 patients carried biallelic variants and were included in the following analyses. Seventy-eight percent were white, and the most commonly reported countries of origin were France (23%) and Italy (12%). The median age at onset

of PD was 32 (IQR: 23–38 years), and most patients had an early onset (20–40 years, n = 283, 65.5%); late onset was reported for 80 patients (>40 years, 18.5%), whereas 68 had a juvenile onset (<20 years, 16%). The median disease duration was 15 years (8–25). Fifty-

#### THE MJFF GLOBAL GENETIC PD COHORT

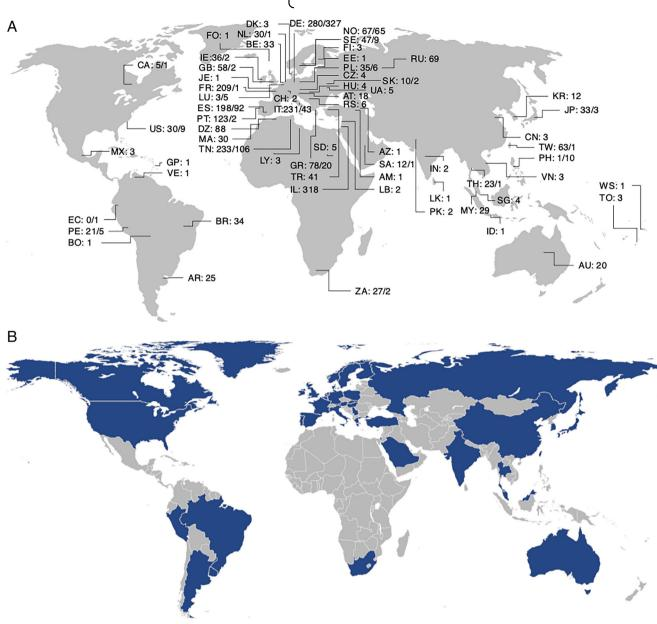


FIG. 3. (A) Countries of origin of individuals in the MJFF Global Genetic PD Cohort. This figure displays numbers for reported individuals with variants in Parkinson's disease (PD)-associated genes (including *LRRK2*, *SNCA*, *VPS35*, *PRKN*, *PINK1*, *DJ-1*, *GBA*, and also monoallelic carriers of variants in *PRKN*, *PINK1*, and *DJ-1*) with and without a diagnosis of PD (numbers after the slash represent subjects without PD). Missing data for 941 subjects (22%), mixed origin for six subjects (0.001%). Country names are abbreviated using the two-letter codes defined in ISO-3166-1 alpha-2. (B) Countries harboring centers that submitted individuals to be included in the MJFF Global Genetic PD Cohort. This figure highlights countries with centers participating in the MJFF Global Genetic PD Project in blue, and countries shaded in gray are not yet reflected in the cohort (for details, see Appendix S1: Supplement 3).

three percent of the PD patients reported affected family members (12% of missing data).

#### PINK1

For *PINK1*, we included 131 PD patients (49% women) and 46 unaffected individuals (33% women) in our cohort. Of these, 75 patients carried biallelic variants and were included in the following analyses. Sixty-three percent were white, and the most frequent countries of origin were Italy (25%), Malaysia (9%), and Germany (7%). The median age at onset of PD

was 34 years (IQR: 28–40 years), and 54 patients had an early onset (20–40 years, 72%), 17 had a late onset (>40 years, 23%), and four patients had a juvenile onset (<20 years, 5%). The median disease duration was 17 years (7–29 years). Sixty-one percent reported a family history of PD (4% of missing data).

#### DJ-1

Our cohort includes 17 PD patients (41% women) and three unaffected individuals (67% women) with pathogenic variants in *DJ-1*. Of these, 13 patients

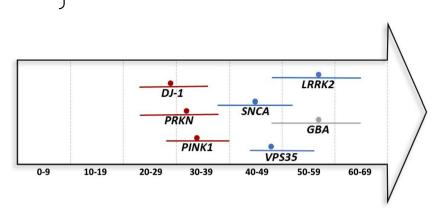


FIG. 4. Median age at onset of Parkinson's disease (PD) and interquartile ranges for subjects with variants in *LRRK2*, *SNCA*, *VPS35*, *PRKN*, *PINK1*, *DJ-1*, and *GBA*. Red: recessively inherited genes, blue: dominantly inherited genes, gray: GBA.

carried biallelic variants and were included in the following analyses. Sixty-nine percent were white, and the largest portions originated from Malaysia (31%), Italy (15%), and France (15%). The median age at onset of PD was 29 years (IQR: 23–36 years), and the majority reported an early onset (20–40 years, n = 11, 85%). Two patients had a juvenile onset of PD (<20 years, 15%). The median disease duration was 14 years (7– 16 years).

#### GBA

The most frequently reported variants in *GBA* were p.E365K, p.T408M, p.N409S, and p.L483P. We obtained data for 848 individuals carrying one of the two pathogenic variants, p.N409S or p.L483P (715 [84%] with PD [42% women] and 133 [16%] unaffected [28% women]). Eighty-eight percent were white and, of these, 34% identified as Ashkenazi Jewish. The median age at onset was 56 years (IQR 47–64). Of these, 648 patients had a late onset (>40 years, 90.6%), 66 had an early onset (20 years, 0.2%). The disease duration was 7 years (IQR 4–2 years).

A total of 714 persons harbored one of the two included *GBA* risk variants, p.E365K or p.T408M (510 [71%] with PD [42% women] and 204 [29%] unaffected [54% women]). Of these, 98% were white including 1% Ashkenazi Jewish. Affected individuals had a median age at onset of 63 years (IQR 54–69) including 467 with a late onset (>40 years, 91.6%), 42 an early onset (20–40 years, 8.2%) and 1 a juvenile onset (<20 years, 0.2%). The disease duration was 6 years (IQR 3–11 years).

#### Genetic Data and Pathogenicity Scoring

Across all cases (including monoallelic cases for *PRKN*, *PINK1*, and *DJ-1*), we found 266 different variants with 22% classified as definitely pathogenic, 48% as probably pathogenic, 30% as possibly pathogenic,

and the four included *GBA* variants. Missense variants represent the most frequent variant type across all genes (84%) as well as for all genes individually, except for *PRKN*, in which structural variations were most common (51%). Candidate gene testing was the most frequently reported genetic test (42%), followed by PD gene panel (18%, Fig. 5).

#### Comparison with Published Data (MDSGene)

A total of 1275 individuals in our cohort (32%) were reported as not previously published. Comparing the numbers of individuals in our cohort with those of already published individuals curated in the MDSGene database, our cohort includes fewer individuals for most genes (79% for SNCA, 34% of VPS35, 65% for PRKN, 89% for PINK1, and 52% for DJ-1), but almost twice as many individuals with pathogenic variants in LRRK2 (181%).

MDSGene data are overall comparable to data on sex, age at onset, and variant spectrum from our cohort for the most commonly mutated dominant (*LRRK2*) and recessive (*PRKN*) genes (Appendix S1: Figs. 51 and 52).

#### The MJFF Global Genetic PD Study Group

The MJFF Global Genetic PD Study Group comprises 70 members initially identified through a search of corresponding authors of articles describing patients with monogenic PD included in the MDSGene database, 10 members additionally included from the Genetic Epidemiology of Parkinson's Disease (GEoPD) Consortium, and 90 (self-)referred members. All clinical and genetic information is being stored in a searchable database similar to the MDSGene database (www. mdsgene.org) that will be made available via the website of the Global Parkinson's Genetics Project (www.gp2.org) in the first quarter of 2023 upon completion of the ethical-legal framework for this database. A Steering Committee has been established and

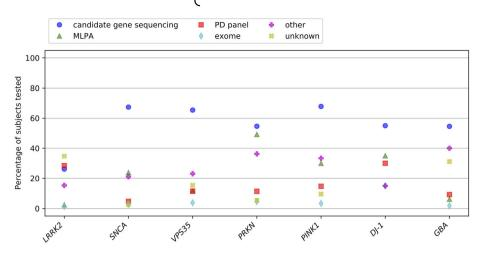


FIG. 5. Types of genetic testing performed per gene. MLPA: multiple ligation-dependent probe amplification.

oversees the database as well as data use and access. Project suggestions from the study group or from external researchers will be reviewed by the Steering Committee for scientific and ethical content, as well as for potential overlap with ongoing analyses to avoid duplication of efforts and to promote collaboration among all interested researchers in the best possible way. The network welcomes new members on a rolling basis, and all current members are being contacted once a year for an update of potential new variant carriers to be included in the project. Communication is organized mainly via group or personal email by personnel at the coordinating site in Lübeck, currently having included  $\sim 15$  personal emails per data contributor. Due to the SARS-CoV-2 pandemic, in-person meetings at international conferences were currently possible only in 2018 and 2019 and are expected to be resumed in 2022.

## Discussion

The MJFF Global Genetic PD Cohort is the first largescale international collection of individuals with PDlinked variants. Although  $\sim 10\%$  of the global PD population is expected to carry a pathogenic variant in LRRK2, SNCA, VPS35, PRKN, PINK1, DJ-1 or variants in GBA, published clinical data are overall limited and non-systematic and no well-defined clinical trialready cohort is available to date. Lack of an overall genetic testing routine continuously identifying patients with genetic forms of a progressive degenerative disorder, as is the case in PD, does impact the availability of a clinical trial-ready cohort. For example, the recent antisense oligonucleotide trial in Huntington's disease,<sup>11</sup> currently affecting an estimated 390,000-780,000 patients worldwide, recruited four patients per day. In contrast, the MOVES-PD trial in PD patients with pathogenic GBA variants (NCT02906020) comprising  $\sim 8.5\%$  of all PD patients, ie, an expected  $\sim$ 550,000 individuals, was able to include only one patient every 4 days. In contrast to PD, for Huntington's disease, as well as for other monogenic disorders, there are well-established networks, such as the European Huntington's Disease Network (EHDN; http://www.ehdn.org). The MJFF Global Genetic PD Cohort and Study Group aims to close this gap for hereditary PD, which represents a considerable fraction of all PD and where several promising therapeutic options targeting specific genes or pathways have been entering the clinical trial stage.

Although the need for clinical trial-ready cohorts is undisputed, the MJFF Global Genetic PD Cohort serves two additional important purposes: First, it provides carefully quality-controlled clinical and genetic data with detailed phenotypic information, including scores for motor- and nonmotor assessments. Second, it includes all available variant carriers followed by the contributing centers, which specifically encompasses unpublished ones representing about one third of our cohort, and more detailed individual-level clinical information on those individuals who have already been included in publications. As a special feature of our cohort, we report whether a participant is still available for future research projects and, in addition to that, the majority of researchers are willing to collaborate and to identify study participants for future projects. Our approach thereby counteracts the increasing trend of decreasing reporting of variant carriers in the literature and the related problem of publication bias toward patients with atypical presentations, as genotypephenotype studies of well-known genetic conditions are increasingly difficult to publish in traditional medical or genetic journals.

Our rigorous quality control, strongly supported by the high degree of responsivity and support of the contributing centers, resulted in the removal of about a third of all submitted variant carriers from the initially reported individuals. Reflecting global mobility and migration, we were able to include individuals originating from 65 countries, although our contributing centers were located in only 42 different countries. We tried to be as inclusive as possible by combining a systematic recruitment approach with "spreading-theword" efforts and were able to cover a significant proportion of countries across the globe, which harbor about three quarters of the world population. Notably, however, in many particularly populous parts of the world, we could only include a relatively small number of centers so that our recruitment efforts resulted in overrepresentation of Europe, parts of Asia, and North America, as also reflected by "white" being by far the most common ethnicity (91%) in our data set.

The clinical and genetic findings in our cohort are well compatible with previous descriptions, which is at least partially driven by the fact that about two-thirds of our cohort constitute previously published patients represented in the MDSGene Database, albeit now with much more comprehensive clinical information available and information on availability for follow-up studies (eg,  $\sim 70\%$  of the participants can be recontacted). As expected from Mendelian forms of PD, women account for about half of all of the described patients in our cohort. Median ages of onset range from 34 years (DJ-1) to 57 years (LRRK2). Interestingly, the majority (>40%) of variant carriers were identified by candidate gene sequencing, whereas panel sequencing was performed in only  $\sim 20\%$  of the patients. With the exception of PRKN, where half of the described variants were gene dosage changes, point mutations were by far the most prevalent variant type.

Limitations of the current MJFF Global Genetic PD Cohort are its predominant inclusion of white individuals and its limited outreach to underrepresented populations including the lack of participants from the African continent, and overrepresentation of certain countries due to a higher frequency of specific pathogenic variants in select populations, resulting in easier and more frequent genetic testing for these variants. Furthermore, the data comprise a relatively small minimal data set with gaps for more detailed clinical information beyond the minimal data set and limited availability of structured information on ethnicity. Notably, additional bias will have been introduced due to a focus on tertiary referral centers and academic settings, as well as variable access to genetic testing resources in different countries. In keeping with the latter notion, there has been heterogeneous assessment of pathogenic variants across sites, ranging from single gene sequencing to panels and exomes, thereby impacting on detectable variants and, consequently, frequency and type of pathogenic variants identified. Lack of universally accepted PD genetic testing guidelines and methods promotes this heterogeneity further. Strengths include the large amount of carefully curated clinical and genetic data on  $\sim$ 4000 PD variant carriers, build-up of a strong and growing global network of doctors and researchers following PD variant carriers, a sustainable and user-friendly digital infrastructure for regular updates of the cohort, the timeliness of the effort while a number of clinical trials are already actively searching for eligible patients, inclusion of nonmanifesting carriers enabling the study of possible modifying factors of penetrance, and establishment of a cohort for potential future neuroprotective trials.

Regarding future perspectives, we are completing the development of a searchable database that will be made publicly available to facilitate and democratize data access, while all communication with patients and unaffected variant carriers will rest with the local centers in a decentralized fashion to protect patient confidentiality and comply with cultural, ethical, and legal requirements at the respective local centers. Additional future aims and opportunities include (1) in-depth data mining and inclusion of all potentially pathogenic variants (eg, in GBA); (2) further expansion of the study group and cohort to better reflect underrepresented populations; these aims will be achieved in conjunction with GEoPD and the recently established Global Parkinson's Genetics Program (GP2)<sup>12</sup>; (3) performing regular annual updates to enable a sustainable and current resource; (4) creating a world map of genetic PD centers and facilities ranging from research facilities to information on clinical trial options to take international research and translational collaboration in PD genetics to a new level, which may also serve as a model for other rare disorders.

Acknowledgment: We would like to thank all collaborators and their study participants for contributing to this project. Eva-Juliane Vollstedt would like to thank Laura Möde, Natascha Bahr, and Leonie Schröder for their great assistance with data preparation and figures, Bianca Räsenhöft for taking over the (grant) management of this project, and Sebastian Boden for teaching me how to write a program to display the data graphically and for his tireless support. Open Access funding enabled and organized by Projekt DEAL.

#### Data Availability Statement

Data available on request from the authors.

## References

- 1. Domingo A, Klein C. Genetics of Parkinson disease. 2018. p. 211–27.
- Skrahina V, Gaber H, Vollstedt E, Förster TM, Usnich T, Curado F, et al. The Rostock international Parkinson's disease (ROPAD) study: protocol and initial findings. Mov Disord 2021;36(4):1005–10.
- 3. Mullin S, Smith L, Lee K, D'Souza G, Woodgate P, Elflein J, et al. Ambroxol for the treatment of patients with Parkinson disease with and without glucocerebrosidase gene mutations: a nonrandomized, noncontrolled trial. JAMA Neurol 2020;77(4):427–434.
- Prasuhn J, Brüggemann N. Genotype-driven therapeutic developments in Parkinson's disease. Mol Med (Cambridge, MA) 2021; 27(1):42.

- 5. Dorsey ER, Constantinescu R, Thompson JP, Biglan KM, Holloway RG, Kieburtz K, et al. Projected number of people with Parkinson disease in the most populous nations, 2005 through 2030. Neurology 2007;68(5):384–386.
- 6. Kasten M, Hartmann C, Hampf J, Schaake S, Westenberger A, Vollstedt E-J, et al. Genotype-phenotype relations for the Parkinson's disease genes parkin, PINK1, DJ1: MDSGene systematic review. Mov Disord 2018;33(5):730–741.
- Trinh J, Zeldenrust FMJ, Huang J, Kasten M, Schaake S, Petkovic S, et al. Genotype-phenotype relations for the Parkinson's disease genes SNCA, LRRK2, VPS35: MDSGene systematic review. Mov Disord 2018;33(12):1857–70.
- Hentati F, Trinh J, Thompson C, Nosova E, Farrer MJ, Aasly JO. LRRK2 parkinsonism in Tunisia and Norway: a comparative analysis of disease penetrance. Neurology 2014;83(6):568–569.
- Vollstedt E, Kasten M, Klein C, Aasly J, Adler C, Ahmad-Annuar A, et al. Using global team science to identify genetic Parkinson's disease worldwide. Ann Neurol 2019;86(2):153–157.
- 10. Alcalay RN, Levy OA, Waters CC, Fahn S, Ford B, Kuo SH, et al. Glucocerebrosidase activity in Parkinson's disease with and without GBA mutations. Brain 2015;138(9):2648–2658.
- 11. Tabrizi SJ, Leavitt BR, Landwehrmeyer GB, Wild EJ, Saft C, Barker RA, et al. Targeting huntingtin expression in patients with Huntington's disease. N Engl J Med 2019;380(24):2307–2316. https://doi.org/10.1056/NEJMoa1900907
- 12. Global Parkinson's Genetics Program. GP2: the global Parkinson's genetics program. Mov Disord 2021;36(4):842–851.

## **APPENDIX**

MJFF Global Genetic Parkinson's Disease Study Group

Anna Aasly, Department of Neuromedicine and Movement Science, Norwegian University of Science and Technology, Trondheim, Norway

Jan O. Aasly, Department of Neurology, St. Olavs Hospital, Trondheim, Norway; Department of Neuroscience, Norwegian University of Science and Technology, Trondheim, Norway

Natalya Y. Abramycheva, Department of Neurogenetics, Research Center of Neurology, Moscow, Russia

Azlina Ahmad-Annuar, Department of Biomedical Science, Faculty of Medicine, University of Malaya, Kuala Lumpur, Malaysia

Alberto Albanese, Department of Neurology, IRCCS Istituto Clinico Humanitas, Rozzano, Milano, Italy; Department of Neurology, Catholic University, Milano, Italy

Roy N. Alcalay, Department of Neurology, Columbia University, New York, New York, USA

Amaal Aldakheel, King Faisal Specialist Hospital and Research Centre, Riyadh, Saudi Arabia

Thamer Alkhairallah, King Faisal Specialist Hospital and Research Centre, Riyadh, Saudi Arabia

Bashayer Al-Mubarak, Behavioural Genetics Unit, Department of Genetics, Research Centre, King Faisal Specialist Hospital and Research Center, Riyadh, Saudi Arabia

Nada Al-tassan, Behavioural Genetics Unit, Department of Genetics, Research Centre, King Faisal Specialist Hospital and Research Center, Riyadh, Saudi Arabia Victoria Alvarez, Laboratório de Genética, Hospital Universitario Central de Asturias, Oviedo, Asturias, Spain; Instituto de Investigación Sanitaria del Principado de Asturias (ISPA), Oviedo, Spain

Paolo Amami, Department of Neurology, IRCCS Istituto Clinico Humanitas, Rozzano, Milano, Italy

Grazia Annesi, Institute of Biomedical Research and Innovation, National Research Council, Cosenza, Italy

Silke Appel-Cresswell, Pacific Parkinson's Research Centre, Division of Neurology, Department of Medicine, Vancouver, British Columbia, Canada

Marco Antonio Araujo Leite, Division of Neurology, Movement Disorders Unit, Antônio Pedro University Hospital, Fluminense Federal University, Rio de Janeiro, Brazil

David Arkadir, Department of Neurology, Hadassah Medical Center and the Hebrew University, Jerusalem, Israel

Micol Avenali, Neurorehabilitation Unit, IRCCS Mondino Foundation, Pavia, Italy; Department of Brain and Behavioural Sciences, University of Pavia, Pavia, Italy

Henrique Ballalai Ferraz, Department of Neurology and Neurosurgery, Universidade Federal de São Paulo, São Paulo, Brazil

Soraya Bardien, Division of Molecular Biology and Human Genetics, Faculty of Medicine and Health Sciences, Stellenbosch University, Cape Town, South Africa

Melinda Barkhuizen, DST/NWU Preclinical Drug Development Platform, North-West University, Potchefstroom, North-West, South Africa

Matthew J. Barrett, Department of Neurology, University of Virginia, Charlottesville, Virginia, USA

A. Nazlı Başak, Suna and Inan Kiraç Foundation, Neurodegeneration Research Laboratory, KUTTAM, School of Medicine, Koç University, Istanbul, Turkey

Daniela Berg, Department of Neurology, Christian-Albrechts-Universität, Kiel, Germany

Basar Bilgic, Department of Neurology, Istanbul Faculty of Medicine, Istanbul University, Istanbul, Turkey

Bastiaan R. Bloem, Department of Neurology, Donders Institute for Brain, Cognition, and Behavior, Radboud University Medical Centre, Nijmegen, The Netherlands

Vincenzo Bonifati, Department of Clinical Genetics, Erasmus MC University Medical Center Rotterdam, Rotterdam, The Netherlands

Agnita J. W. Boon, Department of Neurology, Erasmus MC, University Medical Center Rotterdam, The Netherlands

Vanderci Borges, Department of Neurology and Neurosurgery, Universidade Federal de São Paulo, São Paulo, Brazil

Friederike Borngräber, Movement Disorder and Neuromodulation Unit, Charité, Universitätsmedizin

Berlin, Department of Neurology, Campus Mitte, Berlin, Germany

Max Borsche, Department of Neurology and Institute of Neurogenetics, University of Lübeck, Lübeck, Germany

Maria Bozi, Parkinson's and Movement Disorders Unit, 2nd Dpt of Neurology of the University of Athens, Attikon Hospital, Haidari, Athens, Greece; Psychiatry Hospital of Attica "Dafni," Neurology Dpt, Haidari, Athens, Greece

Susan Bressman, Department of Neurology, Beth Israel Medical Center, New York, New York, USA; Department of Neurology at Albert Einstein College of Medicine, New York, New York, USA

Alexis Brice, Sorbonne University, Paris Brain Institute—ICM, Inserm, CNRS, Assistance Publique Hôpitaux de Paris, Pitié-Salpêtrière Hospital, Department of Neurology, Paris, France

Laura Brighina, Department of Neurology, Milan Center for Neuroscience, University of Milano-Bicocca/ San Gerardo Hospital, Monza, Monza Brianza, Italy

Kathrin Brockmann, Department of Neurodegenerative Diseases, University of Tuebingen, Tuebingen, Baden Wuerttemberg, Germany; Hertie Institute for Clinical Brain Research and German Centre for Neurodegenerative Diseases, Tuebingen, Baden Wuerttemberg, Germany

Norbert Brüggemann, Department of Neurology and Institute of Neurogenetics, University of Lübeck, Lübeck, Germany

Marta Camacho, Department of Clinical Neurosciences, University of Cambridge, Cambridge, United Kingdom

Andrea Carmine Belin, Department of Neuroscience, Karolinska Institutet, Stockholm, Sweden

Jonathan Carr, Division of Neurology, Department of Medicine, Faculty of Medicine and Health Sciences, Stellenbosch University, Cape Town, South Africa

Martin Emiliano Cesarini, Instituto de Neurosciencias Buenos Aires (INEBA), Buenos Aires, Argentina

Mario Cornejo-Olivas, Neurogenetics Research Center, Instituto Nacional de Ciencias Neurologicas, Lima, Peru; Center for Global Health, Universidad Peruana Cayetano Heredia, Lima, Peru

Bruce Chase, Department of Neurology, NorthShore University HealthSystem, Evanston, Illinois, USA

Sun Ju Chung, Medical Genetic Center, Department of Neurology, Asan Medical Center, University of Ulsan College of Medicine, Seoul, South Korea

Leonor Correia Guedes, Department of Neuroscience and Mental Health, Neurology Department, Hospital de Santa Maria, CHULN, Lisbon, Portugal; Instituto de Medicina Molecular João Lobo Antunes, Faculty of Medicine, University of Lisbon, Lisbon, Portugal Jordi Clarimon, Department of Neurology, Biomedical Research Institute IIB-Sant Pau, Hospital de la Santa Creu i Sant Pau, Barcelona, Spain; Centro de Investigación Biomédica en Red sobre Enfermedades Neurodegenerativas (CIBERNED), Madrid, Spain

Lorraine Clark, Department of Pathology and Cell Biology, Vagelos College of Physicians & Surgeons, Columbia University Irving Medical Center, New York, New York, USA; Taub Institute for Research on Alzheimer's Disease and the Aging Brain, Columbia University Irving Medical Center, New York, New York, USA; Laboratory of Personalized Genomic Medicine, Vagelos College of Physicians & Surgeons, Columbia University Irving Medical Center, New York, New York, USA

Jean-Christophe Corvol, Sorbonne University, Paris Brain Institute—ICM, Inserm, CNRS, Assistance Publique Hôpitaux de Paris, Pitié-Salpêtrière Hospital, Department of Neurology, Paris, France

David Crosiers, Department of Neurology, Antwerp University Hospital, Edegem, Belgium; Born Bunge Institute, Department of Neurology, University of Antwerp, Wilrijk, Belgium; Center for Molecular Neurology, VIB, Wilrijk, Belgium

Parimal Das, Centre for Genetic Disorders, Institute of Science, Banaras Hindu University, Varanasi, Uttar Pradesh, India

Patricia de Carvalho Aguiar, Hospital Israelita Albert Einstein, São Paulo, Brazil; Department of Neurology and Neurosurgery, Universidade Federal de São Paulo, São Paulo, Brazil

Joana Damásio, Department of Neurology, Hospital de Santo António—Centro Hospitalar Universitário do Porto, Porto, Portugal; UnIGENe, Instituto de Biologia Molecular e Celular (IBMC), Instituto de Investigação e Inovação em Saúde (i3S), Universidade do Porto, Portugal

Giuseppe de Michele, Department of Neurosciences and Reproductive and Odontostomatological Sciences, Federico II University, Naples, Italy

Anna De Rosa, Department of Neurosciences and Reproductive and Odontostomatological Sciences, Federico II University, Naples, Italy

Elena Dieguez, Neurology Institute, Universidad de la Republica, Montevideo, Uruguay

Jolanta Dorszewska, Laboratory of Neurobiology, Department of Neurology, Poznan University of Medical Sciences, Poznan, Poland

Sibel Ertan, Department of Neurology, School of Medicine, Koç University, Istanbul, Turkey

Stanley Fahn, Department of Neurodegenerative Diseases, University of Tuebingen, Tuebingen, Baden Wuerttemberg, Germany; Hertie Institute for Clinical Brain Research and German Centre for Neurodegenerative Diseases, Tuebingen, Baden Wuerttemberg, Germany Matthew J. Farrer, Fixel Institute, Department of Neurology, University of Florida, Gainesville, Florida, USA

Ekaterina Y. Fedotova, Department of Neurogenetics, Research Center of Neurology, Moscow, Russia

Rosangela Ferese, IRCCS Neuromed, Località Camerelle, Pozzilli, Isernia, Italy

Joaquim J. Ferreira, Laboratory of Clinical Pharmacology and Therapeutics, University of Lisbon, Lisbon, Portugal; Instituto de Medicina Molecular João Lobo Antunes, Faculty of Medicine, University of Lisbon, Lisbon, Portugal

Tatiana Foroud, Department of Medical and Molecular Genetics, Indiana University School of Medicine, Indianapolis, Indiana, USA

Manabu Funayama, Research Institute for Diseases of Old Age, Graduate School of Medicine, Juntendo University, Bunkyo, Tokyo, Japan

Victor S. C. Fung, Movement Disorders Unit, Department of Neurology, Westmead Hospital, Sydney, Australia; Sydney Medical School, University of Sydney, Sydney, Australia

Monica Gagliardi, Department of Neurology, Columbia University, New York, New York, USA

Stefano Gambardella, IRCCS Neuromed, Località Camerelle, Pozzilli, Isernia, Italy

Gaetan Garraux, Department of Neurology, Centre Hospitalier Universitaire (CHU) de Liège, Liège, Belgium; MoVeRe group, GIGA-CRC In Vivo Imaging, University of Liege, Liège, Belgium

Alicia Garrido, Parkinson Disease and Movement Disorders Unit, Neurology Service, Hospital Clínic de Barcelona, Institut d'Investigacions Biomèdiques August Pi i Sunyer (IDIBAPS), University of Barcelona (UB), Centro de Investigación Biomédica en Red sobre Enfermedades Neurodegenerativas (CIBERNED: CB06/05/0018-ISCIII) Barcelona, Spain

Emilia M. Gatto, Movement Disorders, Department of Neurology, Instituto de Neurosciencias Buenos Aires, Buenos Aires, Argentina

Gençer Genç, Department of Neurology, University of Health Sciences, Şişli Hamidiye Etfal Training and Research Hospital, İstanbul, Turkey

Nir Giladi, Neurological Institute, Tel-Aviv Medical Center, Tel-Aviv, Israel; Sackler School of Medicine, Sagol School of Neuroscience, Tel-Aviv University, Tel-Aviv, Israel

Pilar Gómez-Garre, Unidad de Trastornos del Movimiento, Servicio de Neurología y Neurofisiología Clínica, Instituto de Biomedicina de Sevilla, Hospital Universitario Virgen del Rocío/CSIC/Universidad de Sevilla, Seville, Spain; Centro de Investigación Biomédica en Red sobre Enfermedades Neurodegenerativas (CIBERNED), Madrid, Spain

Hasmet Hanagasi, Department of Neurology, Istanbul Faculty of Medicine, Istanbul University, Istanbul, Turkey Nobutaka Hattori, Department of Neurology, Juntendo University School of Medicine, Bunkyo, Tokyo, Japan

Faycel Hentati, Mongi Ben Hmida National Institute of Neurology, Tunis, Tunisia

Jens Michael Hertz, Department of Clinical Genetics, Odense University Hospital, Odense C, Denmark

Sergey N. Illarioshkin, Department of Neurogenetics, Research Center of Neurology, Moscow, Russia

Joseph Jankovic, Parkinson's Disease Center and Movement Disorders Clinic, Department of Neurology, Baylor College of Medicine, Houston, Texas, USA

Cristina Januario, Movement Disorders Clinic, Department of Neurology, Universitário de Coimbra, Coimbra, Portugal

Silvia Jesús Maestre, Unidad de Trastornos del Movimiento, Servicio de Neurología y Neurofisiología Clínica, Instituto de Biomedicina de Sevilla, Hospital Universitario Virgen del Rocío/CSIC/Universidad de Sevilla, Seville, Spain; Centro de Investigación Biomédica en Red sobre Enfermedades Neurodegenerativas (CIBERNED), Madrid, Spain

Valtteri Kaasinen, Neurocenter, Turku University Hospital, Turku, Finland; Clinical Neurosciences, Faculty of Medicine, University of Turku, Turku, Finland

Meike Kasten, Department of Psychiatry and Psychotherapy and Institute of Neurogenetics, University of Lübeck, Lübeck, Germany

Hiroshi Kataoka, Department of Neurology, Nara Medical University, Kashihara, Nara, Japan

Anneke A. Kievit, Department of Clinical Genetics, Erasmus MC University Medical Center Rotterdam, Rotterdam, The Netherlands

Yun Joong Kim, Department of Neurology, Yonsei University College of Medicine, Seoul, South Korea; Department of Neurology, Yongin Severance Hospital, Yonsei University Health System, Yongin, South Korea

Christine Klein, Institute of Neurogenetics, University of Lübeck, Lübeck, Germany

Péter Klivényi, Department of Neurology, University of Szeged, Szeged, Hungary

Vladimir S. Kostic, Department for Neurodegeneration, Clinic for Neurology CCS, Belgrade, Serbia

Dariusz Koziorowski, Department of Neurology, Medical University in Warsaw, Warsaw, Poland

Rejko Krüger, Luxembourg Centre for Systems Biomedicine (LCSB), University of Luxembourg, Esch-sur-Alzette, Luxembourg; Transversal Translational Medicine, Luxembourg Institute of Health (LIH), Strassen, Luxembourg; Parkinson Research Clinic, Centre Hospitalier de Luxembourg (CHL), Luxembourg, Luxembourg

Andrea A. Kühn, Movement Disorder and Neuromodulation Unit, Charité, Universitätsmedizin Berlin, Department of Neurology, Campus Mitte, Berlin, Germany

Gregor Kuhlenbäumer, Department of Neurology, Christian-Albrechts-Universität, Kiel, Germany Ming-Che Kuo, Department of Neurology, National Taiwan University Hospital, Taipei, Taiwan; Department of Neurology, National Taiwan University College of Medicine, Taipei, Taiwan

Anthony E. Lang, Edmond J. Safra Program in Parkinson's Disease, Division of Neurology, Department of Medicine, University of Toronto, Toronto Western Hospital, Toronto, Ontario, Canada

Guey-Jen Lee-Chen, Department of Life Science, National Taiwan Normal University, Taipei, Taiwan

Suzanne Lesage, Sorbonne University, Paris Brain Institute—ICM, Inserm, CNRS, Paris, France

Jia Lun Lim, Department of Biomedical Science, Faculty of Medicine, University of Malaya, Kuala Lumpur, Malaysia

Shen-Yang Lim, Division of Neurology and the Mah Pooi Soo & Tan Chin Nam Centre for Parkinson's & Related Disorders, Faculty of Medicine, University of Malaya, Kuala Lumpur, Malaysia

Chin-Hsien Lin, Department of Neurology, National Taiwan University Hospital, Taipei, Taiwan; Department of Neurology, National Taiwan University College of Medicine, Taipei, Taiwan

Katja Lohmann, Institute of Neurogenetics, University of Lübeck, Lübeck, Germany

Timothy Lynch, Department of Neurology, The Dublin Neurological Institute at the Mater Misericordiae University Hospital, Dublin, Ireland; School of Medicine and Medical Sciences, University College Dublin, Dublin, Ireland

Karen Marder, Department of Neurology, Taub Institute for Alzheimer's Disease and the Aging Brain, Columbia University, New York, New York, USA

Katerina Markopoulou, Department of Neurology, NorthShore University HealthSystem, Evanston, Illinois, USA; Department of Neurology, University of Chicago, Chicago, Illinois, USA

Mika Martikainen, Neurocenter, Turku University Hospital, Turku, Finland; Clinical Neurosciences, Faculty of Medicine, University of Turku, Turku, Finland

Patrick May, Luxembourg Centre for Systems Biomedicine (LCSB), University of Luxembourg, Esch-sur-Alzette, Luxembourg

Allan McCarthy, The Dublin Neurological Institute at the Mater Misericordiae University Hospital, Dublin, Ireland & Department of Neurology, The Adelaide and Meath Hospital, Dublin, Ireland

George D. Mellick, Griffith Institute for Drug Discovery (GRIDD), School of Environment and Science, Griffith University, Brisbane, Queensland, Australia

Manuel Menéndez-González, Servicio Neurología, Hospital Universitario Central de Asturias, Oviedo, Spain; Instituto de Investigación; Instituto de Investigación Sanitaria del Principado de Asturias (ISPA), Oviedo, Spain Marcelo Merello, Sección Movimientos Anormales, Departamento de Neurociencias, Fleni, Buenos Aires, Argentina; Argentine National Scientific and Technological Research Council (CONICET), Argentina; Pontificia Universidad Católica Argentina (UCA), Argentina

Pablo Mir, Unidad de Trastornos del Movimiento, Servicio de Neurología y Neurofisiología Clínica, Instituto de Biomedicina de Sevilla, Hospital Universitario Virgen del Rocío/CSIC/Universidad de Sevilla, Seville, Spain; Centro de Investigación Biomédica en Red sobre Enfermedades Neurodegenerativas (CIBERNED), Madrid, Spain

Anat Mirelman, Laboratory of Early Markers of Neurodegeneration, Neurological Institute, Tel-Aviv Medical Center, Tel-Aviv, Israel; Sackler School of Medicine, Tel-Aviv University, Tel-Aviv, Israel; Sagol School of Neuroscience, Tel-Aviv University, Tel-Aviv, Israel

Brit Mollenhauer, Movement Disorder Paracelsus-Elena-Klinik, Kassel, Germany; Department of Neurology, University Medical Center Göttingen, Göttingen, Germany

Hugo Morales Briceno, Movement Disorders Unit, Department of Neurology, Westmead Hospital, Sydney, Australia; Sydney Medical School, University of Sydney, Sydney, Australia

Ana Morgadinho, Movement Disorders Clinic, Department of Neurology, Universitário de Coimbra, Coimbra, Portugal

Huw Morris, Queen Square Brain Bank for Neurological Disorders, Department of Clinical and Movement Neurosciences, UCL Queen Square Institute of Neurology, University College London, London, United Kingdom

Alexandra Mosejova, Department of Neurology, Pavol Jozef Šafárik University in Košice, Košice, Slovakia

Kenya Nishioka, Department of Neurology, Juntendo University School of Medicine, Bunkyo, Tokyo, Japan

Özgür Öztop Çakmak, Department of Neurology, School of Medicine, Koç University, Istanbul, Turkey

Diana A. Olszewska, Department of Neurology, The Dublin Neurological Institute at the Mater Misericordiae University Hospital, Dublin, Ireland; School of Medicine and Medical Sciences, University College Dublin, Dublin, Ireland

Avi Orr-Urtreger, The Genomic Research Laboratory for Neurodegeneration, Tel-Aviv Sourasky Medical Center, Tel-Aviv, Israel; Sackler School of Medicine, Tel-Aviv University, Tel-Aviv, Israel

Sinthuja Pachchek, Luxembourg Centre for Systems Biomedicine (LCSB), University of Luxembourg, Eschsur-Alzette, Luxembourg

Shalini Padmanabhan, Research Programs, The Michael J. Fox Foundation for Parkinson's Research, New York, New York, USA Maria Teresa Periñán, Unidad de Trastornos del Movimiento, Servicio de Neurología y Neurofisiología Clínica, Instituto de Biomedicina de Sevilla, Hospital Universitario Virgen del Rocío/CSIC/Universidad de Sevilla, Seville, Spain; Centro de Investigación Biomédica en Red sobre Enfermedades Neurodegenerativas (CIBERNED), Madrid, Spain

Simona Petrucci, Department of Clinical and Molecular Medicine, Sapienza University of Rome, Rome, Italy; Sant' Andrea University Hospital, Rome, Italy

Marcia M. G. Pimentel, Department of Genetics, Institute of Biology Roberto Alcantara Gomes, State University of Rio de Janeiro, Rio de Janeiro, Brazil

Radha Procopio, Institute of Neurology, Department of Medical and Surgical Sciences, University Magna Graecia, Catanzaro, Italy

Teeratorn Pulkes, Division of Neurology, Department of Medicine, Ramathibodi Hospital, Mahidol University, Rajthevi, Bangkok, Thailand

Andreas Puschmann, Department of Neurology, Clinical Sciences, Lund University, Lund, Sweden; Department of Neurology, Skåne University, Lund, Sweden

Caroline Ran, Department of Neuroscience, Karolinska Institutet, Stockholm, Sweden

Olaf Riess, Institute of Medical Genetics and Applied Genomics, University of Tuebingen, Tuebingen, Germany

Owen A. Ross, Department of Neuroscience, Mayo Clinic, Jacksonville, Florida, USA

Malco Rossi, Sección Movimientos Anormales, Departamento de Neurociencias, Fleni, Buenos Aires, Argentina; Argentine; National Scientific and Technological Research Council (CONICET), Buenos Aires, Argentina

Javier Ruiz-Martinez, Neuroscience Area, Biodonostia Research Institute, San Sebastian, Gipuzkoa, Spain; Department of Neurology, University Hospital Donostia, San Sebastian, Gipuzkoa, Spain

Esther M. Sammler, Neurology Department, Ninewells Hospital and Medical School, Dundee, United Kingdom; MRC Protein Phosphorylation and Ubiquitylation Unit, University of Dundee, Dundee, United Kingdom

João Santos Pereira, Movement Disorders Section, Neurology Service, Pedro Ernesto University Hospital, State University of Rio de Janeiro, Rio de Janeiro, Brazil

Wataru Satake, Department of Neurology, The University of Tokyo, Tokyo, Japan

Rachel Saunders-Pullman, Department of Neurology, Icahn School of Medicine at Mount Sinai, New York, New York, USA

Susen Schaake,

Maria Skaalum Petersen, Centre of Health Science, University of the Faroe Islands, Tórshavn, Faroe Islands; Department of Occupational Medicine and Public Health, The Faroese Hospital System, Faroe Islands Matej Skorvanek, Department of Neurology, Pavol Jozef Šafárik University in Košice, Košice, Slovakia; Department of Neurology, University Hospital L. Pasteur, Kosice, Slovakia

Leonidas Stefanis, First Department of Neurology, Medical School of the National and Kapodistrian University of Athens, Eginition Hospital, Athens, Greece

Alexandra I. Soto-Beasley, Department of Neuroscience, Mayo Clinic, Jacksonville, Florida, USA

Mário Sousa, Movement Disorders Clinic, Department of Neurology, Universitário de Coimbra, Coimbra, Portugal

Mariana Spitz, Neurology Service, State University of Rio de Janeiro, Rio de Janeiro, Brazil

Oksana Suchowersky, Department of Medicine, Medical Genetics and Pediatrics, University of Alberta, Edmonton, Alberta, Canada

Carolyn M. Sue, Department of Neurogenetics, Kolling Institute, University of Sydney, Sydney, New South Wales, Australia; Department of Neurology, Royal North Shore Hospital, St Leonards, New South Wales, Australia

Ai Huey Tan, Division of Neurology and the Mah Pooi Soo & Tan Chin Nam Centre for Parkinson's & Related Disorders, Faculty of Medicine, University of Malaya, Kuala Lumpur, Malaysia

Eng-King Tan, Department of Neurology, National Neuroscience Institute, Duke NUS Medical School, Singapore General Hospital, Singapore, Singapore

Avner Thaler, Movement Disorders, Neurological Institute, Tel-Aviv Medical Center, Tel-Aviv, Israel; Sagol School of Neuroscience, Tel-Aviv University, Tel-Aviv, Israel; Sackler School of Medicine, Tel-Aviv University, Tel-Aviv, Israel

Fatih Tepgeç, Department of Medical Genetics, Istanbul Faculty of Medicine, Istanbul, Turkey

Pichet Termsarasab, Division of Neurology, Department of Medicine, Ramathibodi Hospital, Mahidol University, Rajthevi, Bangkok, Thailand

Christelle Tesson, Sorbonne University, Paris Brain Institute—ICM, Inserm, CNRS, Paris, France

Tatsushi Toda, The University of Tokyo, Tokyo, Japan

Mathias Toft, Department of Neurology, Oslo University Hospital, Oslo, Norway; Institute of Clinical Medicine, University of Oslo, Oslo, Norway

Eduardo Tolosa, Parkinson Disease and Movement Disorders Unit, Neurology Service, Hospital Clínic de Barcelona, Institut d'Investigacions Biomèdiques August Pi i Sunyer (IDIBAPS), University of Barcelona (UB), Centro de Investigación Biomédica en Red sobre Enfermedades Neurodegenerativas (CIBERNED:CB06/05/0018-ISCIII) Barcelona, Spain

Luis Torres-Ramirez, Movement Disorders Unit, Instituto Nacional de Ciencias Neurologicas, Lima, Peru Vitor Tumas, Behavioral and Movement Disorders Section, Ribeirão Preto Medical School, University of São Paulo, Brazil

Oya Uyguner, Department of Medical Genetics, Istanbul Faculty of Medicine, Istanbul, Turkey

Enza Maria Valente, Neurogenetics Research Centre, IRCCS Mondino Foundation, Pavia; Department of Molecular Medicine, University of Pavia, Pavia, Italy

Bart van de Warrenburg, Department of Neurology, Donders Institute for Brain, Cognition, and Behavior, Radboud University Medical Centre, Nijmegen, The Netherlands

Marie Vidailhet, Sorbonne University, Paris Brain Institute—ICM, Inserm, CNRS, Assistance Publique Hôpitaux de Paris, Pitié-Salpêtrière Hospital, Department of Neurology, Paris, France

Eva-Juliane Vollstedt, Institute of Neurogenetics, University of Lübeck, Lübeck, Germany

Ronald L. Walton, Department of Neuroscience, Mayo Clinic, Jacksonville, Florida, USA

Cheryl Waters, Department of Neurodegenerative Diseases, University of Tuebingen, Tuebingen, Baden Wuerttemberg, Germany; Hertie Institute for Clinical Brain Research and German Centre for Neurodegenerative Diseases, Tuebingen, Baden Wuerttemberg, Germany

Caroline H. Williams-Gray, Department of Clinical Neurosciences, University of Cambridge, Cambridge, United Kingdom

Juliane Winkelmann, Institute of Neurogenomics, Helmholtz Zentrum Muenchen, Neuherberg, Germany; Neurogenetics, Technische Universitaet Muenchen, Munich, Germany; Institute of Human Genetics, Klinikum rechts der Isar der TUM, Munich, Germany; Munich Cluster for Systems Neurology (SyNergy), Munich, Germany

Yih-Ru Wu, Department of Neurology, Chang Gung University, Chang Gung Memorial Hospital, Linkou Medical Center, Taoyuan, Taiwan

Isabel Wurster, Department of Neurodegenerative Diseases, University of Tuebingen, Tuebingen, Baden Wuerttemberg, Germany; Hertie Institute for Clinical Brain Research and German Centre for Neurodegenerative Diseases, Tuebingen, Baden Wuerttemberg, Germany

Zbigniew K. Wszolek, Department of Neurology, Mayo Clinic, Jacksonville, Florida, USA

Ruey-Meei Wu, Department of Neurology, National Taiwan University Hospital, Taipei, Taiwan; Department of Neurology, National Taiwan University College of Medicine, Taipei, Taiwan

Bao-rong Zhang, Department of Neurology, Second Affiliated Hospital, College of Medicine, Zhejiang University, Hangzhou, Zhejiang, China

Alexander Zimprich, Department of Neurology, Medical University, Vienna, Austria

Supporting Data

Additional Supporting Information may be found in the online version of this article at the publisher's web-site.

# Supporting Data

Additional Supporting Information may be found in the online version of this article at the publisher's web-site.

# SGML and CITI Use Only DO NOT PRINT

## Authors Roles

Eva-Juliane Vollstedt: design, execution, analysis, writing, editing of final version of the manuscript. Susen Schaake: execution, editing of final version of the manuscript. Katja Lohmann: design, execution, editing of final version of the manuscript. Shalini Padmanabhan: execution, editing of final version of the manuscript. Alexis Brice: execution, editing of final version of the manuscript. Suzanne Lesage: execution, editing of final version of the manuscript. Christelle Tesson: execution, editing of final version of the manuscript. Marie Vidailhet: execution, editing of final version of the manuscript. Isabel Wurster: execution, editing of final version of the manuscript. Faycel Hentati: execution, editing of final version of the manuscript. Anat Mirelman: execution, editing of final version of the manuscript. Nir Giladi: execution, editing of final version of the manuscript. Karen Marder: execution, editing of final version of the manuscript. Cheryl Waters: execution, editing of final version of the manuscript. Stanley Fahn: execution, editing of final version of the manuscript. Meike Kasten: execution, editing of final version of the manuscript. Norbert Brüggemann: execution, editing of final version of the manuscript. Max Borsche: execution, editing of final version of the manuscript. Tatiana Foroud: execution, editing of final version of the manuscript. Eduardo Tolosa: execution, editing of final version of the manuscript. Alicia Garrido: execution, editing of final version of the manuscript. Grazia Annesi: execution, editing of final version of the manuscript. Monica Gagliardi: execution, editing of final version of the manuscript. Maria Bozi: execution, editing of final version of the manuscript. Leonidas Stefanis: execution, editing of final version of the manuscript. Joaquim J. Ferreira: execution, editing of final version of the manuscript. Leonor Correia Guedes: execution, editing of final version of the manuscript. Micol Avenali: execution, editing of final version of the manuscript. Simona Petrucci: execution, editing of final version of the manuscript. Lorraine Clark: execution, editing of final version of the manuscript. Ekaterina Y. Fedotova: execution, editing of final version of the manuscript. Natalya Y. Abramycheva: execution, editing of final version of the manuscript. Victoria Alvarez: execution, editing of final version of the manuscript. Manuel Menéndez-González: execution, editing of final version of the manuscript. Silvia Jesús Maestre: execution, editing of final version of the manuscript. Pilar Gómez-Garre: execution, editing of final version of the manuscript. Pablo Mir: execution, editing of final version of the manuscript. Andrea Carmine Belin: execution, editing of final version of the manuscript. Caroline Ran: execution, editing of final version of the manuscript. Chin-Hsien Lin: execution, editing of final version of the manuscript. Ming-Che Kuo: execution, editing of final version of the manuscript. David Crosiers: execution, editing of final version of the manuscript. Zbigniew K. Wszolek: execution, editing of final version of the manuscript. Owen A. Ross: execution, editing of final version of the manuscript. Joseph Jankovic: execution, editing of final version of the manuscript. Kenya Nishioka: execution, editing of final version of the manuscript. Manabu Funayama: execution, editing of final version of the manuscript. Jordi Clarimon: execution, editing of final version of the manuscript.

Caroline H. Williams-Gray: execution, editing of final version of the manuscript. Marta Camacho: execution, editing of final version of the manuscript. Mario Cornejo-Olivas: execution, editing of final version of the manuscript. Luis Torres-Ramirez: execution, editing of final version of the manuscript. Yih-Ru Wu: execution, editing of final version of the manuscript. Guey-Jen Lee-Chen: execution, editing of final version of the manuscript. Ana Morgadinho: execution, editing of final version of the manuscript. Teeratorn Pulkes: execution, editing of final version of the manuscript. Pichet Termsarasab: execution, editing of final version of the manuscript. Daniela Berg: execution, editing of final version of the manuscript. Gregor Kuhlenbäumer: execution, editing of final version of the manuscript. Andrea A. Kühn: execution, editing of final version of the manuscript. Friederike Borngräber: execution, editing of final version of the manuscript. Giuseppe de Michele: execution, editing of final version of the manuscript. Anna De Rosa: execution, editing of final version of the manuscript. Alexander Zimprich: execution, editing of final version of the manuscript. Andreas Puschmann: execution, editing of final version of the manuscript. George D. Mellick: execution, editing of final version of the manuscript. Jolanta Dorszewska: execution, editing of final version of the manuscript. Jonathan Carr: execution, editing of final version of the manuscript. Rosangela Ferese: execution, editing of final version of the manuscript. Stefano Gambardella: execution, editing of final version of the manuscript. Bruce Chase: execution, editing of final version of the manuscript. Katerina Markopoulou: execution, editing of final version of the manuscript. Wataru Satake: execution, editing of final version of the manuscript. Tatsushi Toda: execution, editing of final version of the manuscript. Malco Rossi: execution, editing of final version of the manuscript. Marcelo Merello: execution, editing of final version of the manuscript. Timothy Lynch: execution, editing of final version of the manuscript. Diana A. Olszewska: execution, editing of final version of the manuscript. Shen-Yang Lim: execution, editing of final version of the manuscript. Azlina Ahmad-Annuar: execution, editing of final version of the manuscript. Ai Huey Tan: execution, editing of final version of the manuscript. Bashayer Al-Mubarak: execution, editing of final version of the manuscript. Hasmet Hanagasi: execution, editing of final version of the manuscript. Dariusz Koziorowski: execution, editing of final version of the manuscript. Sibel Ertan: execution, editing of final version of the manuscript. Gencer Genc: execution, editing of final version of the manuscript. Patricia de Carvalho Aguiar: execution, editing of final version of the manuscript. Melinda Barkhuizen: execution, editing of final version of the manuscript. Marcia M. G. Pimentel: execution, editing of final version of the manuscript. Rachel Saunders-Pullman: execution, editing of final version of the manuscript. Bart van de Warrenburg: execution, editing of final version of the manuscript. Susan Bressman: execution, editing of final version of the manuscript. Mathias Toft: execution, editing of final version of the manuscript. Silke Appel-Cresswell: execution, editing of final version of the manuscript. Anthony E. Lang: execution, editing of final version of the manuscript. Matej Skorvanek: execution, editing of final version of the manuscript. Agnita J. W. Boon: execution, editing of final version of the manuscript. Rejko Krüger: execution, editing of final version of the manuscript. Esther M. Sammler: execution, editing of final version of the manuscript. Vitor Tumas: execution, editing of final version of the manuscript. Bao-rong Zhang: execution, editing of final version of the manuscript. Gaetan Garraux: execution, editing of final version of the manuscript. Sun Ju Chung: execution, editing of final version of the manuscript. Yun Joong Kim: execution, editing of final version of the manuscript.

Juliane Winkelmann: execution, editing of final version of the manuscript. Carolyn M. Sue: execution, editing of final version of the manuscript. Eng-King Tan: execution, editing of final version of the manuscript. Joana Damásio: execution, editing of final version of the manuscript. Péter Klivényi: execution, editing of final version of the manuscript. Vladimir S. Kostic: execution, editing of final version of the manuscript. David Arkadir: execution, editing of final version of the manuscript. Mika Martikainen: execution, editing of final version of the manuscript. Vanderci Borges: execution, editing of final version of the manuscript. Jens Michael Hertz: execution, editing of final version of the manuscript. Laura Brighina: execution, editing of final version of the manuscript. Mariana Spitz: execution, editing of final version of the manuscript. Oksana Suchowersky: execution, editing of final version of the manuscript. Olaf Riess: execution, editing of final version of the manuscript. Parimal Das: execution, editing of final version of the manuscript. Brit Mollenhauer: execution, editing of final version of the manuscript. Emilia M. Gatto: execution, editing of final version of the manuscript. Maria Skaalum Petersen: execution, editing of final version of the manuscript. Nobutaka Hattori: execution, editing of final version of the manuscript. Ruey-Meei Wu: execution, editing of final version of the manuscript. Sergey N. Illarioshkin: execution, editing of final version of the manuscript. Enza Maria Valente: execution, editing of final version of the manuscript. Anna Aasly: execution, editing of final version of the manuscript. Roy N. Alcalay: execution, editing of final version of the manuscript. Avner Thaler: execution, editing of final version of the manuscript. Matthew J. Farrer: execution, editing of final version of the manuscript. Kathrin Brockmann: execution, editing of final version of the manuscript. Jean-Christophe Corvol: execution, editing of final version of the manuscript. Christine Klein: design, execution, analysis, writing, editing of final version of the manuscript.

# Full financial disclosures of all authors for the previous 12 months

Eva-Juliane Vollstedt: Employment: University Hospital Schleswig-Holstein, Campus Lübeck, Lübeck, Germany Susen Schaake: Employment: University Hospital Schleswig-Holstein, Campus Lübeck, Lübeck, Germany

Katja Lohmann: Employment: University of Lübeck, Lübeck, Germany. Honoraria: Springer Publisher. Grants: German Research Foundation, Movement Disorders Society, Damp Foundation, The Michael J. Fox Foundation (GP2 project)

Shalini Padmanabhan: Employment: The Michael J. Fox Foundation for Parkinson's Research, New York City, New York, USA

Alexis Brice: Employment: Sorbonne Université, Paris, France; Hôpital Universitaire Pitié-Salpêtrière—APHP, Paris, France; Institut du Cerveau/Paris Brain Institute • ICM Hôpital de la Pitié-Salpêtrière, Paris, France; CNRS UMR 7225—Inserm U 1127—Sorbonne Université UM75, Paris, France

Suzanne Lesage: Employment: Institut National de la Recherche Médicale (INSERM), Paris, France. Grants: Fondation pour la Recherche Médicale (FRM), Paris, France

Christelle Tesson: Employment: Institut du cerveau (ICM), Paris, France

Marie Vidailhet: Employment: University Hospital APHP Salpetriere Hospital, Sorbonne University, Paris, France. No conflict of interest

Isabel Wurster: Employment: University Hospital for Neurology Tübingen, Tübingen, Germany

Faycel Hentati: Employment: Head of department of neurology during the project National Institute of Neurology Tunis, Tunisia. Partnerships: With Matthew Farrer's group since 2019

Anat Mirelman: Employment: Tel Aviv Medical Center and Tel Aviv University, Tel Aviv, Israel. Honoraria: For presentations: AbbVie, Bial. Grants: MJFF, DOD, JPND

Nir Giladi: Consultancies: Sionara, NeuroDerm, Pharma2B, Denali, Neuron23, Sanofi-Genzyme, Biogen, and AbbVie. Employment: Tel Aviv Sourasky Medical Center, Tel Aviv, Israel. Honoraria: payment for lectures at

AbbVie, Sanofi-Genzyme, and Movement Disorder Society. Royalties: Lysosomal Therapeutics (LTI). Grants: research support from The Michael J. Fox Foundation, The National Parkinson Foundation, The European Union, and The Israel Science Foundation as well as from Teva NNE program, Biogen, and Ionis.

Karen Marder: Advisory Boards: Novartis, PTC, Parkinson Foundation. Employment: Columbia University, New York City, New York, USA. Contracts: Novartis, Triplet Therapeutics, Genentech, Prilenia (site PI). Grants: NIH, MJ FOX, CHDI, HDSA, LBDA

Cheryl Waters: Consultancies: Kyowa. Advisory Boards: Acadia, Adamas, AbbVie. Honoraria: Kyowa, Amneal, Neurocrine, Adamas. Grants: Neuraly, Biogen, Roche, Sanofi

Stanley Fahn: Consultancies: Stoparkinson Healthcare Systems, LLC. Advisory Boards: Merck Sharpe & Dohme. Employment: Retired, Columbia University, New York City, New York, USA. Honoraria: Co-editor, Springer Publisher. Royalties: Co-author, Elsevier Publisher

Meike Kasten: Employment: University of Lübeck, Lübeck, Germany; Grants: FOR 2488

Norbert Brüggemann: Consultancies: Abbott, Zambon, CENTOGENE GmbH, Bridgebio, Biomarin, Biogen. Honoraria: Abbott, Zambon, CENTOGENE GmbH, Bridgebio, Biomarin, Biogen. Grants: DFG (BR4328/2–2, GRK1957), Collaborative Center for X-linked Dystonia Parkinsonism. Employment: University Medical Center Schleswig-Holstein Lübeck, University of Lübeck, Lübeck, Germany

Max Borsche: Employment: University Hospital Schleswig-Holstein, Campus Lübeck, Lübeck, Germany. Honoraria: Ipsen Pharma

Tatiana Foroud: Employment: IU School of Medicine, Indianapolis, Indiana, USA. Honoraria: For serving on NIH-funded grant funded advisory boards (all NIA). Grants: MJFF and NIH/NINDS

Eduardo Tolosa: Consultancies: TEVA, Bial, Prevail Therapeutics, Boehringer Ingelheim, Roche, and Biogen. Employment: Hospital Clínic de Barcelona, Institut d'Investigacions Biomèdiques August Pi i Sunyer (IDIBAPS), University of Barcelona, Centro de Investigación Biomédica en Red sobre Enfermedades Neurodegenerativas (CIBERNED:CB06/05/0018-ISCIII), Barcelona, Spain. Honoraria: TEVA, Bial, Prevail Therapeutics, Boehringer Ingelheim, Roche, and Biogen

Alicia Garrido: Employment: Hospital Clinic Barcelona, Fundació Clinic per a la Recerca Biomèdica, Barcelona, Spain. Honoraria: Zambon Pharma. Grants: The Michael J. Fox Foundation. Grants: MJFF-010022. Others: Financial support for ADPD Congress from UCB

Grazia Annesi: Employment: National Research Council, Cosenza, Italy

Monica Gagliardi: Employment: National Research Council, Cosenza, Italy

Maria Bozi: Employment: University of Athens, Attikon Hospital, Haidari, Athens, Greece; Psychiatry Hospital of Attica "Dafni," Neurology Department, Haidari, Athens, Greece

Leonidas Stefanis: Advisory Boards: AbbVie, ITF Hellas, and Biogen. Employment: University of Athens, Attikon Hospital, Haidari, Athens, Greece; Psychiatry Hospital of Attica "Dafni," Neurology Department, Haidari, Athens, Greece. Honoraria: AbbVie and Sanofi. Grants: PPMI2 (supported by The Michael J. Fox Foundation), IMPRIND-IMI2 Number 116060 (EU, H2020), "Transferring autonomous and non-autonomous cell degeneration 3D models between EU and USA for development of effective therapies for neurodegenerative diseases (ND)—CROSS NEUROD" (H2020-EU 1.3.3., grant number 778003), "Chaperone-Mediated Autophagy in Neurodegeneration" (Hellenic Foundation for Research and Innovation Grant HFRI-FM17-3013), "CMA as a Means to Counteract alpha-Synuclein Pathology in Non-Human Primates" Grant by The Michael J. Fox Foundation (Collaborator). LS is co-head and PI at the NKUA of the General Secretariat of Research and Technology (GSRT)-funded Grant "National Network of Precision Medicine for Neurodegenerative Diseases".

Joaquim J. Ferreira: Consultancies: GlaxoSmithKline, Novartis, TEVA, Lundbeck, Solvay, BIAL, Merck-Serono, Merz, Ipsen, Biogen, Acadia, Allergan, AbbVie, Sunovion Pharmaceuticals, Zambon, Affirisand Angelini. Expert Testimony: Novartis. Advisory Boards: Bial. Employment: Faculdade de Medicina de Lisboa, Lisboa, Portugal, CNS— Campus Neurológico Sénior, Lisboa, Portugal. Grants: GlaxoSmithKline, Grunenthal, Fundação MSD (Portugal), TEVA, MSD, Allergan, Novartis, Medtronic.

Leonor Correia Guedes: Expert Testimony: Bial. Employment: Centro Hospitalar Lisboa Norte, Lisboa, Portugal Micol Avenali: Employment: IRCCS Mondino Foundation—University of Pavia, Pavia, Italy

Simona Petrucci: Employment: Sapienza, University of Rome, Rome, Italy

Lorraine Clark: Intellectual Property Rights (publication no. WO/2016/164474; international application no: PCT/US2016/026238). "Predictive Value of Combined Genetic, Enzymatic and Lipidomic Data in Disease Risk for Lewy Body Disease." Employment: Columbia University Medical Center, Department of Pathology and Cell Biology, New York, New York, USA. Patents: (publication no. WO/2016/164474; international application no: PCT/US2016/026238). "Predictive Value of Combined Genetic, Enzymatic and Lipidomic Data in Disease Risk for

Lewy Body Disease." Grants: NIH R03 NS113038 Development of a GBA p.E326K associated Parkinson's disease and dementia with Lewy body mouse model

Ekaterina Y. Fedotova: Employment: Research Center of Neurology, Moscow, Russia. Grants: Russian Science Foundation

Natalya Y. Abramycheva: Employment: Research Center of Neurology, Ministry of Science and Higher Education of the Russian Federation, Moscow, Russia. Grants: Russian Science Foundation

Victoria Alvarez. Employment: SESPA-Hospital Universitario Central de Asturias, Oviedo, Asturias, Spain

Manuel Menéndez-González: Employment: Universidad de Oviedo, Oviedo, Spain; Servicio de Salud del Principado de Asturias, Spain. Grants: Instituto de Salud Carlos III

Silvia Jesús Maestre: Employment: University of Seville, Seville, Spain. Contracts: Acción B Clínicos Investigadores (B-0007-2019). Honoraria: Abbvie, Italfármaco, Zambón, and Bial. Grants: "Ministerio de Ciencia e Innovación" (PI21/01901)

Pilar Gómez-Garre: Employment: FISEVI, Seville, Spain. Grants: Estudio de los genes implicados en las distonías aisladas mediante secuenciación dirigida. Universidad de Sevilla. US-1381391. DEscifrando la Enfermedad de Parkinson en la era gENómica. Proyecto DEEPEN. Fondo de Investigación Sanitaria. ISCIII. PI21/01875. Estudio de la Arquitectura genética de la enfermedad de PArkinson mediante Secuenciación de Genoma Completo: Proyecto Arepa-Sgc. Consejería de Transformación Económica, Industria, Conocimiento y Universidades. Secretaría de Universidades, Investigación y Tecnología. Junta de Andalucía. PY20\_00896. Estudio de las Vesículas EXtracelulares como biomarcadores de diagnóstico y pronóstico en la Enfermedad de Parkinson: Proyecto VEXPA. Consejería de Salud y Familia. Junta de Andalucía. PE-0186-2019. Búsqueda de marcadores genéticos de utilidad asociados al desarrollo de la EP mediante técnicas de secuenciación masiva. Fondo de Investigación Sanitaria. ISCIII. PI18/01898

Pablo Mir: Employment: University of Seville, Seville, Spain. Honoraria: Abbott, Allergan, AbbVie, Bial, Britannia, Italfarmaco, Merz, UCB, Teva, and Zambon. Grants: Spanish Ministry of Science and Innovation [RTC2019-007150-1], the Instituto de Salud Carlos III-Fondo Europeo de Desarrollo Regional (ISCIII-FEDER) [PI18/01898], the Consejería de Economía, Innovación, Ciencia y Empleo de la Junta de Andalucía [CVI-02526, CTS-7685], the Consejería de Salud y Bienestar Social de la Junta de Andalucía [PI-0471-2013, PE-0210-2018, PI-0459-2018, PE-0186-2019], and the Fundación Alicia Koplowitz

Andrea Carmine Belin: Employment: Karolinska Institutet, Stockholm, Spain. Grants: Swedish Brain Foundation and the Mellby Gård Foundation, Region Stockholm (ALF project), Karolinska Institutet Research Funds

Caroline Ran: Employment: Karolinska Institutet, Stockholm, Spain. Grants: Karolinska Institutet Foundations, Magnus Bergvall Foundation

Chin-Hsien Lin: Employment: National Taiwan University Hospital, Taipei, Taiwan

Ming-Che Kuo: Employment: Department of Medicine, National Taiwan University Cancer Center; Department of Neurology, National Taiwan University Hospital, Taipei, Taiwan

David Crosiers: Employment: University of Antwerp, Wilrijk, Belgium

Zbigniew K. Wszolek: Advisory Boards: Vigil Neuroscience, Inc. Employment: Mayo Clinic, Jacksonville, Florida, USA. Grants: NIH/NIA and NIH/NINDS (1U19AG063911, FAIN: U19AG063911), Mayo Clinic Center for Regenerative Medicine, PI or co-PI on Biohaven Pharmaceuticals, Inc. (BHV4157-206 and BHV3241-301), Neuraly, Inc. (NLY01-PD-1), and Vigil Neuroscience, Inc. (VGL101-01.001 and VGL101-01.002). He also serves as the co-PI of the Mayo Clinic APDA Center for Advanced Research. Others: Donations from the Donald G. and Jodi P. Heeringa Family, the Haworth Family Professorship in Neurodegenerative Diseases fund, and The Albertson Parkinson's Research Foundation

Owen A. Ross: Employment: Mayo Clinic, Jacksonville, Florida, USA. Grants: National Institute of Health/ National Institute of Neurological Disorders and Stroke (NIH/NINDS) [R01 NS085070 and U54 NS110435], the Department of Defense Congressionally Directed Medical Research Programs (CDMRP) [W81XWH-17-1-0249], The Michael J. Fox Foundation for Parkinson's Research (MJFF), the American Parkinson Disease Association (APDA), and American Brain Foundation.

Joseph Jankovic: Consultancies: AbbVie, Aeon BioPharma, Neurocrine, Revance Therapeutics, Teva Pharmaceutical Industries Ltd. Advisory Boards: AbbVie., Teva Pharmaceutical Industries Ltd. Employment: Baylor College of Medicine, Houston, Texas. Honoraria: Movement Disorders Society; Massachusetts General Hospital. Royalties: Cambridge, Elsevier, Medlink Neurology, Lippincott Williams and Wilkins, UpToDate, Wiley-Blackwell. Grants: AbbVie, CHDI Foundation, Dystonia Coalition, Emalex Biosciences, Inc., Medtronic Neuromodulation, Michael J. Fox Foundation for Parkinson Research, Parkinson's Foundation, Revance Therapeutics, Inc., Teva Pharmaceutical Industries Ltd.

Kenya Nishioka: Employment: Juntendo University School of Medicine, Tokyo, Japan.

Manabu Funayama: Employment: Juntendo University, Tokyo, Japan. Grants: (1) JSPS KAKENHI [grant numbers 19K08003 and 20K07878]. Subsidies for Current Expenditures to Private Institutions of Higher Education from the Promotion and Mutual Aid Corporation for Private Schools of Japan.

Jordi Clarimon: Employment: H. Lundbeck A/S, Copenhagen, Denmark

Caroline H. Williams-Gray: Consultancies: Evidera, Inc. Employment: University of Cambridge, UK and Cambridge University Hospitals NHS Trust, Cambridge, UK. Honoraria: GSK. Grants: Cure Parkinson's, Parkinson's UK, The Evelyn Trust, NIHR Biomedical Research Centre (BRC-1215-20014), Cambridge Centre for Parkinson-Plus, RCUK/UKRI Research Innovation, Fellowship awarded by the Medical Research Council (MR/R007446/1)

Marta Camacho: Employment: Department of Clinical Neurosciences, University of Cambridge, Cambridge, UK. Grants: The Evelyn Trust and the NIHR Cambridge Biomedical Research Centre (BRC-1215-20014)

Mario Cornejo-Olivas: Advisory Boards: CCI-MINSA Advisory Board for Rare Disorders at Minister of Health in Peru. Employment: Staff neurologist at Neurogenetics Division at Instituto Nacional de Ciencias Neurologicas, Lima, Peru. Grants: 148–2020 and 198–2018 CONCYTEC Peru. R01 AG070864-0 and R01 NS112499-01 (by subcontract)

Luis Torres-Ramirez: Employment: Instituto Nacional de Ciencias Neurológicas, Lima, Peru.

Yih-Ru Wu: Stock Ownership in medically related fields: The DNA is owned by Yih-Ru Wu at Chang Gung Memorial Hospital. Employment: Chang Gung Memorial Hospital, Linkou Medical Center, Taipei, Taiwan. Grants: Minister of Science and Technology, Taiwan (NSC 95-2314-B-182A-061, NSC 98-2628-B-182A-001-MY3, NSC102-2314-B-182A-113-MY2). Chang Gung Memorial Hospital, Taipei, Taiwan CMRPG3H0311-3; CMRPG3K1481

Guey-Jen Lee-Chen: Employment: Department of Life Science, National Taiwan Normal University, Taipei, Taiwan

Ana Morgadinho: Employment: Neurology Department, Coimbra University Hospital, Coimbra, Portugal

Teeratorn Pulkes: Employment: Ramathibodi Hospital, Mahidol University, Bangkok, Thailand

Pichet Termsarasab: Employment: Faculty of Medicine, Ramathibodi Hospital, Mahidol University, Bangkok, Thailand. Honoraria: Viatris. Royalties: Springer, MedLink Neurology

Daniela Berg: Consultancies: Biogen, BIAL, UCB Pharma GmbH, AC Immune SA. Advisory Boards: Biogen, BIAL, UCB Pharma GmbH, AC Immune SA. Employment: Kiel University, Kiel, Germany. Grants: Deutsche Forschungsgemeinschaft (DFG), German Parkinson's Disease Association (dPV), BMBF, Parkinson Fonds Deutschland gGmbH, UCB Pharma GmbH, EU, Novartis Pharma GmbH, Lundbeck, Damp Foundation, The Michael J. Fox Foundation

Gregor Kuhlenbäumer: Employment: Kiel University, Kiel, Germany. Grants: BMBF (Federal Ministry of Education and Research). "Autoimmune Encephalitis"

Andrea A. Kühn: Consultancies: Boston Scientific, Medtronic. Advisory Boards: Medtronic. Employment: Department of Neurology, Charité Universitätsmedizin Berlin, Berlin, Germany. Honoraria: Boston Scientific, Medtronic, TEVA

Friederike Borngräber: Employment: Department of Neurology, Charité Universitätsmedizin Berlin, Berlin, Germany.

Giuseppe de Michele: Employment: Until October 30, 2022, Department of Neurosciences and Reproductive and Odontostomatological Sciences, Federico II University, Naples, Italy. Contracts: CHDI Foundation, Zambon, Centogene. Honoraria: The Ethical Committee of the Federico II University.

Anna De Rosa: Employment: Federico II, Naples, Italy. Contracts: Zambon, Centogene.

Alexander Zimprich: Employment: Medical University of Vienna, Vienna, Austria.

Andreas Puschmann: Employment: Region Skåne, Skåne University Hospital, Skåne, Sweden. Honoraria: Elsevier, International Parkinson and Movement Disorder Society (MDS), International Association for Parkinsonism and Related Disorders (IAPRD). Grants: Swedish government (ALF), Region Skåne, Skåne University Hospital, The Swedish Parkinson Association, MultiPark—a strategic research environment at Lund University, The Swedish Parkinson Academy, SCA network; all in Sweden

George D. Mellick: Employment: Griffith University, Brisbane, Australia. Grants: Australian NHMRC, AEGIUM Foundation Queensland, Griffith University, Philanthropic Donors

Jolanta Dorszewska: Employment: Poznan University of Medical Sciences, Poznan, Poland. Others: Budget of the Chair and Department of Neurology, Poznan University of Medical Sciences, Poland

Jonathan Carr: Employment: Provincial Administration of the Western Cape, Cape Town, South Africa. Honoraria: International Parkinson and Movement Disorder Society Rosangela Ferese: Employment: Contract of collaboration to IRCCS Neuromed INM, Pozzilli, Italy. Others: Italian-Ministry of Health (CR2019–2023: Identification of New Variants/Genes Responsible for Ataxia and Spastic-Paraplegia)

Stefano Gambardella: Employment: University of Urbino, Urbino, Italy; Contract of collaboration to IRCCS Neuromed INM, Pozzilli, Italy. Others: Italian-Ministry of Health (CR2019–2023: Identification of New Variants/Genes Responsible for Ataxia and Spastic-Paraplegia)

Bruce Chase: Employment: NorthShore University HealthSystem (data scientist), Chicago, Illinois, USA. Royalties: Pearson Educational Publishers (authorship, texts)

Katerina Markopoulou: Employment: NorthShore University HealthSystem, Chicago, Illinois, USA. Others: n/a Wataru Satake: Employment: University of Tokyo, Tokyo, Japan. Grants: AMED (grant numbers 17ek0109207h0001 and 22kk030517h0001) and ISPS (under grant numbers 21H02836 and 17H04056).

Tatsushi Toda: Employment: The University of Tokyo, Tokyo, Japan. Honoraria: Sumitomo Pharmaceuticals, Takeda Pharmaceuticals, Chugai Pharmaceuticals

Malco Rossi: Employment: Fleni, Buenos Aires, Argentina

Marcelo Merello: Intellectual Property Rights: Universitat Zurich. Technology Patent, Ref. No. UZ-17/088. Employment: Fleni Buenos Aires, Buenos Aires, Argentina. Honoraria: MDS-Wiley, Editor. Royalties: Springer Verlag, Random House, Cambridge University Press Demos. Grants: GSK, Allergan, St Jude Medical, Lepetit

Timothy Lynch: Employment: Mater Hospital, Dublin, Ireland. Honoraria: Novartis, Bial Pharma. Grants: Health Research Board Ireland, MJFF, Irish Institute Clinical Neuroscience

Diana A. Olszewska: Employment: Edmond J. Safra Program in Parkinson's Disease and the Morton and Gloria Shulman Movement Disorders Clinic, Toronto Western Hospital, Toronto, Ontario, Canada

Shen-Yang Lim: Consultancies: The Michael J. Fox Foundation, Lundbeck International Neuroscience Foundation Editorial Board. Advisory Boards: Eisai. Employment: University of Malaya, Kuala Lumpur, Malaysia. Honoraria: International Parkinson and Movement Disorder Society (MDS), International Brain Research Organization (IBRO), Lundbeck, Medtronic. Grants: The Michael J. Fox Foundation, Malaysian Ministry of Education Fundamental Research Grant Scheme

Azlina Ahmad-Annuar: Employment: University of Malaya, Kuala Lumpur, Malaysia

Ai Huey Tan: Consultancies: Global Parkinson Genetics Program (GP2). Employment: University of Malaya, Kuala Lumpur, Malaysia. Grants: The Michael J. Fox Foundation; Toray Science Foundation; Malaysia Ministry of Higher Education Fundamental Research Grant Scheme

Bashayer Al-Mubarak: Employment: King Faisal Specialist Hospital and Research Center, Riyadh, Saudi Arabia Hasmet Hanagasi: Employment: Istanbul University, Istanbul, Turkey

Dariusz Koziorowski: Advisory Boards: Ever Pharma. Employment: Medical University of Warsaw, Warswa, Poland. Contracts: Mazowiecki Szpital Brodnowski, Warsaw, Poland. Honoraria: AbbVie, Allergan, Novartis, Ever Pharma.

Sibel Ertan: Advisory Boards: Boston Scientific, Neuro Bio. Employment: Koç University, Istanbul, Turkey. Grants: TUBITAK

Gençer Genç: Employment: Government employee (Şişli Etfal Training and Research Hospital, University of Health Sciences, İstanbul, Turkey)

Patricia de Carvalho Aguiar: Employment: Hospital Israelita Albert Einstein, Sao Paulo-SP, Brazil. Grants: CNPq # 402982/2021-5

Melinda Barkhuizen: Employment: Philip Morris Products S.A., Lausanne, Switzerland, Evotec International Gmbh, Hamburg, Germany

Marcia M. G. Pimentel: Employment: Universidade do Estado do Rio de Janeiro (UERJ), Rio de Janiro, Brazil. Grants: The Conselho Nacional de Desenvolvimento Científico e Tecnológico (CNPq—Brazil-305239/2017-1)

Rachel Saunders-Pullman: Employment: Icahn School of Medicine at Mount Sinai, New York City, New York, USA. Grants: NIH 1U01NS107016-01A1; Bigglesworth Family Foundation. Others: Bachmann-Strauss Chair

Bart van de Warrenburg: Advisory Boards: uniQure, Servier. Employment: Radboud University Medical Center, Nijmegen, Netherlands. Royalties: BSL—Springer Nature. Grants: Radboud University Medical Center, ZonMW, Gossweiler Foundation, Hersenstichting

Susan Bressman: Consultancies: Biogen-Denali. Advisory Boards: Biogen-Denali. Employment: Mount Sinai Health System, New York City, New York, USA. Patents: US patent 20110020802. Grants: MJFF PPMI; NIH/NINDS UO1 NS107106; University of Rochester PD GENErations Mathias Toft: Expert Testimony: District Court of Follo, Norway. Employment: Oslo University Hospital, University of Oslo, Oslo, Norway. Grants: Regional Health Authority South-Eastern Norway, The Michael J. Fox Foundation.

Silke Appel-Cresswell: Advisory Boards: Sunovion, AbbVie. Employment: University of British Columbia, Vancouver, Canada. Contracts: Praxis, AbbVie. Grants: Weston Family Foundation, Pacific Parkinson's Research Institute, Darlene and Jack Poole Foundation, Rick's Heart Foundation

Anthony E. Lang: Consultancies: AbbVie, AFFiRis, Amylyx, Biogen, BioAdvance, BlueRock, BMS, Denali, Janssen, Jazz, Lilly, Novartis, Paladin, Retrophin, Roche, Sun Pharma, and UCB. Advisory Boards: Sunovion. Honoraria: Sun Pharma, AbbVie, Paladin, and Sunovion. Grants: Brain Canada, Canadian Institutes of Health Research, Corticobasal Degeneration Solutions, Edmond J. Safra Philanthropic Foundation, Krembil Brain Institute, The Michael J. Fox Foundation, the Ontario Brain Institute, Parkinson Foundation, Parkinson Canada, and W. Garfield Weston Foundation. Employment: University Health Network, University of Toronto, Toronto, Canada. Royalties: Movement Disorders 4 Elsevier, Saunders; Parkinson's Disease: non-motor and non-dopaminergic features, Wiley-Blackwell; Parkinson's disease: a complete guide for patients and families, Johns Hopkins Press; Neurodegenerative Diseases, Common Movement Disorders Pitfalls, Cambridge University Press

Matej Skorvanek: Consultancies: Medis. Advisory Boards: AbbVie, Stada. Employment: University of P. J. Safarik, Kosice, Slovakia, University Hospital L. Pasteur, Kosice, Slovakia. Contracts: Ministry of Healthcare, Slovakia, Paneuropean University, Bratislava, Slovakia. Honoraria: AbbVie, Boston Scientific, Krka, Medtronic, Stada, UCB. Grants: Operational Programme Integrated Infrastructure, funded by the ERDF [ITMS2014+:313011V455]; Slovak Grant and Development Agency [APVV-18-0547]

Agnita J. W. Boon: Advisory Boards: AbbVie (incidentally, twice times last year). Employment: Erasmus MC, Rotterdam, Netherlands, neurologist—movement disorder specialist since 1994

Rejko Krüger: Employment: University of Luxembourg, Esch-sur-Alzette, Luxembourg. Honoraria: Zambon (speaker)

Esther M. Sammler: Advisory Boards: ABN Neurogenetics working group. Employment: University of Dundee, Dundee, UK. Grants: CSO Senior Clinical Fellowship, MJFF, Tenovus grants

Vitor Tumas. Employment: Ribeirão Preto Medical School, University of São Paulo, Ribeirão Preto, Brazil

Bao-rong Zhang: Employment: Second Affiliated Hospital, Zhejiang University School of Medicine, Hangzhou, Zhejiang, China

Gaetan Garraux: Advisory Boards: Eurogenerics. Employment: Liège University, Liège, Belgium; CHU de Liège (Academic hospital), Liège, Belgium. Contracts: Neuropath, https://neuropath.life/. Honoraria: Eurogenerics (EG), AbbVie, Zambon

Sun Ju Chung: Employment: University of Ulsan College of Medicine, Seoul, South Korea

Yun Joong Kim: Employment: Yongin Severance Hospital, Yonsei University College of Medicine, Yonsei University, Yongin, South Korea

Juliane Winkelmann: Employment: Technical University Munich, Munich, Germany. Patents: PCT application filed. Grants: DFG

Carolyn M. Sue: Intellectual Property Rights: WO 2015/157794 A1. Advisory Boards: AbbVie. Employment: Northern Sydney Local Health District, Sydney, Australia. Honoraria: The International Movement Disorder Society for course directorships and invited lectures. Patents: WO 2015/157794 A1. Grants: 2018–22 NHMRC Partnership grant (APP1151906); 2018–22 MRFF NHMRC Practitioner Fellowship (App1136800); 2020–2025 NHMRC Partnership grant (APP11179029); 2020–2023 NHMRC Ideas Grant (APP1184403); 2021–5 MRFF 2020 Genomics Health Futures Mission Grant (APP2007959); 2021–23 ASAP Project grant

Eng-King Tan: Employment: Singapore General Hospital, Singapore. Honoraria: Editor for Clinical Parkinsonism and Related Disorders. Grants: National Medical Research Council (STaR and PD LCG 0002)

Joana Damásio: Consultancies: Zambon, Bial. Employment: CHU Porto, Porto, Portugal

Péter Klivényi: Employment: University of Szeged, Szeged, Hungary

Vladimir S. Kostic: Employment: School of Medicine, University of Belgrade, Serbia. Grants: Project No 175090 Ministry of Education, Science and Technological Development of Serbia. Project  $\Phi$ -28 Serbian Academy of Science and Arts

David Arkadir: Employment: Hadassah Medical Center, Jerusalem, Israel. Grants: The Israeli Ministry of Health and the Dystonia Medical Research Foundation

Mika Martikainen: Stock ownership in medically related fields: Orion Corporation, Finland. Employment: University of Turku, Turku, Finland; University Hospital Turku, Turku, Finland

Vanderci Borges: Employment: Retirement salary from Prefeitura Municipal de São Paulo, São Paulo, Brazil Jens Michael Hertz: Employment: University of Southern Denmark, Odense, Denmark Laura Brighina: Employment: San Gerardo Hospital, Monza, Italy

Mariana Spitz: Employment: State University of Rio de Janeiro/Federal Hospital of Servidores do Estado (both public hospitals in Rio), Rio de Janeiro, Brazil

Oksana Suchowersky: Advisory Boards: AbbVie, Sunovion. Employment: University of Alberta, Edmonton, Canada. Honoraria: Alexion. Royalties: UpToDate, Klowers. Grants: Roche, WaveLife Sciences, University Hospital Foundation

Olaf Riess: Employment: The University Tübingen, Tübingen, Germany. Grants: SOLVE-RD (EU), ZSE-DUO (Innovation grant), ZPM Innovation (Ministry of Research), DFG Ri 682/19-1, DFG Ri 682/20-1, DFG NGS-CCN NCCT

Parimal Das: Employment: Banaras Hindu University, Varanasi, Uttar Pradesh, India. Patents: Two provisional (Indian) patents filed on findings of medicinal plant extracts/molecules showing potential of anti-COVID 19 activity

Brit Mollenhauer: Consultancies: AbbVie, Servier, and Amprion. Advisory Boards: Roche, Biogen, 4D Pharma PLC. Employment: Paracelsus-Kliniken Deutschland and University Medical Center, Göttingen, Germany. Contracts: A member of the executive steering committee of the Parkinson Progression Marker Initiative and PI of the Systemic Synuclein Sampling Study of The Michael J. Fox Foundation for Parkinson's Research other than the ones mentioned earlier. Grants: Deutsche Forschungsgemeinschaft (DFG), EU (Horizon2020), Parkinson Fonds Deutschland, Deutsche Parkinson Vereinigung, Parkinson's Foundation, Hilde-Ulrichs-Stiftung für Parkinsonforschung, Aligning Science Across Parkinson's (ASAP), and The Michael J. Fox Foundation for Parkinson's Research

Emilia M. Gatto: Consultancies: Bago, UCB. Advisory Boards: Bago, UCB. Employment: Instituto de Neurosciencias Buenos Aires, Buenos Aires, Argentina. Honoraria: Bago, UCB, AAN for lectures, Roche (clinical trials). Grants: PICT-Conicet, National Institute Yerba Mate

Maria Skaalum Petersen: Employment: The Faroese Hospital System & University of the Faroe Islands, Tórshavn, Faroe Islands. Grants: A.P. Møller Foundation

Nobutaka Hattori: Stock ownership in medically related fields: Equity stock (8%) of PARKINSON Laboratories Co. Ltd., Intellectual Property Rights: Pendint: One PCT/JP2021/034721. Consultancies: Kyowa Kirin, PARKINSON Laboratories Co. Ltd., Dai-Nippon Sumitomo Pharma, Teijin Pharma Limited, Takeda Pharmaceutical, Biogen Idec Japan. Expert Testimony: Mitsubishi Tanabe Pharma, Medtronic, Inc. Advisory Boards: Dai-Nippon Sumitomo Pharma, Takeda Pharmaceutical, Kyowa Kirin, Teijin Pharma Limited, Novartis Pharma, Ono Pharmaceutical, AbbVie GK, TOWA PHARMACEUTICAL. Employment: Juntendo University, Tokyo, Japan. Team Leader: Neurodegenerative Disorders Collaborative Laboratory, RIKEN Center for Brain Science. Honoraria: Dai-Nippon Sumitomo Pharma, Takeda Pharmaceutical, Kyowa Kirin, AbbVie GK, Otsuka Pharmaceutical, Novartis Pharma, Teijin Pharma Limited, Pfizer Japan, Inc., Ono Pharmaceutical, Eisai, Nihon Medi-physics, Daiichi Sankyo. Grants: Public Research Funds: Japan Society for the Promotion of Science (JSPS), Japan Agency for Medical Research and Development (AMED), Health Labour Sciences Research Grant, Japan Science and Technology Agency(JST). Grants: FP Pharmaceutical. Others: Grants and Endowed Departments and Joint Research Departments: Medtronic, Inc., Boston Scientific, TEIJIN PHARMA, AbbVie GK, FP Pharmaceutical, Dai-Nippon Sumitomo Pharma, Nihon Mediphysics, Eisai, Kirin Holdings, Mitsubishi UFJ Trust and Banking Co., GLORY LTD., Otsuka Pharmaceutical, Meiji Seika Pharma, Ono Pharmaceutical, FUJIFILM Wako Pure Chemical, Sunwels, Inc., OHARA Pharmaceutical, PARKINSON Laboratories Co. Ltd, Kyowa Kirin Co., Ltd, Takeda Pharma Co., Ltd, Mitsubishi Tanabe Pharma

Ruey-Meei Wu: Expert Testimony: BI, UCB, GSK, Hoan Pharmaceuticals, Meiqiang Co. Employment: National Taiwan University Hospital and National Taiwan University College of Medicine, Taipei, Taiwan. Contracts: National Taiwan University Hospital and National Taiwan University College of Medicine. Honoraria: BI, UCB, GSK, Hoan Pharmacuticals, Taiwan Meiqiang Co., Ltd. Grants: Ministry of Science and Technology, Taiwan; National Taiwan University Hospital; National Taiwan University, The Michael J. Fox Foundation; Parkinson Foundation

Sergey N. Illarioshkin: Employment: Research Center of Neurology, Ministry of Science and Higher Education, Moscow, Russia. Honoraria: Janssen, Roche, Merz Pharma, Orion Pharma. Grants: Russian Science Foundation

Enza Maria Valente: Employment: University of Pavia, Pavia, Italy. Honoraria: Associate editor of *Journal of Medical Genetics*, section editor of *Pediatric Research*, member of the Steering Committee of ASAP (Aligning Science Across Parkinson's) and GP2 (Global Parkinson Genetic Program). Grants: Research support from the Italian Ministry of Health, CARIPLO Foundation, Telethon, Foundation Italy, Pierfranco and Luisa Mariani Foundation, European Community (EraNet Neuron funding scheme)

Anna Aasly: Employment: NTNU, Norwegian University of Science and Technology, Trondheim, Norway

Roy N. Alcalay: RNA is funded by the NIH, DoD, the Parkinson's Foundation, and The Michael J. Fox Foundation. Consultancy: Avrobio, Caraway, GSK, Merck, Ono Therapeutics, and Genzyme/Sanofi

Avner Thaler: Employment: Tel-Aviv Medical Center, Tel Aviv, Israel. Grants: MJFF grants

Matthew J. Farrer: Employment: University of Florida, Gainesville, Florida, USA. Honoraria: NIH NIAGADS. Royalties: Related to the licensing of LRRK2 murine models including LRRK2 p.G2019S. Patents: U.S. Provisional Application No. 60/476,947 (antisense SNCA) and USA Patent 7,544,786 (related to LRRK2). Grants: Multiple System Atrophy Coalition (2021–2023), Neurodegenerative Disease Research 2021, The Michael J. Fox Foundation (2021–2022), University of Florida "start up" (Lauren and Lee Fixel Chair for Parkinson's disease research)

Kathrin Brockmann: Advisory Boards: Hoffmann La Roche. Employment: University of Tübingen and DZNE, Tübingen, Germany. Grants: The Michael J. Fox Foundation for Parkinson's Research (MJFF) within the grant "Influence of Inflammatory profiles on PD Phenotype and Progression" and within the PD-Strat project (FKZ 031L0137B) which was supported by the German Federal Ministry of Education and Research (BMBF) in the frame of ERACoSysMed2

Jean-Christophe Corvol: Advisory Boards: Alzprotect, Biogen, UCB, Servier, Theranexus. Employment: Sorbonne University, Paris, France. Grants: The Michael J. Fox Foundation, Sanofi.

Christine Klein: Stock ownership in medically related fields: Consultancies: Centogene, Lundbeck. Advisory Boards: Retromer Therapeutics. Employment: University of Lübeck and University Hospital Schleswig-Holstein, Lübeck, Germany. Honoraria: Desitin. Royalties: Oxford University Press. Grants: German Research Foundation, BMBF, The Michael J. Fox Foundation.