Cross-sectional and longitudinal relationships between cardiorespiratory fitness
 and health-related quality of life in primary school children in England: the
 mediating role of psychological correlates of physical activity

4

Alba Solera-Sanchez^a, Danielle L. Christian^b, Maria Reyes Beltran-Valls^a, Mireia Adelantado-5 6 Renau^a, Rhona Martin-Smith^c, Mahiri J. MacDonald^c, Richard Tyler^c, Stuart J. Fairclough^c 7 ^a LIFE Research Group, Department of Education, University Jaume I, CP 12071 Castellon, Spain. 8 ^b Faculty of Health and Wellbeing, University of Central Lancashire, Preston, Lancashire, PR1 2HE, UK. 9 ^c Movement Behaviours, Health and Wellbeing Research Group, Department of Sport and Physical 10 Activity, Edge Hill University, Ormskirk, Lancashire L39 4QP, UK. 11 12 Corresponding author: Maria Reyes Beltran Valls, Av. de Vicent Sos Baynat, s/n, PC 12071 13 Castellon, Spain. Phone: 00 34 964 72 96 82, Fax: 00 34 964 72 92 64, email: vallsm@uji.es. 14 15 Acknowledgements: We are grateful for the organisational support from West Lancashire Sport 16 Partnership, and thank the children and teachers for their engagement in the project. Written informed consent and assent were required to participate in the project in accordance with the 17 18 project approvals granted by the University Research Ethics Committee (#SPA-REC-2015-182). 19 Funding: The study was funded by West Lancashire Borough Council and Lancashire County 20 Council. 21 Author's contributions: SJF was involved in the planning and development of the project, data 22 analysis and manuscript write-up; DLC was involved in the planning and development of the 23 project and manuscript write-up; ASS was involved in the literature search and screening, data 24 analysis, and manuscript write-up; MRBV and MAR contributed to data analysis, and manuscript 25 write-up; RMS, MJM and RT were in the manuscript write-up. All authors have read and 26 approved the final version of the manuscript, and agree with the order of presentation of the 27 authors. 28 Competing interests: All authors declare that they have no competing interests.

1

29 Abstract

30 Purpose. The aims were (i) to analyse the cross-sectional and longitudinal associations between 31 children's cardiorespiratory fitness (CRF) and health-related quality of life (HRQoL), and (ii) to 32 examine whether these associations were mediated by physical activity self-efficacy and physical

activity enjoyment.

34 Methods. This study involved 383 children (10.0±0.5 years) recruited from 20 primary schools 35 in northwest England. Data were collected on two occasions 12 weeks apart. The number of laps 36 completed in the 20m Shuttle Run Test was used as the CRF indicator. HRQoL was assessed using the KIDSCREEN-10 questionnaire. Physical activity self-efficacy and enjoyment were 37 assessed with the social-cognitive and Physical Activity Enjoyment Scale questionnaires, 38 39 respectively. Linear mixed models with random intercepts (schools) assessed associations 40 between CRF and HRQoL cross-sectionally, and longitudinally. Boot-strapped mediation procedures were performed, and indirect effects (IE) with 95% confidence intervals (CI) not 41 including zero considered as statistically significant. Analyses were adjusted for sex, time of the 42 year, socioeconomic status, waist-to-height ratio, maturation and physical activity. 43

- 44 **Results.** CRF was cross-sectionally associated with HRQoL (β =0.09; 95%CI=0.02, 0.16, 45 *p*=0.015). In the longitudinal analysis, CRF at baseline was associated with HRQoL at 12 weeks 46 after additionally controlling for baseline HRQoL (β =0.08; 95%CI=0.002, *p*=0.15, *p*=0.045).
- 47 Cross-sectionally, physical activity self-efficacy and enjoyment acted individually as mediators
- 48 in the relationship between CRF and HRQoL (IE=0.069; 95% CI:0.038; p=0.105 and IE=0.045;
- 49 95% CI:0.016; p=0.080, respectively). In the longitudinal analysis physical activity self-efficacy
- showed a significant mediating effect (IE=0.025; 95% CI=0.004; p=0.054).
- 51 **Conclusions.** Our findings highlight the influence of CRF on children's psychological correlates
- 52 of physical activity and their overall HRQoL.
- 53
- 54 **Key words:** Health, physical fitness, quality of life, youth.
- 55

56 **1. Introduction**

57 Health-related quality of life (HRQoL) is a multidimensional concept which reflects an individual's own perception of their physical, mental, social health, and functionality.¹ HRQoL 58 has been highlighted as an important health indicator² since perceived well-being and 59 functionality are considered important components of health surveillance.³ Indeed, investigating 60 HRQoL has been nowadays considered relevant due to its relationship with both self-reported 61 chronic diseases (e.g., diabetes, breast cancer, arthritis, and hypertension) and their risk factors 62 (e.g., body mass index, physical inactivity, sleep patterns, diet quality, and smoking status).⁴ 63 64 Measuring HROoL can help to determine the burden of preventable disease, injuries, and 65 disabilities, and can provide valuable new insights into the relationships between HRQoL and risk factors.⁵ Thus, over the past twenty-five years, HRQoL has become an important outcome in 66 67 healthy children, being commonly examined by professionals, such as clinicians, caregivers, 68 educators, or public health authorities due to a collective interest towards the subjective perception and evaluation of an individual's own life.⁶⁻⁸ Given the importance of HRQoL, 69 70 identifying factors that may contribute to improving children's HRQoL is a public health priority.

Among possible factors influencing children's HRQoL, previous cross-sectional studies have 71 72 revealed significant positive associations with cardiorespiratory fitness (CRF). CRF represents a measure of the body's ability to deliver and use oxygen to support muscular activity during 73 physical activity⁹ and is considered an important health marker.¹⁰ Previous research suggests that 74 CRF may be a potentially useful strategy to enhance children's HRQoL, however evidence of this 75 relationship is limited to cross-sectional studies.^{11–13} For example, Andersen et al.'s study of 1129 76 77 schoolchildren aged 10 years, showed that CRF was positively associated with overall HRQoL.¹¹ Another study including 415 children aged between 8 and 9 years reported a positive weak 78 correlation between CRF and HRQoL in boys, but not in girls.¹² Moreover, the study of Redondo-79 80 Tébar et al., which involved 1413 younger children, aged 4 to 7 years, concluded that children with higher CRF levels had greater HRQoL.¹³ While informative, these studies cannot explain the 81 dynamic processes that could occur over time, neither provide a long-term perspective of the 82 influence that CRF might have on HRQoL, which could contribute to understanding the 83 determinants of children's health outcomes.¹⁴ Thus, to strengthen the current evidence base, 84 investigation into the longitudinal associations between CRF and HRQoL is warranted.¹⁵ 85

CRF has been considered a physiological component that has been reported to influence psychological correlates of physical activity.^{16,17} This is possibly due to the impact that sufficient levels of CRF have on brain functioning (e.g., serotonin), self-worth, life satisfaction¹⁶ and the reward system.¹⁷ Indeed, previous literature reported that children with higher levels of CRF had stronger psychological correlates of physical activity, such as physical activity self-efficacy¹⁸ and physical activity enjoyment¹⁶ compared to low CRF peers. Thus, CRF seems to be an important attribute positively influencing psychological correlates. On the other hand, two previous studies
which implemented new school playground activities, reported positive associations between
children's physical activity enjoyment and HRQoL.^{20,21} Taken together, it is plausible that the
positive association between CRF and HRQL in children is explained through the influence that
CRF exerts on the psychological correlates.

97 Based on this previous research, there is a need for future studies to investigate variables 98 influencing HRQoL, specifically focusing on CRF as a variable that could impact HRQoL as well as other physical activity correlates,²² which could act as possible underlying mechanisms in that 99 association. This will be of interest for health authorities seeking to improve children's overall 100 101 HRQoL through the implementation of educational interventions at schools and the design of 102 public health strategies. Therefore, the aims of this research were (i) to analyse the cross-sectional 103 and longitudinal association between children's CRF and HRQoL, and (ii) to examine whether 104 these associations were mediated by physical activity self-efficacy and physical activity 105 enjoyment separately, as key psychological correlates of physical activity.

106

107 **2.** Material and methods

108 2.1 Study design

109 This observational study used baseline and follow-up data from the Active West Lancs primary 110 school physical activity and wellbeing programme. The aim of this programme was to evaluate 111 the impact of a combined educational and exercise programme designed to promote and enhance 112 children's physical activity behaviours and knowledge, fitness, and wellbeing. The programme aligned to the UK government's Childhood Obesity Strategy recommendation for children to 113 114 engage in 30 minutes of physical activity during the school day.²³ The programme was delivered in four clusters of five schools over four consecutive12-week phases between 2018 and 2019. As 115 116 no significant pre-post changes were observed in CRF and HRQoL outcomes over the 12-weeks, 117 for this study the baseline data were treated as cross-sectional, and the combined 12-week follow-118 up longitudinal data were treated as longitudinal.

119 **2.2 Participants**

The 20 schools were situated in West Lancashire, northwest England. All year 5 children (age 9-10 years) in the schools were informed about the project and received an information pack to share with their parents/carers. Written informed consent and assent were required from parents/carers and children respectively, before children could participate in the project in accordance with the project approvals granted by the University Research Ethics Committee (#SPA-REC-2015-182). Children were included if they provided the required informed parental

- 126 consent, assent, and medical screening forms, which indicated an absence of any medical 127 conditions or disabilities preventing participation in the data collection and/or regular physical 128 education lessons. The analytical sample consisted of 383 children (44.4% girls) at baseline and 129 272 children (43.4% girls) at 12-week follow-up. The participants' drop-out at follow-up was 130 primarily due to absence from school on data collection days. This study used participants' valid
- 131 data for CRF at baseline and HRQoL at baseline and at 12-weeks follow-up.

132 **2.3 Active West Lancs Programme**

133 The Active West Lancs programme consisted of classroom-based healthy lifestyle education 134 lessons based on the 'Dr Feelwell' concept developed by MerseyCare National Health Service 135 Foundation Trust (https://www.merseycare.nhs.uk/), and structured 'Born to Move' physical activity lessons (https://www.lesmills.com/borntomove/). Both were taught once per week for 45-136 137 60 minutes by physical activity specialists from an organisation which delivers physical 138 education, physical activity, health, and wellbeing sessions in West Lancashire primary schools. 139 The lessons complemented the regular curriculum and did not replace mandatory subjects that 140 cover physical activity, health, and wellbeing concepts (e.g., physical education). The data 141 reported in the present study are from the 20 schools involved in the four phases of the programme 142 (January-April, April-July, September-December 2018, and January-April 2019) (supplementary 143 figure 1).

144 **2.4 Measures**

145 2.2.4.1 Cardiorespiratory fitness

The 20-m multistage shuttle run test (20mSRT)²⁴ was conducted to provide an estimate of CRF. 146 This test has been used extensively with participants of a similar age to those in the current study.²⁵ 147 148 Prior research showed its validity (corrected mean r at the population level [95% CI]: $r_p = 0.78$ [0.72-0.85]) and reliability (intra-class correlation coefficients ranging from 0.78 to 0.93) in 149 children.²⁶ Participants were encouraged to run for as long as possible until exhaustion or until 150 151 they had reached their maximal effort. Otherwise, the test ended if the participant failed to reach 152 within 2m of the marked line on two consecutive occasions. The 20mSRT was administered by 153 the research team on a flat, clean surface indoors (e.g., sports/assembly hall) or outdoors (e.g., 154 school playground) depending on available facilities and was completed in groups of up to 10 155 children. The total number of completed laps (shuttles) was used as a proxy indicator of CRF.

156 2.2.4.2 Health-related quality of life

The KIDSCREEN-10 Index questionnaire was used as a measure of global HRQoL³.
KIDSCREEN-10 is a 10-item questionnaire, which asks participants how they felt in the last
week. Items reflect the factors of physical well-being, psychological well-being, autonomy,

160 parent relations, peers and social support, and school environment, which are derived from the 161 27-item version of KIDSCREEN and are presented using a 1-5 Likert scale (i.e., 1 = "nothing" and 5 = "very much").¹ Cronbach's alphas are 0.82 and test-retest reliability was also generally 162 satisfactory with internal consistent coefficients (ICCs) ranging from 0.61 to 0.70.27 The 163 164 Cronbach's alpha for internal consistency of this questionnaire was 0.73 and 0.71 for the cross-165 sectional and longitudinal samples, respectively. Raw scores were converted to T-scores using 166 the methodology described in the KIDSCREEN administration manual.³ The questionnaire was 167 completed in classrooms following instructions from the research team and in the presence of the 168 class teachers.

169 2.2.4.3 Socioeconomic status

Neighbourhood-level socioeconomic status (SES) was calculated for each child using the 2019
Indices of Multiple Deprivation (IMD).²⁸ The IMD is a UK government-produced deprivation
measure for England comprising income, employment, health, education, housing, environment,
and crime.²⁸ IMD rank scores were generated from parent-reported home postcodes using the
National Statistics Postcode Directory database. Every neighbourhood in England is ranked from
one (most deprived area) to 32,844 (least deprived area).²⁸

176 2.2.4.4. Anthropometric variables

177 Height was measured using a portable stadiometer (Leicester Height Measure, Seca, Birmingham, 178 UK), and body mass was measured using calibrated scales (813 model, Seca). Body mass index 179 (BMI) was calculated for each participant, BMI z-scores were assigned,²⁹ and International Obesity Task Force BMI cut-points applied to classify the participants as underweight, normal 180 weight or overweight/obese.³⁰ Waist circumference was measured, using an anthropometric tape 181 182 measure from the minimal waist site to the nearest millimetre, with participants in the standing 183 position and at the end of expiration. Waist-to-height ratio (WHtR) was calculated as a measure of central obesity.³¹ Age at peak height velocity (APHV) was used as a proxy somatic measure of 184 185 biological maturation. This method is based on anthropometric variables to predict APHV, which is a commonly used indicator of biological maturity.³² The method employs validated sex-specific 186 regression equations which include participants' chronological age and height.³² All the 187 188 measurements were undertaken by trained researchers. To ensure accurate and standardised 189 measurements all researchers firstly completed a six-hour training and supervised practice session 190 using the assessment protocols. In addition, in order to avoid interindividual variability each 191 researcher was responsible for administering the same measures during baseline and follow up 192 assessment periods.

193 2.2.4.5. Moderate-to-vigorous physical activity

194 Self-reported moderate-to-vigorous physical activity (MVPA) data were collected using the Youth Activity Profile (YAP) English version.³³ The YAP is a 15-item questionnaire comprised 195 of three sections (school-day MVPA, out-of-school MVPA, and sedentary behaviour), with five 196 197 questions per section. Participants are asked to recall their MVPA and sedentary behaviour over 198 the past 7 days during context-specific time segments (e.g., active travel to and from school, break 199 time, etc.). The out-of-school segment refers to activity levels before school, immediately after 200 school, evening, and at weekends. All questions were structured using a 5-point Likert scale (e.g., 201 for active travel to school, a score of 1 indicated 0 days per week of active travel, whereas a score 202 of 5 indicated 4–5 days per week). For this study, only data from the school-day and out-of-school 203 MVPA questions were used. For each child, mean values for school-day and out-of-school 204 MVPA were calculated and averaged resulting in a score for overall MVPA (1=low, 5=high). The 205 YAP was completed in classrooms following instructions from the research team and in the 206 presence of the class teachers.

207 2.2.4.6. Psychological correlates of physical activity: self-efficacy and enjoyment

208 Self-efficacy was measured using a valid and reliable questionnaire which contained 8 items related to the child's ability to be physically active.³⁴ The items were rated on a 5-point Likert 209 scale ranging from 1 (very easy / disagree a lot) to 5 (very difficult / agree a lot). The Cronbach's 210 211 alpha for the internal consistency of the cross-sectional sample was 0.77 and 0.78 for the 212 longitudinal sample. Enjoyment was assessed through the Physical Activity Enjoyment Scale (PACES) for children.³⁵ A 5-point Likert-type scale (1 = "disagree a lot" to 5 = "agree a lot") is 213 214 used to answer 16 statements. The average of the answers assigned to the 16 items is the final 215 score. The Cronbach's alpha for the internal consistency of the sample was 0.87 and 0.88 for the 216 cross-sectional and longitudinal samples, respectively.

217 **2.5 Statistical analyses**

Preliminary analyses involved checking all variables for normality using normal probability plots and Kolmogorov–Smirnov tests. The data assumed a normal distribution and descriptive statistics were calculated for all continuous measures using means (SD) and percentages for categorical variables. As exploratory analyses did not show a significant interaction of sex and CRF in relation to HRQoL (p > 0.05), the main analyses were performed with the total mixed-sex sample.

For study aim (i), mixed linear models examined the cross-sectional association between CRF and HRQoL with adjustment for sex, time of year, SES, WHtR, APHV, and MVPA; and the longitudinal association between CRF at baseline and HRQoL 12-weeks later adjusted for sex, time of year, SES, WHtR, APHV, MVPA, and HRQoL at baseline. Schools were included as random intercepts for aim (i) analysis. For study aim (ii), mediation analyses were conducted to assess the mediating role of each psychological correlate of physical activity (i.e., physical 229 activity self-efficacy and physical activity enjoyment) on the association between CRF and 230 HRQoL with adjustment for sex, time of year, SES, WHtR, APHV, MVPA and schools. Crosssectional mediation analyses were performed with CRF as the independent variable, HRQoL as 231 232 the dependent variable and physical activity self-efficacy, and physical activity enjoyment 233 individually introduced as mediator variables, with adjustment for the covariates. Further, 234 longitudinal mediation analyses were performed with CRF at baseline as the independent 235 variable, HRQoL at 12-week follow-up as the dependent variable and each psychological 236 correlate individually introduced as mediator variables, with adjustment for the same covariates, 237 with the addition of HROoL at baseline. Effect sizes (Cohen's d) were calculated for both cross-238 sectional and longitudinal linear mixed models as suggested by Brysbaert and Stevens³⁶ and defined as: small (<0.2), medium (0.2-0.5), and large (0.5-0.8). For the mediation analyses effect 239 sizes, R² was used to calculate f² ranges, carried out as proposed by Cohen³⁷ and defined as small 240 (<0.02), medium (0.02-0.15), and large (0.15-0.35). The PROCESS SPSS Macro version 2.16.3, 241 242 model 4, with 5000 bias-corrected boot-strap samples and 95% confidence intervals (CIs) was used for these analyses³⁸. Mediation was assessed by the indirect effect of CRF (independent 243 244 variable) on HRQoL (dependent variable) through (i) self-efficacy, and (ii) enjoyment 245 (mediators). Indirect effects (a*b paths) with confidence intervals not including zero were 246 considered significant. Mediation percentage (P_M) indicates how much of the association between CRF and HRQoL was explained by the mediator variables.³⁸ We performed post-hoc power 247 statistical analyses to examine the impact of the changes from 383 to 272 on the results presented. 248 249 Statistical significance was set at p < .05 for all analyses which were performed using IBM SPSS 250 Statistics version 23 (IBM, Armonk, NY).

251

252 **3.** Results

Participants' baseline characteristics are presented in Table 1. The percentage of children at baseline and 12-week follow-up in the normal weight group was 78.1% and 82.7%, respectively. The drop-out from overweight and obese participants from baseline to follow up was 21.9% and 17.3%, respectively. On average, for the 20mSRT test, children performed 32.5 shuttles at baseline and 36.3 at 12-week follow-up. Mean HRQoL scores were 50.4 at baseline and 50.3 at 12-week follow-up. The psychological correlates of physical activity showed the same values at baseline and at 12-week follow-up.

260

261

262

| Baseline $(n = 383)$ | Follow-up (n = 2762) |
|----------------------|---|
| Mean (SD) or freque | ency (%) 265 |
| | 205 |
| 213 (55.6%) | 154 (56.6%) ²⁶⁶ |
| 170 (44.4%) | 118 (43.4%)267 |
| 10.0 (0.5) | 10.2 (0.4) 268 |
| 15902.2 (10201.5) | 16513.47 (9911.7) |
| 0.5 (0.1) | 0.5 (0.1) 269 |
| -2.5 (0.7) | -2.3 (0.7) 270 |
| 139.8 (6.4) | 140.8 (6.4) 271 |
| 35.4 (7.8) | 35.9 (7.6) |
| 18.0 (3.0) | 18.0 (2.9) ²⁷² |
| | 273 |
| 24 (6.2%) | 17 (6.3%) 274 |
| 275 (71.8%) | 203 (74.6%) |
| 84 (21.9%) | 52 (19.1%) 275 |
| 65.3 (8.0) | 65.7 (8.8) ₂₇₆ |
| 3.4 (0.8) | 3.7 (0.8) |
| 32.5 (16.0) | 36.3 (17.1) ²⁷⁷ |
| 50.4 (9.7) | 50.3 (10.0) 278 |
| 3.6 (0.7) | 3.6 (0.8) ₂₇₉ |
| 4.3 (0.6) | 4.3 (0.7) |
| | Mean (SD) or freque $213 (55.6\%)$ $170 (44.4\%)$ $10.0 (0.5)$ $15902.2 (10201.5)$ $0.5 (0.1)$ $-2.5 (0.7)$ $139.8 (6.4)$ $35.4 (7.8)$ $18.0 (3.0)$ $24 (6.2\%)$ $275 (71.8\%)$ $84 (21.9\%)$ $65.3 (8.0)$ $3.4 (0.8)$ $32.5 (16.0)$ $50.4 (9.7)$ $3.6 (0.7)$ |

Table 1. Characteristics of the participants at baseline and at 12-weeks follow-up.
 263

Data are presented as mean (\pm SD) or frequencies (percentages). Differences between baseline and follow-up were examined by paired *t*-test (p<0.05). SD: standard deviation; %: percentage; SES: socioeconomic status; IMD: indices of multiple deprivation; WHtR: waist to height ratio; APHV: peak height velocity; BMI: body mass index; YAP: youth activity profile; MVPA: moderate to vigorous physical activity; CRF: cardiorespiratory fitness; HRQoL: health-related quality of life.

284 The results of the linear mixed model showing the cross-sectional associations between CRF and

285 HRQoL are presented in Table 2. A positive association was observed between CRF and HRQoL 286 (p=0.015) after adjusting for sex, time of year, SES, WHtR, APHV, and MVPA. A medium effect 287 size (d = 0.26) was found for this model. The unadjusted cross-sectional linear mixed model showing the association between CRF and HRQoL is presented in supplementary table 1. Table 288 289 3 presents the linear mixed model outcome analysing the longitudinal associations between CRF 290 and HRQoL. The analysis revealed a positive association between CRF at baseline and HRQoL 291 at 12-week follow-up (p=0.045) after adjusting for covariates including HRQoL at baseline. A 292 medium effect size (d = 0.35) was found for this model. The unadjusted longitudinal linear mixed

293 model showing the association between CRF at baseline and HRQoL at 12-week follow-up is

294 presented in supplementary table 2.

| | Model 1 | | |
|---------------------------|---------|---------------|--------|
| | β | 95% CI | р |
| Intercept | 57.67 | 44.43 - 70.90 | <0.001 |
| Sex | 2.80 | -0.54 - 6.14 | 0.100 |
| Project phase | -0.71 | -1.75 - 0.32 | 0.158 |
| SES | 5.31 | -5.41 - 0.00 | 0.324 |
| WHtR | -18.24 | -39.04 - 2.56 | 0.086 |
| APHV | -0.09 | -2.45 - 2.27 | 0.941 |
| YAP MVPA | 0.16 | -1.09 - 1.40 | 0.806 |
| Cardiorespiratory fitness | 0.09 | 0.02 - 0.16 | 0.015 |

 Table 2. Cross-sectional associations between cardiorespiratory fitness and HRQoL (n= 383).

Model 1: adjusted for the fixed effects of sex, time of the year, socioeconomic status, waist to height ratio, peak height velocity and moderate to vigorous physical activity. Clustering for analysis was schools. Health related quality of life was measured using KIDSCREEN-10. Data are presented as standardized regression coefficient (β) and 95% confidence interval (CI). Statistically significant values are in bold. HRQoL: health-related quality of life; SES: socioeconomic status; WHtR: waist to height ratio; APHV: peak height velocity; YAP: youth activity profile; MVPA: moderate to vigorous physical activity.

295

Table 3. Longitudinal associations between cardiorespiratory fitness at baseline and HRQoL at 12-weeks follow-up (n= 272).

| | | Model 2 | |
|---------------------------|-------|----------------|-----------------|
| | β | 95% CI | <i>p</i> -value |
| Intercept | 21.46 | 6.7 - 36.22 | 0.005 |
| Baseline HRQoL | 0.52 | 0.42 - 0.63 | <0.001 |
| Sex | 3.41 | 0.04 - 6.78 | 0.47 |
| SES | 1.53 | -8.52 - 0.00 | 0.764 |
| Project phase | -0.63 | -1.91 - 0.65 | 0.337 |
| WHtR | 0.50 | -21.83 - 22.82 | 0.965 |
| APHV | -0.58 | -2.82 - 1.67 | 0.615 |
| YAP MVPA | -0.05 | -1.28 - 1.18 | 0.940 |
| Cardiorespiratory fitness | 0.08 | 0.02 - 0.15 | 0.045 |

Model 2: adjusted for the fixed effects of sex, time of the year, socioeconomic status, waist to height ratio, peak height velocity, moderate to vigorous physical activity and baseline HRQoL. Clustering for analysis was schools. Health related quality of life was measured using KIDSCREEN-10.

Data are presented as standardized regression coefficient (β) and 95% confidence interval (CI). Statistically significant values are in bold. HRQoL: health-related quality of life; SES:

socioeconomic status; WHtR: waist to height ratio; APHV: peak height velocity; YAP: youth activity profile; MVPA: moderate to vigorous physical activity.

296

297 Figure 1 shows the adjusted cross-sectional mediating effect of self-efficacy and enjoyment in the 298 association between CRF and HRQoL. There was a significant indirect effect (path a*b) between 299 CRF and HRQoL when each psychological correlate of physical activity was individually 300 included in the analyses. CRF was positively associated with both single psychological correlates 301 (a path; all p<0.001), which were also positively associated with HRQoL (b path; all p<0.001). 302 However, in each model the direct effect between CRF and HRQoL was not significant (c' path; 303 all p>0.05). The outcome of these cross-sectional mediation analyses suggested that CRF could indirectly influence HRQoL through its effects on children's physical activity self-efficacy 304 305 $(P_M=82.7\%)$ and enjoyment $(P_M=54.1\%)$. Mediation analyses effect sizes were medium to large, 306 with R² ranging from 0.07 to 0.19 for enjoyment and from 0.09 to 0.22 for self-efficacy. For the 307 cross-sectional mediation models the post-hoc power of the regressions included ranged from 308 99.7% to 100%.

309 The results of the adjusted longitudinal mediating effects of both physical activity self-efficacy 310 and enjoyment on the association between CRF at baseline and HRQoL at 12-week follow-up are 311 shown in Figure 2. There was a significant indirect effect of baseline self-efficacy in the 312 longitudinal association between baseline CRF and HRQoL at 12-week follow-up (path a^*b), but not for enjoyment. Moreover, baseline CRF was significantly associated with baseline self-313 314 efficacy (a path; p<0.01), whereas a non-significant association was found with baseline 315 enjoyment (a path; p>0.05). Baseline self-efficacy and enjoyment were positively associated with 316 HRQoL at 12-week follow-up (b path; all p<0.01). Finally, the direct effect between baseline 317 CRF and HRQoL at 12-week follow-up was non-significant (c' path; all p>0.05). The results of 318 the longitudinal mediation analyses suggested that baseline CRF could indirectly influence 319 HRQoL 12 weeks later through its effects on children's baseline physical activity self-efficacy 320 $(P_M=29.4\%)$ and enjoyment $(P_M=15.8\%)$, separately. R² ranged from 0.10 to 0.20 for enjoyment, and from 0.09 to 0.25 for self-efficacy (i.e., medium to large effects). For the longitudinal 321 322 mediation models the post-hoc power of the regressions included was 100%.

- 323
- 324
- 325
- 326
- 327
- 328

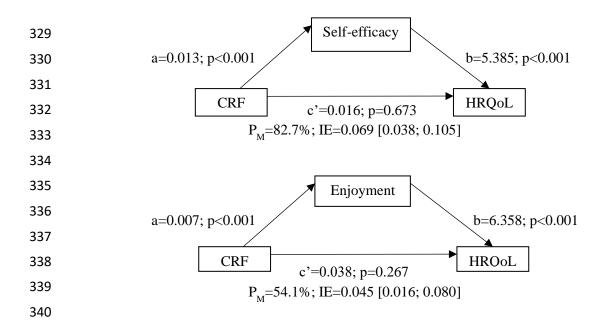


Figure 1. Psychological correlates of physical activity (i.e., self-efficacy and enjoyment) mediation models of the cross-sectional relationship between CRF and HRQoL, adjusted for sex, time of the year, socioeconomic status, waist to height ratio, peak height velocity, moderate to vigorous physical activity and schools (n = 383). Results are showed as unstandardized regression coefficients; *p*-value. IE = indirect effect [lower and upper levels for 95% confidence interval of the indirect effect between CRF and HRQoL]. P_M: percentage of mediation; CRF: cardiorespiratory fitness; HRQoL: health-related quality of life.

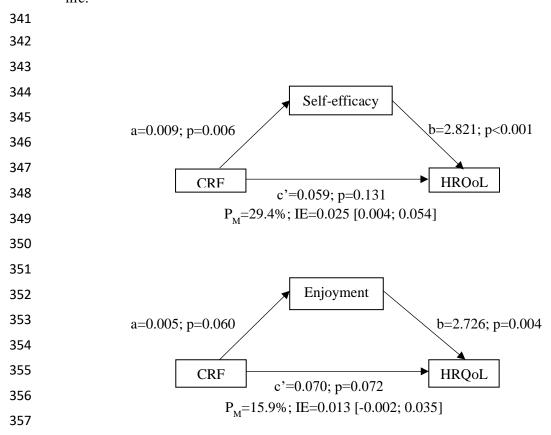


Figure 2. Psychological correlates of physical activity (i.e., self-efficacy and enjoyment) of the longitudinal relationship between CRF at baseline and HRQoL at 12-week follow-up, adjusted for sex, time of the year, socioeconomic status, waist to height ratio, peak height velocity, moderate to vigorous physical activity, schools, and HRQoL at baseline (n = 272). Results are showed as unstandardized regression coefficients; *p*-value. IE = indirect effect [lower and upper levels for 95% confidence interval of the indirect effect between CRF at baseline and HRQoL at 12-week follow-up]. P_M: percentage of mediation; CRF: cardiorespiratory fitness; HRQoL: health-related quality of life.

358

359

360 4. Discussion

The results of our cross-sectional and longitudinal analyses showed that among northwest England primary school children (i) CRF was positively associated with HRQoL and (ii) this association was mediated by self-efficacy and enjoyment as psychological correlates of physical activity. Our findings expand prior knowledge about the association between CRF and HRQoL in children and reveal for the first time potential underlying mechanisms involved in the association between CRF and HRQoL, highlighting the significant roles of single physical activity correlates such as self-efficacy and enjoyment.

368 Our cross-sectional results showed a positive association between CRF and HRQoL. Similar findings were found in previous studies,^{11–13,39} which reported that children with higher levels of 369 370 CRF had better HRQoL. For instance, a study in Norwegian 10-year-olds revealed that CRF had 371 a small to medium effect size (\mathbb{R}^2 ranging from 0.17 to 0.5) in its positive association with all 372 HRQoL domains (i.e., physical and psychological well-being, autonomy and parents, social 373 support and school environment).¹¹ Also, Redondo et al. reported a small (all $R^2 < 0.5$) positive association between CRF and HRQoL among children aged 4 to 7 years.¹² Regarding longitudinal 374 375 associations between CRF and HRQoL, our novel findings revealed a positive association 376 between CRF at baseline and children's HRQoL at 12-week follow-up after adjusting for 377 confounders. This outcome is partially supported by previous longitudinal research in different 378 age groups by confirming the individual positive small association of CRF at baseline on HRQoL 379 over a 2-year period follow-up (R²<0.5).⁴⁰ These findings might be somewhat explained by the positive influence that CRF has on both physical and mental dimensions of health in children² 380 over time,^{41,42} which may positively impact children's HRQoL. We hypothesise that the similarity 381 between our study's effect sizes and the ones of previous evidence might be due to the several 382 383 dimensions of HRQoL which could not be fully influenced by CRF.

384 Since mediation analysis assumes that the independent variable influences the mediator, our385 cross-sectional and longitudinal results suggest that CRF at baseline influenced the psychological

386 variables, which, in turn, may affect HRQoL at baseline and 12-weeks later. With respect to path 387 a, our findings could be partially supported by a previous cross-sectional study which reported that children with higher CRF levels had higher physical self-efficacy and physical activity 388 enjoyment than their peers with low CRF.¹⁸ Regarding our longitudinal results, we were not able 389 390 to make comparisons since no evidence relating CRF and physical activity self-efficacy over time 391 was found. We hypothesise that it is plausible that CRF influenced physical activity self-efficacy 392 and enjoyment through motor skill development/proficiency and sport experiences. Children's CRF levels are associated with increased motor competence,⁴³ positive sport and physical activity 393 experiences,^{44,45} which in turn may affect several domains of their HRQoL. However, there is 394 paucity of evidence in this area and further research is warranted. With respect to path b, our 395 findings are in line with previous cross-sectional²¹ and interventional²⁰ studies which reported a 396 397 positive association of children's physical activity enjoyment and their HRQoL. However, no 398 previous studies have examined the cross-sectional and longitudinal associations between 399 children's physical activity self-efficacy and their HRQoL. The association found in our study between both psychological correlates and HRQoL may be related to the mental domain of the 400 construct, predisposing children to higher scores of psychological well-being.^{21,46} 401

The results obtained in the present study through mediation analyses, a powerful statistical technique that can be used to clarify the process underlying the relationship between two variables,³⁸ add support for the psychological correlates of physical activity being an intermediate step on the causal pathway between CRF and children's HRQoL. Thus, our findings are consistent with the idea that the promotion of children's physical activity self-efficacy and physical activity enjoyment may be of importance to improve their HRQoL.

408 Our mediation results are partially supported by only one previous cross-sectional study. This involved overweight adolescents, and showed the mediating role that motivational variables (i.e., 409 self-determined motivation) have in the association between CRF and HRQoL.⁴⁷ However, the 410 411 mediating roles of physical activity self-efficacy and enjoyment in children have not been 412 previously investigated. Yet, based on prior cross-sectional research in other populations framed 413 by self-determined motivation, being more physically fit leads to the need for more autonomy and 414 competence during physical activity practice and, therefore, the development of more autonomous forms of self-regulations, which might benefit persistence and mental well-being^{47,48} 415 416 with a positive impact on their HRQoL.

Given the need of further research on correlates of physical activity due to its influence on
behavioural change¹⁷ and the temporal trends in physical fitness reporting a global declining
tendency over the years,⁴⁹ our data may have significant implications for HRQoL improvement.
Indeed, maintaining children's HRQoL is important for current health, as well as, has transferable
value for future societal health. Our findings are of interest to educators and policy makers, to

raise the importance of CRF for improving children's psychological correlates of physical activityand their HRQoL.

424 Strengths of this study include the homogeneous age-matched and relatively large sample of 425 children. The multilevel analyses accounted for school-level variance and adjusted for important 426 fixed effects confounders. Furthermore, the mediation models added significant novelty to 427 provide improved insights into the CRF-HRQoL relationships. There are also limitations which 428 warrant consideration. The findings obtained from the cross-sectional elements of the study preclude claims of causal inferences and directionality between CRF and HRQoL, whereas there 429 430 is more confidence about causality in those from the longitudinal aspects which controlled for 431 baseline HRQoL and confounders. The 12-weeks duration of the follow-up is short which limits 432 the significance of the longitudinal results. Moreover, the sample was drawn from one 433 geographical region of northwest England, therefore the results may not be generalizable to 434 populations elsewhere. MVPA was assessed using a self-report instrument which is open to recall 435 and social desirability biases; however, the YAP is a validated method that was administered in 436 the same way at both time points, thus limiting variation in responses between baseline and 437 follow-up. Lastly, we acknowledge that more accurate estimates of CRF could have been obtained 438 using a laboratory-based physiological direct measure. However, such measures were not feasible 439 within our study, and the 20mSRT is the most widely used field-based test of CRF in children, 440 which demonstrates criterion validity against gas-analyzed peakVO₂, and has strong ecological 441 validity and feasibility in school settings.

442

443 **5.** Conclusion

444 The results of the current study showed that CRF was cross-sectionally and longitudinally 445 associated with HRQoL in primary school children in England. Furthermore, self-efficacy and 446 enjoyment as psychological correlates of physical activity act separately as mediators in the 447 positive association between CRF and HRQoL. Therefore, we contribute to the comprehension 448 of the relationship between these key factors, suggesting that both optimal CRF levels and better 449 psychological correlates of physical activity are important for children's HRQoL. Our findings 450 should be considered when designing education and public health interventions and strategies 451 aiming to improve HRQoL during childhood.

- 452
- 453
- 454
- 455

457

458 1. Ravens-Sieberer U, Gosch A, Rajmil L, et al. KIDSCREEN-52 quality-of-life measure for 459 children and adolescents. Expert Rev Pharmacoeconomics Outcomes Res 2005; 5: 353-460 364. 461 2. Ortega FB, Ruiz JR, Castillo MJ, et al. Physical fitness in childhood and adolescence: A 462 powerful marker of health. Int J Obes 2008; 32: 1–11. 463 3. Ravens-Sieberer U, Gosh A, Erhart M, et al. The KIDSCREEN questionnaires: Quality of 464 life questionnaires for children and adolescents; Handbook. 2006. 465 4. Prevention C for DC and. Measuring Healthy Days: Population Assessment of Health-466 Related Quality of Life. Atlanta, Georgia, 2000. 467 5. Lin X-J, Lin I-M, Fan S-Y. Methodological issues in measuring health-related quality of 468 life. Tzu Chi Med J 2013; 25: 8-12. 469 Meyer M, Oberhoffer R, Hock J, et al. Health-related quality of life in children and 6. 470 adolescents: Current normative data, determinants and reliability on proxy-report. J 471 Paediatr Child Health 2016; 52: 628–631. 472 7. Solans M, Pane S, Estrada MD, et al. Health-Related Quality of Life Measurement in 473 Children and Adolescents: A Systematic Review of Generic and Disease-Specific 474 Instruments. Value Heal 2008; 11: 742-764. 475 8. Ravens-Sieberer U, Erhart M, Wille N, et al. Health-related quality of life in children and 476 adolescents in Germany: results of the BELLA study. Eur Child Adolesc Psychiatry 2008; 17 Suppl 1: 148–156. 477 478 9. Armstrong N, Tomkinson GR, Ekelund U. Aerobic fitness and its relationship to sport, 479 exercise training and habitual physical activity during Youth. Br J Sports Med 2011; 45: 480 849-858. 481 10. Ruiz JR, Castro-Piñero J, Artero EG, et al. Predictive validity of health-related fitness in 482 youth: A systematic review. Br J Sports Med 2009; 43: 909-923. 483 11. Andersen JR, Natvig GK, Aadland E, et al. Associations between health-related quality of 484 life, cardiorespiratory fitness, muscle strength, physical activity and waist circumference in 10-year-old children: the ASK study. Qual Life Res 2017; 26: 3421-3428. 485 Saucedo-Araujo RG, Huertas-Delgado FJ, Villa-González E, Ávila-García M, Gálvez-486 12.

| 487 488 489 | | Fernández P TP. Is children's health-related quality of life associated with physical fitness and mode of commuting? PREVIENE Project. <i>Perspect Public Health</i> 2021; 141: 102–110. |
|--------------------------|-----|---|
| 490 491 492 | 13. | Redondo-Tébar A, Ruíz-Hermosa A, Martínez-Vizcaíno V, et al. Associations between health-related quality of life and physical fitness in 4–7-year-old Spanish children: the MOVIKIDS study. <i>Qual Life Res</i> 2019; 28: 1751–1759. |
| 493 494 495 | 14. | Morrow V, Crivello G. International Journal of Social Research Methodology What is the value of qualitative longitudinal research with children and young people for international development? <i>Int J Soc Res Methodol</i> 2016; 18: 267–280. |
| 496 497 498 | 15. | Gálvez Casas A, Rodríguez García PL, García-Cantó E, et al. Capacidad aeróbica y calidad de vida en escolares de 8 a 12 años. <i>Clínica e Investig en Arterioscler</i> 2015; 27: 239–245. |
| 499 500 501 | 16. | Raghuveer G, Hartz J, Lubans DR, et al. Cardiorespiratory Fitness in Youth: An Important Marker of Health: A Scientific Statement from the American Heart Association. <i>Circulation</i> 2020; 142: E101–E118. |
| 502 503 | 17. | Bauman AE, Reis RS, Sallis JF, et al. Correlates of physical activity: why are some people physically active and others not? <i>Lancet</i> 2012; 380: 258–271. |
| 504 505 | 18. | Vitali F, Robazza C, Bortoli L, et al. Enhancing fitness, enjoyment, and physical self- efficacy in primary school children: A DEDIPAC naturalistic study. <i>PeerJ</i> 2019; 7: e6436. |
| 506 507 508 | 19. | Fu Y, Gao Z, Hannon JC, et al. Effect of the SPARK program on physical activity, cardiorespiratory endurance, and motivation in middle-school students. <i>J Phys Act Heal</i> 2016; 13: 534–542. |
| 509 510 511 512 | 20. | Hyndman BP, Benson AC, Ullah S, et al. Evaluating the effects of the Lunchtime Enjoyment Activity and Play (LEAP) school playground intervention on children's quality of life, enjoyment and participation in physical activity. <i>BMC Public Health</i> 2014; 14: 164. |
| 513 514 515 | 21. | Hyndman B, Benson AC, Lester L, et al. Is there a relationship between primary school children's enjoyment of recess physical activities and health-related quality of life? A cross-sectional exploratory study. <i>Heal Promot J Aust</i> 2017; 28: 37–43. |
| 516 517 | 22. | Rhodes RE, Janssen I, Bredin SSD, et al. Physical activity: Health impact, prevalence, correlates and interventions. <i>Psychol Health</i> 2017; 32: 942–975. |
| 518 | 23. | Government UK. Childhood obesity: a plan for action. |

- 519 24. Léger LA, Mercier D, Gadoury C, et al. The multistage 20 metre shuttle run test for aerobic
 520 fitness. *J Sports Sci* 1988; 6: 93–101.
- 521 25. Tomkinson GR, Carver KD, Atkinson F, et al. European normative values for physical
 522 fitness in children and adolescents aged 9-17 years: Results from 2 779 165 Eurofit
 523 performances representing 30 countries. *Br J Sports Med* 2018; 52: 1445–1456.
- 524 26. Tomkinson GR, Lang JJ, Blanchard J, et al. The 20-m Shuttle Run: Assessment and
 525 Interpretation of Data in Relation to Youth Aerobic Fitness and Health. *Pediatr Exerc Sci*526 2019; 31: 152–163.
- Ravens-Sieberer U, Herdman M, Devine J, et al. The European KIDSCREEN approach to
 measure quality of life and well-being in children: Development, current application, and
 future advances. *Qual Life Res* 2014; 23: 791–803.
- 530 28. Department D for C and LD. English indices of deprivation Stadistical Release. 2015.
 531 DOI: London: DCLG.
- 532 29. Cole TJ, Freeman J V., Preece MA. Body mass index reference curves for the UK, 1990.
 533 *Arch Dis Child* 1995; 73: 25–29.
- Solution 534 30. Cole TJ, Bellizzi MC, Flegal KM, et al. Establishing a standard definition for child
 overweight and obesity worldwide: International survey. *Br Med J* 2000; 320: 1240–1243.
- Mokha JS, Srinivasan SR, DasMahapatra P, et al. Utility of waist-to-height ratio in
 assessing the status of central obesity and related cardiometabolic risk profile among
 normal weight and overweight/obese children: The Bogalusa Heart Study. *BMC Pediatr*2010; 10: 73.
- 540 32. Moore SA, McKay HA, Macdonald H, et al. Enhancing a Somatic Maturity Prediction
 541 Model. *Med Sci Sports Exerc* 2015; 47: 1755–1764.
- 542 33. Fairclough SJ, Christian DL, Saint-Maurice PF, et al. Calibration and validation of the
 543 youth activity profile as a physical activity and sedentary behaviour surveillance tool for
 544 english youth. *Int J Environ Res Public Health* 2019; 16: 3711.
- 545 34. Motl RW, Dishman RK, Trost SG, et al. Factorial validity and Invariance of
 546 Questionnaires Measuring Social-Cognitive Determinants of Physical Activity among
 547 Adolescent Girls. *Prev Med (Baltim)* 2000; 31: 584–594.
- Moore JB, Yin Z, Hanes J, et al. Measuring Enjoyment of Physical Activity in Children:
 Validation of the Physical Activity Enjoyment Scale. *J Appl Sport Psychol* 2009; 21: 116–
 129.

| 551 552 | 36. | Brysbaert M, Stevens M. Power Analysis and Effect Size in Mixed Effects Models: A Tutorial. <i>J Cogn</i> 2018; 1: 9. |
|--------------------------|-----|--|
| 553 | 37. | Cohen J. A power primer. Psychol Bull 1992; 112: 155–159. |
| 554 555 | 38. | AF H. Introduction to Mediation, Moderation, and Conditional Process Analysis: A Regression-Based Approach. New York, NY: Guilford Press, 2013. |
| 556 557 558 | 39. | Morales PF, Sánchez-López M, Moya-Martínez P, et al. Health-related quality of life, obesity, and fitness in schoolchildren: The Cuenca study. <i>Qual Life Res</i> 2013; 22: 1515–1523. |
| 559 560 561 | 40. | Evaristo OS, Moreira C, Lopes L, et al. Cardiorespiratory fitness and health-related quality of life in adolescents: A longitudinal analysis from the LabMed Physical Activity Study. <i>Am J Hum Biol</i> 2019; 31: e23304. |
| 562 563 564 | 41. | Castro-Piñero J, Perez-Bey A, Segura-Jiménez V, et al. Cardiorespiratory Fitness Cutoff Points for Early Detection of Present and Future Cardiovascular Risk in Children: A 2- Year Follow-up Study. <i>Mayo Clin Proc</i> 2017; 92: 1753–1762. |
| 565 566 567 | 42. | Kandola AA, Osborn DPJ, Stubbs B, et al. Individual and combined associations between cardiorespiratory fitness and grip strength with common mental disorders: a prospective cohort study in the UK Biobank. <i>BMC Med</i> 2020; 18: 1–11. |
| 568 569 570 571 | 43. | Lang JJ, Chaput JP, Longmuir PE, et al. Cardiorespiratory fitness is associated with physical literacy in a large sample of Canadian children aged 8 to 12 years 11 Medical and Health Sciences 1117 Public Health and Health Services. <i>BMC Public Health</i> 2018; 18: 1–13. |
| 572 573 574 | 44. | Eberline A, Judge LW, Walsh A, et al. Relationship of Enjoyment, Perceived Competence, and Cardiorespiratory Fitness to Physical Activity Levels of Elementary School Children. <i>Phys Educ</i> 2018; 75: 394–413. |
| 575 576 | 45. | Welk GJ. The youth physical activity promotion model: A conceptual bridge between theory and practice. <i>Quest</i> 1999; 51: 5–23. |
| 577 578 | 46. | Bandura A. Health promotion from the perspective of social cognitive theory. <i>Psychol Health</i> 2007; 13: 623–649. |
| 579 580 581 | 47. | Riiser K, Ommundsen Y, Småstuen MC, et al. The relationship between fitness and health- related quality of life and the mediating role of self-determined motivation in overweight adolescents. <i>Scand J Public Health</i> 2014; 42: 766–772. |
| | | |

582 48. Ryan RM, Deci EL. Self-determination theory and the facilitation of intrinsic motivation,

- social development, and well-being. *Am Psychol* 2000; 55: 68–78.
 Tomkinson GR, Kaster T, Dooley FL, et al. Temporal Trends in the Standing Broad Jump
 Performance of 10,940,801 Children and Adolescents Between 1960 and 2017. *Sport Med*2021; 51: 531–548.
- 587

588 Supplementary material

Supplementary table 1. Cross-sectional associations between cardiorespiratory fitness and HRQoL (n= 383).

| | Model 1 | | |
|---------------------------|---------|---------------|--------|
| | β | 95% CI | р |
| Intercept | 57.30 | 44.94 - 49.66 | <0.001 |
| Cardiorespiratory fitness | 0.09 | 0.04 - 0.16 | 0.002 |

Model 1: Unadjusted. Health related quality of life was measured using Kidscreen-10. Data are presented as standardized regression coefficient (β) and 95% confidence interval (CI). Statistically significant values are in bold.

589

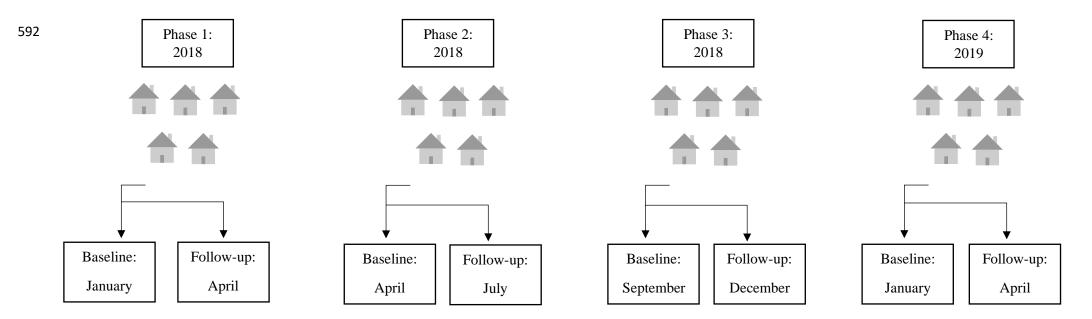
Supplementary table 2. Cross-sectional associations between cardiorespiratory fitness and HRQoL (n= 383).

| | | Model 1 | |
|---------------------------|-------|---------------|--------|
| | β | 95% CI | p |
| Intercept | 47.75 | 44.06 - 49.43 | <0.001 |
| Cardiorespiratory fitness | 0.11 | 0.03 - 0.18 | 0.004 |

Model 1: Unadjusted. Health related quality of life was measured using Kidscreen-10. Data are presented as standardized regression coefficient (β) and 95% confidence interval (CI). Statistically significant values are in bold.

590

591



Supplementary figure 1. Active West Lancs Programme phases of data collection.