RESEARCH ARTICLE





Analysis of parameters about useful life extension in 70 tools and methods related to eco-design and circular economy

Marta Royo¹ 💿 | Vicente Chulvi¹ 💿 | Elena Mulet¹ 💿 | Laura Ruiz-Pastor² 🗅

¹Department of Mechanical Engineering and Construction, Universitat Jaume I, Castelló de la Plana, Spain

²Faculty of Science and Technology, Free University of Bozen-Bolzano, Bolzano, Italy

Correspondence

Marta Royo, Department of Mechanical Engineering and Construction, Universitat Jaume I, 12071 Castelló de la Plana, Spain. Email: royo@uji.es

Editor Managing Review: Alexis Laurent

Funding information Universitat Jaume I, Grant/Award Number: UJI-A2019-10

Abstract

One of the approaches followed by the circular economy (CE) to achieve sustainability through design is product life extension. Extending the life of products to make them useful for as long as possible is a means to reduce waste production and materials consumption, as well as the related impacts. For designers, conceptualizing products in a way that allows them to be used for longer is a challenge, and assessing how well they extend their lifespan can be helpful when it comes to choosing the best proposal. In this paper, 70 tools and methods related to eco-design and circular economy are studied to determine how many of them consider parameters related to life extension and which can be applied in the early stages of design. The results of the analysis show that most of the existing tools and methods are applicable to developed products, and only a few of them take into account parameters related to extending the useful life. Of the 70 tools and methods, only 14 include some parameter related to life extension and are applicable to concepts. CE toolkit, Eco-design PILOT, CE Designer, Circularity Assessment tool, Circularity Potential Indicator and Circular Design Tools take into consideration eight or more parameters to assess life extension in concepts. This will help designers select the most appropriate and will indicate the need for more complete tools to consider useful life extension in the early stages of design and thus enhance the selection of more sustainable products.

KEYWORDS

circular economy, conceptual design, eco-design, industrial ecology, product design, useful life extension

1 | INTRODUCTION

In recent decades, taking the sustainability of products into account has become increasingly important. The linear model of extraction-productionuse-disposal and energy flow (often described as take-make-waste) is unsustainable (Frosch & Gallopoulos, 1989). In contrast, the circular economy (CE) provides an economic system with an alternative model of production and consumption (Beaulieu, 2015; Ellen MacArthur Foundation, 2015; Ellen MacArthur Foundation & McKinsey Center for Business & Environment, 2015) with multiple political implications (Cordella et al., 2019, 2020). The term CE appeared in the 1970s (Stahel & Reday-Mulvey, 1977) but it was not until 2013 that the Ellen MacArthur Foundation made it more popular. The concept of CE aims to minimize waste by facilitating recycling, remanufacturing, and reuse in order to maintain

This is an open access article under the terms of the Creative Commons Attribution-NonCommercial License, which permits use, distribution and reproduction in any medium, provided the original work is properly cited and is not used for commercial purposes.

© 2022 The Authors. Journal of Industrial Ecology published by Wiley Periodicals LLC on behalf of International Society for Industrial Ecology.

1

JOURNAL OF INDUSTRIAL ECOLOCY

the added value of products for as long as possible (Evans & Bocken, 2014). Recent studies have analyzed material efficiency and waste management strategies (Cordella, Alfieri, Sanfelix et al., 2020). The circular economy is considered an interesting and important approach to help reduce global sustainability stress (European Commission, 2015; Ellen MacArthur Foundation, 2013). Included in the concept of CE there is also a need to combine product and service design strategies in order to keep the function and value of products, components, and materials at their best possible level (Bocken et al., 2016). Hollander et al. (2017) considered the fundamental differences between concepts such as eco-design and circular design. The CE also seeks to maintain the economic and environmental value of materials for as long as possible. To this end, it considers extending the service life of manufactured products and reuse. In this way, waste is eliminated, as materials and products can be reused and recycled indefinitely. It proposes a redefinition of the useful life of the product and introduces new terms like previous resource and recovery horizon (Hollander et al., 2017).

Circular design focuses on three approaches (Bocken et al., 2016): design to slow loops, thereby extending the useful life of products and components; design to close loops, which aims to favor the circular flow of material; and narrowing loops by doing more with less. In addition, Blomsma et al. (2019) recently proposed different innovation strategies such as reinventing, rethinking and reconfiguring, recirculating and, finally, restoring, reducing, and avoiding (material and product).

The aim of slowing loops or prolonging or intensifying the extension of the useful life of products is to slow down the flow of resources in order to decrease the environmental impact and increase social and economic value (Box, 1983; Roy, 2000). For Mukherjee et al. (2017) the useful life of a product "is the duration of time period in which the items remain useful to the customer." Design to slow loops intends to reduce the use of resources by extending the period of use of products through design for long-life and product life extension. Design for product life extension, as considered in CE includes technical aspects of the product such as reuse, maintenance, repair, technical upgrading or their combination, in addition to emotional aspects like attachment and trust, and reliability and durability (Bocken et al., 2016).

There are multiple design strategies to slow loops (useful life extension), some of which may appear integrated depending on their definition. This study has used the classification put forward by Bakker, den Hollander et al. (2014), who proposed the following:

- Design for attachment and trust: designing products that generate strong emotional bonds so as to easily produce attachment with the user (emotional durability) (Chapman, 2015). For Bocken et al. (2016), it involves creating products that are desired, liked, or relied upon for a longer time.
- Design for reliability and durability: designing products with high resistance to wear and tear, which operate over a given period of time without failure (Bakker, den Hollander, et al., 2014; Van den Berg & Bakker, 2015). According to Cordella, Alfieri, Clemm et al. (2021) "the durability of a product can be limited for technical reasons (e.g., time, cycles, distance) and depends on the resistance of the product to loads and degradation mechanisms (reliability), and the ability to bring it back to a functional state (through repair) once a limiting state is reached."
- Design for ease of maintenance and repair: keeping the product in optimal condition by preserving and repairing its functional capabilities (maintenance) and restoring it to a good state after damage (repair) (Bakker, Wang, et al., 2014; Bocken et al., 2016).
- Design for upgradability and adaptability: designing the product so that even if conditions change it remains useful (Linton & Javaraman, 2005).
- · Design for standardization and compatibility: making it easy to exchange parts that can be adapted to different products (Bakker, den Hollander, et al., 2014).
- Design for dis- and reassembly: guaranteeing that products and parts can be easily removed and reassembled (Bakker, den Hollander, et al., 2014).

According to Murakami et al. (2010) "product life extension is the concept of a product's lifespan, which is defined as the period from product acquisition to discarding of the product by the final owner." There are different reasons to discard products prematurely (technical bugs, new functionalities, aligning with fashion trends, etc.) (European Environment Agency, 2017). Failure to adapt to the user's future needs are some of the causes (Royo et al., 2021; Van Nes & Cramer, 2005), if their design does not consider technical upgrades and performance (Linton & Jayaraman, 2005) or, finally, if the user discards them prematurely even though they work (Mugge et al., 2005, 2010; van Weelden et al., 2016).

Regarding the design process, conceptual design is one of the most important tasks in engineering product development (Wang et al., 2002). In this phase, abstract ideas are developed by using approximate representations (Takala, 1989). Potentially relevant ideas and concepts are generated and developed during the ideation phase (Briggs & Reinig, 2007). Bocken et al. (2011) defined eco-ideation as the stage in which ideas with high potential to reduce environmental impact are generated (Tyl et al., 2014). The integration of the circular economy in the early stages of the product design process is important; it is difficult to introduce modifications once resources, infrastructures, and activities have been committed to a given design (Bocken et al., 2014). According to Kulatunga et al. (2015) and Lewis and Gertsakis (2001), 80% of the environmental impact of a product is determined in the early stages of design. These early design decisions will allow the development of products aligned with circularity principles. On the other hand, according to Bovea and Pérez-Belis (2012), there are two key factors that are needed to achieve sustainable design: the integration of environmental aspects early in the design process, and a multi-criteria approach to balance environmental and other traditional requirements (cost, safety, functionality, etc.). Moreover, Aguiar et al. (2022) analyzed the circular design strategies used throughout the literature, as well as the main barriers to their adoption, indicating that most articles on circular product design focus on the planning and concept development phases of the new product development process. Environmental concerns are systematically introduced during product design and development through



(https://onlinelibrary.wiley.com/terms-and-conditions) on Wiley Online Library for rules of use; OA articles are governed by the applicable Creative Commons License

eco-design (AENOR, 2003). Since the 1990s, companies have been trying to reduce the environmental impacts of products throughout their life cycle by integrating environmental considerations into product design (eco-design and design for the environment) (De Pauw et al., 2014; Stevels, 2007). Eco-design looks at key factors to meet environmental sustainability requirements in the most efficient and appropriate way possible (Tukker et al., 2001). Tischner et al. (2000) considered eco-design to mean environmentally aware product development, included within the concept of sustainable design. Important strategies that facilitate including the principles of the CE in product design can be applied based on eco-design. In the industrial field, eco-design considers and integrates environmental aspects in the product development process (ISO, 2011) by applying strategies designed to reduce the negative environmental impact throughout the product life cycle phases (Rossi et al., 2016). Product design strategies to slow resource loops include design for long-life products and design for product life extension, which are also eco-design strategies (Holt & Barnes, 2010).

The interest in this topic has driven the development of a large number of eco-design tools and methods to facilitate the integration of environmental aspects into the product development process (Baumann et al., 2002; Byggeth & Hochschorner, 2006) and to assist designers with their tasks (Ritzén, 2000). These tools are a systematic means to address environmental issues during the product development process (Baumann et al., 2002).

There are studies that look at different aspects of eco-design tools. For example, Tyl et al. (2014) conducted a comparative study of tools and methods focused on the eco-design process. Byggeth and Hochschorner (2006) compared 15 tools by analyzing their purpose, environmental perspective, type of outcome, and whether the tool allows evaluation of the results obtained. Rossi et al. (2016) and Rousseaux et al. (2017) studied the barriers that limit the effective implementation of tools in companies. Bovea and Pérez-Belis (2012) reviewed and classified tools that assess environmental product requirements and facilitate their integration into the design process.

From a CE perspective, there are no standardized methods to measure circularity in products (European Environment Agency, 2016) or approaches to assess the circular economy aspects of products (Cordella et al., 2018, 2021), although there are different metrics to assess how circular a product is or the potential to improve circularity (Lindgreen et al., 2020; Mesa et al., 2018; Parchomenko et al., 2019; Ruiz-Pastor et al., 2019; Saidani et al., 2019; Vinante et al., 2021). Pigosso et al. (2015) indicated that there is a growing interest in the development of eco-design tools and methods. In a recent analysis Schäfer and Löwer (2020) noted that the pressure on companies to adopt eco-design is also growing. Furthermore, there is the intention to generate tools for the early stages of the product development process (Jeswiet & Hauschild, 2005) and tools for industrial designers (Lindahl & Ekermann, 2013), among others.

Previous studies that analyzed the applicability of circularity measurement metrics in the conceptual phase of product design pointed out that the application of tools is based on an estimation of results that are not precise. These could be, for example, the weight and cost requirements, which are difficult to know in the initial phases of design (Ruiz-Pastor et al., 2019). These tools consider different aspects of circularity strategies. Nonetheless, they fail to take into account specifically how to improve the product life extension. For Bakker, Wang et al. (2014), product life extension could help to solve one of the major problems of the last decade in industrialized societies, which is the increase in material production and waste due to the decreasing shelf life of products (Huisman et al., 2012) and the high environmental impact of material production and processing (Allwood et al., 2011).

The main objective of this work is to study whether tools and methods are applicable in the initial phases of design and how they are applied, in terms of useful life extension, in order to help reduce this gap in the specific measurement of product life extension. To this end, the study analyzes how many parameters related to the extension of useful life they consider, how they are applied, and the type of result obtained. This will help designers to select, in the conceptual phase, the most appropriate tool or method to assess or to compare the life extension in different proposals. This will allow them to know which conceptual proposal best optimizes the lifespan in an accurate way, so that the future product will be developed with the longest possible lifespan. On the other hand, it will also serve to test whether current tools and methods consider design strategies for life extension in the same way and what needs to be improved. In addition, this study is a first insight into the development of a tool that would evaluate or compare the ideas generated for extending the useful life in the conceptual phases of design.

2 | METHODOLOGY

The desk research carried out is divided into two parts. The first presents an analysis of 70 tools and methods related to eco-design and circular economy to determine whether they take life extension into account and whether they are applicable for assessing concepts. The second part consists of a detailed analysis of what life extension strategies are considered by the tools that can be applied to design concepts.

2.1 | Part one: Analysis of tools and methods related to eco-design and circular economy

First, 70 tools and methods related to eco-design and circular economy were selected from the compilations presented by Bovea and Pérez-Belis (2012), together with the results of a search for more recent tools and methods (from 2012 onward). The search was structured using two different

TABLE 1 List of keywords used to identify the literature review

IOURNAL OF

INDUSTRIAL ECOLOCY



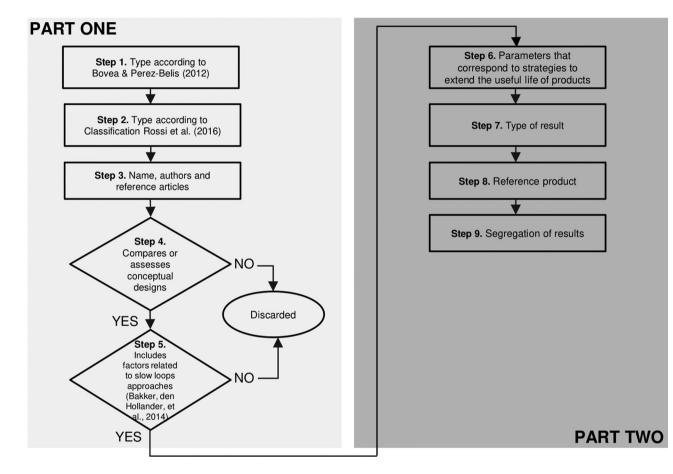


FIGURE 1 Methodology applied for the classification of methods and tools related to eco-design and circular economy

sets of keywords. The words "ecodesign," "eco-design," "circularity," and "circular economy" were related to different terms as shown in Table 1. Tools or methods published in 2012 or later were selected as search criteria. Among the results, all those presenting a clearly differentiated tool or method were selected. Regarding the circularity indicators (c-indicators), the study by Saidani et al. (2019) was taken into account. In this study they selected the Circular Economy Toolkit (CET) (Bocken & Evans, 2013), Circular Economy Indicator Prototype (CEIP) (Cayzer et al., 2017), and Circularity Potential Indicator (CIP) (Saidani et al., 2017a, 2017b) to evaluate circularity potential improvement during design and development processes.

The following information was identified and analyzed for each of them, with the step indicated in brackets following the scheme in Figure 1:

Step 1. They are classified by type by identifying them according to the taxonomy of Bovea and Pérez-Belis (2012) as tools or methods.
 In the opinion of Jarzabkowski and Kaplan (2015) a tool is "a generic name for frameworks, concepts, models, or methods." A tool could include methods or frameworks, indicators and data, software, and web tools, which are used to help solve a problem. They offer models of causal structures, provide spaces for collecting data, and establish decision rules for selecting among alternatives, according to March (2006). The word

"eco-design tool" refers to "any systematic means for dealing with environmental issues during the product development process" (Baumann et al., 2002). Eco-design tools make it possible to define a common language and structure, and make the objectives visible to the different actors (Åkermark, 2003). According to Ritzen (2000, p. 10), "the main point is that eco-design tools are supposed to assist designers in their daily tasks, being 'artifacts that support product developers with certain considerations or tasks, typically arranged in software or written guidelines."

The concept of methodology refers to the procedures and prescriptions a practitioner must follow to achieve a certain goal with chronological steps (Pahl et al., 2007). Within this framework, tools can be seen as a system of techniques associated with a method, as well as a way of achieving objectives (Vallet et al., 2009).

For this study, a method will be considered a more global process that helps to analyze or understand a problem, while a tool will be understood as an instrument that helps or assists the researcher in a certain activity. These criteria have been applied for all other tools and methods that are not classified in their taxonomy.

Step 2. Classification as a typology, into the following types according to Rossi et al. (2016): Life Cycle Assessment (LCA) (ISO, 2006) and Computer Aided Design (CAD) Integrated tools, which quantify the environmental performance of a product or service over its entire life cycle (Marosky et al., 2007); Diagram tools, which quantify environmental performances through more qualitative assessments; Checklists and guide-lines, which consider the characteristics of the design, serve as a guide for designers when it comes to choosing the best solution and Design for X approaches (Huang, 1996). The latter optimize specific product requirements by focusing on a specific design goal. There are also methods that assist eco-design through a structured framework. These are, according to their main aim: methods for supporting the company's eco-design implementation and generation of eco innovation (Le Pochat et al., 2007); methods for integrating different existing tools, methods for implementing the entire life cycle and user-centered design for sustainability methods.

The tools not covered in the study by Rossi et al. (2016) have been classified in each of the typologies according to their similarity to the characteristics of the tools.

- Step 3. Name, authors, and references. The full name of the tool or method, author(s), related publications, and links to the tool or method are identified.
- Step 4. Possibility of comparing or assessing conceptual designs. Conceptual designs are considered to be numerous product alternatives that
 meet the given functional requirements obtained in the conceptual design phase (Diaz et al., 2021). Conceptual designs are obtained in early
 design phases, where the description of the future product is abstract and no information on the final product attributes that determine its
 future environmental impact and life cycle properties is available (Dewulf et al., 2005; Lindahl, 2005).

If it is not possible to compare or assess conceptual design, then the tool or methodology is discarded. The cases in which it is not possible to compare or evaluate concepts are as follows:

- The method or tool is designed to be used on final or preliminary designs only (design phases in which the characteristics of the sketch or idea obtained in the conceptual phase are defined), as it requires data that are only known when the product is defined at a preliminary or detailed level (e.g., if the parameter considers the specific or estimated quantity and type of material used in the product design). Although other types of rapid analyses exist, such as Streamlined Life Cycle Analysis (SLCA) (Bennett & Graedel, 2000), no methods or tools that perform estimation have been considered in this study.
- The method or tool helps to obtain other environmental issues not related to lifespan extension, but it does not evaluate or compare designs. This occurs only if it considers how well an idea or product performs environmentally but does not offer any help or guidance on assessing or comparing it with others. This is the case for checklists that only take into account the fact that the design uses materials and components correctly, but does not allow for the comparison or evaluation of solutions.
- If it only supports the generation of innovative solutions, that is, if it helps to generate new creative ideas, but does not consider any comparison or assessment.
- Step 5. Parameters related to design strategies to extend the useful life. A parameter is defined as each of the variables considered by the tool or method to evaluate some aspect. For each parameter, an analysis is performed to determine whether it corresponds to design strategies to lengthen or extend the lifespan as defined by Bakker, den Hollander et al. (2014). The possible options in this case are shown in Table 2:

2.2 | Part 2: Analysis of tools and methods related to eco-design and circular economy that consider life extension and allow for the comparison and assessment of concepts

The tools and methods that have at least one parameter for extending the useful life and that allow for assessment of the conceptual design proposals were investigated in the second part of the research, while also analyzing the following aspects (Figure 1):

- Step 6. Type of design strategies to extend the useful life. All parameters that correspond to design strategies to lengthen or extend the useful life are categorized according to the classification of Bakker, den Hollander et al. (2014), following this coding:
 - S1. Design for attachment and trust

TABLE 2 Criteria for classifying tools and methods in steps 4 and 5 (Bakker, den Hollander, et al., 2014)

| Possibility of comp | aring or assessing conceptual designs (step 4) | |
|----------------------------|--|---|
| Metric | Definition | Criteria |
| NO | When it is not possible to compare concepts | If the tool or method is designed only to be used in final or preliminary designs, data are required that are only known when the product is defined at a preliminary or detailed level. It helps to obtain other environmental issues, but it does not evaluate or compare designs. It only supports the generation of innovative solutions. |
| YES | When it is possible to compare concepts | If the tool or method does not consider any of the above. |
| If it considers para | neters related to design strategies to extend the useful life (| (step 5) |
| Metric | Definition | Criteria |
| YES | When it contains parameters related to design strategies to extend useful life | If any parameter of the tool or method considers any of the design approaches in order to slow loops: Design for attachment and trust Design for reliability and durability Design for ease of maintenance and repair Design for upgradability and adaptability Design for standardization and compatibility Design for dis- and reassembly |
| NO | When it does not contain parameters related to design strategies to extend useful life | If the tool or method does not consider any of the above. |
| IT ALLOWS USER INPUT | If the parameters are entered by the user | If the criterion is not intrinsic to the tool or method but allows the designer to include it as a design requirement. |
| YES* | It considers parameters, but in a different way from the YES section | If extending the useful life is considered, but by means of an overall factor estimated by the designer. |

• S2. Design for reliability and durability

[€] WILEY

JOURNAL OF

INDUSTRIAL ECOLOC

- S3. Design for ease of maintenance and repair
- S4. Design for upgradability and adaptability
- S5. Design for standardization and compatibility
- S6. Design for dis- and reassembly

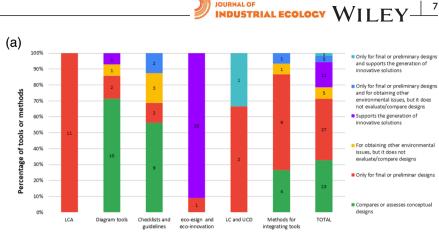
For instance, in the Ten Golden Rules method, which is of the "Checklist and guidelines" type, one of the parameters considered is RULE 3: "Use structural features and high quality materials to minimize weight in products if such choices do not interfere with necessary flexibility, impact strength or other functional priorities" (Luttropp & Lagerstedt, 2006, p. 1401). This parameter would be related to strategy "S2. Design for durability and reliability" because material minimization is dependent on the reliability and safety of the product (Grujicic et al., 2010). Furthermore, a parameter can also contain several strategies; for example, in the CE Designer tool, the parameter "Easy replacement of components" is related to S3. Design for ease of maintenance and repair, and S4. Design for upgradability and adaptability. This same identification was carried out for all the parameters of the tools and methods studied in the second phase.

- Step 7. Type of result. Whether the result obtained by the tool or method is qualitative or quantitative.
- Step 8. Reference product. Whether or not the tool or method uses a reference product for assessment or comparison purposes. "No comparison" must be ticked if no reference product is used, "Absolute comparison" if both the product under study and the reference product are assessed, and "Relative comparison" if the assessment of the product is performed in relation to the reference product.
- Step 9. The way in which the results are grouped. An assessment was carried out to determine whether the results obtained by applying the tool or method are presented separately (segregated) or whether they are grouped in a joint assessment (not segregated).

3 | RESULTS AND DISCUSSION

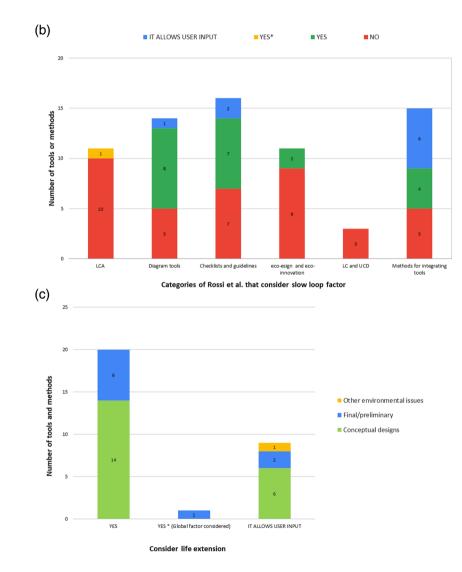
The following section shows the results corresponding to each of the two phases of analysis described above, respectively.

FIGURE 2 (a) Percentage of tools or methods according to the categories of Rossi et al. (2018) that can be applied to conceptual designs. (b) Number of tools according to the slow loop factors they consider per category (in absolute values). (c) Summary of tools and methods that consider extending the useful life according to whether or not they can be applied to conceptual designs. The underlying data for this figure can be found in Supporting Information S1.



JOURNAL OF

Categories of Rossi et al. that can be applied to conceptual designs



3.1 | Classification of tools and methods related to eco-design and circular economy

Table 3 shows the 70 tools and methods analyzed in the study and the results obtained from the analysis of parameters. The results indicate that only 14 of the 70 tools and methods allow concepts to be assessed while considering criteria for extending the lifespan of products without the designer including it as a requirement.

Only 30% of the tools and methods analyzed allow comparison or assessment of conceptual designs (Figure 2a). Furthermore, these correspond to the categories (Section 2.1) of Diagram tools, Checklist and guidelines, and Methods for integrating tools. The Checklists and guidelines category contains the highest percentage of tools and methods (23%), followed by Methods for integrating tools (21%) and, finally, LCA and Methods for

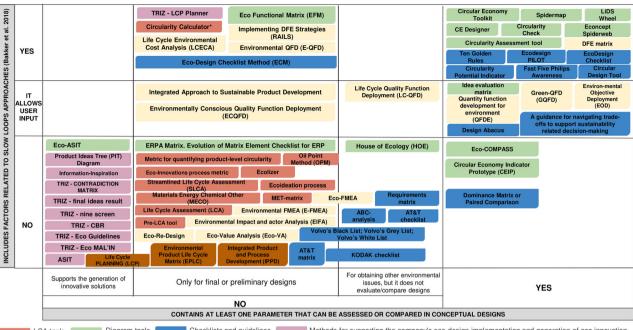
| مر |
|-------------|
| e stu |
| fthe |
| d for |
| lere |
| nsid |
| ls cons |
| toc |
| and |
| hods |
| neth |
| uları |
| 2 |
| n and ci |
| 0.0 |
| -desi |
| t of eco-de |
| |
| Lis |
| LE 3 |
| ABL |
| Ţ |

| Includes factors related to slow loops approaches (Bakker, Den Hollander, et al., 2014) | NO | NO | NO | NO | NO | NO | NO | NO | NO | NO | YES* | YES | YES | YES | IT ALLOWS USER INPUT | YES | YES | NO | NO | NO | NO | YES | NO | YES | YES | YES | YES | Cit. | NO. | 00 | NO | YES | YES | 0N NO | NO |
|--|--|-----------------------------------|--------------------------------|----------------------|---|--|-----------------------------|---------------------|---|--|--|--------------------------|--------------------|------------------------------|-------------------------------------|---------------------------|-----------------------------|------------------------|--|------------------------|---------------|------------------------|--|--------------------------|--|------------------------------|---|--------------|-------------------------------|-----------------|--------------------|-----------------------------|-----------------------------------|--|--|
| Shopports the generation of solutions | | | | | | | | | | | | | | | | | | | | | Х | | | | | | | | | | | | | | |
| For obtaining officer environmental issues, but it does not evaluate / compare designs | | | | | | | | | | | | | | | | | | Х | | | | | | | | | | | v ; | X | X | | | , | X |
| Only for final or Preliminary designs | x | Х | Х | Х | X | x | X | Х | X | x | x | | | | | | Х | | Х | | | | | | | | | | | | Х | | X | X | x |
| Compares or assesses corceptual designs | NO | NO | NO | NO | ON | NO | NO | NO | ON | NO | NO | YES | YES | YES | YES | YES | NO | NO | NO | YES | NO | YES | YES | YES | YES | YES | YES | N. | 00 | 00 | NO | YES | ON | 0N ON | NU |
| Authors and reference articles | Linder et al. (2017) | http://www.ecolizer.be/design/new | López-Fomiés et al. (2017) | Bocken et al. (2012) | Bennett & Graedel (2000) | Bey, Lenau, and Larsen (1999), Lenau & Bey (2001), Bey (2000) | ISO 14006 (2006) | Tolle et al. (1994) | Wenzel et al. (2000) ; Pommer et al. (2001) | Brezet & van Hemel (1997); Byggeth & Hochschomer (2006) | Foundation & Granta Design (2015) http://www.circularitycalculator.com/ | Evans & Bocken (2014) | CE Designer (2019) | Van den Berg & Bakker (2015) | www.sinndesignproject.eu | Brezet & van Hemel (1997) | Bhamra & Hon (2004) | Halog et al. (2001) | Graedel (1998); Graedel & Allenby (1996, 1998) | Fussler & James (1996) | Turner (2009) | Tischner et al. (2000) | Cayzer et al. (2017) | Circularity Check (2019) | Technical University of Denmark (2020) | Luttropp & Lagerstedt (2006) | Wimmer & Züst (2003) <u>http://pilot.eco-</u> design.at/pilot/ONLINE/ESPANOL/PDS/DETAI | LS//12A.H.IM | Neoletan et al. (1992) | Keoleian (1996) | Betz & Vogl (1996) | Meinders (1997) | Winner (1999) | Graedel (1998); Graedel & Allenby (1996, 1998) | Nordkil (1998b, 1998a, 1998c) |
| Name | Metric for quantifying the level of circularity of a product (CPM) | Ecolizer | Eco-innovations process metric | Eco-ideation process | Streamlined Life Cycle Assessment (SLCA) | Oil Point Method (OPM) | Life Cycle Assessment (LCA) | Pre-LCA tool | Materials Energy Chemicals Other (MECO) | MET-matrix | Circularity Calculator (evolution of MCI) | Circular Economy Toolkit | CE Designer | Spidermap | Idea Evaluation Matrix (SInnDesign) | LiDS Wheel | Eco Functional Matrix (EFM) | House of Ecology (HOE) | ERPA Matrix | Eco-COMPASS | Eco-ASIT | Econcept Spiderweb | Circular Economy Indicator Prototype (CEIP) | Circularity Check | Circularity Assessment tool | Ten Golden Rules | Eco-design PILOT | 2 | | AI&I checklist | KODAK checklist | Fast Five Philips Awareness | Eco-Design Checklist Method (ECM) | | Volvo's Black List; Volvo's Grey List; |
| Type according to Rossi et al. (2016) | | | | | S | 1001 | v⊃' | T | | | | | | | | s | 00 |) W | 613 | si(| 1 | | | | | | sənilət | oiu | 3 p | uß | s18 | лıя | әәц | Э | |
| Type according to Bovea & Perez- Belis (2012) | tool | tool | tool | tool | method | method | tool | method | tool | method | method | tool | tool | tool | tool | tool | tool | tool | method | tool | tool | tool | tool | tool | tool | method | method | | 1001 | method | method | method | method | tool | tool |
| °Z | - | 2 | 3 | 4 | ŝ | 9 | 7 | æ | 6 | 10 | п | 12 | 13 | 14 | 15 | 16 | 17 | 18 | 19 | 20 | 21 | 22 | 23 | 24 | 25 | 26 | 27 | 0. | 07 | 29 | 30 | 31 | 32 | 33 | 34 |

ROYO ET AL.

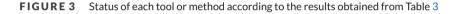
| | | -1 | -1- | — | | | | | | 1 | 1 | , | | | | - | 1 | 1 1 | | 1 | 1 | 1 | , , , | | | | | | I. | 1 | 1 | 1 | | | | 7 |
|--|--|--|--|---|-------------------|----------------------|--|---|---|--|-------------------------|----------------------------|--------------------------|-------------------|---|------------------|-----------------|-------------------------|---|--|---------------------------|--|---------------------------|----------------------|---|-----------------------|---|---|--|--|--|------------------------------|---------------------|--|------------------------------|-----------------------|
| Includes factors related to slow (Bakker, Den Hollander, et al., 2014) | | 0N N | VFS | IT ALLOWS | USER INPUT | YES | YES | IT ALLOWS USER INPUT | NO | NO | NO | NO | NO | 0N NO | ON | YES | NO | YES | ON | ON | NO | IT ALLOWS USER INPUT | YES | YES | IT ALLOWS | USER INPUT | IT ALLOWS USER INPUT | IT ALLOWS USER INPUT | IT ALLOWS USER INPUT | IT ALLOWS USER INPUT | YES | NO | NO | NO | ON | 24 |
| shi stroqquZ ganarionog snoitisonog snoitios svitsvonni | | | | | | | | | Х | х | x | Х | X | X | v | v | x | Х | | | х | | | | | | | | | | | | | | | |
| For obtaining officer environmental issues, but it does not evaluate / compare designs | ; | x | | | | | | | | | | | | | | | | | | | | | | | | | | | | x | | | | | | v |
| Only for final or Preliminary designs | | | | | | | | | | | | | | | | Х | | | Х | x | х | | X | | × ; | x | | | x | | Х | x | х | X | X | v |
| Compares or sesses conceptual designs | 0 | NO | YES | 671 | YES | YES | YES | YES | NO | NO | NO | NO | NO | 00 | ON ON | ON | NO | NO | ON | ON | NO | YES | NO | YES | ON C | NU | YES | YES | NO | NO | NO | NO | NO | NO | 0N | NU |
| Authors and reference articles | 1. 1. 1. 1. 1. 1. 1. 1. 1. 1. 1. 1. 1. 1 | Tischner et al. (2000); Lehmann (1993) | Tischner et al. (2000) Tischner et al. (2000) | Bhamra & Lofthouse (2007); Lofthouse (2004) | | Moreno et al. (2016) | Saidani et al. (2017b, a) | Kravchenko et al. (2020) | Jones et al. (2001); Eckert et al. (2000) | http://www.asit.info Turner (2009); Horowitz (1999) | Lofthouse (2004) | Chen & Liu (2003) | | U'Hare (2010) | Talig & Clieft (2011) Decentrativit & Ducco (2000) | Kobavashi (2006) | Samet (2010) | Konietzko et al. (2020) | Gertsakis (1997) | Grüner & Birkhofer (1999) | Kobayashi (2006) | Masui et al. (2003) | Davidsson (1998) | Johnson & Gay (1995) | Hemel (1993) | Hanssen et al. (1996) | Bovea & Wang (2005); Cristofari et al. (1996); Dong et al. (2003); Mehta & Wang (2001); Zhang et al. (1999) | Karlsson (1997) | Vinodh & Rathod (2010) | Ernzer & Birkhofer (2005) | Senthil Kumaran et al. (2001) | Oberender & Birkhofer (2004) | Bovea & Wang (2005) | Stanford University (1995) | Nielsson et al. (1998) | Danmerm et al. (1996) |
| Name | Volvo's White List | ABC-analysis Dominance Metric or Boired Competition | Frondesion Checklist | | Design Abacus | Circular Design Tool | Circularity Potential Indicator (CPI) A guidance for navigating trade-offs to | r gurdance to the same and the second second support sustainability related decision- making | Product Ideas Tree (PIT) Diagram | ASIT | Information-Inspiration | TRIZ- CONTRADICTION MATRIX | TRIZ- final ideas Result | I KLZ-nine screen | TDI7 Eco. Guidelinee | TRIZ-LCP Planner | TRIZ-Eco-MAL'IN | Circularity Deck | Environmental Product Life Cycle Matrix (EPLC) | Integrated Product and Process Development (IPPD) | Life Cycle PLANNING (LCP) | Quality function development for environment (OFDE) | Environmental QFD (E-QFD) | DFE matrix | Implementing DFE Strategies (KAILS) Integrated Approach to Sustainable | Product Development | Green-QFD (GQFD) | Environmental Objective Deployment (EOD) | Environmentally Conscious Quality Function Denlovment (ECOFD) | Life Cycle Quality Function Deployment (LC-QFD) | Life Cycle Environmental Cost Analysis | Eco-Value Analysis (Eco-VA) | Eco-Re-Design | Environmental Impact and Factor Analysis (EIFA) | Environmental FMEA (E-FMEA), | ECO-FIVIE/A |
| Type according to Rossi et al. (2016) | | | | | | | | | | eratio | uəz isə | pu p-o: | oə s | oite Vu | adu adu | шә 105 | | Ĩ |) for LC 101 | sthods lemen I UCD I UCD I UCD | qmi 9AJ bns | | | slo | 001 g | ups | ixə tuər | əîfib | guits: | ıgətni | s for | роц | ţэΜ | | | |
| Type according to Bovea & Perez- Belis (2012) | | tool | tool | 1001 | 1001 | tool | tool | tool | tool | tool | tool | tool | tool | 1001 | 1001 | tool | tool | tool | method | method | method | tool | tool | tool | 1001 | tool | tool | tool | tool | tool | tool | tool | tool | tool | tool | 1001 |
| °Z | | 35 | 30 | 10 | 96 | 39 | 40 | 41 | 42 | 43 | 44 | 45 | 46 | 47 | 40 | 205 | 51 | 52 | 53 | 54 | 55 | 56 | 57 | 58 | 60 | 00 | 61 | 62 | 63 | 64 | 65 | 99 | 67 | 68 | 69 | ۸ <i>۱</i> |

15309290, 0, Downloaded from https://onlinelibrary.wiley.com/doi/10.1111/jiec.13378 by Consorci De Serveis, Wiley Online Library on [14/02/2023]. See the Terms and Conditions (https://onlinelibrary.wiley.com/terms-and-conditions) on Wiley Online Library for rules of use; OA articles are governed by the applicable Creative Commons License



LCA tools Diagram tools Checklists and guidelines Methods for supporting the company's eco-design implementation and generation of eco innovation Methods for implementing the entire life cycle and user centered design for sustainability Methods for integrating different existing tools

*Extending the useful life is considered, but by means of an overall factor estimated by the designer.



supporting the implementation of the company's eco-design and generation of eco innovation, with 16%. Of all the tools and methods analyzed, 38% require final or preliminary designs in order to be able to assess or compare proposals.

Figure 2b shows the number of tools and methods that consider at least one parameter corresponding to design strategies in order to lengthen or extend the useful life according to the type of method or tool. Twenty-one of them contain at least one parameter related to extending useful life, as can be seen, although there is one that allows it by means of a global factor estimated by the designer (Circularity Calculator). Nine other parameters include the possibility of their being incorporated as a design requirement, thereby making a total of 30 methods or tools out of the 70 analyzed. None of the 21 that allow assessment of at least one parameter related to extending the useful life follow the line of LCA and life-cycle and user-centered design. The four categories that have tools and methods that consider extending the lifespan are Diagram tools, with eight, and Checklist and guidelines, with seven, followed by the category Methods for integrating tools with four and, finally, Eco-design and eco-innovation with two.

Finally, an analysis of the tools that consider life extension showed that only 14 of the 30 tools or methods allow its application to conceptual designs (Figure 2c). There are also three tools that, while allowing evaluation or comparison of conceptual designs, do not have any life extension parameters, although they could be included by the rater.

Lastly, Figure 3 shows the 70 tools and methods according to the two main criteria studied: the possibility of comparing or assessing concepts (horizontal axis) and the presence of parameters to lengthen or extend the useful life (vertical axis). This graph facilitates the selection of eco-design methods or tools for evaluating different concepts by taking into account the extension of the lifespan according to Bakker, den Hollander et al. (2014). The results show that no eco-design tools or methods help in the generation of ideas and also contain at least one parameter to lengthen or extend the useful life. As for the tools and methods that do allow the assessment or comparison of concepts, there are three that do not consider any parameter to lengthen or extend the useful life (Eco-COMPASS, CEIP, and Dominance Matrix or Paired Comparison). Idea evaluation matrix, Green-QFD, Design Abacus, quality function development for environment (QFDE), A guidance for navigating trade-offs to support sustainability related decision-making, and Environmental Objective Deployment are the six that only consider it if included by the rater (when the criterion is not intrinsic to the tool or method) and 14 do consider it. Of the 14 tools, 7 belong to the Diagram tools category (CET, Spidermap, CE Designer, LiDS Wheel, Circularity Check, Circularity Assessment tool, and Econcept Spiderweb), another 6 are in Checklist and guidelines (Eco-design PILOT, Ten Golden Rules, Fast Five Philips Awareness, Circular Design Tool, CIP, and Eco-Design Checklist) and the DFE matrix is included in Methods for integrating different existing tools.

3.2 Selection of methods and tools that consider extending the useful life of products

Table 4 shows the 14 tools selected from Figure 3 organized according to the classification of Rossi et al. (2016) and analyzed according to the information described in the methodology. The most relevant information is found in the section Parameters, which describes strategies to extend

ROYO ET AL.

| | esults | NOT SEG- REGATED | | • (Continues) |
|--|------------------------|--|---|--|
| | Segregation of results | SEGREGATED | • | |
| | | DOES NOT COMPARE | • | |
| | luct | RELATIVE COMPARI- SON | | |
| | Reference product | ABSOLUTE COMPARISON | | • |
| e concepts | ult | QUALITA- TIVE | • | |
| or compare | Type of result | QUANTI- TATIVE | - | • |
| l life extension and help to evaluate or compare concepts | | Parameters that correspond to strategies to extend the useful life of products | S2. Product failures are frequent S2. Product has a very long lifetime S3. Cost to repair is small in comparison to the product cost S3. Suitable maintenance/repair service already offered (could include repair, servicing, spare parts, diagnostics, technical support, installation, and warranty) S3. Easy to access internal workings S3. Simple workings, easy to understand S3. Components, connectors, modules, or leads are standardized S3. Easy to find fault | S1. Strong product-user relation S2. Durable and wear resistant materials and components S1. Timeless and customized design S2. Reliability S1. User-friendliness. The design of simple to use products results in their proper use and therefore S3. S4. Easy replacement of component S4. Use of modular solutions S3. S4. Simplified product architecture S3. S4. Simplified product architecture S6. Choice of tools needed for dis- and connecting elements S6. Standard connection elements |
| onsider useful | | Authors | www. circular economy toolkit. org; Evans and Bocken (2014) | https://www. katche.eu/ knowledge- platform/ tools-and- training- materials/ katch_e- tools/ce- designer/ |
| ethods that co | | Name | Circular Economy Toolkit | CE Designer |
| Summary of tools and methods that consider useful life extension | : | Type according to classification by Rossi et al. (2016) | Diagram tools | |
| TABLE 4 Su | | No. Type | 12 TOOLS | 51 |

TABLE 4 (Continued)

| | _ | VVIL | | | | | |
|-------------|------------------------|--|---|---|--|--|-------------|
| | results | NOT SEG- REGATED | | | | | (Continues) |
| | Segregation of results | SEGREGATED | • | • | • | • | |
| | | DOES NOT COMPARE | | | | • | |
| | uct | RELATIVE COMPARI- SON | | | | | |
| | Reference product | ABSOLUTE COMPARISON | • | • | • | | |
| | It | QUALITA- TIVE | • | • | • | | |
| | Type of result | QUANTI- TATIVE | | | | • | |
| | | Parameters that correspond to strategies to extend the useful life of products | S4. Future proof (timeless design/adaptable/ durable/roadmap fit) S3. Maintenance (lifetime prognostics/repair and upgrade/easy cleaning/difficult to service) S6. Disassembly (quick/easy/limited use and diversity of fasteners and tools/difficult) | S2. Reliability and durability S3. Easy to maintain and repair S4. Modular product structure S1. Classic design S1. User taking care of product | S2. Longevity (longer lifetime) | S2. S3. S6. S4. S1 Has the product or service been redesigned for prolonged product lifetime and/or improved functionality? (For improved product lifetime by quality, or for functionality/for improved ease of maintenance/for improve ease of repairs [easy access to the usage status, internal working and identification of the product, simple workings, easy to understand]/ product upgrading/ increase emotional attachment) S2. What increase in product lifetime and/or functionality have you and/or functionality have you and/or repair of the maintenance and/or facilitate maintenance and/or facilitate | • |
| | | Parameter strategies products | ι το | | S2. Longev | S2. S3, S6, S4, S1 service been r prolonged pro improved function improved proto or for function ease of repair. usage status, i identification workings, easy product upgra emotional att. S2. What increa: and/or functio and/or functio and/or functio achieved? S2. Is your product over t top of fris, all connectors, m standardized) | |
| | | Authors | Van den Berg and Bakker (2015) | Brezet and van Hemel (1997) | Tischner et al. (2000), Kleiber (2011) | Circularity Check (2019) | |
| | | Name | Spidermap | LiDS Wheel Brezet and van Hern (1997) | Eco- concept Spider- web | Check | |
| (Continued) | : ; | Type according to classification by Rossi et al. (2016) | | | | | |
| IABLE 4 | | No. Type | 14 | 16 | 22 | 24 | |

| TABLE 4 (Continued) | intinued) | | | | | | | | | | |
|---------------------|---|--|--|--|-------------------|------------------|------------------------|-----------------------------|---------------------|------------------------|---------------------|
| | | | | | Type of result | L | Reference product | uct | | Segregation of results | sults |
| No. Type | Type according to classification by Rossi et al. (2016) | Name | Authors | Parameters that correspond to strategies to extend the useful life of products | QUANTI- TATIVE | QUALITA- TIVE | ABSOLUTE COMPARISON | RELATIVE COMPARI- SON | DOES NOT COMPARE | SEGREGATED | NOT SEG- REGATED |
| 55 | | Circularity Assess- ment tool | Technical University of Denmark (2020) | S2. Focus mainly on functionality and quality performance S2. Think about activity supports in the operational stage S3. Make it easy to inspect the product and components S3. Make it easy to clean the product and components S3. Make it easy to clean the product and components S3. Make it easy to clean the product ocmponents easily accessible S3. Make it easy to dismantle the product nondestructively S5. Design standardized components across different products and models S5. Design standardized tools required across different products and models S5. Design standardized tools required across different products and models S5. Make spare parts and exchanging components easily available S6. Use joints and connectors that can be easily opened and closed multiple times | • | • | • | | | • | (Continues) |
| | | | | | | | | | | | |

| (Continued) |
|-------------|
| 4 |
| щ |
| Ы |
| ΤA |

| (Cont | (Continued) | | | | ł | | | | | | |
|---------|---------------------|------------------------|-------------|---|----------------|------|-------------------|----------|---------|------------------------|----------|
| | : | | | | Type of result | | Reference product | uct | | Segregation of results | results |
| | Type according to | | | Parameters that correspond to | OLIANTIC | | | RELATIVE | DOESNOT | | NOT CEC. |
| | Rossi et al. (2016) | Name | Authors | products | TATIVE | TIVE | COMPARISON | | COMPARE | SEGREGATED | |
| METHODS | Checklists and | Ten Golden Luttron and | luttron and | 52 RULE 3 Use structural features and | | | | | | • | |
| | guidelines | Rules | Lagerstedt | high-quality materials to minimize | |) | | |) |) | |
| | | | (2006) | weight in products if such choices do | | | | | | | |
| | | | | not interfere with necessary | | | | | | | |
| | | | | flexibility, impact strength or other | | | | | | | |
| | | | | functional priorities | | | | | | | |
| | | | | S3. S4. RULE 5. Promote repair and | | | | | | | |
| | | | | upgrading, especially for | | | | | | | |
| | | | | system-dependent products. (e.g., | | | | | | | |
| | | | | cell phones, computers, and CD | | | | | | | |
| | | | | plavers) | | | | | | | |
| | | | | S2. RULE 7. Invest in better materials, | | | | | | | |
| | | | | surface treatments or structural | | | | | | | |
| | | | | arrangements to protect products | | | | | | | |
| | | | | from dirt, corrosion, and wear, | | | | | | | |
| | | | | thereby ensuring reduced | | | | | | | |
| | | | | maintenance and longer product life | | | | | | | |
| | | | | S3. S4. RULE 8. Prearrange upgrading, | | | | | | | |
| | | | | repair and recycling through access | | | | | | | |
| | | | | ability, labeling, modules, breaking | | | | | | | |
| | | | | points | | | | | | | |
| | | | | S3. S4. RULE 9. Promote upgrading, | | | | | | | |
| | | | | repair, and recycling by using few, | | | | | | | |
| | | | | simple, recycled, not blended | | | | | | | |
| | | | | materials and no alloys | | | | | | | |
| | | | | S6. RULE 10. Use as few joining | | | | | | | |
| | | | | elements as possible and use screws, | | | | | | | |
| | | | | adhesives, welding, snap fits, | | | | | | | |
| | | | | geometric locking, etc. according to | | | | | | | |
| | | | | the life and creastic | | | | | | | |

ROYO ET AL.

| YO et | AL. | | JOURNAL OF INDUSTRIAL ECOLOCY WILEY |
|---------------|-------------------------------|---|--|
| | Segregation of results | NOT SEG- ATED REGATED | (Continues) |
| | Segregat | SEGREGATED | • |
| | | DOES NOT COMPARE | • |
| | LCT RELATIVE | COMPARI- SON | |
| | Reference product | ABSOLUTE COMPARISON | |
| | | QUALITA- TIVE | |
| | Type of result | QUANTI- TATIVE | • |
| | Darameters that correspond to | rar animeters that contespond to strategies to extend the useful life of products | S1. Design product for easy handling S4. Design product for optimal adaptability to different users S2. Ensure high functional quality of the product and minimize the influence of possible variations S4. Design product for adjustment and upgrading S2. Design product for easy cleaning adoptation at use stage S3. Design product for easy cleaning and/or minimize susceptibility to soiling S3. Concentrate wear on replaceable components of product S3. Indicate servicing intervals for product S3. Ensure maintenance with standard tools S1. Ensure ingh appreciation of the product S3. Ensure eurfaces are user friendly S2. Leary out a sturdy product design tools S1. Ensure surfaces are user friendly S2. Ensure service life of individual components S3. Ensure easy access to components for repair and replacement S3. Ensure easy access to components for idifferent product S3. Ensure easy access to components for different product S3. Ensure reworkability of spare parts S3. Ensure reworkability of spare parts S3. Ensure reworkability of worn |
| | | Authors | Wimmer and Züst (2003) ihttp:// pilot. ecodesign. at/pilot |
| | | Name | PILOT |
| (Continued) | Tyne according to | rype according to classification by Rossi et al. (2016) | |
| TABLE 4 (Cont | | No. Type | 2 |

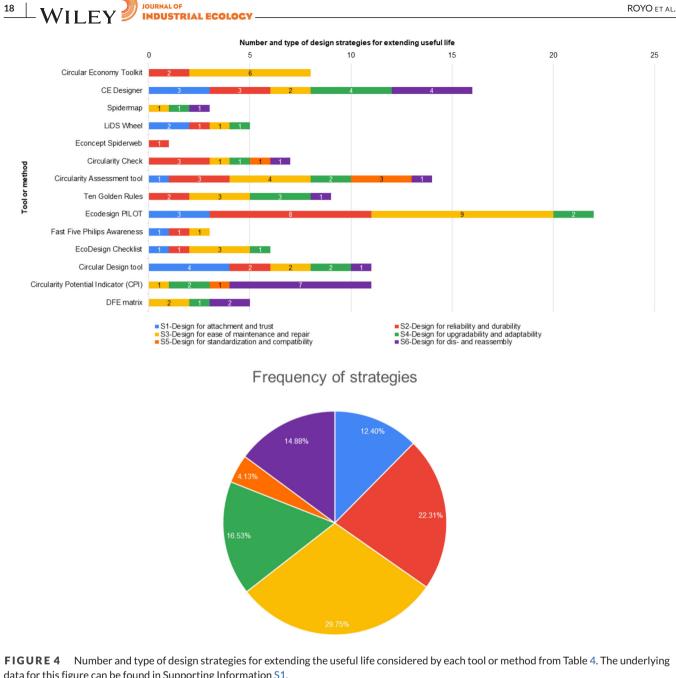
| | INDUSTRIAL ECO | | | |
|--|---|---|--|-------------|
| Segregation of results NOT SEG- SEGREGATED REGATED | • | • | • | (Continues) |
| DOES NOT COMPARE | | • | • | |
| ict RELATIVE COMPARI- SON | • | | | |
| Reference product R ABSOLUTE C COMPARISON S | | | | |
| it Qualita- Tive | | | | |
| Type of result QUANTI- TATIVE | • | • | • | |
| Parameters that correspond to strategies to extend the useful life of products | 52. Durability 53. Reparability 51. Encourage long use | S3. Service offers prepared? S2. Robustness, reliability, not susceptible to wear S3. Reparability, adaptability S4. Combinability, adaptability S1. Product readily understandable by users S3. Dirt-repellent, easy to clean | S2. Ensure reliability (quality) S3. Encourage maintenance (repair/refurbish) S6. Facilitate assembly/disassembly S4. Standardize parts for compatibility of spare parts S4. Allow upgradability and flexibility (modularity)S3. Ensure availability of spare parts S4. Allow upgradability and flexibility to adapt S4. Allow upgradability and flexibility to adapt S1. Customize to wants and needs of each person S2. Enhance durability (avoid built-in obsolescence) S1. Develop attachment/loyalty (experience, meaningful design) S1. Based on long-lasting trends, no esthemeral fashion (timeless aesthetics) S1. Implement poka-yoke principles to make use easier | |
| Authors | Meinders (1997), Byggeth and Hochsc horner (2006) | Tischner et al. (2000) | Moreno et al. (2017) | |
| Name | Fast Five Philips Aware- ness | EcoDesign Checklist Method (ECM) | Circular Design tool | |
| Type according to classification by Rossi et al. (2016) | | | | |
| Type | | TOOLS | | |
| No. | 31 | 32 | 33 | |


TABLE 4 (Continued)

| | (continuea) | | | | | | | | | | |
|----------|---|--|-------------------------------------|---|-----------------------|------------------|------------------------|-----------------------------|---------------------|------------------------|---------------------|
| | | | | | Type of result | | Reference product | Ict | | Segregation of results | sults |
| No. Type | Type according to classification by Rossi et al. (2016) | Name | Authors | Parameters that correspond to strategies to extend the useful life of products | QUANTI- (TATIVE - | QUALITA- TIVE | ABSOLUTE COMPARISON | RELATIVE COMPARI- SON | DOES NOT COMPARE | SEGREGATED | NOT SEG- REGATED |
| 6 | | Circularity Potential Indicator (CPI) | Saidani et al. (2017a, 2017b) | S5. Does the product contain standardized components? S4. Has the product been designed with a modular mindset? S6. Handling and maneuverability of the product (for a single user) S6. Number of different components (regarding the size of the product) S6. Number of joints and connections (regarding the size and number of components) S6. Joints and connections accessibility S6. Joints and connections accessibility S6. Joints and connection types | | | | | • | • | |
| ŝ | Methods for integrating different existing tools | DFE matrix | DFE matrix Johnson and Gay (1995) | S6. Can the product or component be easily disassembled for upgrade? S3. Are parts readily available for the repair of this product or component? S6. Are snaps, darts, screws of the same head type or other removable fasteners used and are adhesive or welds for joining parts avoided to make it easier to disassemble, repair, reuse or recycle? S3. S4. Is this product designed to be easily repaired and/or upgraded to rather than replaced entirely? | • | | | | • | • | |
| | | | | | | | | | | | |

TABLE 4 (Continued)

INDUSTRIAL ECOLOCY WILEY





data for this figure can be found in Supporting Information S1.

the useful life or products that contain a list of the parameters of the tool or method that in some way consider useful life extension and the strategies related to each of them. For example, for the CET one parameter is "Product failures are frequent," which corresponds to the design strategy related to extending the useful life coded as S2. Design for reliability and durability.

The results in Table 4 show that 9 of the 14 tools or methods analyzed obtain a quantitative result while the rest (6) obtain a qualitative result. This table also shows that of the 14 tools and methods, 8 assess the results without comparing with a reference product, and 5 make an absolute comparison with a reference product. Only the Fast Five Phillips Awareness method performs a relative comparison.

Finally, the last column of Table 4 indicates whether the results shown by the 14 tools and methods are segregated or not segregated. CE Designer is the only tool that shows the values grouped into two categories, as opposed to the rest, whose results are sorted into different categories, which makes it difficult to carry out an overall assessment of the results.

Figure 4 shows the number of parameters that represent design strategies to lengthen or extend the useful life in each of the 14 tools and methods obtained from Table 4. The Eco-design PILOT tool takes into account the highest number of parameters (22), followed by CE Designer (16), and the Circularity Assessment tool (14). Econcept Spiderweb considers the fewest parameters (one), followed by Fast Five Philips Awareness and Spidermap, which consider three. CE Designer and Circular Design Tool present parameters from five of the six strategies for

JOURNAL OF

slowing loops in the classification of Bakker, den Hollander et al. (2014). Only the Circularity Assessment tool presents parameters from the six strategies.

The frequency of the design strategies for lengthening or extending useful life that were found in the 14 tools and methods are analyzed in Figure 4. The useful life extension strategy in which the most parameters were found is "S3. Design for ease of maintenance and repair" with 30% of the total. It is followed by "S2. Design for durability and reliability" with 22.3%, "S4. Design for upgradability and adaptability" with 16.5%, and "S6. Design for dis- and reassembly" with 14.8%. Strategy "S1. Design for attachment and trust" has 12.4% of the parameters identified, and strategy "S5. Design for standardization and compatibility" has the lowest percentage, with only 4.1%.

All the tools present the results segregated, offering the results of each parameter separately, except for the CE Designer tool. This tool groups its 16 parameters into two more general categories than the six strategies indicated by Bakker, den Hollander et al. (2014). These two categories are denominated "Design for Life Extension" and "Design for Durable Products." This aggregation of results can be very convenient for the designer, as it automatically provides two general values related to the extension of the product lifespan that include a total of 16 parameters. Furthermore, it allows an absolute comparison to be carried out with a reference product. As pointed out above, Eco-design PILOT has by far the highest number of parameters that take the extension of the useful life into account, with strategy three being the most frequently considered. Unlike the previous tool, it does not allow comparison with a reference product. The Circular Design Tool presents parameters related to five of the six categories and evaluates them with a quantitative scale without allowing for the comparison of solutions. Circularity Assessment is the only tool that allows all strategies to be considered. In the rest of the tools and methods, one or more strategies to extend useful life are not considered. Eco-concept Spiderweb and CET are the ones that consider the fewest strategies, the former including only S2, while the latter considers just S2 and S3. This second tool allows measurement of the improvement potential of the concept analyzed.

The analysis of the tools shows that most of the strategies found are related to technical product issues, maintenance and repair, durability, and reliability. Such strategies are promoted and considered in the EU Action Plan for the Circular Economy, among others (COM 98, 2020). Adaptability and upgradability and design for assembly and disassembly can be found with a lower percentage. This could be due to the fact that design for assembly and disassembly is also part of higher-level strategies, for example, modularity and reparability (and, consequently, durability) may include requirements for disassembly (Bracquené et al., 2021). Lastly, there are parameters related to attachment and trust. These parameters are more difficult to assess, however, because they are related to user motivation. The lack of strategy S5 in the tools or methods could be due to the fact that it can be assimilated to other strategies such as S2, S4, or S6. This may be because, in the early stages of design, issues such as design for assembly or standardization and compatibility of components are not defined in detail. It is also difficult to relate attachment issues in these phases as the tools themselves do not help with the design approach or strategy to be applied. According to Bakker et al. (2014), functional, emotional, aesthetic, and economic considerations will play an important role in strategic decisions in product design. The emotional attachments that consumers have to their belongings exert an important effect on postponing product replacement (Page, 2014). The latest tools and methods generated in the last few decades help in remanufacturing, design for recycling, and end-of-life (Allwood et al., 2011; Rose, 2001). Most of these tools and guidelines are very function oriented, but they hardly take into account the emotional, aesthetic, and economic consequences of design decisions. Hou et al. (2020) considered that recent evidence reinforces the idea that there are more psychological than functional reasons explaining why consumers choose to replace products. Although attachment is unlikely to be created in purely functional products, their proper functioning can lead to a satisfying experience and attachment can be achieved (Mugge, 2007). Recent studies by Mulet et al. (2022) analyzing attachment factors in purely functional products such as small household appliances indicate that many strategies are not exploited and that attachment could be further increased in these products. The designer's knowledge of practices, methods, and tools would enable effective integration of circularity principles into products (de Pauw et al., 2012). The analysis shows the complexity involved in the application of tools and methods and does not present all the strategies, as shown in Vallet et al. (2013). Authors such as Crul and Diehl (2009, p. 51) have said the following about environmental objectives and strategies: "Remember this is not a precise process but an approximate way of narrowing down the focus for action and reducing the complexity of decisionmaking." It may be worth considering the development of tools that are more oriented toward product designers.

According to Knight and Jenkins (2009) eco-design techniques may not have been more extensively adopted by companies because such methods are not necessarily generic and immediately applicable, but require some degree of process-specific customization before use, which in turn can be a barrier to adoption. Shahbazi and Jönbrink (2020) analyzed the extent to which a set of circular strategies are integrated in the early stages of product design and development, and adopted by companies. For companies, maintaining their market position against competitors is an essential issue. One of the possible ways to achieve differentiation would be by adopting practices that lead to the development of sustainable products (da Luz et al., 2018), an important aspect that is conducive to sustainability (Moreno et al., 2011). Efforts are being made to develop international standards for different aspects of CE (International Organization for Standardization, 2022), such as the methodology for the eco-design of energyrelated products (MEErP) (COWI & VHK, 2011) or the repair score systems (Bracquené et al., 2021; Cordella et al., 2018; Cordella, Alfieri, Clemm, et al., 2021). Sustainability, as considered by Lacasa et al. (2016), is a competitive requirement for companies that are seeking to make responsible decisions about the impacts of their products in the development phase. Therefore, selecting the best tool or method that contributes to the selection of the best product concept that extends its useful life and is therefore more sustainable would help the differentiation of companies in the market.

4 | CONCLUSIONS

-WILEY

JOURNAL OF

INDUSTRIAL ECOLOG

This study aims to help designers select the tools or methods that meet two criteria: they can be applied at a conceptual level to compare or assess proposals, and they consider aspects for extending the useful life by recognizing the design strategies they enhance.

The results show that there are very few tools that allow life extension to be measured at a conceptual level, and those that do allow it do not consider a large number of parameters or their application does not allow them to be evaluated or considered easily, although there are approaches to assess the circular economy aspects of products (Cordella et al., 2018; Cordella, Alfieri & Sanfelix, 2021). Furthermore, those parameters referring to personal issues of the user like attachment and trust (Mugge et al., 2005) and specific technical issues that are difficult to apply at a conceptual level should be encouraged. It would also be interesting to assess the tools that consider all the strategies with the same number of parameters with well-written and categorized questions, so as to avoid ambiguity. There are tools that are quite complete, such as CE Designer, which present almost all the strategies and allow evaluation by comparison with another product, as well as offering results that can be evaluated in different categories referring to different design strategies for CE. However, not all the tools offer such complete features. Most of the tools and methods analyzed do not present all the strategies and in some questions their parameters are very general and complex to assess and can be affected by the user experience (Vallet et al., 2013). Salari and Bhuiyan (2015) also considered that the tools and methods do not provide criteria for selecting between different alternatives, they are difficult to learn, to understand and to use, and the information is often vague and general, with no additional information to help the designer. They also consider that they have a weak connection with the product development process and take into account one or two stages of the life cycle. Furthermore, there is a lack of a holistic approach, with qualitative tools such as guidelines and quantitative tools like LCA being used in the initial phases, which require large amounts of data, time, and effort. Neither do they

Future work could consist in the elaboration of a more complete tool or method that is easy to apply and with well-defined parameters which would allow designers to assist and quantitatively assess the concepts obtained in all the strategies that refer to life extension. The tools and methods that consider useful life extension could be studied in more detail by analyzing the number and applicability of the parameters, and thus assisting in the creation of new parameters in order to define the parameters correctly. In addition, it would be necessary to foster those strategies that are less considered such as attachment, adaptability, or any of the design strategies that are desired so that the product can be used for longer. In this way, the researcher would be able to assess the application of the different design strategies that refer to the extension of the useful life in the first stages of new product generation.

ACKNOWLEDGMENTS

The authors give special thanks to Marina Bort, Ana Castillo, and Pablo March for their collaboration in the graphical development of the figures.

CONFLICT OF INTEREST

The authors declare no conflict of interest.

DATA AVAILABILITY STATEMENT

The data that supports the findings of this study are available in the supporting information of this article.

ORCID

Marta Royo D https://orcid.org/0000-0002-8021-4927 Vicente Chulvi D https://orcid.org/0000-0002-0708-3852 Elena Mulet D https://orcid.org/0000-0003-4903-1273 Laura Ruiz-Pastor D https://orcid.org/0000-0002-9006-8185

REFERENCES

AENOR. (2003). UNE 150301:2003: Environmental management of design and development process. Ecodesign.

- Aguiar, M. F., Mesa, J. A., Jugend, D., Antonio, M., Pinheiro, P., De, P., & Fiorini, C. (2022). Circular product design: Strategies, challenges and relationships with new product development. https://doi.org/10.1108/MEQ-06-2021-0125
- Åkermark, A. M. (2003). The crucial role of the designer inecodesign. PhD thesis. Royal Institute of Technology, KTH, Stockholm, Sweden.
- Allwood, J. M., Ashby, M. F., Gutowski, T. G., & Worrell, E. (2011). Material efficiency: A white paper. *Resources, Conservation and Recycling*, 55(3), 362–381. https://doi.org/10.1016/J.RESCONREC.2010.11.002

Bakker, C., den Hollander, M., Van Hinte, E., & Zljlstra, Y. (2014). Products that last: Product design for circular business models. TU Delft Library.

- Bakker, C., Wang, F., Huisman, J., & den Hollander, M. (2014). Products that go round: Exploring product life extension through design. *Journal of Cleaner Production*, 69, 10–16. https://doi.org/10.1016/j.jclepro.2014.01.028
- Baumann, H., Boons, F., & Bragd, A. (2002). Mapping the green product development field: Engineering, policy and business perspectives. Journal of Cleaner Production, 10(5), 409–425. https://doi.org/10.1016/S0959-6526(02)00015-X



- Beaulieu, L. (2015). Circular economy: A critical literature review of concepts. Centre interuniversitaire de recherche sur le cycle de vie des produits, procédés et services.
- Bennett, E. B., & Graedel, T. E. (2000). Conditioned air": Evaluating an environmentally preferable service. Environmental Science and Technology, 34(4), 541–545. https://doi.org/10.1021/es9910107
- Betz, G., & Vogl, H. (1996). The environmental friendly product: A practical guide for the environmentally conscious development. Luchterhand Verlag.
- Bey, N. (2000). The Oil Point Method A tool for indicative environmental evaluation in material and process selection. https://orbit.dtu.dk/en/publications/the-oil-point-method-a-tool-for-indicative-environmental-evaluati
- Bey, N., Lenau, T. A., & Larsen, M. H. (1999). Oil points Life cycle evaluations without the data problem. 12th International Conference on Engineering Design (ICED'99): Communication and Cooperation of Practice and Science, pp. 469–472. https://orbit.dtu.dk/en/publications/oil-points-life-cycle-evaluationswithout-the-data-problem
- Bhamra, T., & Hon, B. (2004). Design and manufacture for sustainable development 2004. John Wiley & Sons.

Bhamra, T., & Lofthouse, V. (2007). Design for sustainability: A practical approach. Goweer Publishing Limited.

- Blomsma, F., Pieroni, M., Kravchenko, M., Pigosso, D. C. A., Hildenbrand, J., Kristinsdottir, A. R., Kristoffersen, E., Shabazi, S., Nielsen, K. D., Jönbrink, A. K., Li, J., Wiik, C., & McAloone, T. C. (2019). Developing a circular strategies framework for manufacturing companies to support circular economy-oriented innovation. Journal of Cleaner Production, 241, 118271. https://doi.org/10.1016/J.JCLEPRO.2019.118271
- Bocken, N. M. P., Allwood, J. M., Willey, A. R., & King, J. M. H. (2011). Development of an eco-ideation tool to identify stepwise greenhouse gas emissions reduction options for consumer goods. *Journal of Cleaner Production*, 19(12), 1279–1287. https://doi.org/10.1016/j.jclepro.2011.04.009
- Bocken, N. M. P., Allwood, J. M., Willey, A. R., & King, J. M. H. (2012). Development of a tool for rapidly assessing the implementation difficulty and emissions benefits of innovations. *Technovation*, 32(1), 19–31. https://doi.org/10.1016/j.technovation.2011.09.005
- Bocken, N. M. P., de Pauw, I., Bakker, C., & van der Grinten, B. (2016). Product design and business model strategies for a circular economy. Journal of Industrial and Production Engineering, 33(5), 308–320. https://doi.org/10.1080/21681015.2016.1172124
- Bocken, N. M. P., & Evans, J. (2013). CE toolkit. Circular economy toolkit. Cambridge Institute for Manufacturing.
- Bocken, N. M. P., Farracho, M., Bosworth, R., & Kemp, R. (2014). The front-end of eco-innovation for eco-innovative small and medium sized companies. Journal of Engineering and Technology Management, 31(1), 43–57. https://doi.org/10.1016/j.jengtecman.2013.10.004
- Bovea, M. D., & Pérez-Belis, V. (2012). A taxonomy of ecodesign tools for integrating environmental requirements into the product design process. *Journal of Cleaner Production*, 20(1), 61–71. https://doi.org/10.1016/j.jclepro.2011.07.012
- Bovea, M. D., & Wang, B. (2005). Green quality function deployment: A methodology for integrating customer, cost and environmental requirements in product design. International Journal of Environmentally Conscious & Manufacturing, 12(3–4), 9–19.
- Box, J. M. F. (1983). Extending product lifetime: Prospects and opportunities. European Journal of Marketing, 17(4), 34-49. https://doi.org/10.1108/ EUM0000000004830
- Bracquené, E., Peeters, J., Alfieri, F., Sanfélix, J., Duflou, J., Dewulf, W., & Cordella, M. (2021). Analysis of evaluation systems for product repairability: A case study for washing machines. *Journal of Cleaner Production*, 281, 125122. https://doi.org/10.1016/J.JCLEPRO.2020.125122

Brezet, H., & van Hemel, C. (1997). Ecodesign: A promising approach to sustainable production and consumption. UNEP Ed.

- Briggs, R. O., & Reinig, B. A. (2007). Bounded ideation theory: A new model of the relationship between idea-quantity and idea-quality during ideation. Proceedings of the Annual Hawaii International Conference on System Sciences. https://doi.org/10.1109/HICSS.2007.108
- Byggeth, S., & Hochschorner, E. (2006). Handling trade-offs in ecodesign tools for sustainable product development and procurement. Journal of Cleaner Production, 14(15–16), 1420–1430. https://doi.org/10.1016/j.jclepro.2005.03.024
- Cayzer, S., Griffiths, P., & Beghetto, V. (2017). Design of indicators for measuring product performance in the circular economy. International Journal of Sustainable Engineering, 10(4–5), 289–298. https://doi.org/10.1080/19397038.2017.1333543
- CE Designer. (2019). KATCH-e project. http://www.katche.eu
- Chapman, J. (2015). Emotionally durable design: Objects, experiences and empathy. Routledge.
- Chen, J. L., & Liu, C.-C. (2003). An eco-innovative design method by green QFD and TRIZ tools. DS 31: Proceedings of ICED 03, the 14th International Conference on Engineering Design. https://www.designsociety.org/download-publication/24052/an_eco-innovative_design_method_by_green_qfd_and_triz_tools
- Circularity Check. (2019). How circular are the products and services your company puts on the market? Ecopreneur. eu. Available online: https://ecopreneur.eu/ circularity-check-landing-page/
- COWI, & VHI. (2011). Methodology for ecodesign of energy-related products MEErP 2011: Methodology report. Part 1: Methods. Available at https://ec.europa.eu/ docsroom/documents/11845?locale=sv
- COM 98. (2020). A new Circular Economy Action Plan for a cleaner and more competitive Europe. European Commission, Brussels.
- Cordella, M., Alfieri, F., Clemm, C., & Berwald, A. (2021). Durability of smartphones: A technical analysis of reliability and repairability aspects. Journal of Cleaner Production, 286, 125388. https://doi.org/10.1016/J.JCLEPRO.2020.125388
- Cordella, M., Alfieri, F., & Sanfelix, J. (2019). Analysis and development of a scoring system for repair and upgrade of products Final report. https://doi.org/10.2760/ 725068
- Cordella, M., Alfieri, F., & Sanfelix, J. (2020). Guidance for the assessment of material efficiency: Application to smartphones. https://doi.org/10.2760/037522
- Cordella, M., Alfieri, F., & Sanfelix, J. (2021). Reducing the carbon footprint of ICT products through material efficiency strategies: A life cycle analysis of smartphones. Journal of Industrial Ecology, 25(2), 448–464. https://doi.org/10.1111/JIEC.13119
- Cordella, M., Alfieri, F., Sanfelix, J., Donatello, S., Kaps, R., & Wolf, O. (2020). Improving material efficiency in the life cycle of products: A review of EU Ecolabel criteria. International Journal of Life Cycle Assessment, 25(5), 921–935. https://doi.org/10.1007/s11367-019-01608-8
- Cordella, M., Sanfelix, J., & Alfieri, F. (2018). Development of an approach for assessing the reparability and upgradability of energy-related products. *Procedia CIRP*, *69*, 888–892. https://doi.org/10.1016/J.PROCIR.2017.11.080
- Cristofari, M., Deshmukh, A., & Wang, B. (1996). Green quality function deployment. Proceedings of the 4th International Conference on Environmentally Conscious Design and Manufacturing, Cleveland, Ohio, 297–304.
- Crul, M., & Diehl, J. (2009) Design for sustainability, a step-by-step approach, United Nations Publications.
- Da Luz, L. M., De Francisco, A. C., Piekarski, M., & Salvador, R. (2018). Integrating life cycle assessment in the product development process: A methodological approach. Journal of Cleaner Production, 193, 28–42. https://doi.org/10.1016/j.jclepro.2018.05.022

Dannheim, F., Grüner, C., & Birkhofer, H. (1998). Human factors in design for environment. In Proceedings of the 5th International Seminar on Life Cycle Engineering, Stockholm, 13–24.

Davidsson, B. (1998). Modified product quality tools for improved environmental design in small and medium sized enterprises. Lund University.

De Pauw, I., Karana, E., Kandachar, P., & Poppelaars, F. (2014). Comparing biomimicry and cradle to cradle with ecodesign: A case study of student design projects. *Journal of Cleaner Production*, 78, 174–183. https://doi.org/10.1016/j.jclepro.2014.04.077

- De Pauw, I., Karana, E., & Kandachar, P. V. (2012). Nature-inspired design strategies in sustainable product development: A case-study of student projects. Proceedings of International Design Conference, DESIGN, DS, 70, 787–796.
- Dewulf, W., Willems, B., & Duflou, J. R. (2005). Estimating the environmental profile of early design concepts for an electric fruit juicer using the Eco-PaS methodology. Proceedings of the 12th CIRP Seminar on Life Cycle Engineering, 321–334.
- Diaz, A., Schöggl, J. P., Reyes, T., & Baumgartner, R. J. (2021). Sustainable product development in a circular economy: Implications for products, actors, decision-making support and lifecycle information management. Sustainable Production and Consumption, 26, 1031–1045. https://doi.org/10.1016/J.SPC. 2020.12.044
- Dong, C., Zhang, C., & Wang, B. (2003). Integration of green quality function deploy- ment and fuzzy multi-attribute utility theory-based cost estimation for environmentally conscious product development. In International Journal of Environmentally Conscious Design & Manufacturing, 11(1), 12–28. https://espace. curtin.edu.au/bitstream/20.500.11937/11730/2/135806_19566_55271.pdf
- Eckert, C. M., Cross, N., & Johnson, J. H. (2000). Intelligent support for communication in design teams: Garment shape specifications in the knitwear industry. *Design Studies*, 21(1), 99–112. https://doi.org/10.1016/S0142-694X(99)00006-X
- Ellen MacArthur Foundation. (2013). Towards the circular economy Vol. 1: An economic and business rationale for an accelerated transition. https://www. ellenmacarthurfoundation.org/assets/downloads/publications/Ellen-MacArthur-Foundation-Towards-the-Circular-Economy-vol.1.pdf
- Ellen MacArthur Foundation, & McKinsey Center for Business and Environment. (2015). Growth within: a circular economy vision for a competitive Europe. Isle of Wight, UK, Ellen MacArthur Foundation.

Ellen MacArthur Foundation. (2015). Delivering the circular economy: A toolkit for policymakers. Ellen MacArthur Foundation.

- Ellen MacArthur Foundation. & Granta Design. (2015). Circularity indicators. An approach to measuring circularity. *Methodology*, http://www.ellenmacarthurfoundation.org/circularity-indicators/
- Ernzer, M., & Birkhofer, H. (2005). Requirements for environmentally friendly and marketable products. In Abele, E., Anderl, R., & Birkhofer, H. (Eds.), Environmentally-friendly product development. In *Methods and tools*. Springer-Verlag.
- European Commission. (2015). Closing the Loop An EU action plan for the circular economy, 614 Communication from the Commission to the European Parliament, the Council, the European Economic and Social Comitee and the Comitee of the Regions, European Commission, Brussels.
- European Environment Agency. (2016). More from less—Material resource efficiency in Europe, European Environment Agency (EEA), Copenhagen, Denmark.
- European Environment Agency. (2017). *Circular by design products in the circular economy*, European Environment Agency (EEA), Copenhagen, Denmark, 48–49.
- Evans, J. L., & Bocken, N. M. P. (2014). A tool for manufacturers to find opportunity in the circular economy: www.circulareconomytoolkit.org. KES Transactions on Sustainable Design and Manufacturing I, 2011, 303–320.
- Frosch, R. A., & Gallopoulos, N. E. (1989). Strategies for manufacturing. Scientific American, 261(3), 144–153. http://www.jstor.org/stable/24987406

Fussler, C., & James, P. (1996). Driving eco-innovation: A breakthrough discipline for innovation and sustainability. Pitman Publishing.

- Gertsakis, J., Lewis, H., & Ryan, C. (1997). A guide to ecoredesign: Improving the environmental performance of manufactured products. Centre for Design at Royal Melbourne Institute of Technology, RMIT, Melbourne.
- Graedel, T. (1998). Streamlined life-cycle assessment. Prentice Hall.
- Graedel, T. E., & Allenby, B. R. (1996). Design for Environment. Prentice Hall.
- Graedel, T. E., & Allenby, B. R. (1998). Robert A. Laudise 1930–1998. Journal of Industrial Ecology, 2(4), 13–14. https://doi.org/10.1162/jiec.1998.2.4.13
- Grujicic, M., Arakere, G., Bell, W. C., Marvi, H., Yalavarthy, H. V., Pandurangan, B., Haque, I., & Fadel, G. M. (2010). Reliability-based design optimization for durability of ground vehicle suspension system components. *Journal of Materials Engineering and Performance*, 19(3), 301–313. https://doi.org/10.1007/ S11665-009-9482-Y
- Grüner, C., & Birkhofer, H. (1999). Decision support for selecting design strategies in DFE. ICED, 99, 1089-1096.
- Halog, A., Schultmann, F., & Rentz, O. (2001). Using quality function deployment for technique selection for optimum environmental performance improvement. *Journal of Cleaner Production*, 9(5), 387–394. https://doi.org/10.1016/S0959-6526(00)00080-9
- Hanssen, O. J., Rydberg, T., & Ronning, A. (1996). Integrating life-cycle assessment in product development and management. In M. A. Curran (Ed.), Environmental life cycle assessment. McGraw Hill.
- Hollander, D., C, M., Bakker, C. A., & Hultink, E. J. (2017). Product design in a circular economy: Development of a typology of key concepts and terms. Journal of Industrial Ecology, 21(3), 517–525. https://doi.org/10.1111/jiec.12610
- Holt, R., & Barnes, C. (2010). Towards an integrated approach to "Design for X": An agenda for decision-based DFX research. *Research in Engineering Design*, 21(2), 123–136.
- Horowitz, R. (1999). Creative problem solving in engineering design. Tel-Aviv University.
- Hou, C., Jo, M. S., & Sarigöllü, E. (2020). Feelings of satiation as a mediator between a product's perceived value and replacement intentions. Journal of Cleaner Production, 258, 120637. https://doi.org/10.1016/J.JCLEPRO.2020.120637
- Huang, G. O. (1996). Design for X: Concurrent engineering imperatives. Chapman & Hall.
- Huisman, E. R., Morales, E., van Hoof, J., & Kort, H. S. (2012). Healing environment: A review of the impact of physical environmental factors on users. Building and Environment, 58, 70–80.
- International Organization for Standardization. (2022). ISO ISO/TC 323 Circular economy. https://www.iso.org/committee/7203984.html
- International Organization for Standardization. (2006). ISO 14040:2006 Environmental Management-Life Cycle Assessment-Principles and Framework, International Organization for Standardization, Geneva, Switzerland.
- International Organization for Standardization. (2011). ISO 14006:2011 Environmental Management Systems e Guidelines for Incorporating Ecodesign, International Organization for Standardization, Geneva, Switzerland.
- Jarzabkowski, P., & Kaplan, S. (2015). Strategy tools-in-use: A framework for understanding "technologies of rationality" in practice. *Strategic Management Journal*, 36(4), 537–558. https://doi.org/10.1002/SMJ.2270

- Jeswiet, J., & Hauschild, M. (2005). EcoDesign and future environmental impacts. *Materials & Design*, 26(7), 629–634. https://doi.org/10.1016/J.MATDES. 2004.08.016
- Johnson, E. F., & Gay, A. (1995). Practical, customer-oriented DFE methodology. *IEEE International Symposium on Electronics & the Environment*, pp. 47–50. https://doi.org/10.1109/isee.1995.514949
- Jones, E. (2003). Eco-innovation: Tools to facilitate early-stage workshops. Brunel University.
- Jones, E., Stanton, N. A., & Harrison, D. (2001). Applying structured methods to Eco-innovation. An evaluation of the product ideas tree diagram. *Design Studies*, 22(6), 519–542. https://doi.org/10.1016/S0142-694X(01)00007-2
- Karlsson, M. (1997). Green concurrent engineering: Assuring environmental performance in product development. Lund University.

Keoleian, G. A. (1996). Life cycle design. In M. A. Curran (Ed.), Environmental life-cycle assessment. McGraw Hill.

Keoleian, G. A., Koch, J. E., & Menerey, D. (1995). Life cycle design framework and demonstration projects. EPA/600/R-95/107. Environmental Protection Agency.

- Kleiber, M. (2011). Ekoefektywność technologii. Wydawnictwo Naukowe Instytutu Technologii Eksploatacji Państwowego Instytutu Badawczego, Radom.
- Knight, P., & Jenkins, J. O. (2009). Adopting and applying eco-design techniques: A practitioners perspective. *Journal of Cleaner Production*, 17(5), 549–558. https://doi.org/10.1016/j.jclepro.2008.10.002
- Kobayashi, H. (2006). A systematic approach to eco-innovative product design based on life cycle planning. Advanced Engineering Informatics, 20(2), 113–125. https://doi.org/10.1016/j.aei.2005.11.002
- Konietzko, J., Bocken, N., & Hultink, E. J. (2020). A tool to analyze, ideate and develop circular innovation ecosystems. *Sustainability*, 12(1), 417. https://doi. org/10.3390/SU12010417
- Kravchenko, M., Pigosso, D. C. A., & McAloone, T. C. (2020). Developing a tool to support decisions in sustainability-related trade-off situations: Understanding needs and criteria. Proceedings of the Design Society: DESIGN Conference, 1, 265–274. https://doi.org/10.1017/DSD.2020.137
- Kulatunga, A. K., Karunatilake, N., Weerasinghe, N., & Ihalawatta, R. K. (2015). Sustainable manufacturing based decision support model for product design and development process. *Procedia CIRP*, 26, 87–92. https://doi.org/10.1016/j.pro2015cir.2015.03.004
- Kumaran, D. S., Ong, S. K., Tan, R. B. H., & Nee, A. Y. C. (2001). Environmental life cycle cost analysis of products. Environmental Management and Health, 12(3), 260–276. https://doi.org/10.1108/09566160110392335
- Lacasa, E., Santolaya, J. L., & Biedermann, A. (2016). Obtaining sustainable production from the product design analysis. Journal of Cleaner Production, 139, 706–716. https://doi.org/10.1016/J.JCLEPRO.2016.08.078
- Lehmann, S. E. (1993). Umwelt-Controlling in der Möbelindustrie. Ein Leitfaden, Institut fur ökologische Wirtschaftsforschung, Berlin.
- Lenau, T., & Bey, N. (2001). Design of environmentally friendly products using indicators. Proceedings of the Institution of Mechanical Engineers, Part B: Journal of Engineering Manufacture, 215(5), 637–645. https://doi.org/10.1243/0954405011518575
- Le Pochat, S., Bertoluci, G., & Froelich, D. (2007). Integrating ecodesign by conducting changes in SMEs. Journal of Cleaner Production, 15(7), 671–680. https://doi.org/10.1016/J.JCLEPRO.2006.01.004
- Lewis, H., & Gertsakis, J. (2001). Design + Environment. A Global Guide to designing greener goods. Greenleaf Publishing. London and New York: Routledge Taylor & Francis Group.
- Lindahl, M. (2005). Engineering designers' requirements on design for environment methods and tools. Royal Institute of Technology.
- Lindahl, M., & Ekermann, S. (2013). Structure for categorization of ecodesign methods and tools. *Re-Engineering Manufacturing for Sustainability Proceedings* of the 20th CIRP International Conference on Life Cycle Engineering, pp. 117–122. https://doi.org/10.1007/978-981-4451-48-2_19
- Linder, M., Sarasini, S., & van Loon, P. (2017). A metric for quantifying product-level circularity. *Journal of Industrial Ecology*, 21(3), 545–558. https://doi.org/10.1111/jiec.12552
- Lindgreen, E. R., Salomone, R., & Reyes, T. (2020). A critical review of academic approaches, methods and tools to assess circular economy at the micro level. Sustainability, 12(12), 4973. https://doi.org/10.3390/SU12124973
- Linton, J. D., & Jayaraman, V. (2005). A framework for identifying differences and similarities in the managerial competencies associated with different modes of product life extension. International Journal of Production Research, 43(9), 1807–1829. https://doi.org/10.1080/13528160512331326440
- Lofthouse, V. (2004). Investigation into the role of core industrial designers in ecodesign projects. Design Studies, 25(2), 215–227. https://doi.org/10.1016/j. destud.2003.10.007
- López-Forniés, I., Sierra-Pérez, J., Boschmonart-Rives, J., & Gabarrell, X. (2017). Metric for measuring the effectiveness of an eco-ideation process. *Journal of Cleaner Production*, 162, 865–874. https://doi.org/10.1016/j.jclepro.2017.06.138
- Luttropp, C., & Lagerstedt, J. (2006). EcoDesign and The Ten Golden Rules: Generic advice for merging environmental aspects into product development. Journal of Cleaner Production, 14(15–16), 1396–1408. https://doi.org/10.1016/j.jclepro.2005.11.022
- March, J. G. (2006). Rationality, foolishness, and adaptive intelligence. Strategic Management Journal, 27(3), 201–214.
- Marosky, N., Dose, J., Fleischer, G., & Ackermann, R. (2007). Challenges of data transfer between CAD-and LCA software tools. 3rd International Conference on Life Cycle Management.
- Masui, K., Sakao, T., Kobayashi, M., & Inaba, A. (2003). Applying quality function deployment to environmentally conscious design. International Journal of Quality and Reliability Management, 20(1), 90–106. https://doi.org/10.1108/02656710310453836
- Mehta, C., & Wang, B. (2001). Green quality function deployment III: A methodology for developing environmentally conscious products. *Journal of Design and Manufacturing Automation*, 1(1–2), 1–16. https://doi.org/10.1080/15320370108500198
- Meinders, H. (1997). Point of no Return-Philips EcoDesign guidelines. Philips Electronics, Eindhoven.
- Mesa, J., Esparragoza, I., & Maury, H. (2018). Developing a set of sustainability indicators for product families based on the circular economy model. *Journal of Cleaner Production*, 196, 1429–1442. https://doi.org/10.1016/j.jclepro.2018.06.131
- Moreno, A., Cappellaro, F., Masoni, P., & Amato, A. (2011). Application of product data technology standards to LCA data. *Journal of Industrial Ecology*, 15(4), 483–495. https://doi.org/10.1111/j.1530-9290.2011.00353.x
- Moreno, M., De los Rios, C., Rowe, Z., & Charnley, F. (2016). A conceptual framework for circular design. Sustainability, 8(9), 937. https://doi.org/10.3390/ su8090937
- Moreno, M. A., Ponte, O., & Charnley, F. (2017). Taxonomy of design strategies for a circular design tool. In PLATE: Product Lifetimes And The Environment, 275–279. IOS Press.
- Mugge. (2007). Product attachment. https://doi.org/10.4018/978-1-5225-4984-0.ch004

- Mugge, R., Schifferstein, H. N. J., & Schoormans, J. P. L. (2010). Product attachment and satisfaction: Understanding consumers' post-purchase behavior. Journal of Consumer Marketing, 27(3), 271–282. https://doi.org/10.1108/07363761011038347
- Mugge, R., Schoormans, J. P., & Schifferstein, H. N. (2005). Design strategies to postpone consumers' product replacement: The value of a strong personproduct relationship. The Design Journal, 8(2), 38–48.
- Mukherjee, K., Mondal, S., & Chakraborty, K. (2017). Impact of various issues on extending the useful life of a product through product recovery options. *Journal of Remanufacturing*, 7(1), 77–95. https://doi.org/10.1007/S13243-017-0034-6
- Mulet, E., Chulvi, V., & Royo, M. (2022). Analysis of attachment factors in small household EEE: An opportunity toward the circular economy. *Journal of Industrial Ecology*, 26, 1364–1377.
- Murakami, S., Oguchi, M., Tasaki, T., Daigo, I., & Hashimoto, S. (2010). Lifespan of commodities, part I. Journal of Industrial Ecology, 14(4), 598–612. https://doi.org/10.1111/J.1530-9290.2010.00250.X
- Nielsson, J., Lindahl, M., & Jensen, C. (1998). The information flow for efficient design for environmental: Analysis of preconditions and presentation of a new tool. Proceedings of CIRP, 5th International Seminar on Life-Cycle Engineering.
- Nordkil, T. (1998a). Volvos grå lista. Volvo Corporate Standard, 388.
- Nordkil, T. (1998b). Volvos svarta lista. Volvo Corporate Standard, 388.
- Nordkil, T. (1998c). Volvos vita lista. Volvo Corporate Standard, 388.
- Oberender, C., & Birkhofer, H. (2004). The Eco-Value Analysis An Approach to Assigning Environmental Impacts and Costs to Customers' Demands. DS 32: Proceedings of DESIGN 2004, the 8th International Design Conference, Dubrovnik, Croatia, pp. 1553–1558.
- O'Hare, J. A. (2010). Eco-innovation tools for the early stages: An industry-based investigation of tool customisation and introduction. University of Bath.
- Page, T. (2014). Product attachment and replacement: Implications for sustainable design. International Journal of Sustainable Design, 2(3), 265. https://doi.org/ 10.1504/ijsdes.2014.065057
- Pahl, G., Beitz, W., Feldhusen, J., & Grote, K. (2007). Engineering design: A systematic approach third edition. Springer Science+ Business Media Deutschland GmbH.
- Parchomenko, A., Nelen, D., Gillabel, J., & Rechberger, H. (2019). Measuring the circular economy A multiple correspondence analysis of 63 metrics. Journal of Cleaner Production, 210, 200–216. https://doi.org/10.1016/j.jclepro.2018.10.357
- Pigosso, D. C. A., McAloone, T. C., & Rozenfeld, H. (2015). Characterization of the State-of-the-art and Identification of Main Trends for Ecodesign Tools and Methods: Classifying Three Decades of Research and Implementation. *Journal of the Indian Institute of Science*, 95(4), 405–428.
- Pommer, K., Bech, P., Wenzel, H., Caspersen, N., & Olsen, S. I. (2001). Håndbog i miljøvurdering af produkter en enkel metode. Miljønyt, Miljøstyrelsen, Miljøog Energiministeriet, p. 58.
- Ritzén, S. (2000). Integration environmental aspects into product development: Proactive measures. KTH.
- Rose, C. M. (2001). Design for environment: A method for formulating product end-of-life strategies. Stanford University.
- Rossi, M., Germani, M., & Zamagni, A. (2016). Review of ecodesign methods and tools. Barriers and strategies for an effective implementation in industrial companies. Journal of Cleaner Production, 129, 361–373. https://doi.org/10.1016/j.jclepro.2016.04.051
- Rousseaux, P., Gremy-Gros, C., Bonnin, M., Henriel-Ricordel, C., Bernard, P., Floury, L., Staigre, G., & Vincent, P. (2017). "Eco-tool-seeker": A new and unique business guide for choosing ecodesign tools. *Journal of Cleaner Production*, 151, 546–577. https://doi.org/10.1016/j.jclepro.2017.03.089
- Roy, R. (2000). Sustainable product-service systems. Futures, 32(3-4), 289-299. https://doi.org/10.1016/S0016-3287(99)00098-1
- Royo, M., Mulet, E., Chulvi, V., & Felip, F. (2021). Guiding questions for increasing the generation of product ideas to meet changing needs (QuChaNe). *Research in Engineering Design*, 1, 3. https://doi.org/10.1007/s00163-021-00364-x
- Ruiz-Pastor, L., Mulet, E., Chulvi, V., & Royo, M. (2019). Analysis of the circularity metrics applicability in the conceptual product design stage. 23rd International Congress on Project Management and Engineering, October, pp. 852–864.
- Russo, D., & Regazzoni, D. (2008). TRIZ Laws of evolution as eco-innovation method. Proceedings of IDMME-Virtual Concept, 8(10).
- Saidani, M., Yannou, B., Leroy, Y., & Cluzel, F. (2017a). How to assess product performance in the circular economy? Proposed requirements for the design of a circularity measurement framework. *Recycling*, 2(1), 6. https://doi.org/10.3390/RECYCLING2010006
- Saidani, M., Yannou, B., Leroy, Y., & Cluzel, F. (2017b). Hybrid top-down and bottom-up framework to measure products' circularity performance. In proceedings of the 21th International Conference on Engineering Design, 17. https://hal.archives-ouvertes.fr/hal-01571581
- Saidani, M., Yannou, B., Leroy, Y., Cluzel, F., & Kendall, A. (2019). A taxonomy of circular economy indicators. Journal of Cleaner Production, 207, 542–559. https://doi.org/10.1016/j.jclepro.2018.10.014
- Salari, M., & Bhuiyan, N. (2015). Assessment of sustainable product development tools and methods. http://www.inimpact.org
- Samet, W. (2010). Développement d'une méthode d'éco-innovation. ENSAM.
- Schäfer, M., & Löwer, M. (2020). Ecodesign A review of reviews. https://doi.org/10.3390/su13010315
- Shahbazi, S., & Jönbrink, A. K. (2020). Design guidelines to develop circular products: Action research on nordic industry. Sustainability, 12(9), 3679. https:// doi.org/10.3390/SU12093679
- Stahel, W. R., & Reday-Mulvey, G. (1977). The potential for substituting manpower for energy, report to the Commission of the European Communities. Battelle, Geneva Research Centre.
- Stanford University. (1995). Environmental impact and factor analysis. Course ME217B design for manufacturability HP-FDE. Stanford University.
- Stevels, A. L. N. (2007). Adventures in ecodesign of electronic products 1993–2007. In Design for sustainability program publication, Delft University of Technology, Delft Netherlands.
- Takala, T. (1989). Design transactions and retrospective planning. In E. V. Akman (Ed.), Intelligent CAD systems II: Implementational issue (pp. 262–272). Springer-Verlag.
- Technical University of Denmark. (2020). CIRCit NORDEN. https://circitnord.com/tools/circularity-assessment-tool/
- Tischner, U., Schmincke, E., Rubik, F., Verlag, M. P.-, & Frankfurt, U. (2000). How to do EcoDesign? Art Books International Limited.
- Tolle, D., Vigon, B., Salem, M., Becker, J., Salveta, K., & Cembrola, R. (1994). Development and assessment of a pre-LCA tool. *IEEE International Symposium on Electronics & the Environment*, pp. 201–206. https://doi.org/10.1109/isee.1994.337258
- Tukker, A., Eder, P., Charter, M., Haag, E., Vercalsteren, A., & Wiedmann, T. (2001). Eco-design: The state of implementation in Europe Conclusions of a state of the art study for IPTS. The Journal of Sustainable Product Design, 1(3), 147–161. https://doi.org/10.1023/A:1020564820675

- Turner, S. (2009). ASIT—A problem solving strategy for education and eco-friendly sustainable design. International Journal of Technology and Design Education, 19(2), 221–235. https://doi.org/10.1007/s10798-008-9080-6
- Tyl, B., Legardeur, J., Millet, D., & Vallet, F. (2014). A comparative study of ideation mechanisms used in eco-innovation tools. *Journal of Engineering Design*, 25(10–12), 325–345. https://doi.org/10.1080/09544828.2014.992772
- van Hemel, C. G. (1995). Tools for setting realizable priorities at strategic level in design for environment. In 10th International Conference on Engineering Design (ICED'95), 95, 1040–1047.
- Vallet, F., Millet, D., & Eynard, B. (2009). Investigating the use of eco-design guides: Presentation of two case studies. In DS 58-5: Proceedings of ICED 09, the 17th International Conference on Engineering Design, Vol.5, Design Methods and Tools, Palo Alto, CA, USA.
- Vallet, F., Eynard, B., Millet, D., Mahut, S. G., Tyl, B., & Bertoluci, G. (2013). Using eco-design tools: An overview of experts' practices. *Design Studies*, 34(3), 345–377. https://doi.org/10.1016/j.destud.2012.10.001
- Van den Berg, M. R., & Bakker, C. A. (2015). A product design framework for a circular economy. In Product lifetimes and the environment (PLATE) conference proceedings. Nottingham, UK, pp. 365–379.
- Van Nes, N., & Cramer, J. (2005). Product lifetime optimization: a challenging strategy towards more sustainable consumption patterns. https://doi.org/10.1016/j.jclepro.2005.04.006
- Van Weelden, E., Mugge, R., & Bakker, C. (2016). Paving the way towards circular consumption: Exploring consumer acceptance of refurbished mobile phones in the Dutch market. *Journal of Cleaner Production*, 113, 743–754. https://doi.org/10.1016/J.JCLEPRO.2015.11.065
- Vinante, C., Sacco, P., Orzes, G., & Borgianni, Y. (2021). Circular economy metrics: Literature review and company-level classification framework. *Journal of Cleaner Production*, 288, 125090. https://doi.org/10.1016/J.JCLEPRO.2020.125090
- Vinodh, S., & Rathod, G. (2010). Integration of ECQFD and LCA for sustainable product design. Journal of Cleaner Production, 18(8), 833–842. https://doi.org/ 10.1016/j.jclepro.2009.12.024
- Wang, L., Shen, W., Xie, H., Neelamkavil, J., & Pardasani, A. (2002). Collaborative conceptual design—State of the art and future trends. *Computer-Aided Design*, 34(13), 981–996. https://doi.org/10.1016/S0010-4485(01)00157-9
- Wenzel, H., Hauschild, M. Z., & Alting, L. (2000). Environmental assessment of products: Volume 1: Methodology, tools and case studies in product development. Springer Science & Business Media.
- Wimmer, W. (1999). The ECODESIGN checklist method: A redesign tool for environmental product improvements. In Proceedings 1st International Symposium on Environmentally Conscious Design and Inverse Manufacturing, EcoDesign, pp. 685–688. https://doi.org/10.1109/ECODIM.1999.747698
- Wimmer, W., & Züst, R. (2003). ECODESIGN pilot: Product investigation, learning and optimization tool for sustainable product development with CD-ROM (Vol. 3). Springer Science & Business Media.
- Yang, C. J., & Chen, J. L. (2011). Accelerating preliminary eco-innovation design for products that integrates case-based reasoning and TRIZ method. Journal of Cleaner Production, 19(9–10), 998–1006. https://doi.org/10.1016/j.jclepro.2011.01.014
- Zhang, Y., Wang, H. P., & Zhang, C. (1999). Green QFD-II: A life cycle approach for environmentally conscious manufacturing by integrating LCA and LCC into QFD matrices. International Journal of Production Research, 37(5), 1075–1091. https://doi.org/10.1080/002075499191418

SUPPORTING INFORMATION

Additional supporting information can be found online in the Supporting Information section at the end of this article.

How to cite this article: Royo, M., Chulvi, V., Mulet, E., & Ruiz-Pastor, L. (2023). Analysis of parameters about useful life extension in 70 tools and methods related to eco-design and circular economy. *Journal of Industrial Ecology*, 1–25. https://doi.org/10.1111/jiec.13378