## Unpacking the Role of Feedback in Virtual Team Effectiveness

Small Group Research 2022, Vol. 53(1) 41–87 © The Author(s) 2021



Article reuse guidelines: sagepub.com/journals-permissions DOI: 10.1177/10464964211057116 journals.sagepub.com/home/sgr



### Lisa Handke<sup>1</sup><sup>(1)</sup>, Florian Klonek<sup>2</sup><sup>(1)</sup>, Thomas A. O'Neill<sup>3</sup>, and Rudolf Kerschreiter<sup>1</sup><sup>(1)</sup>

### Abstract

Feedback is a cornerstone of human development. Not surprisingly, it plays a vital role in team development. However, the literature examining the specific role of feedback in virtual team effectiveness remains scattered. To improve our understanding of feedback in virtual teams, we identified 59 studies that examine how different feedback characteristics (content, source, and level) impact virtual team effectiveness. Our findings suggest that virtual teams benefit particularly from feedback that (a) combines performance-related information with information on team processes and/or psychological states, (b) stems from an objective source, and (c) targets the team as a whole. By integrating the existing knowledge, we point researchers in the direction of the most pressing research needs, as well as the practices that are most likely to pay off when designing feedback interventions in virtual teams.

### Keywords

computer-mediated communication, virtual groups, teamwork, feedback

In the post-pandemic world, organizations and workers alike are grappling with the reality of collaborative forms of remote work and the question how

- <sup>2</sup>Curtin University, Perth, WA, Australia
- <sup>3</sup>University of Calgary, AB, Canada
- **Corresponding Author:**

<sup>&</sup>lt;sup>1</sup>Freie Universität Berlin, Germany

Lisa Handke, Freie Universität Berlin, Habelschwerdter Allee 45, 14195 Berlin, Germany. Email: lisa.handke@fu-berlin.de

to work effectively in virtual teams (i.e., teams composed of individuals who work interdependently toward a common goal—sometimes under conditions of geographic dispersion—while strongly relying on electronic communication technologies, e.g., Gilson et al., 2015; Raghuram et al., 2019). Several polls indicate that approximately 60% to 70% of workers will prefer to remain virtual to some degree in their work arrangements post-pandemic (Brenan, 2020; IBM, 2020; Ozimek, 2020), and many organizations are planning to make extensive use of virtual teams (e.g., Dropbox Team, 2020; Hartmans, 2021). Therefore, a clear and comprehensive understanding of the factors that contribute to virtual team effectiveness is critical.

One particular challenge faced by virtual teams is the inherent lack of information, especially team feedback (McLarnon et al., 2019), which is defined as information provided to a team to guide its activities (Gabelica et al., 2012). Generally speaking, feedback allows team members to gain and maintain knowledge regarding current states and situations (Carter et al., 2019; DeShon et al., 2004; Geister et al., 2006), make adjustments for guiding future actions, and implement new strategies based on what was learned (e.g., Carter et al., 2019; Donia et al., 2018). Feedback is thus an important vehicle to promote regulatory activity in teams (e.g., Hackman, 1987; Parker & Grote, 2020). In virtual teams, feedback appears to be particularly relevant because observational opportunities are fewer than when teams work in a physically co-located and high-visibility workspace (e.g., Geister et al., 2006; McLarnon et al., 2019). Accordingly, feedback provides virtual teams with information which may otherwise not have been available to them (Handke et al., 2020). Therefore, the effective conveyance and use of feedback may be a critical lever for organizations, managers, and peers for improving virtual team effectiveness.

Not surprisingly, there is a substantive literature of empirical studies investigating the effects of feedback in virtual teams. These studies suggest that feedback in virtual teams can foster team processes (e.g., team learning, Peñarroja et al., 2015), improve team cognition (e.g., shared mental models, Ellwart et al., 2015), and team performance (Jung et al., 2010). What is still puzzling though is that the general feedback literature also suggests that under some conditions, feedback is less beneficial or even harmful (DeNisi & Kluger, 2000; Kluger & DeNisi, 1996). Therefore, uncovering feedback characteristics that work best and minimize harm is equally important. The general feedback literature has attempted to do so through various classifications regarding specific feedback characteristics (e.g., comparing feedback on team processes and states versus feedback on team outputs, individual versus team-level feedback, and subjective versus objective feedback, e.g., Gabelica et al., 2012, 2014; London & Sessa, 2006). However, despite the

clear potential of feedback to serve as a critical source of information and self-regulation in virtual teams, an integration of this literature and—as a result—a classification of feedback characteristics relevant to virtual team effectiveness is still missing. Therefore, a literature review that consolidates the existing evidence on feedback in virtual teams may be beneficial.

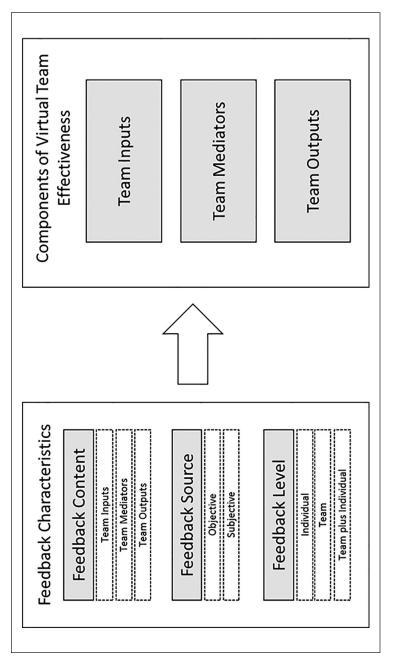
Here, we examine the existing literature on feedback in virtual teams with the goal of investigating whether and how feedback affects virtual team effectiveness as a function of specific feedback characteristics. To do so, we integrate existing feedback classifications (e.g., Alvero et al., 2001; Gabelica et al., 2012; London & Sessa, 2006) with input-mediator-output (IMO) models of team effectiveness (Campion et al., 1993; Ilgen et al., 2005; Marks et al., 2001; Mathieu et al., 2008, 2019). Specifically, we derive three feedback characteristics that we believe to offer the most parsimonious classification of feedback in virtual teams, using a combination of inductive and deductive approaches: (1) feedback content (i.e., giving feedback on team inputs, mediators, or outputs); (2) feedback source (i.e., feedback from subjective or objective sources); and (3) feedback level (i.e., individual level, team level, or as a combination). We use this classification to unpack the empirical effects of feedback on virtual team effectiveness (see Figure 1). Notably, we use the IMO framework not only to classify feedback content but also to disentangle different components of virtual team effectiveness. We believe this guiding framework will contribute to building a more comprehensive understanding of how feedback may be used to enhance virtual team effectiveness. Moreover, our consolidation of the extant literature promises to identify fruitful paths for future research and provide the most useful state of the science for practitioners in light of an increasingly virtual post-pandemic workforce.

In the remainder of this article, we first describe the literature search process, offer a brief definition of the focal constructs, and outline the framework for the synthesis of the key findings. We proceed to illustrate the form and effects of feedback by summarizing the reviewed studies by feedback characteristic. As team virtuality represents the embedding context in our framework, the findings we present are focused on the effects of feedback in virtual teams.

### **Review Methodology and Framework**

### Search Process

We conducted a two-step literature review (Arksey & O'Malley, 2005) integrating research on virtual teams and team feedback. In the first stage, the



## Figure I. Review framework.

Note. Arrow represents the overall assessment of feedback effects in the reviewed studies, ranging from consistently positive (++) to consistently negative (--) effects. Scopus database was searched within social science, psychology, computer science, business, and multidisciplinary subject areas for the following key-words: team/group AND virtual/dispersion/remote/tele\*/distance/media use/ computer-mediated/computer-supported/distributed/online/electronic brain-storming/ICT AND feedback/awareness/peer assessment/debrief.

We expanded the keywords regarding team feedback to studies on (group) awareness, peer assessments, and debriefs, as these constitute related concepts that are widely studied. We directly excluded studies that were not based on adults. This was to ensure that our findings would be sufficiently distinct from other research domains, such as human-autonomy teams (HATs; i.e., teams of humans and intelligent, autonomous agents; O'Neill, McNeese et al., 2020). Additionally, the term *team* and/or *group* had to occur in the publication title (and not only in the abstract), to guarantee a strong group/ team focus. In the second stage of the review process, manual searches were conducted for articles on feedback in virtual teams without indicating this in the title and/or abstract.

This search strategy generated 1,338 returns in Stage 1. We screened articles based on the title and abstract for research articles meeting three criteria. First, we only included studies reporting on empirical research. Second, a study had to include topics mentioning both team virtuality and team feedback. Specifically, we looked for studies reporting on how variations in feedback were associated with variations in the respective dependent variables. Third, studies had to have a team-level focus, meaning that they did not necessarily have to perform their analyses on the team level, but that the focal outcome(s) were relevant to team functioning and effectiveness. For instance, factors at the individual level, such as an individual team member's contribution to the team, their helping behaviors, or their performance toward the collective outcome were considered relevant to the team (see Mathieu et al., 2019).

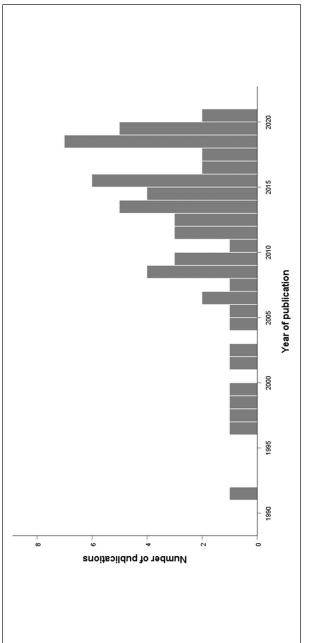
Two of our authors double-coded a subsample of 200 of the 1,338 studies (i.e., ~15%). The inter-coder reliability was  $\kappa = .75$ , reflecting a high level of agreement regarding decisions to include an article or not (values of .61  $\leq \kappa \leq$  .80 reflect substantial point-by-point agreement; Landis & Koch, 1977). Accordingly, the remaining 1,138 studies were coded independently for suitability by the first author. This initial screening process revealed 79 studies for further inspection.

In a next step, we analyzed the full articles of the remaining 79 studies to ensure they still satisfied the inclusion criteria. This process revealed a further 24 studies that did not meet our criteria. For example, some did not occur in a collaborative setting (e.g., individuals playing first-person shooter games), and others constituted duplicate studies (e.g., conference proceedings). As a result, Stage 1 yielded 55 studies that we considered suitable for our review. In Stage 2, we conducted a further manual search to find studies that complied with our inclusion criteria by looking at (a) a review on work design in virtual teams (which included feedback as one of its core variables), and (b) literature on team feedback which had been conducted in a virtual context but did not explicitly mention this in title or abstract. Four additional studies were included when it became apparent, only by reading the full article, that they dealt with feedback in virtual teams and this could not have been picked up by our search query in Stage 1. Accordingly, Stage 2 resulted in a final list of 59 studies that formed the basis of our review (see Appendix).

Sample overview. Our final review sample of 59 studies were published between 1991 and 2020. Figure 2 depicts a histogram of the reviewed publications sorted by year, showing an increasing trend over time. Leaning on Gibbs et al. (2017), we classified our studies based on these sample characteristics: journal discipline, data collection (field vs. lab), study design (experimental vs. quasi-experimental vs. survey), sample type (organizational vs. student), and geographic context within which these studies were conducted. See Table 1 for an overview of these sample characteristics.

The reviewed studies represented various disciplines, with the majority (k=30 studies) originating in computer science. Of the 59 studies, 52 were feedback intervention studies (i.e., studies that manipulated feedback). The remaining seven studies (six field survey studies and one lab experiment) looked at the effects of feedback but did not systematically manipulate it. Of the intervention studies, 34 were lab studies and 18 were field-based quasiexperiments. We defined lab studies as experiments (i.e., independent variables are systematically manipulated; participants are randomly assigned to conditions) with ad-hoc groups working within a setting under the researchers' control, often with the unintended consequence that the team/group activities are somewhat unrealistic (e.g., Podsakoff & Podsakoff, 2019; Purvanova, 2014). In contrast, field studies investigated target behaviors in the teams' natural environment, with teams working on complex, crossfunctional issues over longer periods (e.g., Alvero et al., 2001; Purvanova, 2014). Following Gibbs et al. (2017), we coded classroom studies (i.e., studies where students work on projects as part of regular, graded class activities) as field studies because these projects often lasted several weeks or months with teams engaging in a series of complex and meaningful tasks. Field studies could be non-experimental, experimental, or quasi-experimental (see Podsakoff & Podsakoff, 2019).

Only four of the reviewed studies drew on organizational samples (with one study consisting of both students and employees). Student teams are





Characteristic	Category	% per Category
Journal disciplines	Computer Science	50.8%
	Psychology	16.9%
	Management <sup>a</sup>	15.3%
	Education <sup>b</sup>	11.9%
	Other	5.1%
Data collection	Lab	59.3%
	Field	40.7%
Study Design	Experimental <sup>c</sup>	72.9%
, 0	Quasi-Experimental <sup>d</sup>	16.9%
	Survey	10.2%
Sample type	Student	93.2%
	Organizational	5.1%
	Mixed	1.7%
Cultural context	European	32.2%
	Asian	18.6%
	North American	16.9%
	Cross-cultural	8.5%
	Unknown	23.7%

Table	۱.	Sample	Characteristics.
-------	----	--------	------------------

<sup>a</sup> Including studies at the intersection of management and psychology; <sup>b</sup> Including studies at the intersection of education and computer science; <sup>c</sup> With the exception of one study where feedback was measured as a process variable, these studies were all feedback intervention studies (i.e., studies that systematically varied feedback) <sup>d</sup> all feedback intervention studies

typically artificially composed and work on the task for course credit or in the context of class assignments. In contrast, organizational teams are teams of employees working on ongoing, paid work assignments (Gibbs et al., 2017; Purvanova, 2014). In our review sample, the organizational teams did not necessarily consist of team members that usually worked together but that potentially came together from various organizations to participate in the study. For instance, two of these were employees that participated in the experiment because it was embedded into a developmental seminar (Hiltz et al., 1991; Michinov & Primois, 2005). With regards to the cultural context, the majority (k=19) of the reviewed studies were conducted in European countries. Only five studies drew on cross-cultural samples, such as in the context of the X-Culture international consulting competition (McLarnon et al., 2019; Tavoletti et al., 2019).

Finally, the reviewed studies showed large variations regarding their sample sizes. On the team/group level, sizes ranged from only two teams to as many as 1,839 teams (M=85.36; Md=36; SD=259.42). Only five studies analyzed interaction effects among different levels (or conditions) of virtuality and feedback. The remainder investigated feedback in virtual teams only. Team-level sample sizes, setting (i.e., virtual; virtual vs. face-to-face), study design, and data collection are noted for each study in the Appendix.

### Key Definitions

*Team virtuality.* Even though team virtuality has been considered as a multidimensional construct, involving dimensions such as technology use, geographic dispersion, national diversity (e.g., Foster et al., 2015; Schulze & Krumm, 2017), the most common and distinct feature in our review is the extent to which teams have to rely on communication technologies (e.g., Ganesh & Gupta, 2010; Hoch & Kozlowski, 2014; Kirkman & Mathieu, 2005). Accordingly, technology reliance constitutes the conceptual foundation adopted in this review (i.e., virtual teams rely strongly or even exclusively on technologies to communicate and coordinate their actions, Dixon & Panteli, 2010; Kirkman & Mathieu, 2005). For the sake of simplicity, we contrast virtual teams against traditional or face-to-face teams, as this approach is consistent with the dichotomy that dominates the extant literature (see e.g., Handke et al., 2020; Schulze & Krumm, 2017).

*Team feedback*. Team feedback is commonly defined as information provided to a team to increase team performance (Geister et al., 2006; see also Earley et al., 1990; Kluger & DeNisi, 1996). Moreover, team feedback constitutes information that is given in a team setting (to team members individually or the team as a whole), as opposed to feedback considering individuals independently of the collaborative context (see also Gabelica et al., 2012). However, this widely applicable definition gives little indication as to *what type* of information constitutes feedback and *how* this may contribute to an improvement in team performance. As posited by self-regulation theory (Carver & Scheier, 1998), human behavior is guided by the desire to reduce discrepancies between current and desired states (i.e., goals). In this context, providing teams with feedback enhances a shared awareness of their current state, which is then compared to the team's goals or desired states, in theory resulting in a coordinated effort to reduce discrepancies (Kozlowski et al., 1996; Park et al., 2013; Schmidt & DeShon, 2007; Vancouver et al., 2010).

To reduce these discrepancies, teams benefit from information about the outcomes of their activities but also to antecedent factors (i.e., input variables)

that constrain or enable the team's interactions as well as the processes and psychological states that convert inputs to outcomes (i.e., mediating variables; e.g., Mathieu et al., 2008, 2017, 2019). More specifically, we define team feedback as information provided to the team regarding events, features, processes, and psychological states relative to task completion or teamwork, as well their resulting outcomes, to guide the team's future activities (see also Gabelica et al., 2012; Nadler, 1979).

Team effectiveness. Team effectiveness is typically studied using IMO frameworks, which distinguish between team inputs, team mediators, and team outcomes (e.g., Ilgen et al., 2005; Mathieu et al., 2008; McGrath, 1984). *Team inputs* are defined as "antecedent factors that enable and constrain members" interactions" (Mathieu et al., 2019, p. 18; e.g., team work design). *Team mediators* "explain why certain inputs affect team effectiveness" (Ilgen et al., 2005, p. 519) and pertain to team processes (i.e., team interactions, e.g., communication) as well as team emergent states (i.e., psychological states correlating with team interactions, e.g., cohesion). *Team outputs* are the results but also by-products of team activities, which can encompass performance but also affective reactions (e.g., team viability; see Mathieu et al., 2008). The IMO model serves as a guidance for developing our review framework which we describe further below.

### **Review Framework**

We organized our findings into an overall guiding framework. Figure 1 shows that team feedback affects virtual team effectiveness. Specifically, our framework allows us to classify the reviewed studies based on (1) their feedback characteristics, (2) an overall assessment of feedback effectiveness; and (3) their outcomes in terms of components of virtual team effectiveness. In the following, we will present the different elements of our framework and explain our coding process.

Feedback characteristics. As feedback can vary in certain characteristics which can influence the effect feedback has on team effectiveness, studies were classified based on three characteristics identified in the feedback literature: feedback content, source, and level (e.g., Alvero et al., 2001; Balcazar et al., 1985; Gabelica et al., 2012; London & Sessa, 2006). We reviewed the literature to identify the most commonly distinguished feedback characteristics. At the same time, we considered which aspects would most likely offer a meaningful distinction among the reviewed studies. For instance, categories such as feedback medium (Alvero et al., 2001; labeled *feedback* 

*mechanism* by Balcazar et al., 1985), would have shown little variance in the reviewed studies as almost all of them communicated feedback through some type of graph/visualization. Our objective was thus to identify feedback characteristics that would be both broad enough to be easily applied to the reviewed studies but also narrow enough to retain as much specificity of findings as possible. The result of this combination approach were three distinct feedback characteristics, outlined in detail below. While further feedback characteristics (e.g., feedback valence, temporal delay between target behaviors/perceptions and feedback, expecting but not necessarily receiving feedback, feedback visualization design) appeared to influence the effect of feedback in some of the reviewed studies, these characteristics rarely varied, so that they would not have offered a meaningful distinction between the reviewed studies.

Feedback content. We extend previous classifications (which sometimes identify feedback type or feedback purpose, e.g., Gabelica et al., 2012; London & Sessa, 2006) by defining feedback content as the primary focus of feedback. The literature has traditionally distinguished two different content areas: task/outcome/performance feedback and process feedback (e.g., Gabelica et al., 2012; Nadler, 1979). While outcome feedback reflects information about task performance itself, process feedback reflects how the task was performed. To align our team feedback definition above with existing team effectiveness frameworks (IMO model, e.g., Ilgen et al., 2005; Mathieu et al., 2008), we propose that feedback can be given with regards to team inputs, mediators (i.e., team processes, emergent states) as well as outcomes. Accordingly, we coded feedback content based on the following classification: Team input feedback describes information given about antecedent features that enable or constrain team members' interactions. Team mediator feedback reflects information about interdependent activities and psychological states relative to task completion or teamwork. Finally, team output feedback constitutes information concerning results and valued by-products of team activities.

*Feedback source*. Team feedback can originate from different sources (e.g., Carter et al., 2019; London & Sessa, 2006). At this stage, we note that the term feedback source is often confounded with the various agents that present feedback. However, especially in the virtual context, the source of information (e.g., a co-worker) is often not the same as the agent presenting it (e.g., a communication technology) or the mechanism by which it is presented (e.g., verbally, written, or visual). Thus, we define feedback source as the extent to which feedback originates from subjective percep-

tions, opinions, or judgments or—inversely—from more objective measures (see also Balcazar et al., 1985; London & Sessa, 2006; Rotem & Glasman, 1979). Accordingly, our coding scheme differentiated between two categories of feedback source: Subjective and objective feedback. *Subjective feedback* constitutes information about perceptions, opinions, or judgments of features, processes, and psychological states relative to task completion or teamwork in order guide the team's future activities (see Morgeson & Humphrey, 2006). *Objective feedback*, on the other hand, describes information on task completion or teamwork stemming directly from actions and events in the team environment or team members' behaviors, leaving the process of judgment either to the recipient or a predefined algorithm. A predefined algorithm could be the calculation of participation equality based on team members' contributions (number of keystrokes, number of messages), for instance, but it could also be the comparison of decisions based on predefined correct/optimal solutions.

Feedback level. Feedback in teams may also vary according to the level of the recipient (Gabelica et al., 2012; London & Sessa, 2006). In accordance with previous classifications (e.g., DeShon et al., 2004; Gabelica et al., 2012), we coded studies as either individual-level, team-level, or team- plus individual-level feedback. *Individual-level feedback* described information that targets only individual team members, whereas *team-level feedback* targets the team as a whole. *Team-plus individual-level feedback*, in turn, targets both the team and its individuals simultaneously, which means that team members obtain information about themselves as well as how they relate to others at the same time. For example, team-plus individual-level feedback could be a bar graph where each team members' rating (of, e.g., motivation) is represented by a separate bar, making it possible to compare oneself with all other team members. Alternatively, ratings by other team members could also be aggregated to one score, thereby enabling comparisons between oneself and the team as an entity.

**Overall assessment.** To ease interpretation of feedback effects, we classified all studies based on their overall assessment. Leaning on Gabelica et al. (2012) we thus speak of (a) *positive effects*, when feedback was associated with uniformly positive effects on measured outcome variables (++); (b) *partially positive effects*, when feedback was associated with positive effects on some outcome variables and no effect on others (+); (c) *mixed effects*, when feedback was associated with positive effects, when

feedback was associated with negative effects on some outcome variables and no effect on others (-); (e) *negative effects*, when feedback was associated with uniformly negative effects on measured outcome variables effects (--); and (f) *no effects*, when feedback did not result in any changes with regards to the dependent variables (NE).

*Components of virtual team effectiveness.* In accordance with input-mediatoroutput (IMO) models of team effectiveness (Campion et al., 1993; Ilgen et al., 2005; Mathieu et al., 2008), we differentiated the measures of feedback effects employed in the reviewed publications into team inputs, team mediators, or team outputs. Examples for team inputs include work design (e.g., team member's workload) or team members' knowledge, skills, and other characteristics (KSAOs) relevant to task- or teamwork (e.g., team members' preferences for a certain decision outcome). Examples for team mediators are team processes, such as communication or coordination as well as team emergent states, such as motivation or team mental models. Team outputs typically encompassed team or individual performance (toward a team goal), such as the quantity/quality of generated ideas or task completion time.

### **Coding Process**

To analyze the reviewed articles, the first author went through all the studies to extract information relevant to categorization (e.g., information on feedback operationalization, dependent variables; comparable to first-order analysis, attribute coding, and magnitude coding in qualitative research, e.g., Gioia et al., 2013; Saldana, 2013). Subsequently, both the first and second author went through the information to categorize the reviewed studies with regards to the three feedback characteristics (content, source, and level). Any discrepancies were discussed and consensus was achieved through jointly refining the definitions of the three feedback characteristics and their respective categories as detailed above (see also Gioia et al., 2013). Classification of the components of virtual team effectiveness and the overall assessment was performed jointly by the first and the second author.

During the coding process, we also found studies that we could not classify within our coding scheme (see Table 2, column Other). Many of these included studies in which feedback levels differed depending on the type of information that was given. For instance, this could mean that team members were given team-level feedback with regards to one construct (e.g., teamlevel aggregates of team process perceptions) and team-level plus individual feedback with regards to another construct (e.g., evaluations of all team

Feedback level           ck source         Individual         Team         Feedback level           + Subjective         k = 1 (++)         k = 1 (++)         k = 1 (++)           k = 2 (1 ++, 1 +/-)         k = 2 (1 ++, 1 +/-)         k = 1 (+)         k = 1 (+)           n         k = 2 (1 ++, 1 +/-)         k = 2 (1 ++, 1 +/-)         k = 1 (+)         k = 1 (+)           n         k = 1 (NE)         k = 1 (NE)         k = 1 (++)         k = 1 (++)         k = 1 (++)           + Subjective         k = 1 (NE)         k = 1 (+)         k = 1 (+)         k = 1 (+)         k = 1 (+)	l able 2.	Number of Reviewed	studies per Feedba	ck Characteristic a	I able 2. Number of Keviewed Studies per Feedback Characteristic and Overall Effectiveness of Feedback.	of Feedback.	
ntFeedback sourceIndividualTeam + individualntFeedback sourceIndividualTeam + individualObjectiveSubjective $k = 1 (+)$ $k = 2 (1 + +; 1 +)$ SubjectiveSubjective $k = 2 (1 + +, 1 +/-)$ $k = 1 (+)$ ConjectiveSubjective $k = 2 (1 + +, 1 +/-)$ $k = 1 (+)$ Subjective $k = 2 (1 + +, 1 +/-)$ $k = 1 (+)$ $k = 1 (+)$ Comparison $k = 2 (1 + +, 1 +/-)$ $k = 1 (+)$ $k = 1 (+)$ Comparison $k = 1 (NE)$ $k = 1 (+)$ $k = 1 (+)$ torObjective $k = 1 (NE)$ $k = 1 (+)$ torSubjective $k = 1 (+)$ $k = 1 (+)$ torSubjective $k = 2 (1 + + 1, 1, 2, 2, 2, 3, 3, 3, 3, 3, 3, 3, 3, 3, 3, 3, 3, 3,$	Foodback				Feedback level		
$ \begin{array}{cccc} \mbox{Objective} & k = 1 \ (+) & k = 2 \ (1++;1+) & k = 2 \ (1++;1+) & k = 2 \ (1++;1+) & k = 1 \ (+) &$	content	Feedback source	Individual	Team	Team + individual	Comparison	Other
Subjective       Subjective       k = 2 (1 ++; 1 +)         Objective + Subjective       k = 1 (+)       k = 1 (+)         Objective       k = 2 (1 ++, 1 +/-) k = 16 (6 ++, 9 +, 1+/-)       k = 1 (+)         Subjective       k = 2 (1 ++, 1 +/-) k = 2 (1 ++, 1 +) k = 6 (3 +; 1 NE; 2 -)         Objective + Subjective       k = 1 (+)       k = 1 (++)         Comparison       k = 1 (NE)       k = 1 (+)         A Objective + Subjective       k = 1 (++)       k = 1 (+)         Subjective       Subjective       k = 1 (++)         Consprise       k = 1 (++)       k = 1 (++)         Subjective       k = 2 (1 ++, 1, 1, 1, 1, 1, 1, 1, 1, 1, 1, 1, 1, 1,	Input	Objective			k = I (++)		k = I ( +)
$ \begin{array}{llllllllllllllllllllllllllllllllllll$		Subjective			k = 2 (1 + +; 1 +)		
Objective         Cbjective $k = 2 (1 +, 1 +/.) k = 16 (6 ++, 9 +, 1+/.)$ Subjective $k = 2 (1 ++, 1 +/.) k = 2 (1 ++, 1 +) k = 6 (3 +; 1 NE; 2 -)$ Objective + Subjective $k = 1 (1 +) k = 1 (1 +) k = 1 (1 +)$ Comparison $k = 1 (NE) k = 1 (1 +) k = 1 (1 +) k = 1 (1 +) k = 1 (1 +)$ A Objective $k = 1 (1 +) k $		Objective + Subjective			k =  (+)		
k = 2 (1 + +, 1 + /-) k = 2 (1 + +, 1 +) k = 6 (3 +; 1 NE; 2 -) + Subjective $k = 1 (NE)$ $k = 1 (NE)$ $k = 1 (+)$ $k = 2 (++)$ $k = 2 (1 + + 1.2) k = 1 (2)$ $k = 2 (1 + + 1.2) k = 1 (2)$	Mediator	Objective		k = 2 (1 +, 1 +/-)	k = 16 (6 ++, 9 +, 1+/-)		k = 1 (+)
+ Subjective $k = 1 (++)$ k = 1 (++) $k = 1 (++)k = 1 (++)$ $k = 1 (+)+ Subjective k = 1 (++) k = 2 (++)k = 2 (1 + + 1 - 2)$ $k = 2 (++)$ $k = 2 (++)$		Subjective	k = 2 (1 + +, 1 +/-)	k = 2(1 + +, 1 +)	) k = 6 (3 +; I NE; 2 -)		
on $k = 1$ (NE) k = 1 (++) $k = 1$ (+) + Subjective $k = 1$ (++) $k = 1$ (++) k = 2 (1++ 1.2) $k = 1$ (2) $k = 2$ (++)		Objective + Subjective			k = 1 (++)		
+ Subjective k = 1 (++) $k = 1 (+)$ $k = 1 (++)$ $k = 2 (++)$ $k = 2 (1 ++1)$ $k = 2 (1 ++1)$ $k = 2 (1 ++1)$		Comparison		k = I (NE)			
It Subjective Objective + Subjective $k = 1$ (++) Objective $k = 2$ (++) $k = 2$ (+) $k = 2$ (++) $k = 2$ (+) $k = 2$ (++) $k = 2$ (++) $k = 2$ (++) $k = 2$ (+) $k = 2$ (++) $k = 2$ (+) $k = 2$ (++) $k = 2$ (+)	Mediator +	Objective		k = 1 (++)	k =  (+)		
Objective + Subjectivek = 1 (++)Objectivek = 2 (++)Subjectivek = 2 (1 + + 1 -) $k = 2 (1 + + 1 - 1)$ k = 1 (-) $k = 2 (1 + + 1 - 1)$ k = 1 (-)	Output	Subjective					k = 5 (2 + +, 3 +)
Objective $k = 2 (1 + + 1 - 1) = 1 (2)$ $k = 2 (1 + + 1 - 1) = 1 (2)$ $k = 2 (1 + + 1 - 1)$		Objective + Subjective			k = 1 (++)		k = 4 (2 ++, 2 +)
l = 1 (l + 1 - l) = 1	Output	Objective			k = 2 (++)	k = 3 (1+, 2 +/-) k = 1 (++)	k = 1 (++)
		Subjective	k = 2 (1 + +, 1 -) $k = 1 (-)$	k = 1 (-)	k = 2 (1 + +, 1 + -)		

ack.
Feedb
s of l
enes
ectiv
ull Effe
Overa
0
: and
ristic
acte
Char
<u>×</u>
edbac
Fee
s pei
tudie
sd Si
view
é
£
ber o
nmp
Ź
ä
A)
able
Ъ.

NUCE. COMPARISON – COMPARISON OF DIREPENT PRECIDENCES OUTCES/OTHERENT LEEODACK REVEIS DELWEEF OCULOTONS, CUTET – SUMMES WHERE REEODACK REVEI COULD NO. DE classified, "+" = overall partially positive effects of feedback "++" = overall positive effects of feedback; "-" = overall partially negative effects of feedback; "-" = overall negative effects of feedback; "+/."= mixed (positive and negative) overall effects of feedback; "NE = overall no effect of feedback; k = number of studies members' unique contributions in a presented in a joint document). Accordingly, the unique contributions of the different feedback levels to team outcomes could not be distinguished in these studies.

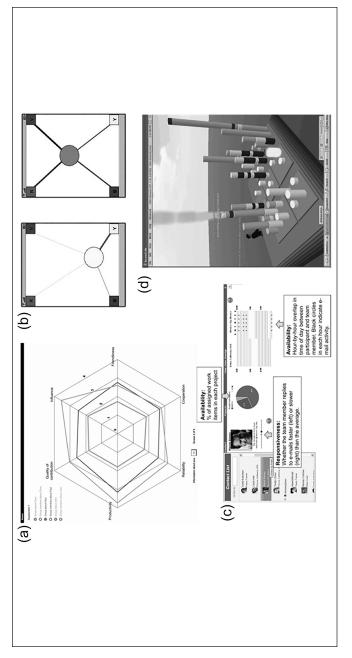
### Results

We provide a structured overview of how team feedback affects team outcomes within the context of virtuality by using the review framework depicted in Figure 1 to unpack the findings in the reviewed studies. To do so, we consider each team feedback characteristic (beginning with feedback content) with its underlying categories separately. Specifically, we first give examples of how the respective feedback characteristics were operationalized in the reviewed studies and give some higher-level background information on study designs and/or team types commonly employed in these studies. Second, we present the overall assessment of feedback effectiveness reported in the reviewed studies. Third, we detail how feedback impacted different components of virtual team effectiveness. Table 2 gives an overview of the reviewed studies per feedback characteristic and their overall assessment.

### Feedback Content

*Team input feedback.* We found only five studies evaluating the effect of input feedback (i.e., Hong et al., 2018; Jongsawat & Premchaiswadi, 2014; Romero et al., 2009; Sonderegger et al., 2013; Trainer & Redmiles, 2018). These studies typically operationalized input feedback in form of visualizations reflecting information such as team members' work schedules (Romero et al., 2009; Trainer & Redmiles, see Figure 3c) or pre-discussion preferences (Hong et al., 2018). Overall, all five studies drew on feedback interventions (i.e., systematic variations of feedback), and four of these were lab studies.

All studies showed (partially) positive overall effects (see Table 2; positive effects: k=2, ++; partially positive effects: k=3, +). Three studies showed that input feedback resulted in increased positive team emergent states (i.e., group awareness, which was broadly defined as consciousness and information of various aspects of the group and its members; Jongsawat et al., 2014). One interesting finding is that input feedback could also result in improvements in factors that serve as inputs for future team performance episodes. Specifically, one study which varied both levels of team virtuality and levels of team feedback showed that feedback about inputs improved workload for virtual teams, but not for the non/low virtuality (i.e., face-toface) teams (Sonderegger et al., 2013). That is, virtual teams who received



# Figure 3. Exemplary feedback operationalizations.

activities on specific tasks. From "TeamWATCH: Visualizing development activities using a 3-D city metaphor to improve conflict detection and team awareness." by Ye distributed software teams," by Trainer and Redmiles (2018). Copyright 2018 Elsevier Ltd. Reprinted with permission. (d) Second Life representation of team members' time interactions. From "Sociometric badges: Using sensor technology to capture new forms of collaboration," by Kim et al. (2012). Copyright 2012 John Wiley & Sons, Note. (a) radar plot visualizing team members' perceptions of each other. From "Group awareness of social and cognitive performance in a CSCL environment: Effects of a peer feedback and reflection tool," by Phielix et al. (2011). Copyright 2010 Elsevier Ltd. Reprinted with permission. (b) node graph depicting team members' real-Ltd. Reprinted with permission. (c) widgets visualizing team members' responsiveness and availability. From "Bridging the gap between awareness and trust in globally et al. (2018). Copyright 2018 Ye et al. input feedback (team members' emotional states before collaboration) reported a lower workload in comparison to virtual teams that received no input feedback. In contrast, face-to-face teams that received input feedback reported a higher workload than face-to-face teams without feedback.

Team mediator feedback. We identified 31 studies evaluating the effects of feedback about team processes and psychological states (i.e., mediator feedback). Team mediator feedback was typically operationalized by graphs, which varied in size to reflect relative or absolute levels of team processes or states (e.g., Konradt et al., 2015; Leshed et al., 2009). The majority of these studies were lab experiments (k=16), followed by field quasi-experiments (k=7), field experiments (k=7), and one survey study.

Most of the reviewed studies showed overall (partially) positive effects (positive effects: k=9, ++; partially positive effects: k=15, +) for mediator feedback. Typically, mediator feedback in virtual teams was shown to improve key team processes, such as team coordination (Meyer & Dibbern, 2012), team interactions and team learning (Lin & Tsai, 2016; Ma et al., 2020), cohesion (Lin & Tsai, 2016), cooperation (yet only for virtual, not face-to-face teams, Kim et al., 2012), or participation equality (Margaritis et al., 2006). Mediator feedback was also shown to improve psychological states, such as group awareness (Janssen et al., 2011; Meyer & Dibbern, 2012), cohesion (Kahai et al., 2012), and team mental models (Ellwart et al., 2015). We identified nine studies that hypothesized and confirmed positive effects for mediator feedback on team performance (e.g., Geister et al., 2006; Hollenbeck et al., 1998; Krancher et al., 2018; Liu et al., 2018). In some studies, mediator feedback enhanced positive associations between team processes (e.g., communication) and performance (e.g., Krancher et al., 2018; McLarnon et al., 2019).

Very few studies (mixed effects: k=3, +/-; partially negative effects: k=2, -) found negative effects of team feedback on the dependent variables (e.g., productivity/participation, Hiltz et al., 1991; Tavoletti et al., 2019; or team performance, Hiltz et al., 1991). However, some of these studies also suggest that the negative effects of feedback depend on how it was delivered. For instance, Kahai et al. (2012) found that feedback positivity (i.e., "positivity in the sentiments and attitudes expressed toward the input provided by group members," p. 718) impeded team decision quality; additionally Glynn et al. (2001) found that team performance was only impaired when feedback was given with a temporal delay; without this delay, performance could actually be improved.

*Team output feedback.* We identified 11 studies evaluating the effects of output feedback (e.g., Jung et al., 2010; Wang et al., 2019). In terms of operationalization, team output feedback typically gave a count of correctly solved tasks (e.g., DeShon et al., 2004; Suleiman & Watson, 2008). Nine of these were lab studies, one was a field experiment, and one was a field quasi-experiment.

Overall, findings appear mixed. Six studies produced (partially) positive effects (positive effects k=5, ++; partially positive effects: k=1, +), three produced mixed (k=3, +/-) effects, and two studies produced partially negative effects (k=2, -). Regarding the positive effects, four studies found positive associations between output feedback and team performance (i.e., DeShon et al., 2004; Jung et al., 2010; Roy et al., 1996; Suleiman & Watson, 2008). In addition, reviewed studies also showed positive effects for output feedback for improving team mediators, such as communication (Buder & Bodemer, 2011), higher engagement in social interactions (Wang et al., 2019), and motivation (Hertel et al., 2008). However, a marginally significant interaction effect in Hertel et al.'s (2008) study suggests that motivation gains were slightly higher for faceto-face compared to virtual teams.

Regarding negative effects, five studies reported negative relationships between output feedback and team trustworthiness/trust (Jaakson et al., 2019), workload (Ostrander et al., 2020), participation (Buder & Bodemer, 2011), social loafing (Suleiman & Watson, 2008), and team performance (Marler & Marett, 2013). In sum, the effects of output feedback appear inconsistent, suggesting that they may depend on other features, such as the context in which feedback is administered in (e.g., was feedback used for a task in which team members focused on differences rather than similarities; Buder & Bodemer, 2011), how feedback was administered (e.g., whether feedback was delivered to the team or individuals, DeShon et al., 2004; Suleiman & Watson, 2008), and feedback valence (i.e., positive vs. negative feedback, Jaakson et al., 2019).

*Combinations of feedback content.* We identified twelve studies, which combined feedback about processes (and/or psychological states) with feedback about team performance (e.g., Peñarroja et al., 2015, 2017; see Table 2, Column mediator + output). Combinations of process and performance feedback were often provided by giving participants the possibility to monitor what remote team members were doing, or measuring how much online group work was extensively shared and discussed (i.e., process information) in combination with information/feedback on how well everyone was performing (i.e., feedback on performance from a supervisor/instructor). Most of these were laboratory studies (k=6), followed by correlative field studies (i.e., survey studies, k=5) and one quasi-experimental study.

All of these studies showed (partially) positive effects of team feedback (positive: k=6, ++; partially positive: k=6, +). Positive associations were found for outcomes such as time management, emotion management, and motivation management that are critical skills in collaborative online groupwork (Xu et al., 2013a, 2013b, 2014, 2017). Moreover, combined feedback also showed to be positively associated with cohesion, information elaboration, team learning (Peñarroja et al., 2015, 2017), and functional conflict management (Martínez-Moreno et al., 2015). Our literature search also identified some contextual moderators that enhance the positive effect of process-and-performance feedback, such as a high level of trust (Peñarroja et al., 2015) or the team's openness to new experiences (Sanchez et al., 2018). Interestingly, Sanchez et al. (2018) showed that virtual teams with members who are less open to novel experiences benefit more from combined feedback interventions through a positive effect on team cohesion. The authors argued that process-and-performance feedback in these "less open-minded" (p. 145) virtual teams could help team members to take on new perspectives and learn from their peers.

### Feedback Source

Subjective feedback. From the 59 studies, we identified 22 studies providing a form of subjective feedback to the virtual teams (and their respective members). Studies drawing on subjective sources typically used visualizations, such as bar graphs (e.g., Geister et al., 2006; Hong et al., 2018), line graphs (Phielix et al., 2011; Schoor et al., 2014; see Figure 3a), or scatter plots (e.g., Buder & Bodemer, 2008; Puhl et al., 2015). Some studies drew on verbal feedback directly from other team members or the instructor (e.g., Marler & Marett, 2013; Xu & Du, 2013). These studies were distributed fairly evenly across the different research designs, with a little less than half of them conducted in a laboratory (k=9), and the rest in a field setting (survey studies: k=5; field quasi-experiments: k=5; field experiments: k=3).

Overall, most of these studies reported (partially) positive effects (positive: k=7, ++; partially positive: k=8+). Regarding positive effects, the reviewed studies showed that subjective feedback was positively associated with reflection (Konradt et al., 2015), minority influence (Buder & Bodemer, 2008), participation (Puhl et al., 2015), coordination (McLarnon et al., 2019), and performance (Geister et al., 2006). Some studies showed interaction effects between subjective feedback and levels of virtuality. For example, Sonderegger et al. (2013) showed that subjective feedback (e.g., information about participants' self-reported mood) was more conducive for virtual teams' perceived workload and performance in comparison to non-virtual teams interacting in a face-to-face condition.

However, we also identified four studies that reported partially negative effects for subjective feedback on team mediators and team performance outcomes. Among these studies, Tavoletti et al. (2019) used a quasi-experimental design and evaluated the effect of peer evaluations in an impressive sample of 895 transnational global virtual teams throughout an entire 10-week project and showed that under the subjective feedback condition, virtual teams showed lower levels of average productivity and motivation, and no clear evidence of improved team performance. The authors discuss how subjective feedback (in particular when it originates from peers) can produce counterproductive team dynamics because "group members have an incentive to intentionally distort their evaluations of peers downward as a way of enhancing their own relative performance rating" (Tavoletti et al., 2019, p. 336)

*Objective feedback.* We found 29 studies drawing only on objective feedback sources. Objective feedback was presented in form of (1) node graphs (typically employed in social network analysis to depict the structure of team interactions; e.g., Gutwin & Greenberg, 1999; Janssen et al., 2011); (2) icons giving information on team members' attributes and behaviors, such as time allocation to the team project (Romero et al., 2009), responsiveness to emails (Trainer & Redmiles, 2018), and files currently worked on (Ye et al., 2018, see Figure 3d); or (3) displays of team members' contributions (e.g., Michinov & Primois, 2005; Ostrander et al., 2020). Two-thirds of these studies were conducted in the lab (k=20). The remainder were three field quasi-experiments, five field experiments, and one survey study.

Nearly all these studies reported partially positive (k=14, +) or positive (k=11, ++) effects on measured outcome variables. Many studies reported positive effects of objective feedback on team performance (such as the number and quality of generated ideas, e.g., Jung et al., 2010; Michinov & Primois, 2005), followed by positive effects for objective feedback on team processes (e.g., participation, Castro-Hernandez et al., 2014; Martino et al., 2009) or team emergent states, such as group awareness (Janssen et al., 2011; Ye et al., 2018).

Four studies (e.g., Kahai et al., 2012; Ostrander et al., 2020) reported mixed effects, meaning that some outcome variables were negatively associated with objective feedback. For instance, one study found negative effects of objective feedback on perceived workload (Ostrander et al., 2020). The

authors evaluated the effects of objective feedback for 16 pairs of learners working on a collaborative problem-solving task in a virtual environment. Specifically, during collaboration, team members' actions were automatically assessed as being above, at, or below expectations. The results of this study revealed a possible unintended consequence, with team-level objective feedback contributing to higher levels of perceived workload (self-reported frustration and task load) than in the control condition. These results suggest that processing feedback during taskwork could constitute an excessively high cognitive demand.

Finally, one quasi-experimental field study directly contrasted the effects of objective against subjective feedback but found no effects on team communication (Borge & Rosé, 2016).

Combinations of feedback sources. We found seven studies combining subjective and objective feedback. For example, in a series of publications using the same sample and experimental procedure (Martínez-Moreno et al., 2015; Peñarroja et al., 2015, 2017; Sanchez et al., 2018), participants were given combined objective-and-subjective feedback. Subjective feedback used team members' perceptions of key team processes (e.g., planning, coordination), which were displayed graphically. For objective feedback, participants received a document that showed individual and team performance scores provided by experts. All of these studies combining subjective and objective feedback drew on quasi-experimental or experimental designs (lab experiments: k=6; field quasi-experiment: k=1).

All of these studies reported (partially) positive effects (positive: k=4, ++; partially positive: 3+). Specifically, the four related articles reported positive effects of feedback on different team mediators (i.e., team learning, Peñarroja et al., 2015), functional conflict management (Martínez-Moreno et al., 2015), cohesion (Sanchez et al., 2018), and reduced social loafing (Peñarroja et al., 2017). The other studies combining two feedback sources revealed further positive effects on team mediators (participation and team learning, Lin, 2018) and team performance (Hollenbeck et al., 1998; Jongsawat et al., 2014).

### Feedback Level

*Individual-level feedback.* In four studies, feedback for virtual teams was exclusively provided at the individual level. In terms of feedback operationalization, individual-level feedback typically consisted of reports reflecting peer

evaluations (e.g., McLarnon et al., 2019; Tavoletti et al., 2019). Three studies drew on peer assessments in field settings (i.e., field quasi-experiments) and one study was a laboratory study using a confederate to give feedback about individual contributions (Marler & Marett, 2013).

Overall, findings appear inconclusive (positive: k=2, ++; mixed: k=1, +/-; partially negative: k=1, -). For instance, individual-level feedback appeared beneficial for team processes such as participation (Wang et al., 2019) and team effort (Tavoletti et al., 2019). Conversely, regarding team performance, individual-level feedback showed no (Tavoletti et al., 2019) or even negative (Marler & Marett, 2013) effects. A reason for this may be that individual-level feedback alone may not suffice in enhancing team performance but can make team communication more focused, thereby improving team coordination and performance. Specifically, McLarnon et al. (2019) found that individual-level feedback enhanced the effect of communication frequency on process coordination (i.e., the sequence, timing, and integration of individual members' work) as well as the effect of process coordination on team performance.

*Team-level feedback.* Seven studies employed feedback only on the team level, drawing exclusively on quasi-experimental or experimental procedures with student samples that were evenly distributed among lab and field settings (lab experiment: k=4; field experiment: k=1; field experiment: k=2). Team-level feedback was operationalized in various forms, such as graphs depicting team-level aggregates to survey responses (e.g., motivation, Geister et al., 2006, or team mental models, Konradt et al., 2015), or displays of team actions (Henning et al., 1997) and overall project goal attainment (Hsieh & O'Neil, 2002).

Most of these studies uncovered (partially) positive effects of team-level feedback (positive: k=2, ++; partially positive: k=2+). Specifically, team-level feedback showed positive effects on team reflection (particularly when combined with guided team reflexivity, Konradt et al., 2015) and team performance (Geister et al., 2006; Henning et al., 1997; Hsieh & O'Neil, 2002), as well as conditional positive effects of team-level feedback of teams' average motivation and satisfaction when teams already had high initial levels of motivation (Geister et al., 2006).

Finally, three studies contrasted the effects of individual- versus teamlevel feedback, showing more beneficial effects of team-level feedback on team performance (DeShon et al., 2004; Suleiman & Watson, 2008) and performance awareness (i.e., accuracy in assessing own performance; Ostrander et al., 2020). Specifically, DeShon et al. (2004) employed a PC-based simulation of a radar-tracking task where team members needed to attend to tasks specifically assigned to them (thereby also promoting individual goal attainment) and could also help out other team members to contribute toward the collective goal. However, the task was also designed to systematically overload all team members, so that eventually team members would have to prioritize whether to attend to their own goal attainment or that of the team. Results showed that participants receiving individual-level feedback displayed the highest levels of individual performance at the end of the experiment, whereas team members that received only team-level feedback showed the highest team-oriented performance. Interestingly, team-level feedback also appeared to be more beneficial for team performance than team plus individual-level feedback, leading to the conclusion that the best effect on performance occurs "when team members received a single, focused source of feedback" (DeShon et al., 2004; p. 1051).

Team- plus individual-level feedback. The majority of all reviewed studies (k=33) employed feedback that targeted both the team and its individuals, thereby enabling individual team members to gain not only a representation of their own behavior, perceptions, and performance but also how these relate to other team members. Two-thirds of these (k=21) were conducted in a laboratory setting. Apart from one survey study, the remaining field studies were distributed evenly over quasi-experimental (k=6) and experimental (k=5) procedures. Team- plus individual-level feedback was typically presented in the form of graphs where each team member (or their contribution) is represented by a symbol varying in color, size, or location, thereby indicating how they related to other team members' relative contributions (e.g., Kim et al., 2012, see Figure 3b; Leshed et al., 2009; Lin, 2018) or self-reported psychological states (e.g., affect, Sonderegger et al., 2013; motivation, Schoor et al., 2014).

Nearly all of them showed partially positive (k=15, +) or positive (k=13, ++) effects of feedback. Most studies found positive effects on team mediators such as participation (e.g., Castro-Hernandez et al., 2014; Kim et al., 2012; Liu et al., 2018), group awareness (Janssen et al., 2011), coordination (Kim et al., 2008), team learning (Lin, 2018), team mental models (Ellwart et al., 2015), and team reflection (Leshed et al., 2009). Moreover, studies also found positive effects on team performance (e.g., Jongsawat & Premchaiswadi, 2014; Jung et al., 2010).

However, there were also studies reporting negative effects of team- plus individual-level feedback on participation (i.e., number of contributions, Buder & Bodemer, 2011; Chavez & Romero, 2014; Hiltz et al., 1991) and

decision quality (Hiltz et al., 1991; Kahai et al., 2012). A possible explanation for the inconsistencies regarding the effect on participation (i.e., number of contributions) might be that all studies that found negative effects used subjective feedback, whereas positive effects were found for objective feedback. Subjective feedback requires team members to make assessments (e.g., about each other's contribution quality), whereas objective feedback does not (as it relies on automated mechanisms). Accordingly, subjective feedback requires more time and effort, which could otherwise be allocated to actual taskwork. A further interesting finding emerged from Kimmerle et al. (2007), who further unpacked the best ways to provide team- plus individual-level feedback. In one condition, participants received individual feedback about their own contribution only in comparison to a team-level average (i.e., no information on the individual contributions of the other team members was available to them). In the other condition, individual contributions were shown separately for each team member. In the latter feedback condition (as opposed to the average team feedback condition), team members cooperated significantly more than in the control condition without any feedback. The authors conclude that "it is not feedback about cooperative co-workers per se that increases the willingness to cooperate; the possibility for self-presentation must also be available" (Kimmerle et al., 2007, p. 906). Accordingly, a particularly motivating aspect of team- plus individual-level feedback may be that it allows personal contributions to be visible, thereby enhancing accountability (O'Neill, Boyce et al., 2020).

### Discussion

The purpose of this review was to understand whether and how team feedback affects virtual teams. To address this question, we reviewed 59 studies that analyzed the effects of team feedback for virtual teams, and differentiated between three team feedback characteristics (content, source, and level). Our findings contribute to the broader science of virtual teams, particularly given the COVID-19 pandemic and the likelihood that virtual work will continue to persist post-pandemic. In the following, we first present our key findings and relate them to the general (team) feedback literature. The later sections are devoted to discussing both the theoretical and practical implications of our findings for virtual teams specifically as well as avenues for future research.

Overall, the current review uncovered a large number of (partially) positive effects of feedback. These findings are consistent with Gabelica et al.'s (2012) findings for teams in general, suggesting a similar overall trend for virtual as well as face-to-face teams. The majority of the studies we reviewed (k=38) found positive effects particularly for team mediator outcomes, with the most prevalent positively affected variables being participation (e.g., number of contributions made to discussion or team project) and group awareness. The second largest outcome category in terms of positive effects were team outputs (k=14, all of which referred to team)performance in terms of e.g., decision quality, error rate). However, contrary to Gabelica et al.'s (2012) review, there were also several negative effects, which is more consistent with mixed findings from the general feedback literature (e.g., DeNisi & Kluger, 2000; Kluger & DeNisi, 1996; Lurie & Swaminathan, 2009). Ten studies found negative effects on some dependent variables; most of these were team performance. In general, negative effects were attributed to members attending to feedback (and possibly also giving it) during task performance, which interfered with directing cognitive resources toward task completion (e.g., Marler & Marett, 2013; Ostrander et al., 2020). Therefore, the timeliness of feedback with respect to team phases (Marks et al., 2001) may be integral to its effectiveness in virtual teams, and likely all teams (O'Neill et al., 2018; O'Neill, Boyce et al., 2020).

Regarding feedback content, providing virtual teams with feedback on their processes and emergent states (mediator feedback) appears to be beneficial for team processes, team emergent states, and team performance. Conversely, output feedback may be relevant particularly to virtual team performance (provided that it is given on the team level, see the corresponding paragraph). Interestingly, as opposed to mediator or output feedback alone, the combination of mediator and output feedback, yielded no negative effects and appeared particularly helpful for enhancing team processes, such as time management, conflict management, or team learning. These findings correspond to Nadler's (1979) conclusion that while feedback on task performance (i.e., output feedback) is most likely to induce performance changes, process feedback (i.e., mediator feedback) is most effective when augmented with additional information on task performance (i.e., output feedback). Finally, very few studies employed input feedback; each of these revealed (partially) positive effects and appeared to be particularly promising for enhancing group awareness (i.e., the consciousness of various aspects of the group and its members).

Regarding feedback source, we identified differential effects for feedback containing information from objective versus subjective sources. Objective feedback, which stems directly from actions and events in the team environment or team members' behaviors (leaving the process of judgment either to the recipient or a predefined algorithm), appeared to show the most consistently positive effects. Compared to subjective feedback, feedback from objective sources seemed particularly helpful not only for improving team processes and team psychological states but also for improving team performance. These findings align with theorizing from Kluger and DeNisi (1996), who suggest that feedback effectiveness decreases as the feedback recipient's attention moves away from the task to the self. Specifically, when receiving feedback from other individuals (i.e., subjective feedback), recipients' will focus their attention more toward nonfocal task processes, such as evaluating which implications it could have if they do not perform well or making judgments about the feedback giver. As a result, subjective feedback increases the salience of the feedback giver and may thus actually inhibit learning processes because recipients focus on receiving praise (or averting discouragement) or because they rely too strongly on guidance. Conversely, objective feedback could help recipients direct their attention toward the actual task and thereby enable learning through discovery (see also Parker et al., 2021).

Finally, regarding feedback level, we found more positive effects of team feedback when given on the team level, compared to the individual level. Similar to these findings for general (i.e., largely face-to-face) teams (e.g., Alvero et al., 2001; Hinsz et al., 1997), we presume that giving virtual team members team-level feedback helps them concentrate their efforts toward collective, rather than individual goals. This conclusion is supported by two of the reviewed studies that explicitly contrasted individual-level and team-level feedback within virtual teams (DeShon et al., 2004; Suleiman & Watson, 2008). However, our review also suggests that beneficial effects may be expected when individual- and team-level feedback are combined (i.e., team-plus individual-level feedback)—likely because it allows for self-presentation and social comparison—even if it is not yet clear whether this is significantly better than team-level feedback alone (DeShon et al., 2004).

### Theoretical Implications

Our review suggests that team feedback is a crucial lever for virtual team success. Even though both team virtuality and feedback are considered relevant structural features for team effectiveness (e.g., Carter et al., 2019; Mathieu et al., 2008), no effort has yet been made to systematically integrate these two concepts. Moreover, even though extant literature has recognized that the effects of feedback vary between feedback type, source, and level, it has been unclear which approach may be particularly advantageous for

virtual collaboration. Specifically, we found several important differences relative to reviews on general (team) feedback (Alvero et al., 2001; Balcazar et al., 1985; Gabelica et al., 2012; Nadler, 1979). As these prior reviews largely drew on individuals or teams working together under lower levels of virtuality than those in the reviewed studies, we believe that these differences are attributable to the virtual collaboration context.

First, mediator feedback was not only more frequently employed in the reviewed studies but also appeared to lead to relatively more positive effects than output feedback (cf. Gabelica et al., 2012; Nadler, 1979). We believe that a reason for these differences could be that mediator feedback is more important for virtual than for face-to-face teams because it gives them the information that they lack most. The lack of synchronicity, nonverbal communication cues, and shared context (e.g., due to time zone differences, high reliance on e-mails) contributes to an ambiguous work environment, making it particularly hard to grasp what team members are currently doing, thinking, and feeling (e.g., Geister et al., 2006; McLarnon et al., 2019). Moreover, communication in virtual teams is usually considered to be more task- than relationship-focused (Chidambaram, 1996), making it particularly helpful to obtain information about interpersonal processes and affective or motivational states. Accordingly, as shown by the consistently positive effects for feedback content combinations, supplementing output feedback with mediator feedback may be particularly relevant for virtual teams to effectively coordinate their efforts toward the team's collective goal. This implication is further supported by two of the reviewed studies that specifically found that mediator feedback moderated the positive relationship between team processes, such as communication, and team performance (Krancher et al., 2018; McLarnon et al., 2019). These implications may also extend to input feedback, which has not been analyzed in prior research, but which is also likely to contain information that would be more easily observable in a face-to-face context (e.g., team members' availabilities).

Second, as opposed to prior reviews on feedback in general (which speak of self-generated, mechanic, or computerized feedback; Alvero et al., 2001; Balcazar et al., 1985; Kluger & DeNisi, 1996), our review uncovered a high number of studies drawing on objective feedback sources. This may be because objective feedback is particularly easy to implement in the virtual team context, seeing as it can use data that stems directly from team members' (inter)actions through technology (e.g., network graphs showing how contributions in the collaboration tool were distributed among team members) or directly integrated into the collaboration environment (e.g., team members' calendars). As elaborated earlier, objective feedback also appears to be more beneficial in face-to-face environments as well, because it allows feedback recipients to concentrate their attention toward the task, rather than the self (Kluger & DeNisi, 1996. However, this effect could be even more relevant in virtual contexts, where individuals have been shown to compensate for the lack of social context cues (e.g., gestures, facial expressions) by attempting to extract as much relational information as they can from messages exchanged through technology (see social information processing theory, Walther, 1992). Accordingly, individuals may use subjective feedback to form impressions of the other team members, which is likely to be helpful at the beginning of virtual collaboration but which may shift the focus away from the focal task at crucial stages of task execution. Particularly when receiving output feedback, team members may thus be more likely to make judgments about the feedback giver, rather than exploring which strategies could contribute most toward improving team performance (see also Parker et al., 2021).

Third, our findings also differed from prior reviews concerning the level of feedback. Specifically, while prior reviews consistently found only a relatively small proportion of studies combining team and individual levels (Alvero et al., 2001; Balcazar et al., 1985; Gabelica et al., 2012), most of the studies we reviewed fell into this category (i.e., team- plus individuallevel feedback). If feedback is integrated into the collaboration environment (i.e., presented by a communication technology), it can draw on predefined data aggregation algorithms and visualization templates. Accordingly, team- plus individual-level feedback may be particularly easy to implement within the virtual collaboration context because it does not require additional effort to give individual feedback in conjunction with team feedback. Similar to the face-to-face context, giving virtual teams team-level feedback is more beneficial for increasing team performance than if team members are given only individual-level feedback. Given the high uncertainty of what other team members are currently doing, thinking, and feeling in the virtual collaboration context, it seems likely that this effect will be even stronger for virtual teams, who have an even higher need to receive information on other team members (and not just themselves) compared to face-to-face teams. Moreover, receiving information on how one relates to others in terms of one's perceptions, actions, and results should be particularly informative to ensure that future behaviors are wellcoordinated within the team. This assumption is supported by studies that found (more) positive effects of team-plus individual-level feedback on team processes and performance (Kim et al., 2008, 2012; Sonderegger et al., 2013) for virtual compared to face-to-face teams.

### Practical Implications

From a practical perspective, our review aimed to identify how feedback content, source, and level may differentially leverage the benefits of feedback for virtual teams. Specifically, we found that feedback may be particularly helpful for virtual teams when it combines performance-related information with information on team processes and/or psychological states, stems from an objective source, and targets the team as a whole (potentially including the possibility for individuals to identify their individual contributions).

Designing feedback to reflect these aspects not only allows team members to obtain information they would otherwise have had little or no access to but also harnesses the unique benefits provided by the virtual context. The fact that the majority of virtual teams' interactions take place through communication technologies also means that feedback can be directly integrated into their collaboration environment. That is, communication technologies can gather, transform, and display information without requiring much or even any additional deliberation and effort from team members. For instance, team members can exchange information using a collaboration platform with an integrated feedback function drawing on automated assessments of team members' contributions (e.g., number of contributions or themes extracted in these contributions using machine-based semantic analyses). Moreover, while objective feedback may be particularly easy to implement, these integrated feedback tools could also include possibilities for subjective feedback, such as peer assessments or short self-report surveys capturing team members' affective or motivational states.

Finally, some of the reviewed studies also suggested that virtual teams require time and effort to adequately process feedback. Accordingly, even though feedback should be given in regular intervals and temporally contingent on the team's behavior and important events in their environment (i.e., feedback should be given without too much temporal delay, so team members know which behaviors or events are related to which consequences), it is also important not to overtax team members with feedback during taskwork. Therefore, practitioners may want to allocate time devoted specifically to receiving and processing feedback. Given that feedback appears to be particularly helpful when coupled with guided reflexivity (e.g., Gabelica et al., 2014; Konradt et al., 2015), virtual teams could benefit from team debriefs/"after-action-reviews" (Tannenbaum & Cerasoli, 2013; see also *sprint retrospectives*, as implemented in scrum/agile project management, Schwaber & Sutherland, 2020), where they can collectively reflect upon feedback and discuss possibilities for improving future team- and taskwork.

### Research Gaps and Avenues for Future Research

Our review on feedback in virtual teams uncovered several aspects which may help guide future research in this area. First, the majority of the reviewed studies drew on non-organizational samples. Accordingly, this raises the question of how findings on team feedback effects extend to teams that engage in multiple performance episodes, which are nested in projects that span several months or even years. Thus, we see a need for more research moving away from laboratory or classroom studies to a stronger focus on field (quasi-)experiments with organizational teams. This also pertains toward having control of working in virtual teams-while the degree of virtuality in laboratory or even classroom studies constitutes part of the experimental manipulation, organizational teams may have a higher degree of discretion over their degree of virtuality. Given that many organizations are likely to adopt more hybrid working models in the future (i.e., more possibilities to work remotely, e.g., from home), it would be fruitful for future research to concentrate on the implications of mandatory versus voluntary participation in virtual teamwork (e.g., in form of teamwork studies conducted during the COVID-19 pandemic, where the transition toward virtual teamwork was rather involuntary).

For instance, mandatory participation in virtual teams is likely to lead to more negative consequences in terms of perceived fairness, or a poor fit of personality and virtual work. These negative effects, in turn, may be more difficult to mitigate with team feedback than for teams who voluntarily engage in virtual work and can optimally capitalize on feedback. Conversely, it is also possible that team members who voluntarily work virtually are less dependent on feedback tools/interventions because they are more adept at compensating for the inherent lack of feedback in the virtual environment (e.g., because they possess more communicative skills to accommodate for a lack of nonverbal information). Accordingly, we would encourage future research on feedback in organizational teams to also consider factors such control over virtual work (which could be an aspect of job autonomy) as a potential moderator of feedback effects. Relatedly, another promising avenue for future research would be to investigate feedback seeking in the context of virtual teamwork. Obviously, feedback cannot only be provided to a virtual team from other people or from a system, but the virtual team itself can actively solicit feedback on its team inputs, processes, psychological states, and outputs. Accordingly, it would be interesting to learn more about the effects of feedback seeking on team performance in situations in which no other feedback is readily available.

Second, even though the majority of the reviewed studies employed iterative feedback (i.e., feedback that was displayed multiple times or even continuously during team collaboration), the dependent variables were often measured only at task completion. Accordingly, we still lack a detailed picture of how exactly feedback translates into subsequent team- and taskwork episodes in virtual teamwork. We thus encourage future research focusing on the dynamics of team feedback in a virtual setting by capturing its effects over multiple time points during collaboration. For instance, studies using project management tools with integrated feedback functions could assess the impact of feedback on team members' motivation and satisfaction (through the implementation of regular short surveys) as well as on performance criteria such as the task completion rate and speed.

Third, a further research gap we identified during our review process is the lack of studies that vary not only feedback but also team virtuality. Specifically, we found only five studies that varied the degree of virtuality. This methodological drawback limits our understanding of how (or even if) feedback is particularly beneficial at increased levels of team virtuality. Accordingly, to truly understand the moderating role of feedback on the (potentially detrimental) effects of team virtuality, we advise future studies to measure variations in both team virtuality and feedback-ideally in a setting that enables a range of different levels of these two constructs (instead of the typical dichotomies employed in current research). Given the already existing conceptualizations of team virtuality as a continuous phenomenon (e.g., Foster et al., 2015; Kirkman & Mathieu, 2005) and the fact that 60% to 70% of workers want to continue working remotely to some degree postpandemic (Brenan, 2020; IBM, 2020; Ozimek, 2020), the question remains how many so-called traditional/non-virtual teams will even continue to exist in the future. Accordingly, longitudinal field studies that enable us to assess team virtuality from a more dynamic perspective (such as through changes in the technologies team members use to communicate or the extent to which they engage in telework) may help us identify at which levels of team virtuality feedback is most crucial and how this may interact with further elements such as team tenure.

Fourth, many studies that we reviewed drew on small sample sizes and combined several feedback characteristics. Accordingly, to derive sound implications on the nature and effects of feedback in virtual teams, we encourage future research with larger sample sizes contrasting several distinct feedback conditions both with each other as well as with a control condition. For instance, we could not identify any studies that contrasted mediator and output feedback against each other, even though prior research suggests that feedback may be most effective when aligning feedback content with the desired outcome (e.g., giving feedback on team processes when wishing to improve team processes versus giving feedback on team performance when wanting to improve team performance). As prior research has not uncovered many studies drawing on objective feedback sources (which may be unique to the virtual setting, as we described above), it would also be interesting both to contrast objective and subjective sources of feedback as well as analyze their joint effect on team- and taskwork to test whether objective feedback really is superior to subjective feedback.

Finally, future research could consider extensions of objective feedback that delve deeper into the algorithmic management, artificial intelligence, and human-autonomy team (HAT) domains. The objective feedback we found in the reviewed studies was mainly descriptive, not evaluative. That is, while certain forms of data aggregation may lead to certain judgments (e.g., being represented by a larger node in a network graph means that one talked a lot/more than the others), these judgments are made by participants themselves, based on their background/contextual knowledge, which will not be represented in the feedback itself (e.g., knowing that one did not participate as much in group interactions in a certain week because of other projects, vacation etc.). Accordingly, in the reviewed studies, technology generally displayed information that the participants could use for evaluative purposes but did not make any judgments itself (except for very few studies on output feedback where participants' performance was rated by an algorithm, e.g., Ostrander et al., 2020). However, given that in many areas (e.g., in the case of Uber drivers), job feedback is already influenced by systems that automatically track and assess information (see e.g., Parent-Rocheleau & Parker, 2021; Parker & Grote, 2020), objective feedback could become evaluative, only that the evaluation is made by an autonomous agent rather than by (human) co-workers or supervisors.

For instance, the team's interaction rate could be related to other time points or certain standards (set by the team itself or an external agent), and suggestions could be made to change current behaviors. In this case, the technology delivering feedback would still be considered as a tool, rather than as an autonomous agent, but further extensions could consider whether the feedback giving technology could also execute certain actions (e.g., redirecting tasks from members with higher levels of workload to those with lower levels; for a detailed definition of the level of automation underlying HAT, see O'Neill, McNeese et al., 2020). As a result, objective feedback could lead to very different effects than those uncovered in the present review, requiring the consideration of a range of other factors that could influence the system's acceptance and effectiveness, such as tangibility, transparency, and reliability (see e.g., Glikson & Woolley, 2020; Parent-Rocheleau & Parker, 2021).

Appendix. Overview of Reviewed Studies.	ev o	f Reviewed Stu	dies.							
Authors	Year	Feedback Content	Feedback Source	Feedback Level	Overall Assessment	Focal outcome(s)	Setting	Study Design	Data collection	z
Borge and Rosé	2016	Mediator	Subjective vs.	Team	0	Performance (0)	Virtual	Quasi-Experiment	Field; students	<u>+</u>
Buder and Bodemer	2011	Output	Objective Subjective	Team + individual	Mixed	Participation $(+)$ Minority influence $(0/+)^{a}$	Virtual	Experiment	Lab; students	29
Buder and Bodemer Castro-Hernandez, Swigger, and Ponce-Flores	2008 2015	Output Mediator	Subjective Objective	Team + individual NA	+ Partially +	Productivity (–) Minority influence (+) Participation (+) Commitment (+)	Virtual Virtual	Experiment Experiment	Lab; students Field; students	16 15
Chávez and Romero	2014	2014 Mediator	Subjective	Team + individual	Partially –	Awareness (0/–) <sup>b</sup> Derricipation (0/–) <sup>b</sup>	Virtual	Quasi-Experiment	Field; students	2
DeShon, Kozlowski, Schmidt, Milner, and Wiechmann	2004	Output	Objective	Individual vs. Team vs. Team - individual	Partially +	Performance (0/+) °	Virtual	Experiment	Lab; students	79
Ellwart, Happ, Gurtner, and Rack	2015	2015 Mediator	Subjective	Team + individual	Partially +	Team mental models (+) Information overload (+)	Virtual	Experiment	Lab; students	121
Geister, Konradt, and Hertel Glikson, Woolley, Gupta,	2006 2019	Mediator Mediator	Subjective Objective	Team Team + individual	Partially + Partially +	Performance (+)	Virtual Virtual	Experiment Experiment	Field; students Field; students	52
and Kim Glynn, Fekieta, and Henning Gutwin, and Greenberg	2001 1999	Mediator Mediator	Objective Objective	Team Team + individual	Mixed Partially +	Emore <sup>-</sup> (U) Performance (+/–) <sup>e</sup> Completion time (+)	Virtual Virtual	Experiment Experiment	Lab; students Lab; students	23 20
Henning, Bopp, Tucker, Knoph, and Ahlgren	1997	Mediator	Objective	Team	Partially +	Enorc (0) Performance (+) Physical well -being (0) Affactive state (0)	Virtual	Experiment	Lab; students	30
Hertel, Niemeyer, and Clauss 2008 Output	2008	Output	Objective	NA	+	Motivation (+)	Virtual vs f7f	Experiment	Lab; students	125
Hiltz, Johnson, and Turoff	1661	1991 Mediator	Subjective	Team + individual	Partially –	Consensus (–) Performance (–) Participation (–)	5	Experiment	Lab; em- ployees	24
Hollenbeck, Ilgen, LePine, Colquitt, and Hedlund	1998	1998 Mediator	Objective + Subjective	Team	+	Jausacuon (v) Performance (+)Staff validity (+) Informity (+) Hierarchical sensitivity (+)	Virtual	Experiment	Lab; students	95

73

(continued)

Appendix. (continued)	nuec	(								
Authors	Year	Feedback Content	Feedback Source	Feedback Level	Overall Assessment	Focal outcome(s)	Setting	Study Design	Data collection	z
Hong, Suh, Riche, Lee, Kim, and Zachry	2018	2018 Input	Subjective	Team + individual	+	Communication (+)	Virtual	Experiment	Lab; students	5
Hsieh and O'Neil	2002	Mediator + Output		Team	+	Performance (+)	Virtual	Experiment	Lab; students	09
Jaakson, Reino, and McClenaghan	2019	Output	Subjective	Team	Partially –	Team trust (0/–) <sup>f</sup> Trustworthiness (0/–) <sup>f</sup>	Virtual	Experiment	Field; students	71
Janssen, Erkens, and Kirschner	2011	2011 Mediator	Objective	Team + individual	Partially +	Awareness (+)Participation Virtual (+)Participation equality (+)Coordination (+) Performance (0)	Virtual	Survey	Field; students	35
Jongsawat and Premchaiswadi 2014 Input	2014	Input	Objective + Subjective	Team + individual	Partially +	Performance (+) participation (+) participation (0)	Virtual	Experiment	Lab; students	ω
lung, Schneider, Valacich	2010	2010 Output	Objective	NA	+	Performance (+)	Virtual	Experiment	Lab; students	52
Kahai, Huang, and Jestice	2012	Mediator	Objective	Team + individual	Mixed	Satisfaction (+) <sup>h</sup> Social presence (+) <sup>h</sup> Cohesion	Virtual*	Experiment*	Lab; students	34
						<ul> <li>(+) <sup>h</sup>Completion time</li> <li>(+) <sup>h</sup>Consensus (+) <sup>h</sup></li> <li>Performance (-) <sup>h</sup></li> <li>Consensus (0) <sup>h</sup></li> </ul>				
Kim, Chang, Holland, and Pentland	2008	2008 Mediator	Objective	Team + individual	+	Coordination (+) Participation equality (+)	Virtual vs f2f	Experiment	Lab; students	36
Kim, McFee, Olguin, Waber, and Pentland	2012	2012 Mediator	Objective	Team + individual	+	Participation (+) Cooperation (+)	Virtual vs f2f	Experiment	Field; students	45
Kimmerle, Cres, and Hesse	2007	Mediator	Objective	Team + individual	Partially +	Cooperation (+)	Virtual	Experiment	Lab; students	611
Konradt, Schippers, Garbers, and Steenfatt	2015	Mediator	Subjective	Team	+	Reflection (+) Team mental models (+)	Virtual vs f2f	Experiment	Lab; students	98
Krancher, Dibbern, and Mever	2018	Mediator	Objective	Team + individual	+	Performance (+)	Virtual	Experiment	Field; students	43
Leshed, Perez, Hancock, Cosley, Birnholtz, McLeod, and Gay	2009	2009 Mediator	Objective	Team + individual	Partially +	Reflection (+) Communication (0) Task focus (0)	Virtual	Experiment	Lab; students	7
Lin	2018	2018 Mediator + Output	Objective + Subjective	Team + individual	+	Participation (+)Team learning (+)	Virtual	Quasi-Experiment	Field; students	20
Lin and Tsai	2016	2016 Mediator	Objective	Team + individual	Partially +	Participation (+)Peer interactions (+)	Virtual	Quasi-Experiment Field; students	Field; students	20

(continued)

Authors	Year	Feedback Content	Feedback Source	Feedback Level	Overall Assessment	Focal outcome(s)	Setting	Study Design	Data collection	z
Liu, Liu, and Liu	2018	Mediator	Objective	Team + individual	Partially +	Participation (+)	Virtual	Experiment	Lab; students	40
Ma, Liu, Liang, and Fan	2020	Mediator	Subjective	Team	Partially +	Performance (0) Self-Learning <sup>i</sup> (0/–) Peer interaction (+)	Virtual	Quasi-Experiment	Field; students	m
Margaritis, Avouris, and Kahrimanis	2006	2006 Mediator	Objective	Team + individual	+	Self-efficacy (+) Participation equality (+)	Virtual	Experiment	Lab; students	=
Marler and Marett	2013	2013 Output	Subjective	Individual	Partially –	Awareness (–) Completion time (0)	Virtual	Experiment	Lab; students	39
Martinez-Moreno, Zornoza, Orengo, and Thompson	2015	2015 Mediator + Output	Objective + Subiective	٨A	+	Conflict management (+)	Virtual	Experiment	Lab; students	54
Martino, Baù, Spagnolli, and Gamberini	2009	2009 Mediator	Objective	Team + individual	Partially +	Participation (+)Awareness Virtual	Virtual	Experiment	Lab; students	12
McLarnon, O'Neill, Taras, Law, Donia, and Steel	2019	2019 Mediator	Subjective	Individual	+	Coordination (+) Performance (+)	Virtual	Quasi-Experiment	Field; students 1,839	I,839
Meyer and Dibbern	2012	2012 Mediator	Objective	Team + individual	+	Awareness (+)Satisfaction (+)coordination (+)	Virtual	Experiment	Field; students	36
Michinov and Primois	2005	Mediator + Output Objective	Objective	Team + individual	Partially +	Performance (+) Participation (+)task completion time (0)	Virtual	Experiment	Lab; em- ployees	2
Ostrander, Bonner, Walton, Slavina, Ouverson, Kohl, Gilbert, Dorneich, Sinatra, and Winer	2020	2020 Output	Objective	Individual vs. Team	Mixed	Awareness (0/+) <sup>c</sup> Workload (-) Performance (0)	Virtual	Experiment	Lab; students	16
Peñarroja, Orengo, Zornoza, Sanchez, and Ripoll	2015	2015 Mediator + Output	Objective + Subjective	NA	Partially +	Team learning (+)	Virtual	Experiment	Lab; students	54
Peñarroja, Orengo, and Zornoza	2017	2017 Mediator + Output	Objective + Subjective	AA	Partially +	Satisfaction (+)social loafing (+) Cohesion (0)	Virtual	Experiment	Lab; students	54
Phielix, Prins, Kirschner, Erkens, and Jaspers	2011	2011 Mediator	Subjective	Team + individual	Partially +	Social behaviors (+) Cognitive behaviors (+) Performance (0)Satisfaction (0)	Virtual	Experiment	Field; students	38
Puhl, Tsovaltzi, snd Weinberger	2015	2015 Mediator	Subjective	Team + individual	Partially +	Attitude change (+) Participation (+) Performance (0)	Virtual	Quasi-Experiment	Field; students	m
Romero, Tricot, and Mariné	2009 Input	Input	Objective	Team + individual	+	Awareness (+)	Virtual	Quasi-Experiment Field; students	Field; students	9
									(con	(continued)

Appendix. (continued)

~
¥
2
-
· 🗖
7
-
0
0
$\sim$
$\overline{}$
×
lix.
dix. (
ndix. (
endix. (
sendix. (
pendix. (
ppendix. (
Appendix. (

Authors	Year	Year Feedback Content	Feedback Source	Feedback Level	Overall Assessment	Focal outcome(s)	Setting	Study Design	Data collection	z
Roy, Gauvin, and Limayem Sánchez, Zornoza, Orengo, Peñarroia. and Chamakiotis	1996 2018	Output Mediator + Output	Objective Objective + Subiective	Team + individual NA	+ +	Performance (+) Cohesion (+)	Virtual Virtual	Experiment Experiment	Lab; students Lab; students	15 54
Schoor, Kownatzki, Narciss, and Körndle	2014	Mediator	Subjective	Team + individual	0	Motivation (0) performance (0)	Virtual	Experiment	Lab; students	26
Sonderegger, Lalanne, Bergholz, Ringeval, and Sauer	2013	Input	Subjective	Team + individual	Partially +	Awareness (+)Workload (+/-) <sup>1</sup> Performance (0/+) <sup>1</sup>	Virtual vs f2f	Experiment	Lab; students	35
Suleiman and Watson	2008	2008 Output	Objective	Individual vs. Team	Mixed	Performance (0/+) <sup>c</sup> Social loafing (–)	Virtual	Experiment	Lab; students	37
Tavoletti, Stephens, and Dong	2019	2019 Mediator	Subjective	Individual	Mixed	Effort (+) Performance (+) Motivation (-) Productivity (-) Participation (0) Productivity (0)	Virtual	Quasi-Experiment Field: students	Field; students	895
Trainer and Redmiles Wang, Yu, Wang, and Chen	2018 2019	2018 Input 2019 Output	Objective Subjective	NA Individual	Partially +	Performance (0) Awareness (0/+) <sup>k</sup> Participation (+)	Virtual Virtual	Experiment Quasi-Experiment	Lab; mixed Field; em-	40
Xu and Du	2013	Mediator + Output Subjective	Subjective	AN	Partially +	Motivation management (0/+) <sup> </sup>	Virtual	Survey	ployees Field; students	46
Xu, Du, and Fan	2017	Mediator + Output	Subjective	NA NA	+ +	Time management (+)	Virtual	Survey	Field; students	80
Xu, Du, and Fan	2013a	2013a Mediator + Output		V AN	Partially +	Emotion management(0/+) <sup>1</sup>	Virtual	survey	Field; students	86
Xu, Du, and Fan	2013b	2013b Mediator + Output	Subjective	NA	Partially +	Time management $(0/+)^{+}$	Virtual	Survey	Field; students	61
Ye, Ye, and Liu	2018	Mediator	Objective	Team + individual	+	Awareness (+)	Virtual	Experiment	Field; students	5
Note Comparison = com	Darisol	n of different feedb.	ack levels bety	veen conditions: N	A = not appli	Note. Comparison $\equiv$ comparison of different feedback levels between conditions: NA $\equiv$ not applicable (could not be classified): "+" $\equiv$ positive: "-" $\equiv$ negative: $0 \equiv$ no	fied): "+	" = positive: "-"	= negative: 0 =	ou

Note. Comparison = comparison of different feedback levels between conditions; NA = not applicable (could not be classified); "+" = positive; "-" = negative; 0 = no effect of feedback; N = number of teams/groups; ª depending on outcome variable, <sup>b</sup> depending on measurement; <sup>c</sup> depending on feedback; N = number of teams/groups; ª depending on outcome variable, <sup>b</sup> depending on measurement; <sup>c</sup> depending on teams/groups; <sup>a</sup> depending on feedback structs; <sup>d</sup> depending on teams/group; <sup>a</sup> depending on feedback; N = number of teams/group; <sup>a</sup> depending on teams/group; <sup>a</sup>  $^{\rm k}$  depending on cue type;  $^{\rm l}$  depending on level of analysis

### **Declaration of Conflicting Interests**

The author(s) declared no potential conflicts of interest with respect to the research, authorship, and/or publication of this article.

### Funding

The author(s) received no financial support for the research, authorship, and/or publication of this article.

### **ORCID** iDs

Lisa Handke (D https://orcid.org/0000-0003-0507-2081 Florian Klonek (D https://orcid.org/0000-0002-4466-0890 Rudolf Kerschreiter (D https://orcid.org/0000-0003-0281-0261

### References

- Alvero, A. M., Bucklin, B. R., & Austin, J. (2001). An objective review of the effectiveness and essential characteristics of performance feedback in organizational settings (1985-1998). *Journal of Organizational Behavior Management*, 21(1), 3–29. https://doi.org/10.1300/j075v21n01\_02
- Arksey, H., & O'Malley, L. (2005). Scoping studies: Towards a methodological framework. *International Journal of Social Research Methodology*, 8(1), 19–32. https://doi.org/10.1080/1364557032000119616
- Balcazar, F., Hopkins, B. L., & Suarez, Y. (1985). A critical, objective review of performance feedback. *Journal of Organizational Behavior Management*, 7(3–4), 65–89. https://doi.org/10.1300/j075v07n03\_05
- Borge, M., & Rosé, C. P. (2016, June 29–July 2). Automated feedback on group processes: An experience report [Conference session]. In T. Barnes, M. Chi, & M. Feng (Eds.), Proceedings of the 9th International Conference on Educational Data Mining, EDM 2016, Raleigh, North Carolina, USA (pp. 573–574). International Educational Data Mining Society. https://www.educationaldatamining.org/ EDM2016/proceedings.html
- Brenan, M. (2020, April 3). U.S. Workers discovering affinity for remote work. Gallup. https://news.gallup.com/poll/306695/workers-discovering-affinity-remote-work. aspx
- Buder, J., & Bodemer, D. (2008). Supporting controversial CSCL discussions with augmented group awareness tools. *International Journal of Computer-Supported Collaborative Learning*, 3, 123–139. https://doi.org/10.1007/s11412-008-9037-5
- Buder, J., & Bodemer, D. (2011, July 4–8). Group awareness tools for controversial CSCL discussions: Dissociating rating effects and visualized feedback effects [Conference session]. In H. Spada, G. Stahl, N. Miyake, & N. Law (Eds.), Proceedings of the 9th International Conference on Computer-Supported Collaborative Learning, Hong Kong, China (Vol 1, pp. 358–365). https://doi. org/10.22318/cscl2011.358

- Campion, M. A., Medsker, G. J., & Higgs, A. C. (1993). Relations between work group characteristics and effectiveness: Implications for designing effective work groups. *Personnel Psychology*, 46(4), 823–847. https://doi.org/10.1111/j.1744 -6570.1993.tb01571.x
- Carter, K. M., Mead, B. A., Stewart, G. L., Nielsen, J. D., & Solimeo, S. L. (2019). Reviewing work team design characteristics across industries: Combining metaanalysis and comprehensive synthesis. *Small Group Research*, 50(1), 138–188. https://doi.org/10.1177/1046496418797431
- Carver, C. S., & Scheier, M. F. (1998). On the self-regulation of behavior. Cambridge University Press.
- Castro-Hernandez, A., Swigger, K., & Ponce, M. (2014, October 22–25). Effects of cohesion-based feedback on the collaborations in global software development teams [Conference session]. In E. Bertino, S. Chen, K. Arberer, P. Krishnamurthy, & M. Kantarcioglu (Eds.), *Proceedings of the 10th IEEE International Conference on Collaborative Computing: Networking, Applications and Worksharing*, Miami, USA (pp. 74–83). IEEE. https://doi.org/10.4108/icst.collaboratecom.2014.257332
- Chávez, J., & Romero, M. (2014). The relationship between group awareness and participation in a computer-supported collaborative environment. In L. Uden, J. Sinclaie, Y. H. Tao, & D. Liberona (Eds.), *Learning technology for education in cloud. MOOC and big data. LTEC 2014. Communications in computer and information science* (Vol. 446, pp. 82–96). Springer.
- Chidambaram, L. (1996). Relational development in computer-supported groups. MIS Quarterly, 20(2), 143–165. https://doi.org/10.2307/249476
- DeNisi, A. S., & Kluger, A. N. (2000). Feedback effectiveness: Can 360-degree appraisals be improved? *The Academy of Management Perspectives*, 14(1), 129–139. https://doi.org/10.5465/ame.2000.2909845
- DeShon, R. P., Kozlowski, S. W. J., Schmidt, A. M., Milner, K. R., & Wiechmann, D. (2004). A multiple-goal, multilevel model of feedback effects on the regulation of individual and team performance. *Journal of Applied Psychology*, 89(6), 1035–1056. https://doi.org/10.1037/0021-9010.89.6.1035
- Dixon, K. R., & Panteli, N. (2010). From virtual teams to virtuality in teams. *Human Relations*, 63(8), 1177–1197. https://doi.org/10.1177/0018726709354784
- Donia, M. B. L., O'Neill, T. A., & Brutus, S. (2018). The longitudinal effects of peer feedback in the development and transfer of student teamwork skills. *Learning and Individual Differences*, 61, 87–98. https://doi.org/10.1016/j.lindif.2017.11.012
- Dropbox Team. (2020, October 13). Dropbox goes virtual first. https://newsroom.ibm. com/2020-05-01-IBM-Study-COVID-19-Is-Significantly-Altering-U-S-Consumer-Behavior-and-Plans-Post-Crisis?mod=article\_inline
- Earley, P. C., Northcraft, G. B., Lee, C., & Lituchy, T. R. (1990). Impact of process and outcome feedback on the relation of goal setting to task performance. *Academy of Management Journal*, 33(1), 87–105. https://doi.org/10.5465/256353

- Ellwart, T., Happ, C., Gurtner, A., & Rack, O. (2015). Managing information overload in virtual teams: Effects of a structured online team adaptation on cognition and performance. *European Journal of Work and Organizational Psychology*, 24(5), 812–826. https://doi.org/10.1080/1359432x.2014.1000873
- Foster, M. K., Abbey, A., Callow, M. A., Zu, X., & Wilbon, A. D. (2015). Rethinking virtuality and its impact on teams. *Small Group Research*, 46(3), 267–299. https://doi.org/10.1177/1046496415573795
- Gabelica, C., Bossche, P. V. D., Segers, M., & Gijselaers, W. (2012). Feedback, a powerful lever in teams: A review. *Review of Educational Research*, 7(2), 123–144. https://doi.org/10.1016/j.edurev.2011.11.003
- Gabelica, C., Van Den Bossche, P., De Maeyer, S., Segers, M., & Gijselaers, W. (2014). The effect of team feedback and guided reflexivity on team performance change. *Learning and Instruction*, 34, 86–96. https://doi.org/10.1016/j.learninstruc.2014.09.001
- Ganesh, M. P., & Gupta, M. (2010). Impact of virtualness and task interdependence on extra-role performance in software development teams. *Team Performance Management*, 16(3/4), 169–186. https://doi.org/10.1108/13527591011053250
- Geister, S., Konradt, U., & Hertel, G. (2006). Effects of process feedback on motivation, satisfaction, and performance in virtual teams. *Small Group Research*, 37(5), 459–489. https://doi.org/10.1177/1046496406292337
- Gibbs, J. L., Sivunen, A., & Boyraz, M. (2017). Investigating the impacts of team type and design on virtual team processes. *Human Resource Management Review*, 27(4), 590–603. https://doi.org/10.1016/j.hrmr.2016.12.006
- Gilson, L. L., Maynard, M. T., Jones Young, N. C., Vartiainen, M., & Hakonen, M. (2015). Virtual teams research: 10 years, 10 themes, and 10 opportunities. *Journal* of Management, 41(5), 1313–1337. https://doi.org/10.1177/0149206314559946
- Gioia, D. A., Corley, K. G., & Hamilton, A. L. (2013). Seeking qualitative rigor in inductive research: Notes on the Gioia methodology. *Organizational Research Methods*, 16(1), 15–31. https://doi.org/10.1177/1094428112452151
- Glikson, E., & Woolley, A. W. (2020). Human trust in artificial intelligence: Review of empirical research. *The Academy of Management Annals*, 14(2), 627–660. https://doi.org/10.5465/annals.2018.0057
- Glikson, E., Woolley, A. W., Gupta, P., & Kim, Y. J. (2019). Visualized automatic feedback in virtual teams. *Frontiers in Psychology*, 10, 814. https://doi. org/10.3389/fpsyg.2019.00814
- Glynn, S. J., Fekieta, R., & Henning, R. A. (2001, October). Use of force-feedback joysticks to promote teamwork in virtual teleoperation [Paper presentation]. Proceedings of the Human Factors and Ergonomics Society Annual Meeting, Minneapolis, Minnesota, USA (Vol. 45, No. 27, pp. 1911–1915). Sage.
- Gutwin, C., & Greenberg, S. (1999). The effects of workspace awareness support on the usability of real-time distributed groupware. ACM Transactions on Computer Human Interaction, 6(3), 243–281. https://doi.org/10.1145/329693.329696
- Hackman, J. R. (1987). The design of work teams. In J. W. Lorsch (Ed.), *Handbook* of organizational behavior (pp. 315–342). Prentice Hall.

- Handke, L., Klonek, F. E., Parker, S. K., & Kauffeld, S. (2020). Interactive effects of team virtuality and work design on team functioning. *Small Group Research*, 51(1), 3–47. https://doi.org/10.1177/1046496419863490
- Hartmans, A. (2021, February 10). Salesforce says 'the 9-to-5 workday is dead,' and will provide 3 new ways for employees to work: Including the possibility of working from home forever. Business Insider India. https://www.businessinsider.in/ tech/news/salesforce-says-the-9-to-5-workday-is-dead-and-will-give-employees-3-choices-for-how-and-where-they-want-to-work-including-the-optionto-work-from-home-forever/articleshow/80778027.cms#:~:text=The%20 new%20guidelines%2C%20which%20Salesforce,remote%2C%20and%20 office%2Dbased.
- Henning, R. A., Bopp, M. I., Tucker, K. M., Knoph, R. D., & Ahlgren, J. (1997). Teammanaged rest breaks during computer-supported cooperative work. *International Journal of Industrial Ergonomics*, 20(1), 19–29. https://doi.org/10.1016/s0169-8141(96)00028-5
- Hertel, G., Niemeyer, G., & Clauss, A. (2008). Social indispensability or social comparison: The why and when of motivation gains of inferior group members. *Journal of Applied Social Psychology*, 38(5), 1329–1363. https://doi.org/10.1111 /j.1559-1816.2008.00350.x
- Hiltz, S. R., Johnson, K., & Turoff, M. (1991). Group decision support: The effects of designated human leaders and statistical feedback in computerized conferences. *Journal of Management Information Systems*, 8(2), 81–108. https://doi.org/10.10 80/07421222.1991.11517922
- Hinsz, V. B., Tindale, R. S., & Vollrath, D. A. (1997). The emerging conceptualization of groups as information processors. *Psychological Bulletin*, 121(1), 43–64. https://doi.org/10.1037/0033-2909.121.1.43
- Hoch, J. E., & Kozlowski, S. W. J. (2014). Leading virtual teams: Hierarchical leadership, structural supports, and shared team leadership. *Journal of Applied Psychology*, 99(3), 390–403. https://doi.org/10.1037/a0030264
- Hollenbeck, J. R., Ilgen, D. R., Lepine, J. A., Colquitt, J. A., & Hedlund, J. (1998). Extending the multilevel theory of team decision making: Effects of feedback and experience in hierarchical teams. *Academy of Management Journal*, 41(3), 269–282. https://doi.org/10.5465/256907
- Hong, R., Suh, M., Henry Riche, N., Lee, J., Kim, J., & Zachry, M. (2018, April 21–26). Collaborative dynamic queries: Supporting distributed small group decision-making [Conference session]. Proceedings of the 2018 CHI Conference on Human Factors in Computing's Systems, Montreal, QC, Canada (p. 66). 10.1145/3173574.3173640
- Hsieh, I. L. G., & O'Neil, H. F. (2002). Types of feedback in a computer-based collaborative problem-solving group task. *Computers in Human Behavior*, 18(6), 699–715. https://doi.org/10.1016/s0747-5632(02)00025-0
- IBM. (2020, May). IBM study: COVID-19 is significantly altering U.S. Consumer behavior and plans post-crisis. IBM News Room. https://newsroom.ibm. com/2020-05-01-IBM-Study-COVID-19-Is-Significantly-Altering-U-S-Consumer-Behavior-and-Plans-Post-Crisis?mod=article\_inline

- Ilgen, D. R., Hollenbeck, J. R., Johnson, M., & Jundt, D. (2005). Teams in organizations: From input-process-output models to IMOI models. *Annual Review of Psychology*, 56, 517–543. https://doi.org/10.1146/annurev.psych.56.091103.070250
- Jaakson, K., Reino, A., & McClenaghan, P. B. (2019). The space between Linking trust with individual and team performance in virtual teams. *Team Performance Management*, 25(1–2), 30–46. https://doi.org/10.1108/tpm-03-2018-0024
- Janssen, J., Erkens, G., & Kirschner, P. A. (2011). Group awareness tools: It's what you do with it that matters. *Computers in Human Behavior*, 27(3), 1046–1058. https://doi.org/10.1016/j.chb.2010.06.002
- Jongsawat, N., & Premchaiswadi, W. (2014). A study towards improving webbased collaboration through availability of group awareness information. *Group Decision and Negotiation*, 23, 819–845. https://doi.org/10.1007/s10726-013-9349-3
- Jung, J. H., Schneider, C., & Valacich, J. (2010). Enhancing the motivational affordance of information systems: The effects of real-time performance feedback and goal setting in group collaboration environments. *Management Science*, 56(4), 724–742. https://doi.org/10.1287/mnsc.1090.1129
- Kahai, S. S., Huang, R., & Jestice, R. J. (2012). Interaction effect of leadership and communication media on feedback positivity in virtual teams. *Group & Organization Management*, 37(6), 716–751. https://doi.org/10.1177/1059601112462061
- Kimmerle, J., Cress, U., & Hesse, F. W. (2007). An interactional perspective on group awareness: Alleviating the information-exchange dilemma (for everybody?). *International Journal of Human-Computer Studies*, 65(11), 899–910. https://doi. org/10.1016/j.ijhcs.2007.06.002
- Kim, T., Chang, A., Holland, L., & Pentland, A. (2008, November 8–12). Meeting mediator: Enhancing group collaboration using sociometric feedback [Conference session]. Proceedings of the ACM Conference on Computer Supported Cooperative Work, San Diego, California, USA (pp. 457–466). Association for Computing Machinery. https://doi.org/10.1145/1460563.1460636
- Kim, T., McFee, E., Olguin, D. O., Waber, B., & Pentland, A. (2012). Sociometric badges: Using sensor technology to capture new forms of collaboration. *Journal* of Organizational Behavior, 33(3), 412–427. https://doi.org/10.1002/job.1776
- Kirkman, B. L., & Mathieu, J. E. (2005). The dimensions and antecedents of team virtuality. *Journal of Management*, 31(5), 700–718. https://doi.org/10.1177/0149 206305279113
- Kluger, A. N., & DeNisi, A. (1996). The effects of feedback interventions on performance: A historical review, a meta-analysis, and a preliminary feedback intervention theory. *Psychological Bulletin*, 119(2), 254–284. https://doi. org/10.1037/0033-2909.119.2.254
- Konradt, U., Schippers, M. C., Garbers, Y., & Steenfatt, C. (2015). Effects of guided reflexivity and team feedback on team performance improvement: The role of team regulatory processes and cognitive emergent states. *European Journal of Work and Organizational Psychology*, 24(5), 777–795. https://doi.org/10.1080/1 359432x.2015.1005608

- Kozlowski, S. W. J., Gully, S. M., Salas, E., & Cannon-Bowers, J. A. (1996). Team leadership and development: Theory, principles, and guidelines for training leaders and teams. In M. M. Beyerlein, D. A. Johnson, & S. T. Beyerlein (Eds.), *Advances in interdisciplinary studies of work teams: Team leadership* (Vol. 3, pp. 253–291). Elsevier Science/JAI Press.
- Krancher, O., Dibbern, J., & Meyer, P. (2018). How social media-enabled communication awareness enhances project team performance. *Journal of the Association* for Information Systems, 19(9), 813–856. https://doi.org/10.17705/1jais.00510
- Landis, J. R., & Koch, G. G. (1977). The measurement of observer agreement for categorical data. *Biometrics*, 33(1), 159–174. https://doi.org/10.2307/2529310
- Leshed, G., Perez, D., Hancock, J., Cosley, D., Birnholtz, J., Lee, S., McLeod, P., & Gay, G. (2009, April 4–9). Visualizing real-time language-based feedback on teamwork behavior in computer-mediated groups [Conference session]. Proceedings of the SIGCHI Conference on Human Factors in Computing Systems, Boston, Massachusetts, USA (pp. 537–546). Association for Computing Machinery. https://doi.org/10.1145/1518701.1518784
- Lin, J.-W. (2018). Effects of an online team project-based learning environment with group awareness and peer evaluation on socially shared regulation of learning and self-regulated learning. *Behaviour & Information Technology*, 37(5), 445–461. https://doi.org/10.1080/0144929x.2018.1451558
- Lin, J.-W., & Tsai, C.-W. (2016). The impact of an online project-based learning environment with group awareness support on students with different self-regulation levels: An extended-period experiment. *Computers & Education*, 99, 28–38. https://doi.org/10.1016/j.compedu.2016.04.005
- Liu, M., Liu, L., & Liu, L. (2018). Group awareness increases student engagement in online collaborative writing. *The Internet and Higher Education*, 38, 1–8. https:// doi.org/10.1016/j.iheduc.2018.04.001
- London, M., & Sessa, V. I. (2006). Group feedback for continuous learning. *Human Resource Development Review*, 5(3), 303–329. https://doi.org/10.1177 /1534484306290226
- Lurie, N. H., & Swaminathan, J. M. (2009). Is timely information always better? The effect of feedback frequency on decision making. *Organizational Behavior* and Human Decision Processes, 108(2), 315–329. https://doi.org/10.1016/j. obhdp.2008.05.005
- Margaritis, M., Avouris, N., & Kahrimanis, G. (2006, September). On supporting users' reflection during small groups synchronous collaboration [Conference session]. International Conference on Collaboration and Technology, Medina del Campo, Spain (pp. 140–154). Springer. https://doi.org/10.1007/11853862\_12
- Marks, M. A., Mathieu, J. E., & Zaccaro, S. J. (2001). A temporally based framework and taxonomy of team processes. *Academy of Management Review*, 26(3), 356–376. https://doi.org/10.5465/amr.2001.4845785
- Marler, L. E., & Marett, K. (2013). Feedback distractions during computer-mediated group collaboration. *Journal of Managerial Issues*, 25(2), 172–191. http://www. jstor.org/stable/43488166

- Martínez-Moreno, E., Zornoza, A., Orengo, V., & Thompson, L. F. (2015). The effects of team self-guided training on conflict management in virtual teams. *Group Decision and Negotiation*, 24(5), 905–923. https://doi.org/10.1007/ s10726-014-9421-7
- Martino, F., Baù, R., Spagnolli, A., & Gamberini, L. (2009). Presence in the age of social networks: Augmenting mediated environments with feedback on group activity. *Virtual Reality*, 13(3), 183–194. https://doi.org/10.1007/s10055-009-0125-2
- Mathieu, J., Maynard, M. T., Rapp, T., & Gilson, L. (2008). Team effectiveness 1997-2007: A review of recent advancements and a glimpse into the future. *Journal of Management*, 34(3), 410–476. https://doi.org/10.1177/0149206308316061
- Mathieu, J. E., Gallagher, P. T., Domingo, M. A., & Klock, E. A. (2019). Embracing complexity: Reviewing the past decade of team effectiveness research. *Annual Review of Organizational Psychology and Organizational Behavior*, 6(1), 17–46. https://doi.org/10.1146/annurev-orgpsych-012218-015106
- Mathieu, J. E., Hollenbeck, J. R., van Knippenberg, D., & Ilgen, D. R. (2017). A century of work teams in the Journal of Applied Psychology. *Journal of Applied Psychology*, 102(3), 452–467. https://doi.org/10.1037/apl0000128
- Ma, X., Liu, J., Liang, J., & Fan, C. (2020). An empirical study on the effect of group awareness in CSCL environments. *Interactive Learning Environments*. Advance online publication. https://doi.org/10.1080/10494820.2020.1758730
- McGrath, J. E. (1984). Groups: Interaction and performance. Prentice Hall.
- McLarnon, M. J. W., O'Neill, T. A., Taras, V., Law, D., Donia, M. B. L., & Steel, P. (2019). Global virtual team communication, coordination, and performance across three peer feedback strategies. *Canadian Journal of Behavioural Science*. *Revue Canadienne des Sciences Du Comportement*, 51(4), 207–218. https://doi. org/10.1037/cbs0000135
- Meyer, P., & Dibbern, J. (2012, June 11–13). Design and impact of awareness functions: A study about social media in virtual teams [Conference session]. In J. Pries-Heye, M. Chiasson, J. Wareham, X. Busquets, J. Valor, & S. Seiber (Eds.), Proceedings of the 20th European Conference on Information Systems. Association for Information Systems. Barcelona, Spain. https://doi.org/10.7892/ boris.40359
- Michinov, N., & Primois, C. (2005). Improving productivity and creativity in online groups through social comparison process: New evidence for asynchronous electronic brainstorming. *Computers in Human Behavior*, 21(1), 11–28. https://doi. org/10.1016/j.chb.2004.02.004
- Morgeson, F. P., & Humphrey, S. E. (2006). The work design questionnaire (WDQ): Developing and validating a comprehensive measure for assessing job design and the nature of work. *Journal of Applied Psychology*, 91(6), 1321–1339. https://doi. org/10.1037/0021-9010.91.6.1321
- Nadler, D. A. (1979). The effects of feedback on task group behavior: A review of the experimental research. Organizational Behavior and Human Performance, 23(3), 309–338. https://doi.org/10.1016/0030-5073(79)90001-1

- Ostrander, A., Bonner, D., Walton, J., Slavina, A., Ouverson, K., Kohl, A., Gilbert, S., Dorneich, M., Sinatra, A., & Winer, E. (2020). Evaluation of an intelligent team tutoring system for a collaborative two-person problem: Surveillance. *Computers in Human Behavior*, 104, 105873. https://doi.org/10.1016/j.chb.2019.01.006
- Ozimek, B. (2020). *The future of remote work*. Upwork Global Inc. https://www. upwork.com/press/economics/the-future-of-remote-work/?mod=article inline
- O'Neill, T. A., Boyce, M., & McLarnon, M. J. W. (2020). Team health is improved when peer evaluation scores affect grades on team projects. *Frontiers in Education*, 5, 1–10. https://doi.org/10.3389/feduc.2020.00049
- O'Neill, T. A., Deacon, A., Gibbard, K., Larson, N., Hoffart, G., Smith, J., & Donia, B. L. M. (2018). Team dynamics feedback for post-secondary student learning teams. Assessment & Evaluation in Higher Education, 43(4), 571–585. https:// doi.org/10.1080/02602938.2017.1380161
- O'Neill, T. A., McNeese, N., Barron, A., & Schelble, B. (2020). Human–autonomy teaming: A review and analysis of the empirical literature. *Human Factors*. Advance online publication. https://doi.org/10.1177/0018720820960865
- Parent-Rocheleau, X., & Parker, S. K. (2021). Algorithms as work designers: How algorithmic management influences the design of jobs. *Human Resource Management Review*. Advance online publication. https://doi.org/10.1016/j. hrmr.2021.100838
- Parker, S. K., & Grote, G. (2020). Automation, algorithms, and beyond: Why work design matters more than ever in a digital world. *Applied Psychology*. Advance online publication. https://doi.org/10.1111/apps.12241
- Parker, S. K., Ward, M. K., & Fisher, G. G. (2021). Can high-quality jobs help workers learn new tricks? A multi-disciplinary review of work design for cognition. *The Academy of Management Annals*, 15(2), 406–454. https://doi.org/10.5465/ annals.2019.0057
- Park, G., Spitzmuller, M., & DeShon, R. P. (2013). Advancing our understanding of team motivation. *Journal of Management*, 39(5), 1339–1379. https://doi. org/10.1177/0149206312471389
- Peñarroja, V., Orengo, V., & Zornoza, A. (2017). Reducing perceived social loafing in virtual teams: The effect of team feedback with guided reflexivity. *Journal of Applied Social Psychology*, 47(8), 424–435. https://doi.org/10.1111/jasp.12449
- Peñarroja, V., Orengo, V., Zornoza, A., Sánchez, J., & Ripoll, P. (2015). How team feedback and team trust influence information processing and learning in virtual teams: A moderated mediation model. *Computers in Human Behavior*, 48(C), 9–16. https://doi.org/10.1016/j.chb.2015.01.034
- Phielix, C., Prins, F. J., Kirschner, P. A., Erkens, G., & Jaspers, J. (2011). Group awareness of social and cognitive performance in a CSCL environment: Effects of a peer feedback and reflection tool. *Computers in Human Behavior*, 27(3), 1087–1102. https://doi.org/10.1016/j.chb.2010.06.024
- Podsakoff, P. M., & Podsakoff, N. P. (2019). Experimental designs in management and leadership research: Strengths, limitations, and recommendations for improving publishability. *The Leadership Quarterly*, 30(1), 11–33. https://doi. org/10.1016/j.leaqua.2018.11.002

- Puhl, T., Tsovaltzi, D., & Weinberger, A. (2015). Blending Facebook discussions into seminars for practicing argumentation. *Computers in Human Behavior*, 53(12), 605–616. https://doi.org/10.1016/j.chb.2015.04.006
- Purvanova, R. K. (2014). Face-to-face versus virtual teams: What have we really learned? *The Psychologist-Manager Journal*, 17(1), 2–29. https://doi.org/10.1037 /mgr0000009
- Raghuram, S., Hill, N. S., Gibbs, J. L., & Maruping, L. M. (2019). Virtual work: Bridging research clusters. *The Academy of Management Annals*, 13(1), 308–341. https://doi.org/10.5465/annals.2017.0020
- Romero, M., Tricot, A., & Mariné, C. (2009, June 8–13). Effects of a context awareness tool on students' cognition of their team-mates learning time in a distance learning project activity [Conference session]. In A. Dimitracopoulou, C. O'Malley, D. Suthers, & P. Reimann (Eds.), *Proceedings of the 9th International Conference on Computer Supported Collaborative Learning*, Rhodes, Greece (pp. 641–645). International Society of the Learning Sciences. https://doi.org /10.3115/1600053.1600145
- Rotem, A., & Glasman, N. S. (1979). On the effectiveness of students' evaluative feedback to university instructors. *Review of Educational Research*, 49(3), 497–511. https://doi.org/10.3102/00346543049003497
- Roy, M. C., Gauvin, S., & Limayem, M. (1996). Electronic group brainstorming: The role of feedback on productivity. *Small Group Research*, 27(2), 215–247. https:// doi.org/10.1177/1046496496272002
- Saldana, J. (2013). The coding manual for qualitative researchers. SAGE.
- Sanchez, J., Abad, A., Orengo, V., Peñarroja, V., & Chamakiotis, P. (2018, September 19–21). Team feedback intervention and team learning in virtual teams: A moderated mediation model of team cohesion and personality [Conference session]. In D. Kreps, C. Ess, L. Leenen, & K. Kimppa (Eds.), 13th IFIP TC 9 International Conference on Human Choice and Computers, Poznan, Poland (pp. 136–148). https://doi.org/10.1007/978-3-319-99605-9 10
- Schmidt, A. M., & DeShon, R. P. (2007). What to do? The effects of discrepancies, incentives, and time on dynamic goal prioritization. *Journal of Applied Psychology*, 92(4), 928–941. https://doi.org/10.1037/0021-9010.92.4.928
- Schoor, C., Kownatzki, S., Narciss, S., & Körndle, H. (2014). Effects of feeding back the motivation of a collaboratively learning group. *Electronic Journal of Research in Educational Psychology*, *12*(32), 191–209. https://doi.org/10.14204/ ejrep.32.13077
- Schulze, J., & Krumm, S. (2017). The "virtual team player" A review and initial model of knowledge, skills, abilities, and other characteristics for virtual collaboration. *Organizational Psychology Review*, 7(1), 66–95. https://doi.org/10 .1177/2041386616675522
- Schwaber, K. & Sutherland, J. (2020). The scrum guide. https://scrumguides.org/ docs/scrumguide/v2020/2020-Scrum-Guide-US.pdf
- Sonderegger, A., Lalanne, D., Bergholz, L., Ringeval, F., & Sauer, J. (2013, September 2–6). Computer-supported work in partially distributed and co-located teams:

The influence of mood feedback [Conference session]. In P. Kotzé, G. Marsden, G. Lindgaard, J. Wesson, & M. Winckler (Eds.), *IFIP Conference on Human-Computer Interaction*, Cape Town, South Africa (pp. 445–460). Springer. https://doi.org/10.1007/978-3-642-40480-1 30

- Suleiman, J., & Watson, R. T. (2008). Social loafing in technology-supported teams. Computer Supported Cooperative Work, 17(4), 291–309. https://doi.org/10.1007/ s10606-008-9075-6
- Tannenbaum, S. I., & Cerasoli, C. P. (2013). Do team and individual debriefs enhance performance? A meta-analysis. *Human Factors*, 55(1), 231–245. https://doi. org/10.1177/0018720812448394
- Tavoletti, E., Stephens, R. D., & Dong, L. (2019). The impact of peer evaluation on team effort, productivity, motivation and performance in global virtual teams. *Team Performance Management*, 25(5–6), 334–347. https://doi.org/10.1108/ tpm-03-2019-0025
- Trainer, E. H., & Redmiles, D. F. (2018). Bridging the gap between awareness and trust in globally distributed software teams. *Journal of Systems and Software*, 144, 328–341. https://doi.org/10.1016/j.jss.2018.06.028
- Vancouver, J. B., Weinhardt, J. M., & Schmidt, A. M. (2010). A formal, computational theory of multiple-goal pursuit: Integrating goal-choice and goal-striving processes. *Journal of Applied Psychology*, 95(6), 985–1008. https://doi.org/10.1037/ a0020628
- Walther, J. B. (1992). Interpersonal effects in computer-mediated interaction: A relational perspective. *Communication Research*, 19(1), 52–90. https://doi.org /10.1177/009365092019001003
- Wang, A., Yu, S., Wang, M., & Chen, L. (2019). Effects of a visualization-based group awareness tool on in-service teachers' interaction behaviors and performance in a lesson study. *Interactive Learning Environments*, 27(5–6), 670–684. https://doi.org/10.1080/10494820.2019.1610454
- Xu, J., & Du, J. (2013). Regulation of motivation: Students' motivation management in online collaborative groupwork. *Teachers College Record*, 115, 100302.
- Xu, J., Du, J., & Fan, X. (2013a). Individual and group-level factors for students' emotion management in online collaborative groupwork. *The Internet and Higher Education*, 19(1), 1–9. https://doi.org/10.1016/j.iheduc.2013.03.001
- Xu, J., Du, J., & Fan, X. (2013b). Finding our time: Predicting students' time management in online collaborative groupwork. *Computers & Education*, 69, 139–147. https://doi.org/10.1016/j.compedu.2013.07.012
- Xu, J., Du, J., & Fan, X. (2014). Emotion management in online groupwork reported by Chinese students. *Educational Technology Research and Development*, 62, 795–819. https://doi.org/10.1007/s11423-014-9359-0
- Xu, J., Du, J., & Fan, X. (2017). What influences Chinese undergraduates' time management in online groupwork? An empirical investigation. *Educational Psychologist*, 37(6), 757–771. https://doi.org/10.1080/01443410.2016.1192109
- Ye, E., Ye, X., & Liu, C. (2018). TeamWATCH: Visualizing development activities using a 3-D city metaphor to improve conflict detection and team awareness. *PLoS One*, 13, e0193562. https://doi.org/10.1371/journal.pone.0193562

### **Author Biographies**

**Lisa Handke**, Ph.D., is a postdoctoral research associate at the Division of Social, Organizational, and Economic Psychology at Freie Universität Berlin, Germany. Her research focusses on virtual teamwork, telecommuting, and work design.

**Florian E. Klonek**, Ph.D., is research fellow at the Centre for Transformative Work Design at Curtin University, Australia. Florian's research bridges methodological approaches from different disciplines including psycholinguistics, change management, and computer science to better understand interactional dynamics. His research interests include team dynamics and leader-follower interactions.

**Thomas A. O'Neill**, Ph.D., is the Director of the Individual and Team Performance Lab and Full Professor/Head of Industrial-Organizational Psychology at the University of Calgary, Canada. He is a researcher in the areas of high-performance teamwork, virtual team effectiveness, human-autonomy teaming, conflict and conflict management, personality, and assessment.

**Rudolf Kerschreiter**, Ph.D., is the Director of the Dahlem Leadership Academy and Full Professor/Head of Social, Organizational, and Economic Psychology at Freie Universität Berlin, Germany. His research focuses on group processes including leadership, virtual team effectiveness, group decision making, social identity, and social exclusion.