## **PROCEEDINGS A**

royalsocietypublishing.org/journal/rspa

# Research





**Cite this article:** Warburton KLP, Hewitt DR, Neufeld JA. 2023 Shear dilation of subglacial till results in time-dependent sliding laws. *Proc. R. Soc. A* **479**: 20220536. https://doi.org/10.1098/rspa.2022.0536

Received: 10 August 2022 Accepted: 9 December 2022

#### **Subject Areas:**

glaciology, geophysics, mathematical modelling

#### **Keywords:**

subglacial till, glacier dynamics, basal sliding

#### **Author for correspondence:**

K. L. P. Warburton

e-mail: klpw3@cam.ac.uk

Electronic supplementary material is available online at https://doi.org/10.6084/m9.figshare. c.6360053.

# THE ROYAL SOCIETY

# Shear dilation of subglacial till results in time-dependent sliding laws

K. L. P. Warburton<sup>1,2</sup>, D. R. Hewitt<sup>3</sup> and

I A Neufeld<sup>2,4,5</sup>

<sup>1</sup>Thayer School of Engineering, Dartmouth College, Hanover, NH 03755, USA

<sup>2</sup>Department of Applied Mathematics and Theoretical Physics, University of Cambridge, Wilberforce Road, Cambridge CB3 OWA, UK

<sup>3</sup>Department of Mathematics, University College London, 25 Gordon Street, London WC1H OAY, UK

<sup>4</sup>Centre for Environmental and Industrial Flows, University of

Cambridge, Madingley Rise, Cambridge CB3 0EZ, UK

<sup>5</sup>Department of Earth Sciences, Bullard Laboratories, University of Cambridge, Madingley Rise, Cambridge CB3 0EZ, UK

KLPW, 0000-0002-5537-0557; DRH, 0000-0001-6190-5514

The dynamics of glacial sliding over water-saturated tills are poorly constrained and difficult to capture realistically in large-scale models. Experiments characterize till as a plastic material with a pressuredependent yield stress, but the subglacial water pressure may fluctuate on annual to daily timescales, leading to transient adjustment of the till. We construct a continuum two-phase model of coupled fluid and solid deformation, describing the movement of water through the pore space of a till that is itself dilating and deforming. By forcing the model with timedependent effective pressure at the ice-till interface, we infer the resulting relationships between basal traction, solid fraction and rate of deformation. We find that shear dilation introduces internal pressure variations and transient dilatant strengthening emerges, leading to hysteretic behaviour in lowpermeability materials. The result is a time-dependent effective sliding law, with permeability-dependent lag between changes in effective pressure and the sliding

© 2023 The Authors. Published by the Royal Society under the terms of the Creative Commons Attribution License http://creativecommons.org/licenses/by/4.0/, which permits unrestricted use, provided the original author and source are credited.

royalsocietypublishing.org/journal/rspa Proc. R. Soc. A 479: 20220536

speed. This deviation from traditional steady-state sliding laws may play an important role in a wide range of transient ice-sheet phenomena, from glacier surges to the tidal response of ice streams.

## 1. Introduction

The fast-flowing ice streams and outlet glaciers of the Antarctic and Greenland ice sheets flow at rates several orders of magnitude faster than the slowly moving ice around them [1]. The majority of this speed difference is due to the much larger basal velocity of the ice in these regions, sliding over and inducing deformation in the weaker sediment below, known as subglacial till [2,3]. Since these ice streams control the majority of ice flow out of the ice sheets, understanding and modelling the processes occurring at the ice—till interface are of key importance in predicting the future dynamics of the Antarctic and Greenland ice sheets [4].

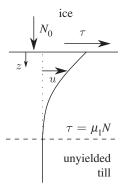
Compared with the bedrock below slower-flowing regions, till is a weaker material, comprising water-saturated, clay-rich sand or pebbly mud. Water-pressure variations in the pore space between grains strongly affect the bulk strength of the till and the resistance it provides to the flow of the ice above. A key quantity for determining the ice dynamics is the effective pressure N, i.e. the difference between the ice overburden pressure and the pore water pressure. Many experiments have shown that till is well-described as a plastic material whose yield stress  $\tau_b$  depends linearly on N through a roughly constant friction coefficient  $\mu = \tau_b/N$  [3,5–7].

However, water pressure in the subglacial environment is not constant over time; it fluctuates on timescales from hourly (tidal forcing, daily surface melt) to yearly (summer melt season) to multi-decadal, accompanied by a response in the glacier surface speed [8–11]. Nor are these pressure changes necessarily spatially uniform [12,13]. Increasingly, observations [9], simulations [14,15] and experiments [16] have shown the potential for transient adjustment of basal dynamics to introduce hysteresis and lag between changes in effective pressure and changes in sliding speed, in settings dominated by either hard-bedded or soft-bedded sliding.

Sliding laws, which link traction at the ice–bed interface  $\tau_b$ , subglacial effective pressure N and the sliding speed of the ice  $u_b$ , are usually formulated in terms of steady-state values of these parameters [4,17,18]. Thus, when these laws are incorporated into large-scale models, an instantaneous relationship is assumed between changes in effective pressure and sliding speed. But when the changes in basal conditions occur on a timescale comparable to the transient adjustment of the till, we would also expect this transient drag to play an important role in setting the dynamics of ice flow [14,16].

It has long been noted [3,5] that acceleration after a decrease in effective pressure can lead to shear-driven dilation of the till. The consequent increase in pore space, transient change in pore pressure and the accompanying increase in yield stress have been proposed as self-regulatory mechanisms that limit the impact of varying subglacial conditions on sliding speed. These 'dilatant-strengthening' phenomena are not observed in dry till but are a transient feature in wet till, which suggests that pore-pressure variations and the associated flow of water play a key role in determining the till response [19]. The processes occurring in the till—grain rearrangement [20], induced water flow and pressure diffusion—take time, setting natural timescales for the transient response of the subglacial environment.

In this paper, we construct a coupled model of till deformation, shear dilation and the water flow through this changing environment. In the time-dependent case, we track the flow of water into and out of the pore space, and calculate the pressure gradients needed to drive this flow. We construct our model of the subglacial till from the simplest possible set of physically based equations, describing mass conservation and force balance to construct a general framework. For even simple forcing we show that complex behaviour emerges, without the need to resort to any ad hoc parametrization. Within this setup we make use of newly derived continuum models of water-saturated granular rheology to model the response of subglacial till to transient



**Figure 1.** A diagram showing steady shear, indicating the notation used. Note z is depth from the ice—till interface (downwards).

forcing [14,21–23]. Similarly to Damsgaard *et al.* [14], we observe diffusion of pressure fluctuations through the depth of the till in response to surface conditions, but we interpret this response in terms of changes in porosity and analytically predict the resultant sliding law. Recently, models for the transient evolution of basal traction based on a rate-and-state friction (RSF) framework have been applied to the dynamics of glacier beds [16,24,25]; we discuss this transient friction in terms of the pore-scale physics, to understand the link between the RSF parameter values and the characteristics of the subglacial till.

We verify that the steady-state deformation of the till predicted by our model is consistent with experimental results and field observations. We then use the time-dependent model to explore the impact of shear dilation on transient water-pressure gradients within subglacial till, and the resulting relationship between basal traction, effective pressure, till solid fraction and deformation rate at the ice—till interface. We predict the amplitude and lag of the deformation in response to a range of frequencies of pressure forcing, allowing us to derive a time-dependent sliding law for a water-saturated deformable bed.

# 2. Governing equations and general set-up

In this study, we model the dynamic response of a deep layer of till to an imposed (possibly time-dependent) normal stress and shear stress applied at its surface. We assume that there is no variation of the system in the horizontal direction (thus neglecting larger-scale effects, such as ploughing of clasts), and that the solid fraction of the till, being denser than water, is the primary reason for vertical variation in till properties and dynamics.

We start by considering the equations for mass conservation and force balance within a one-dimensional slice of till. We take coordinate axes such that shear is applied in the x-direction, with the z-axis in the direction of gravity (figure 1). The subglacial till comprises a solid granular matrix with density  $\rho_s$  and solid volume fraction  $\phi$ , and which deforms continuously with velocity  $\mathbf{v}_s = (u_s(z,t),0,v_s(z,t))$ , along with the water in the pore space, which correspondingly has density  $\rho_w$  and velocity  $\mathbf{v}_w = (u_w,0,v_w)$ .

Tracking the movement of the grains, and hence the local solid mass, the solid fraction  $\phi$  evolves as

$$\frac{\partial \phi}{\partial t} + \frac{\partial}{\partial z}(v_s \phi) = 0, \tag{2.1}$$

assuming that individual grains are incompressible. Conservation of water in the pore space, taking the water as incompressible, is given by

$$\frac{\partial(1-\phi)}{\partial t} + \frac{\partial}{\partial z} [v_w(1-\phi)] = 0, \tag{2.2}$$

and so total mass conservation is

$$\frac{\partial}{\partial z}(v_s\phi + v_w(1-\phi)) = 0. \tag{2.3}$$

Assuming that the till is sufficiently deep that there is a region where the grains are stationary, with no vertical water flow, this can be integrated to give

$$v_w = -\frac{\phi}{1 - \phi} v_s,\tag{2.4}$$

although if there is a background vertical drainage of water through the full depth of the till, equation (2.4) could be modified by the inclusion of an additional flux.

Any flow of water through the pore space must be driven by a non-hydrostatic gradient in the pore water pressure  $p_w$ , here described by Darcy's law for the flux of water,

$$-\frac{k}{\eta} \left( \frac{\partial p_w}{\partial z} - \rho_w g \right) = (1 - \phi)(v_w - v_s). \tag{2.5}$$

Here,  $\eta$  is the viscosity of water and  $k(\phi)$  is the permeability of the till, which in general is a function of the solid fraction. Using equations (2.4) in (2.5), we have the simpler expression for the solid vertical velocity

$$\frac{k}{\eta} \left( \frac{\partial p_w}{\partial z} - \rho_w g \right) = v_s. \tag{2.6}$$

Within the till, force-balance requires that gravity be balanced by gradients in stress. Hence, the divergence of the total stress tensor  $\sigma$  of the till is given by

$$\nabla \cdot \boldsymbol{\sigma} = -[\rho_{s}\phi + \rho_{w}(1 - \phi)]\boldsymbol{g}. \tag{2.7}$$

The pore water pressure supports a portion of the stress on the till, and the effective stress tensor,  $\sigma^e = \sigma + p_w I$ , is the remaining stress experienced by the granular matrix, which may cause deformation if exceeding the yield stress. From the force-balance equation (2.7), it is apparent that the normal stress increases with depth (increasing z) and is modulated by the pore water pressure,

$$\frac{\partial p_w}{\partial z} - \frac{\partial \sigma_{zz}^e}{\partial z} = \rho_w g + \Delta \rho g \phi, \tag{2.8}$$

where  $\Delta \rho g = \rho_s - \rho_w$ . The horizontal shear stress is constant and the shear stress  $\tau_b$  exerted at the ice–bed interface is transmitted uniformly down through the till,

$$\frac{\partial \sigma_{xz}^{e}}{\partial z} = 0 \quad \Rightarrow \quad \sigma_{xz}^{e} = \tau_{b}. \tag{2.9}$$

Combining equations (2.8) and (2.6), we see that vertical effective stress gradients in excess of the background hydrostatic pressure gradient drive compaction and vertical motion of the solid phase,

$$\frac{\eta}{k}v_s = \frac{\partial \sigma_{zz}^{\ell}}{\partial z} + \Delta \rho g \phi. \tag{2.10}$$

Thus, to find the vertical solid velocity  $v_s$  that drives the evolution of the solid fraction via equation (2.1), we need to calculate the distribution of effective stress felt by the till,  $\sigma^e$ , as a function of the stress applied at its surface and the instantaneous solid fraction  $\phi$ . We anticipate that we must describe the rheology of the till, linking stress to velocity gradients and thus forming a differential equation for  $v_s$ , as well as the constitutive law for  $\phi$  which determines its propensity to compact and create anisotropy in the stress field.

We define two useful quantities by decomposing the effective stress into an effective pressure  $N=-\frac{1}{3}(\sigma_{xx}^e+\sigma_{yy}^e+\sigma_{zz}^e)$  and the deviatoric stress  $\hat{\pmb{\sigma}}$  according to  $\pmb{\sigma}^e=-N\pmb{I}+\hat{\pmb{\sigma}}$ , with

$$\hat{\boldsymbol{\sigma}} = \begin{pmatrix} \sigma_{xx}^e + N & 0 & \tau_b \\ 0 & \sigma_{yy}^e + N & 0 \\ \tau_b & 0 & \sigma_{zz}^e + N \end{pmatrix}. \tag{2.11}$$

Similarly, we can decompose the shear rate S into a compaction (or dilation) rate  $\partial v_s/\partial z$ , and a deviatoric shear rate  $\dot{\gamma}$  via

$$S = \begin{pmatrix} 0 & 0 & \frac{\partial u_s}{\partial z} \\ 0 & 0 & 0 \\ \frac{\partial u_s}{\partial z} & 0 & 2\frac{\partial v_s}{\partial z} \end{pmatrix} = \frac{2}{3} \frac{\partial v_s}{\partial z} \mathbf{I} + \dot{\mathbf{y}}$$
 (2.12)

and

$$\dot{\boldsymbol{\gamma}} = \begin{pmatrix} -\frac{2}{3} \frac{\partial v_s}{\partial z} & 0 & \frac{\partial u_s}{\partial z} \\ 0 & -\frac{2}{3} \frac{\partial v_s}{\partial z} & 0 \\ \frac{\partial u_s}{\partial z} & 0 & \frac{4}{3} \frac{\partial v_s}{\partial z} \end{pmatrix}. \tag{2.13}$$

In this paper, we restrict ourselves to considering isotropic materials for which the deviatoric stress and deviatoric shear rate are parallel, that is,

$$\frac{\dot{\gamma}}{\dot{\gamma}} = \frac{\hat{\sigma}}{\hat{\sigma}},\tag{2.14}$$

where non-bold symbols denote the magnitude of a tensor,  $M = |M| = \sqrt{\frac{1}{2}(M_{ij}M_{ij})}$ . By comparing terms, we see that  $\sigma_{xx}^e = \sigma_{yy}^e$ , and

$$\hat{\sigma} = \sqrt{\tau_b^2 + \frac{3}{4}(\sigma_{zz}^e + N)^2}$$
 (2.15)

and

$$\dot{\gamma} = \sqrt{\frac{\partial u_s^2}{\partial z} + \frac{4}{3} \frac{\partial v_s^2}{\partial z}}.$$
 (2.16)

A plastic material has a yield stress below which no flow occurs and for which additional applied shear stress above the yield stress results in increasing amounts of deformation. The yield stress of till has been widely observed to depend linearly on its effective pressure [3,6], so we expect a yield condition of the form  $\sigma^e = \mu_1 N$ . Hence, in general we can write the rheology of a yield stress till as

$$\dot{\gamma} = \begin{cases} \dot{\gamma}(\hat{\sigma}, N) & \hat{\sigma} > \mu_1 N, \\ 0 & \hat{\sigma} < \mu_1 N, \end{cases}$$
 (2.17)

where  $\mu_1$  is a static friction coefficient, with  $\mu_1 \sim 0.5$  for till [6]. We expect the shear rate to increase with shear stress,  $\partial \dot{\gamma}/\partial \hat{\sigma} > 0$ , and decrease with effective pressure (since the yield stress increases) so  $\partial \dot{\gamma}/\partial N < 0$ . If the shear stress is close to the yield stress, the general leading-order form of the shear rate will have some power-law dependence  $\dot{\gamma} = C(\hat{\sigma} - \mu_1 N)^a$  on this stress difference.

To evolve the porosity by equation (2.1), the solid velocity  $v_s$  needs to be calculated as a function of  $\phi$  only. Thus, we need an expression for  $\partial \sigma_{zz}^{e}/\partial z$  in equation (2.10). By combining

royalsocietypublishing.org/journal/rspa *Proc. R. Soc. A* **479**: 20220536

equation (2.14) with a generalized rheology in equation (2.17), the dilation (or compaction) rate during shear is

$$\frac{\partial v_s}{\partial z} = \frac{3\dot{\gamma}}{4} \frac{\sigma_{zz}^{e} + N}{\hat{\sigma}(\dot{\gamma}, N)},\tag{2.18}$$

meaning that if  $\dot{\gamma}$  and N can be determined in terms of  $\sigma_{zz}^e$  and  $\phi$  only, equations (2.18) and (2.10) can be combined to give a second-order differential equation for  $v_s(\phi)$ .

Since  $\tau_b$  is constant in space, we can use the definition of  $\hat{\sigma}$  in equation (2.15) and the rheology in equation (2.17) to write  $\dot{\gamma} = \dot{\gamma}(\sigma_{zz}^e, N)$ . Thus, all that is needed to close the system is a constitutive law relating the solid fraction to local values of effective pressure and shear rate,

$$\phi = \phi(\dot{\gamma}, N). \tag{2.19}$$

On substituting for  $\dot{\gamma}(\sigma_{zz}^e, N)$ , this equivalently provides an expression for effective pressure of the form  $N = N(\sigma_{zz}^e, \phi)$ . Models based on critical state solid mechanics would assume that the solid fraction depends only on N, which simplifies this final step to  $N = N(\phi)$ . However, since it is readily included in this framework, we leave open the possibility of shear-rate dependence. A lower packing fraction at higher  $\dot{\gamma}$  is observed in tills [26,27] and granular flows [21]. As we shall show, shear dilatancy of this form alters the strength of the induced water-pressure perturbations and the timescale of the transient response.

These governing equations describe the response of the till to the conditions at the ice-till interface, and in general can be forced by changes in effective pressure, shear stress or sliding speed. Solving these equations, we can calculate the transient response of the depth profiles of effective pressure, and we can then determine the shear rate, depth of the shear zone, surface speed, compaction rate and solid fraction of the till. Here, we will restrict our attention to the effect of changing effective pressure on surface speed when basal traction is kept constant, but other types of forcing can be analysed similarly.

This general set-up can be used to model a wide range of materials and produce a variety of behaviours. To model a specific scenario, we need to impose a constitutive relationship for the rheology in equation (2.17) of the solid phase and the form of the solid fraction in equation (2.19). In §3, we shall show the results for a specific choice of constitutive laws, but for the rest of this section we discuss general behaviour resulting from this formulation.

# Steady state and the diffusive limit of pressure variations

The extent to which till deforms in response to the stress exerted on it by the ice above depends on the shear rate throughout the deforming region and the depth of the deforming region itself. The depth of the deforming region can be much shallower than the available depth of till, and this depth emerges as a result of the forcing at the ice-till interface [28]. Unless there is some shallow immovable layer on which the till rests, the depth to which it deforms is an important part of setting the sliding law and till transport.

In steady state, the till is neither compacting nor dilating and so  $v_s = 0$ . Thus, by equation (2.14) the effective pressure is  $N = -\sigma_{zz}^e$ , the shear stress  $\hat{\sigma} = \tau_b$  and equation (2.10) indicates that N simply increases with depth through the till. Hence, the yield strength of the till  $\mu_1 N$  also increases, until it exceeds the shear stress  $\tau_h$  applied by the ice.

From equation (2.10), the effective pressure N increases from its value  $N_0$  at the ice–till interface as

$$N(z) = N_0 + \int_0^z \Delta \rho g \phi \, \mathrm{d}z. \tag{2.20}$$

If  $\phi$  remains close to a maximum value  $\phi_m$ , we have  $N \approx N_0 + \Delta \rho g \phi_m z$  and this depth-dependence naturally defines the depth of the yield surface as [14,29],

$$z_0 \approx \frac{\tau_b - \mu_1 N_0}{\mu_1 \Delta \rho g \phi_m}. (2.21)$$

In the deforming region above this depth, equation (2.17) gives the shear rate and so the flow rate of till is given by

$$u_s(z) = \int_z^{z_0} \dot{\gamma}(\tau_b, N_0 + \Delta \rho g \phi_m Z) dZ.$$
 (2.22)

This equation can be used to constrain the rheology of the till given a depth-profile of deformation. Taking as before the general power-law form for the leading-order behaviour of the shear rate when the yield stress is exceeded,  $\dot{\gamma} = C(\hat{\sigma} - \mu_1 N)^a$  in equation (2.17), then

$$u_s(z) = \int_z^{z_0} C(\tau_b - \mu_1(N_0 + \Delta \rho g \phi_m Z))^a dZ = \frac{C(\mu_1 \Delta \rho g \phi_m)^a}{a+1} (z_0 - z)^{a+1}$$
(2.23)

and the total till flux is

$$q_s = \int_0^{z_0} us(z) dz = \frac{C(\mu_1 \Delta \rho g \phi_m)^a}{(a+1)(a+2)} (z_0)^{a+2}.$$
 (2.24)

Thus, the surface of the till moves with speed

$$u_b = \frac{C(\tau_b - \mu_1 N_0)^{a+1}}{(a+1)\mu_1 \Delta \rho g \phi_m}.$$
 (2.25)

If we neglect slip between the surface of the till and the bed of the ice, and thus interpret  $u_b$  as the sliding speed of the ice, we can invert for the traction law

$$\tau_b = \mu_1 N_0 + \left(\frac{(a+1)\mu_1 \Delta \rho g \phi_m}{C} u_b\right)^{1/a+1}, \tag{2.26}$$

where the second term is a small strengthening away from  $\tau_b = \mu N_0$ , regularizing the speed while allowing for close to plastic behaviour.

In the limit of small perturbations about this steady state, the changes in porosity are small and flow is nearly horizontal, so  $\sigma_{zz}^e \approx -N$ , which greatly simplifies equation (2.10) so that equation (2.1) becomes a diffusion equation for changes in effective pressure,

$$\frac{\mathrm{d}\phi}{\mathrm{d}N}\frac{\partial N}{\partial t} = \frac{k\phi}{\eta}\frac{\partial^2 N}{\partial z^2}.$$
(2.27)

Since changes in solid fraction with effective pressure may generally be written as

$$\frac{\mathrm{d}\phi}{\mathrm{d}N} = \frac{\partial\phi}{\partial N} + \frac{\partial\phi}{\partial\dot{\gamma}}\frac{\partial\dot{\gamma}}{\partial N},\tag{2.28}$$

the diffusion coefficient is

$$D = \frac{k}{n\alpha},\tag{2.29}$$

with compressibility

$$\alpha = \alpha_0 + \alpha_{\dot{\gamma}} = \frac{1}{\phi} \frac{\partial \phi}{\partial N} + \frac{1}{\phi} \frac{\partial \phi}{\partial \dot{\gamma}} \frac{\partial \dot{\gamma}}{\partial N}.$$
 (2.30)

The static compressibility of the till  $\alpha_0 = (\partial \phi/\partial N)/\phi$  is augmented by a shear dilatancy  $\alpha_{\dot{\gamma}} = (1/\phi)(\partial \phi/\partial \dot{\gamma})(\partial \dot{\gamma}/\partial N)$ . The reduction of the diffusion coefficient compared with the non-shearing case can, therefore, result in longer-lasting transient dynamics.

# (b) Transient dynamics

Changes to the conditions at the ice—till interface alter the shear rate and drive the steady solid fraction towards a more dilated or compacted equilibrium. But in water-saturated till, the pore space is filled with water, so to achieve this new steady state with an altered volume of pore space, water must be driven through the till by non-hydrostatic pore-pressure gradients, which in turn affect the strength of the till and the shear rate at depth. This continues until a new steady-state balance is achieved between the surface forcing and the profiles of shear and solid fractions in the till, when the pore pressure is once again hydrostatic.

royalsocietypublishing.org/journal/rspa Proc. R. Soc. A 479: 20220536

From the effective pressure evolution described in equation (2.27), given the total depth of the shear layer in equation (2.21), the timescale for this process is

$$T \sim \frac{z_0^2}{D} \sim \frac{\eta \alpha (\tau_b - \mu_1 N_0)^2}{k(\mu_1 \Delta \rho_S \phi_m)^2}.$$
 (2.31)

The key parameters in setting this equilibration timescale are the permeability of the till k, the water viscosity  $\eta$  and the till compressibility  $\alpha$ . Since pressure gradients are inversely proportional to k, very permeable till will re-equilibrate rapidly, while very impermeable tills take so long to respond that the solid fraction appears almost fixed and the induced pressure gradients persist, not allowing the till to accelerate. The dependence on  $\eta$  provides a partial explanation for the vastly different response of dry till to transient forcing. Since air has much lower viscosity than water, the induced pressure gradients are much smaller and the transient response is almost instantaneous in dry granular media. If k and  $\eta$  are known for a sample of till, measuring the timescale for re-equilibration following a step-change in forcing provides a way to constrain  $\alpha$ .

When the surface shear rate increases and the till dilates, water is sucked into the till by decreasing the pore pressure at depth, increasing the effective pressure and strengthening the till. This is a negative feedback that transiently limits the shear rate. Conversely, when the surface shear rate decreases and the till compacts, the water forced out of the pore space supports more of the weight of the ice and keeps the till flowing. In low-permeability tills, the induced transient pressure gradients can be very large, even for small compaction rates.

# (c) Periodic sliding law

Many processes providing water to the subglacial environment are periodic or quasi-periodic in nature, including pressure variations due to daily surface melt cycles or from tidal forcing propagating up from the grounding line. Glaciers also accelerate and decelerate over the same timescales, suggesting a link between variations in subglacial water availability and surface velocities modulated by changes in the basal traction [9,11,30]. Classical sliding laws assume an instantaneous relationship between effective pressure and sliding speed. We have described how dilatancy can introduce a time dependence, or lag, between the pressure forcing and the velocity response, and that induced water pressure gradients can buffer the till at depth from the imposed pressure fluctuations. In this section, we explore the response of water-saturated till to periodic fluctuations in effective pressure and examine the effect on the sliding law for a range of forcing frequencies and till permeabilities.

For simplicity, we consider a periodic sinusoidal forcing in effective pressure applied at the ice—till interface, while maintaining a fixed basal shear stress. When the amplitude of the pressure forcing is small, the governing equations may be linearized and analytic expressions for both the phase lag and relative amplitude of the velocity response (compared to steady state) can be calculated.

If the forcing is sufficiently slow compared with equation (2.31), the till is able to dilate or contract throughout the depth of the deforming region, and the pore pressure can equilibrate relatively rapidly. The transient effects happen on a timescale that is short compared with the forcing, so we recover an almost instantaneous sliding law, with the basal speed responding to every change in effective pressure. By contrast, if the frequency of the forcing is rapid, the till cannot respond throughout the depth of the shear layer. The induced pore water pressure persists and counteracts the forcing, and the result is a sliding law that only depends on the average effective pressure, filtering out the fluctuations.

If the pressure forcing is

$$N_0 = \bar{N} + \Delta N \,\mathrm{e}^{-\mathrm{i}\omega t} \tag{2.32}$$

with  $\Delta N \ll \bar{N}$  and taking the real part is implied, then the leading-order response is controlled by the diffusion equation (2.27). Given the linearity of the response to small variations, the surface

royalsocietypublishing.org/journal/rspa Proc. R. Soc. A **479**: 2022053

velocity response takes the form

$$u_s(0,t) = u_b(\bar{N}) + \hat{u} = u_b(\bar{N}) + A \frac{du_b}{dN} \Delta N e^{-i(\omega t - \theta)},$$
 (2.33)

where A is the relative amplitude and  $\theta$  is the phase lag. For quasi-instantaneous behaviour at low frequencies,  $A \to 1$  and  $\theta \to 0$ . Induced pressure perturbations act to decrease the amplitude A (buffering the till from rapid fluctuations) and increase the phase lag  $\theta$ .

To find A and  $\theta$ , we solve equation (2.27) with equation (2.32) as a boundary condition, and find that the perturbation to N is given by  $\hat{N} = \Delta N e^{-\lambda z - i\omega t}$  with  $D\lambda^2 = -i\omega$ . Again using the leading-order form of the shear rate in equation (2.17) of  $\dot{\gamma} = C(\tau_b - \mu_1 N)^a$ , the perturbation to the shear rate becomes

$$\hat{\dot{\gamma}} = Ca(\mu_1 \Delta \rho g \phi_m (z_0 - z))^{a-1} \mu_1 \Delta N e^{-\lambda z - i\omega t}. \tag{2.34}$$

Thus, integrating from the static base of the shear layer to the surface implies that the perturbation to the surface velocity takes the form

$$\hat{u} = \left(\frac{a}{z_0^a} \int_0^{z_0} (z_0 - z)^{a-1} e^{-\lambda z} dz\right) \frac{du_b}{dN} \Delta N e^{-i\omega t},$$
(2.35)

and the amplitude and lag of the velocity response are therefore

$$A e^{i\theta} = a \int_0^1 (1 - x)^{a-1} e^{-\lambda z_0 x} dx.$$
 (2.36)

A clear transition appears when the timescale of dilatancy is small compared with the period of the pressure fluctuations  $T = 2\pi/\omega$ , or equivalently the perturbation reaches a depth comparable to that of the shear layer, when  $\lambda z_0 \sim 1$ . The transition frequency is thus given by

$$\omega \sim \frac{D}{z_0^2} \sim \frac{k(\mu_1 \Delta \rho g \phi_m)^2}{\eta \alpha (\tau_b - \mu_1 \bar{N})^2} \sim \frac{k}{\eta \alpha} \left( \frac{C(\mu_1 \Delta \rho g \phi_m)^{a/2}}{u_b} \right)^{2/(a+1)}. \tag{2.37}$$

In the limit of rapid perturbations,  $\lambda z_0 \gg 1$  and the rapid fluctuations diffuse through the top of the till only before decaying. Equation (2.35), therefore, reduces to

$$\hat{u} = \frac{a}{\lambda z_0} \frac{\mathrm{d}u_b}{\mathrm{d}N} \Delta N \,\mathrm{e}^{-\mathrm{i}\omega t} = \frac{a\mu_1 \Delta \rho g \phi_m}{\tau_b - \mu_1 \bar{N}} \sqrt{\frac{k}{\omega \eta \alpha}} \frac{\mathrm{d}u_b}{\mathrm{d}N} \Delta N \,\mathrm{e}^{-\mathrm{i}(\omega t - \pi/4)},\tag{2.38}$$

which corresponds to a maximal phase lag of  $\pi/4$  and an amplitude that depends on  $\sqrt{k/\omega}$ . The deformation lags behind the pressure forcing by a time T/8, which is linear in the period of forcing.

For slow perturbations with  $\lambda z_0 \ll 1$ , the perturbation makes it to the base of the shear layer, and we instead recover exactly the linearized form of the steady-state sliding law, as

$$A e^{i\theta} = 1 - \frac{\lambda z_0}{a} + O((\lambda z_0)^2),$$
 (2.39)

so  $A \to 1$  and  $\theta \sim \sqrt{\omega} \to 0$ . The till responds to every change in effective pressure through the full depth of the till in this limit. The time lag continues to grow with the period of forcing, but now only like  $\sqrt{T}$ .

The transition frequency described by equation (2.37) is strongly dependent on the permeability, which is to be expected since lower values of till permeability require larger pressure gradients to drive the same amount of flow, according to Darcy's law. This strengthens the buffering effect and allows the till to act as a filter against high-frequency variations in water pressure. By contrast, in high-permeability tills, small induced pressure gradients equilibrate nearly instantaneously, and the response of the till mirrors the forcing.

parameter	symbol	value	units
fluid viscosity	η	$1.8 \times 10^{-3}$	$ m kg~m^{-1}~s^{-1}$
density difference	$\Delta  ho g$	$1.6 \times 10^{3}$	${ m kg~m^{-2}~s^{-2}}$
till permeability <sup>a</sup>	k	10 <sup>-11</sup> -10 <sup>-19</sup>	m <sup>2</sup>
surface shear	$ au_b$	10 <sup>4</sup>	${ m kg~m^{-1}s^{-2}}$
static friction	$\mu_1$	0.5	_
friction parameter	М	10 <sup>4</sup>	<del>_</del>
dilatancy parameter	b	5 × 10 <sup>4</sup>	—

0.733

**Table 1.** Parameter values used in the numerical model.

maximum solid fraction

# 3. Calculations with a granular rheology

To explore the behaviour of our coupled two-phase model in more detail and extend it beyond the linear regime, we need to impose constitutive laws for  $\dot{\gamma}(\hat{\sigma}, N)$  and  $\phi(\dot{\gamma}, N)$ . A granular rheology provides an attractive starting point for modelling the flow of a sample of till composed largely of grains. Several key properties of till are also observed in granular media: nearly plastic behaviour with a pressure-dependent yield stress, shear dilation and rapid flow once the yield stress is exceeded.

The granular literature defines two non-dimensional numbers that parametrize the rheology of granular flows. In granular media where grain-grain friction provides the dominant resistance to flow, the inertial number

$$I = \frac{\dot{\gamma}d}{\sqrt{N/\rho_s}},\tag{3.1}$$

where *d* is the grain diameter, determines both  $\hat{\sigma} = \mu(I)N$  and  $\phi = \phi(I)$ . This fits readily into the general framework introduced above since  $I = I(\dot{\gamma}, N)$ , and has been used by Damsgaard et al. [14] and Fowler [29] and to describe the rheology of till. However, in situations where the pore fluid modulates the inter-granular friction, we would expect the appropriate dimensionless scaling of the shear rate to instead be given by the viscous inertial number

$$I_{\nu} = \frac{\eta \dot{\gamma}}{N}.\tag{3.2}$$

A transition between the two regimes occurs when  $I^2 \sim I_{\nu}$  [31]. For the values of these parameters relevant to subglacial till (table 1), we have  $I^2 \ll I_{\nu} \ll 1$ , implying that the viscous scaling is dominant. The leading-order form of the experimentally measured  $\mu(I_{\nu})$  rheology [22] is

$$\mu = \mu_1 + M\sqrt{\frac{\eta \dot{\gamma}}{N}},\tag{3.3}$$

where  $\mu_1$  is the static friction coefficient and M is a constant describing the rate-dependence of the material after yield. Thus, we can invert for the shear rate,

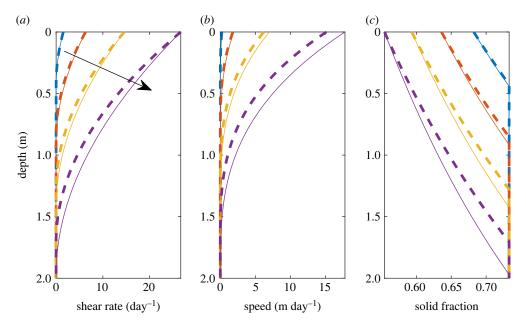
$$\dot{\gamma} = \frac{1}{\eta M^2} (\hat{\sigma} - \mu_1 N)^2 N^{-1}.$$
 (3.4)

The inertial number-dependent form of the solid fraction proposed by the same experiment is  $\phi(I\nu)$ ,

$$\phi = \frac{\phi_m}{1 + b\sqrt{\eta \dot{\gamma}/N}}.\tag{3.5}$$

<sup>&</sup>lt;sup>a</sup>Unless otherwise stated,  $k = 10^{-12}$  m<sup>2</sup> is used.

royalsocietypublishing.org/journal/rspa *Proc. R. Soc. A* **479**: 20220536



**Figure 2.** Steady-state profiles of (a) shear  $\partial u_s/\partial z$ , (b) horizontal speed  $u_s$  and (c) solid fraction  $\phi$  for different values of effective pressure, with  $\tau_b - \mu_1 N_0 = 0.25$ , 0.5, 0.75, 1kPa increasing in the direction of the arrow. Solid lines show numerically calculated profiles, while dashed lines show the leading-order expressions given in equations (3.7), (3.8) and (3.11). The agreement is particularly good for low shear rates, as the leading-order approximation is valid for small  $I_v$ .

It should be noted that subglacial inertial numbers are much lower than the values achieved in the mono-disperse granular experiments. However, Kasmalkar *et al.* [32] showed from DEM simulations that  $\phi$  continues to be a function of the inertial number even in the near-static regime. This form of  $\phi$  loses dependence on N when  $\dot{\gamma}=0$ , in contrast to a critical state packing fraction  $\phi(N)$ , which conversely has no dependence on  $\dot{\gamma}$ . While a transitional form of  $\phi$  between critical state and inertial number of the form  $\phi_s(N)-f(I)$  has been suggested [33], given the lack of data to constrain a model of this form for till and since the general dynamics depend primarily only on the total compressibility  $\alpha$ , here we only show examples calculated using equation (3.5). In this case, the compressibility in equation (2.30) is

$$\alpha = \alpha_0 + \alpha_{\dot{\gamma}} = \frac{b\mu_1}{\tau_b} \sqrt{\frac{\eta \dot{\gamma}}{N}} + \frac{b\mu_1^2}{\tau_b M}$$
(3.6)

and the shear dilatancy  $\alpha_{\dot{\gamma}}$  dominates over the static compressibility  $\alpha_0$  at subglacial values of shear rate and effective pressure.

In steady state, since N increases with depth as given by equation (2.20), we obtain profiles for the shear rate and solid fraction with depth. To leading order in the inertial number, these reduce to

$$\dot{\gamma} \approx \frac{N_0}{\eta} \left( \frac{\tau - \mu_1 N_0 - \mu_1 \Delta \rho g \phi_m z}{M N_0} \right)^2 \tag{3.7}$$

and

$$\phi \approx \phi_m \left( 1 + \frac{\tau - \mu_1 - \mu_1 \Delta \rho g \phi_m z}{M N_0} \right)^{-1}, \tag{3.8}$$

royalsocietypublishing.org/journal/rspa *Proc. R. Soc. A* **479**: 20220536

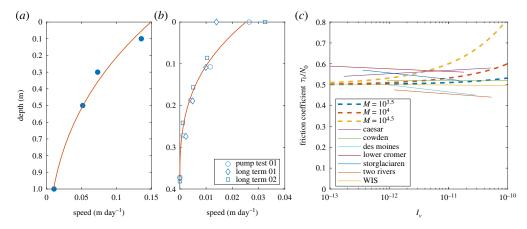


Figure 3. In situ depth profiles (blue symbols) from (a) Wood et al. [34] and (b) Iverson et al. [35] are well matched by the theoretical profiles (red lines) for  $M=10^{4.5}$  and  $M=10^{3.5}$ , respectively. (c) The resulting traction law only deviates slightly from perfectly plastic even for large values of M, comparable to laboratory results from Iverson [6] (converted from  $\dot{\gamma}$  tot  $l_{\nu}$ using reported pressures).

Integrating through the yielded region, we find that the speed of the till at the ice-till interface,  $u_b = u_s(0)$ , recovers a power-law relationship between the sliding speed, driving stress and effective pressure. This can equivalently be expressed as a traction law,

$$\tau_b = \tau(u_b) = \mu_1 N_0 + (3\eta \mu_1 \Delta \rho g \phi_m M^2 u_b N_0)^{1/3}.$$
(3.9)

This forms a granular equivalent to, or physical justification for, commonly used basal traction laws for ice sheet models, regularizing the sliding speed while allowing for close to plastic behaviour. Perhaps unsurprisingly, the traction is dominated by the first, plastic, term since the rate-strengthening second term is typically only a very small correction given the relative sizes of  $u_b$  and  $N_0$  in subglacial settings (figure 3c).

The total till flux can be found by integrating once more through the deforming region, and we find that to leading-order the steady-state till flux is

$$q_s = \frac{\phi_m}{12\eta(\mu_1 \Delta \rho g \phi_m M)^2} \frac{(\tau_b - \mu_1 N_0)^4}{N_0}.$$
 (3.10)

Constraining the till flux is important for estimates of glacial erosion rates, and therefore setting the coupling between ice dynamics and subglacial topography that builds a wide array of bedforms. Understanding how ice sheet behaviour results in bedform construction can be used to interpret the topographic record of palaeolithic ice streams and exploit features from below current ice sheets to constrain till rheology.

# Fit to observations

The majority of experimental data on the deformation of subglacial till comes from ring-shear tests on thin layers of till, so the effective pressure and shear rate are close to uniform across the shearing region. This allows for comparison of the local form of  $\mu$  as a function of N and  $\dot{\gamma}$ , but not the depth profiles. The conclusion from ring-shear tests is that  $\mu \approx 0.5$  and that this value is insensitive to the shear rate or effective pressure (see [6] for compiled data from seven different ring-shear tests). While our traction law is consistent with this conclusion, in that  $\mu$  changes by only a few per cent over speeds of up to kilometres per year (figure 3c), the lack of sensitivity means this steady-state data does not place a strong constraint on many of our model parameters. It is perhaps more informative to look at *in situ* deformation profiles from subglacial till samples. Using a granular rheology of the form in equation (3.3) in equation (2.23), we predict a velocity profile as

$$u_{\rm s} \approx \frac{M}{3\eta\mu_1\Delta\rho g\phi_m} \left(\frac{\tau_b - \mu_1 N_0 - \mu_1\Delta\rho g\phi_m z}{MN_0}\right)^3. \tag{3.11}$$

The depth of shear zones under glaciers has been observed to range from centimetres to metres [4,6,27]. Shear zone depths of this magnitude can be estimated from equation (2.21), the parameters of which are well constrained, and require that the traction difference  $\tau_b - \mu_1 N_0 \approx 1$  kPa. Since the speed of till deformation is so low, equation (3.11) implies a large value of M, in contrast with experiments on idealized mono-disperse granular media where  $M \sim 1$ . In situ measurements of till displacement with depth [34,35] show good agreement with our steady-state profiles if we take  $M \sim 10^4$  (figure 3a,b). This suggests that once yielded, subglacial till has a much higher resistance to flow than the mono-disperse smooth grains typical of granular experiments. As well as geometric differences in the grains, a possible reason for this large resistance is that the clasts may experience an effective viscosity much larger than that of water, due to the high clay content in the soil, which would alter the appropriate scaling for the viscosity in the inertial number.

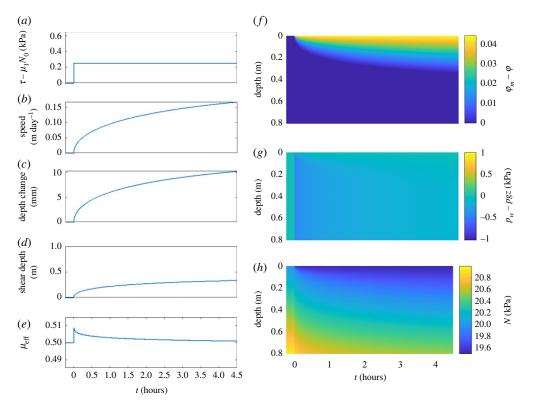
Finally, we must constrain b, or equivalently  $\alpha$ , using porosity variation with both  $\dot{\gamma}$  and N. The static compressibility of clay-rich soils is on the order of  $10^{-6}$ – $10^{-8}$  Pa $^{-1}$  [36], and experiments on till samples [3] at fixed shear rate and varying N confirm  $\alpha_0 \sim 10^{-7}$ . By contrast, in situ profiles of porosity [27] in which  $\dot{\gamma}$  and N both vary with depth are consistent with  $b \sim 10^4$  and a much larger shear dilatancy of  $\alpha_{\dot{\gamma}} \sim 10^{-4}$  Pa $^{-1}$ . As noted for M, the value obtained for b is large in comparison with previous granular experiments and may point to a higher effective viscosity  $\eta$  of the interstitial fluid, increasing the sensitivity of  $\mu$  and  $\phi$  to the shear rate  $\dot{\gamma}$ . Fortunately, since b and b are both inversely proportional to the value of b used, our estimate of b0 and b1 remains independent of this uncertainty in effective viscosity and we can be confident that our numerical results capture a physically relevant regime for the transient response. The parameters used in the numerical model are given in table 1.

To better constrain all the parameters of this model would require further steady-state and time-dependent experiments on till. A systematic series of steady-state experiments on wet till would determine the applicability of wet granular models to till at a low inertial number, and verify the appropriate steady-state values of M and b. In particular, the model predicts a large increase in  $\alpha$  and decrease in diffusivity, associated with even small amounts of shear-driven dilation, and further experiments to explore this prediction would be highly valuable. Furthermore, to assess the transient response of granular till, periodic experiments could be conducted to measure the depth and frequency dependence of the response. Such experimental investigations would provide invaluable insight into the time-dependent rheology of subglacial till and would be a robust test of granular models of the deformation of wet till.

The details of the dynamic rheological behaviour of till may have important implications for the large-scale response of ice sheets to changes in basal conditions. In particular, granular till models exhibit a wide range of behaviours such as dilatant strengthening, compaction, persistent shear at depth and sudden jamming, all of which may present as a frequency-dependent effective sliding law.

# (b) Dilatant strengthening

If the effective pressure at the surface is suddenly decreased (figure 4a), there is an instantaneous acceleration at the surface as the yield stress decreases (figure 4b). However, the till at depth does not respond instantaneously. Instead, the decrease in effective pressure diffuses downwards through the till (figure 4h), along with an associated increase in shear rate and decrease in solid fraction (figure 4f). The sliding speed gradually increases towards the new equilibrium value. This transient response of the sliding speed can be interpreted as a transient increase in till



**Figure 4.** Behaviour of the system when the effective pressure at the surface is instantaneously decreased from  $N = \tau_b/\mu_1$  to  $N = 0.975\tau_b/\mu_1$ , with an initially fully compacted till. Plots show (a) the forcing  $\tau_b - \mu_1 N_0$ , (b) surface velocity response  $u_s(0)$ , (c) increase in column height as the till decompresses, (d) depth of the yield surface and (e) effective friction coefficient  $\mu_{\text{eff}}$ . Depth profiles show (f) deviation from maximum solid fraction  $\phi_m - \phi$ , (g) pore water-pressure deviation away from hydrostatic  $p_w - \rho gz$  and (h) effective pressure N.

strength. To quantify this strengthening, we use the steady-state traction law in equation (3.9) to define an effective friction coefficient as

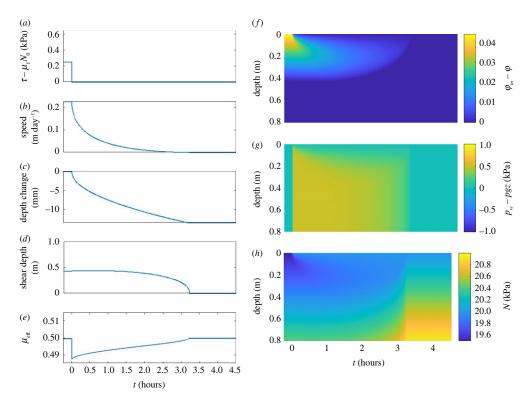
$$\mu_{\text{eff}}(t) = \frac{\tau_b - [3\eta\mu_1\Delta\rho g\phi_m M^2 u_s(0, t)N_0]^{1/3}}{N_0}.$$
(3.12)

Here, if the till deforms less than would be expected in steady state,  $\mu_{\text{eff}} > \mu_1$ , indicating dilatant strengthening.

To understand the mechanisms behind dilatant strengthening, we consider the non-hydrostatic component of the water pressure (figure 4g). As the till accelerates (figure 4b) and dilates (figure 4c), the expansion of the solid matrix induces a water pressure gradient that drives fluid into the increased pore space, lowering the pore water pressure at depth relative to hydrostatic. Despite the decrease in effective pressure at the surface, throughout most of the till the initial change in pore water pressure counteracts this surface change and instead drives a strengthening of the till at depth (figure 4e). This introduces a lag between the surface forcing (figure 4a) and the response at depth (figure 4b), and hence a time dependence in the effective basal drag law, as illustrated by the effective friction coefficient  $\mu_{\rm eff}$  (figure 4e).

# (c) Compaction and shear at depth

If the effective pressure at the surface is increased, there is a small instantaneous deceleration of the surface layer of the till, accompanied by compaction in this region. Similarly to the case of



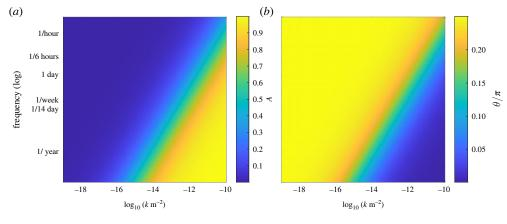
**Figure 5.** Behaviour of the system when the effective pressure at the surface is instantaneously increased from  $N=0.975\tau_b/\mu_1$  to  $N=\tau_b/\mu_1$ , with till porosity initially in steady state. Plots show (a) the forcing  $\tau_b-\mu_1N_0$ , (b) surface velocity response  $u_s(0)$ , (c) decrease in column height as the till compresses, (d) depth of the yield surface and (e) effective friction coefficient  $\mu_{\rm eff}$ . Depth profiles show (f) deviation from maximum solid fraction  $\phi_m-\phi$ , (g) pore water-pressure deviation away from hydrostatic  $p_w-\rho gz$  and (h) effective pressure N. The till fully jams at t=3.2 h.

dilation, it takes time for the effective pressure at depth to increase as the pore water pressure re-equilibrates. The rate of deformation of the till, therefore, slowly decreases towards the new equilibrium value.

As the till compacts, water is driven upwards and out of the pore space by locally increased pore pressures at depth (figure 5g). Thus, the effective pressure (figure 5h) and the till strength (figure 5e) are transiently lower than the new equilibrium. If the compaction is strong enough, the induced pore-pressure gradients can be sufficient to counteract the background hydrostatic gradient, leading to a decrease in effective pressure and till strength with depth (figure 5h, early times). Thus, the top layer of till can slide along over a layer of weaker material below, even if it is not itself deforming.

As the effective pressure at depth increases, the yield surface moves upwards (figure 5d). The till below the yield surface is fully compacted and stops deforming. As the overall rate of compaction decreases, less water is driven out of the pore space and so the strength of the pore water-pressure gradient is reduced. This increases the effective pressure, and the yield surface migrates further upwards through the till, reducing the zone of compaction further. This positive feedback can lead to a sudden shutdown of shear at depth as the till jams, as shown at late times in figure 5.

Given the rich dynamics of compaction compared with the gradual diffusion of pore pressure during dilation, this suggests that the system might exhibit complex hysteretic behaviour if the pressure oscillates. Indeed, that is exactly what we see in the case of large-amplitude periodic oscillations, as discussed in the following section.



**Figure 6.** Analytically calculated values of (a) the relative amplitude of the velocity response compared with steady state A and (b) the phase lag  $\theta/\pi$ . Quasi-steady behaviour corresponds to A=1 and  $\theta=0$ , achieved for high permeability or low frequencies.

# (d) Periodic sliding law

Downloaded from https://royalsocietypublishing.org/ on 01 February 2023

The timescale for pressure diffusion and till compaction leads to the introduction of lag between the applied stress and deformation in the case of periodic forcing. With the introduction of an explicit rheology for the till, we can go beyond the linear calculation presented in §2c and demonstrate the wealth of nonlinear features emergent from the two-phase model, including periodic jamming and stick-slip motion in response to smoothly varying forcing.

To show first the linearized results, we take the pressure forcing to be periodic and sinusoidal,  $N_0 = \bar{N} + \Delta N \, \mathrm{e}^{-\mathrm{i}\omega t}$ , and use the granular rheology of equation (3.3) in the general formula for the amplitude and phase lag of the velocity response in equation (2.36). This gives a velocity perturbation of

$$\hat{u} = \frac{2\mu_1[\lambda(\tau_b - \mu_1\bar{N}) - \mu_1\Delta\rho g\phi_m(1 - e^{-\lambda z_0})]}{\lambda^2 n M^2\bar{N}} \Delta N e^{-i\omega t} = A \frac{\mathrm{d}u_b}{\mathrm{d}N} \Delta N e^{-i(\omega t - \theta)}, \quad (3.13)$$

where  $\lambda^2 = -i\omega/D$ . These values of A and  $\theta$  are shown in figure 6, and clearly show the transition that occurs when the timescale of dilatancy is small compared with the period of the pressure fluctuations,

$$\omega \sim \frac{D}{z_0^2} \sim \frac{k(\mu_1 \Delta \rho g \phi_m)^2}{\eta \alpha (\tau_b - \mu_1 \bar{N})^2} \sim \frac{k \mu_1^2 (\Delta \rho g \phi_m)^{4/3}}{\eta^{5/3} \alpha M^{4/3} \tau_b^{2/3} u_b^{2/3}}.$$
 (3.14)

In the limit of rapid perturbations,  $\lambda z_0 \gg 1$  and the rapid fluctuations diffuse through the top of till only before decaying. Equation (3.13), therefore, reduces to

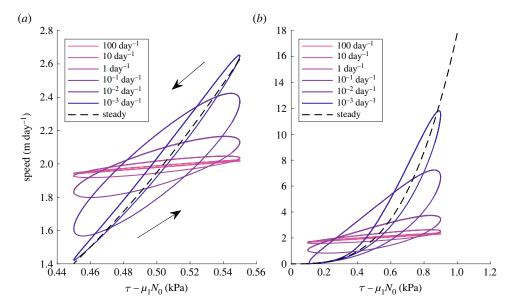
$$\hat{u} = \frac{2\mu_1(\tau_b - \mu_1 \bar{N})}{\lambda \eta M^2 \bar{N}} \Delta N e^{-i\omega t} = \frac{2\mu_1(\tau_b - \mu_1 \bar{N})}{M^2 \bar{N}} \sqrt{\frac{k}{\omega \eta^3 \alpha}} \Delta N e^{i\pi/4 - i\omega t}, \tag{3.15}$$

again showing the generic phase lag of  $\pi/4$  and an amplitude that decreases as the frequency of oscillations increases, until the speed of the till depends only on the average value of the effective pressure. Induced water-pressure variations buffer the till at depth from feeling the effect of surface changes.

Slow perturbations, with  $\lambda z_0 \ll 1$ , reach the base of the shear layer and so the surface velocity of the till changes as

$$\hat{u} = \frac{\mu_1^2 \Delta \rho g \phi_m z_0^2}{n M^2 \bar{N}} \Delta N e^{-i\omega t} = \frac{(\tau_b - \mu_1 \bar{N})^2}{n \Delta \rho g \phi_m M^2 \bar{N}} \Delta N e^{-i\omega t} = \frac{\mathrm{d}u_b}{\mathrm{d}\bar{N}} \Delta N e^{-i\omega t}, \tag{3.16}$$

which is exactly the linearized form of the steady-state sliding law.



**Figure 7.** Till surface speed for fluctuating effective pressure—trajectories are traversed in the direction of arrows. (*a*) For small amplitude pressure perturbations, the velocity response is also sinusoidal, with some phase lag. As the frequency, increases, the amplitude decreases. At low frequency, the steady-state sliding law is recovered. (*b*) For larger amplitudes, these trends are maintained, but there is a higher degree of hysteresis and the nonlinear shape of the steady-state sliding law becomes apparent.

As shown in figure 7*a,b*, the till velocity is approximately constant in response to high-frequency changes. As the frequency of forcing is decreased, the amplitude of the velocity response increases and the phase lag reduces, so that the response traverses the steady-state curve. This generic behaviour is seen both at small amplitudes (figure 7*a*), for which the above linearization holds, and for much larger amplitudes of forcing (figure 7*b*) under which the velocity responds nonlinearly. In both cases, it is the frequency of the fluctuation relative to the transition frequency in equation (3.14) that determines whether the velocity response depends only on the average forcing, or is a quasi-instantaneous response following the steady-state sliding law. Between the two limits, the phase lag combined with the significant amplitude of the velocity response produces hysteresis loops, with sliding speeds remaining high during compaction and low during dilation.

The hysteresis in the system is exaggerated if, during forcing, the effective pressure at the icetill interface is high enough that  $\tau_b < \mu_1 N_0$ . For frequencies below the transition frequency, there is a smooth progression along the steady-state sliding law, with shear stopping when  $N_0 > \tau_b/\mu_1$  and resuming when it crosses that value again. More complex behaviour emerges when the forcing is above the transition frequency, as rapid compaction can lead to an extended period of continued flow at depth, followed by jamming (see figure 8). Once jammed, shear cannot restart until the top layer of the till begins to yield again. Shear begins at the top of the till and the yield surface then moves down. This highly asymmetric process between the shutdown and start up of shear gives a highly complex, stick-slip response of the till to simple periodic forcing.

# 4. Discussion

There are numerous instances where the transient response of ice sheets is important, from the rapid response to subglacial flooding events, the daily or annual variation of meltwater supply to the bed, and the sudden reduction in back-stress after the rapid disintegration of ice shelves. To

royalsocietypublishing.org/journal/rspa Proc. R. Soc. A 479: 20220536

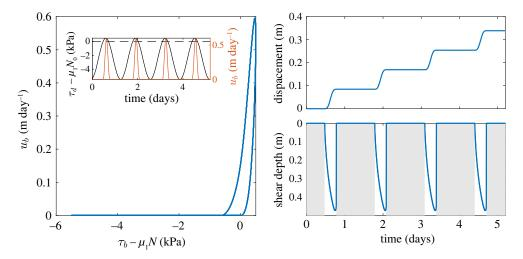


Figure 8. Slip-stick response of till to large and rapid sinusoidal pressure oscillations, showing the hysteresis in the surface velocity response to periodic changes in N, cumulative displacement of the till surface over several slip-stick cycles and depth of the deforming region. Grey shading indicates times when the till is fully static.

describe these scenarios requires a coupling of ice dynamics and basal processes. Here, we focus on the response of ice streams to ocean tides and comment on the relationship of the current work to rate-and-state models of transient ice-bed friction.

# Tidal response of ice streams

When applying this time-dependent sliding law to an ice stream model, the main distinction is whether the lag introduced by till dynamics is significant compared with the period of forcing, or whether an instantaneous sliding law remains appropriate. Since the velocity response to pressure changes is only significant when the frequency of changes is slower than the permeabilitydependent transition frequency in equation (2.37), this can be used as a constraint on the permeability of subglacial till.

At Rutford, despite the daily tidal forcing, the largest constituent of the velocity response is at the fortnightly frequency [37,38]. This model provides two possible mechanisms for this observation. The nonlinearity of the till rheology may be sufficient to mix the daily frequencies and generate the fortnightly signal in situ, similar to the suggestion of Robel et al. [39]. In the electronic supplementary material, we show the effect of forcing the model with two diurnal modes, and find that a weak fortnightly signal is generated in the sliding speed. Alternatively, if a fortnightly component is already present in the pressure signal before it reaches the upstream till, generated by the ice dynamics (for example, at the grounding line) [40,41], then the dynamic response of the subglacial till may act as a low-pass filter, filtering out the daily signal and increasing the strength of the fortnightly component.

Indeed, one important lesson from this modelling of transient effects is that care should be taken when interpreting surface velocities as directly reflecting subglacial water pressures, both in the timing and the magnitude of their fluctuations. Because the local velocity signal lags behind the effective pressure, the time taken for glaciers to respond may not be the same as the time for the water to transit through the subglacial environment—this could explain the timing of slip events relative to the tidal cycle [11], or of the lag between borehole pressures and sliding speeds [42]. Similarly, since the adjustment of the till porosity can buffer the sliding speed against acceleration, inversions using an instantaneous sliding law may underestimate the magnitude of pressure changes driving velocity perturbations [30,43].

Considering the slip-stick motion of the Whillans Ice Stream, it is noteworthy that this continuum granular model is able to generate slip-stick cycles from a simple rheology; one that also produces continuously varying flow when the mean effective pressure is only slightly lower. This supports the view that the hydrology of the region results in the characteristic motion of the Whillans Ice Stream [3,44]. However, the inclusion of further details of the elastic ice response, which we have not modelled here, may be required to reproduce features such as secondary slip events at low tide [45]. Another mechanism not included here is the short-timescale elastic behaviour of the ice–till interface itself, which is known to generate seismic events and allow for rapid acceleration [44]. This model is far from a complete description of the Whillans slip events, but does show how intermittent sliding can result from a continuum model.

# (b) Comparison with rate-and-state friction framework

The RSF framework is a parametrization of transient frictional responses that is increasingly used to describe basal friction [16,24,25]. In the RSF framework, the detailed characteristics of the basal dynamics are encoded in a single state variable  $\Theta$ , which evolves in response to changes in forcing over time towards a new steady value, leading to temporal lag in the system. Our two-phase model similarly introduces a time lag between the forcing and deformation due to the timescale of the porosity response. This similarity between the two systems leads to the interpretation of the porosity structure as a state variable. Indeed, Minchew & Meyer [25] explicitly set the mean porosity of the till to be a function of  $\Theta$ . Likewise, a comparison of the predictions between the two models may lend physical meaning to the other parameters of the RSF model.

In the RSF model, the friction coefficient  $\mu = \tau_b/N$  is given by the functional form

$$\mu = \mu_0 + a \ln \left( \frac{u_b}{u_0} \right) + b \ln \left( \frac{u_0 \Theta}{D_c} \right), \tag{4.1}$$

where  $u_b$  is the sliding speed and  $\Theta$  is a state variable that contains within it all the information about the state of the bed [46]. In steady state  $\Theta = D_c/u_b$ , and  $\mu_0$  is the value of  $\mu$  at a reference speed  $u_0$ . The parameter a controls the initial 'direct' response of  $\mu$  to a change in sliding speed, while a-b parametrizes the eventual change once the system has re-equilibrated.

In steady state, the friction coefficient

$$\mu = \mu_0 + (a - b) \ln \left(\frac{u_b}{u_0}\right) \tag{4.2}$$

is qualitatively similar to

$$\mu = \mu_1 + (3\eta\mu_1\Delta\rho g\phi_m M^2)^{1/3} \tag{4.3}$$

for granular till, as the friction coefficient increases sub-linearly with sliding speed if a - b > 0. This parallel is also noted in [7].

Different evolution equations for  $\theta$  are found in the literature [46], either taking the form of an ageing law,

$$\frac{\mathrm{d}\Theta}{\mathrm{d}t} = 1 - \left(\frac{u_b\Theta}{D_c}\right)^p,\tag{4.4}$$

or a slip law,

$$\frac{\mathrm{d}\Theta}{\mathrm{d}t} = -\frac{u_b\Theta}{D_c} \ln\left(\frac{u_b\Theta}{D_c}\right). \tag{4.5}$$

While similar to the two-phase model in that the transient adjustment of the state of the bed alters the drag away from the steady-state drag law, leading to initial strengthening before steady conditions are recovered over longer timescales, we now have a timescale of adjustment of  $D_c/u_b$ , which decreases with increasing sliding speed, in contrast to the two-phase model.

which decreases with increasing sliding speed, in contrast to the two-phase model. Further differences emerge in the predictions of the two models when considering the finer details of the time evolution of the friction. If we once more consider the response of this system to a small periodic change in N of the form  $\bar{N} + \Delta N e^{-i\omega t}$  and observe the response in  $u_b$ , we

oyalsocietypublishing.org/journal/rspa Proc. R. Soc. A **479**: 20220536

may compare the resultant time-dependent sliding law to our two-phase model results. Both the ageing and slip laws for  $\Theta$  reduce to the same linearized form,

$$i\omega\hat{\Theta} = \frac{\hat{u}}{u_b} + \frac{\hat{\Theta}u_b}{D_c},\tag{4.6}$$

so

$$\hat{\mu} = \left(a + \frac{b}{\mathrm{i}\omega D_c/u_b - 1}\right)\frac{\hat{u}}{u_b}.\tag{4.7}$$

If  $\tau_b$  is held fixed, then

$$\hat{u} = -\frac{u_b \tau_b}{\bar{N}^2} \frac{1 - i\omega D_c/u_b}{a - b - i\omega a D_c/u_b} \Delta N e^{-i\omega t} = \frac{1 - i\omega D_c/u_b}{1 - \frac{a}{a - b} i\omega D_c/u_b} \frac{\mathrm{d}u_b}{\mathrm{d}N} \Delta N e^{-i\omega t},\tag{4.8}$$

and the amplitude A and phase lag  $\theta$  are given by

$$A e^{i\theta} = \frac{1 - i\omega D_c/u_b}{1 - (a/(a-b))i\omega D_c/u_b}.$$
(4.9)

As in the two-phase model, at low frequencies the steady sliding law is recovered, with  $A \to 1$  and  $\theta \to 0$ . However, the phase lag decays with  $\theta \sim \omega$  (rather than  $\sqrt{\omega}$  as in the two-phase model) as the frequency of the forcing decreases. The time lag tends to a constant  $D_c/u_b$  rather than continuing to increase with the period of the forcing.

Another difference is that the presence of a direct effect ( $a \neq 0$ ) means there is always an instantaneous response ( $\theta = 0$ ) at high frequencies, with a relative amplitude A = 1 - b/a that does not decay to 0 as  $\omega$  increases, in contrast to the two-phase model. The maximal phase lag occurs instead on intermediate timescales at a value of  $\theta = \arctan(b/2\sqrt{a(a-b)})$ . While this can be made to match the  $\pi/4$  of the two-phase model if  $a = (1 + \sqrt{2})b/2$ , the behaviour of the RSF system at rapid forcing frequencies of oscillation is very different.

Time-dependent experiments measuring the amplitude and lag of the velocity response, over a wide range of forcing frequencies, could be performed on granular till to determine which of these models provides the better fit. Very rapid oscillations can be used to measure the magnitude of the instantaneous effect, similar to the results of Zoet *et al.* [16], while very slow oscillations show the recovery towards steady state and would allow for a robust measure of the phase lag between the forcing and response. McCarthy *et al.* [47] performed a set of oscillatory experiments for the analogous case of ice-on-rock friction and observed both an increase in amplitude with increasing period and a lag in the frictional response, interpreted through the view of a RSF model fitted per run. The dependence of the lag on frequency is an experimentally tractable way to test the validity of the two models. While rate-and-state provides a convenient reduction of the variable space, it is important to note that some information about the physics is lost in the process, and interrogate to what extent this affects the resulting sliding laws if one representative value of the governing parameters is chosen.

# (c) Coupling with ice dynamics

In this analysis, we have imposed a (time-dependent) effective pressure at the ice-till interface. Since this causes the till to dilate and compact, the volume of water in the till is not fixed—we have assumed that a sufficient source of water is available at the surface of the till as required, making this a drained model. Conservation of mass and till dilatancy determine the volume of water needed to enter the pore space to produce this change in effective pressure. From our simulations (figures 4c and 5c), 2 mm of water per unit surface area are required over a scale of hours, implying a very modest induced flowrate even in the relatively high-permeability situation illustrated. We could instead choose to impose the changes in water content and calculate the resulting pressure fluctuations—this is the undrained configuration. In this way, we could couple our till model to a parametrization of melt and refreezing occurring at the base of the ice, as in the model of Tulaczyk *et al.* [48], where the water availability in the till depends on the sliding speed of the ice.

Indeed, an exciting potential extension to this work more generally is the dynamic coupling between the deformation of the ice and the till, since in this paper we have assumed that the role of the ice is to provide a constant basal traction and normal stress on the till surface, as this is usually the boundary condition applied in ring-shear tests [28]. However, for the large-scale deformation of ice sheets, the basal sliding speed is a key control on the total ice flux and thus over long timescales will alter the thickness of the ice above, and in turn set both the ice overburden pressure (directly proportional to ice depth) and basal shear stress (gradients in surface height). This coupling [25] could be important for the long-term evolution of ice streams, in particular in response to a pulse of meltwater (such as a lake-drainage event) or the start of a surge, or in response to the rapid disintegration of an ice shelf.

Finally, there is the important question of the coupling between the base of the ice and the surface of the till. While here we have examined the response of the till to the conditions at its surface, the presence of a layer of water between ice and bed may effectively decouple the two. As the ice approaches flotation, we would expect an increasing degree of slip between the ice and till, so that the basal motion of the ice is not fully transmitted to the till. This could lead to a non-monotonic till flux relationship with pressure, such as observed in [49]. Given the importance of understanding till fluxes when explaining the formation of subglacial bedforms, an extension to this work would be to consider the three-layer system that incorporates an increasingly deep film of water at the ice—till interface, to more fully understand the transition from deep till deformation to sliding over a water-filled cavity.

## 5. Conclusion

We have described a modelling framework for the coupled flow of water through, and the deformation of, water-saturated subglacial till, starting from physically based mass- and force-balance equations describing the motion of both water and till. Using this model, we have shown that shear dilation, when coupled to the flow of water into the changing pore space, induces large pressure fluctuations that modulate the normal stress felt by the till and hence its ability to deform. We find behaviour such as transient dilatant strengthening appearing as emergent phenomena of the model. We show this behaviour in both the general formulation and implementing a granular rheology for the till.

The transient flows induced by dilation and compaction of till significantly alter the deformation rate and depth of shear away from their steady-state values. This suggests both basal sliding rates and till transport may be poorly represented by current parametrizations, which only depend on instantaneous effective pressure. Instead, in the case of fluctuating water pressure, we predict long-lasting continued shear at depth, followed by dilatant strengthening, altering the deformation rate and till flux. Accurately quantifying the link between till rheology, ice dynamics and subglacial sediment discharge influences our understanding of glacially driven erosion and mechanisms of bedform construction. Since we are able to calculate analytic expressions for the modified time-dependent sliding laws in the case of small amplitude periodic forcing, these could be included in large-scale ice sheet models.

Till is a complex material and characterizing its behaviour requires a combination of careful laboratory, field and theoretical approaches. Here, we have shown the potential for continuum wet granular mechanics to capture both steady shearing and the transient coupling between water pressure, till deformation and porosity variations. In particular, we highlight shear dilatancy as an important mechanism driving the decreased diffusivity of effective pressure through subglacial till, leading to a persistent transient response. However, our quantitative results rely on parameters that currently lack experimental constraint, suggesting the importance of further experiments, especially in the case of fluctuating effective pressure that may be most relevant to glaciers over the daily cycle of melt or tides. Grain-scale simulations can also provide quasi-experimental data, but our results highlight the need to accurately account for water flow to produce results that are strikingly different to a dry granular till.

Data accessibility. Numerical simulation code is available in the electronic supplementary material, along with sample running and plotting scripts.

The data are provided in electronic supplementary material [50].

Authors' contributions. K.L.P.W.: conceptualization, software, writing—original draft; D.R.H.: supervision, writing—review and editing; J.A.N.: supervision, writing—review and editing.

All authors gave final approval for publication and agreed to be held accountable for the work performed therein.

Conflict of interest declaration. We declare we have no competing interests.

Funding. K.L.P.W. was supported by the Natural Environment Research Council (grant no. NE/L002507/1) during the development of this project.

## References

- 1. Bamber JL, Vaughan DG, Joughin I. 2000 Wiespread complex flow in the interior of the Antarctic ice sheet. *Science* 287, 1248–1250. (doi:10.1126/science.287.5456.1248)
- 2. Anandakrishnan S, Blankenship DD, Alley RB, Stoffa PL. 1998 Influence of subglacial geology on the position of a West Antarctic ice stream from seismic observations. *Nature* **394**, 62–65. (doi:10.1038/27889)
- 3. Tulaczyk S, Kamb WB, Engelhardt HF. 2000 Basal mechanics of Ice Stream B, West Antarctica: 1. Till mechanics. *J. Geophys. Res. Solid Earth* **105**, 463–481. (doi:10.1029/1999JB900329)
- 4. Clarke GK. 2005 Subglacial processes. *Annu. Rev. Earth Planet. Sci.* **33**, 247–276. (doi:10.1146/earth.2005.33.issue-1)
- 5. Iverson NR, Hooyer TS, Baker RW. 1998 Ring-shear studies of till deformation: coulomb-plastic behavior and distributed strain in glacier beds. *J. Glaciol.* 44, 634–642. (doi:10.1017/S0022143000002136)
- Iverson NR. 2010 Shear resistance and continuity of subglacial till: hydrology rules. *J. Glaciol.* 56, 1104–1114. (doi:10.3189/002214311796406220)
- 7. Kamb B. 1991 Rheological nonlinearity and flow instability in the deforming bed mechanism of ice stream motion. *J. Geophys. Res.: Solid Earth* **96**, 16585–16595. (doi:10.1029/91JB00946)
- 8. Padman L, Siegfried MR, Fricker HA. 2018 Ocean tide influences on the Antarctic and greenland ice sheets. *Rev. Geophys.* **56**, 142–184. (doi:10.1002/rog.v56.1)
- Smith LC et al. 2021 Supraglacial river forcing of subglacial water storage and diurnal ice sheet motion. Geophys. Res. Lett. 48, e2020GL091418. (doi:10.1029/2020GL091418)
- Sundal AV, Shepherd A, Nienow P, Hanna E, Palmer S, Huybrechts P. 2011 Melt-induced speed-up of Greenland ice sheet offset by efficient subglacial drainage. *Nature* 469, 521–524. (doi:10.1038/nature09740)
- 11. Bindschadler RA, Vornberger PL, King MA, Padman L. 2003 Tidally driven stick-slip motion in the mouth of Whillans Ice Stream, Antarctica. *Ann. Glaciol.* **36**, 263–272. (doi:10.3189/172756403781816284)
- 12. Engelhardt H, Kamb B. 1997 Basal hydraulic system of a West Antarctic ice stream: constraints from borehole observations. *J. Glaciol.* **43**, 207–230. (doi:10.1017/S0022143000003166)
- 13. Doyle SH, Hubbard B, Christoffersen P, Law R, Hewitt DR, Neufeld JA, Schoonman CM, Chudley TR, Bougamont M. 2022 Water flow through sediments and at the ice-sediment interface beneath Sermeq Kujalleq (Store Glacier), Greenland. *J. Glaciol.* **68**, 665–684. (doi:10.1017/jog.2021.121)
- 14. Damsgaard A, Goren L, Suckale J. 2020 Water pressure fluctuations control variability in sediment flux and slip dynamics beneath glaciers and ice streams. *Commun. Earth Environ.* 1, 66. (doi:10.1038/s43247-020-00074-7)
- Damsgaard A, Egholm DL, Beem LH, Tulaczyk S, Larsen NK, Piotrowski JA, Siegfried MR. 2016 Ice flow dynamics forced by water pressure variations in subglacial granular beds. Geophys. Res. Lett. 43, 12165–12173. (doi:10.1002/grl.v43.23)
- Zoet LK, Iverson NR, Andrews L, Helanow C. 2022 Transient evolution of basal drag during glacier slip. J. Glaciol. 68, 741–750. (doi:10.1017/jog.2021.131)
- 17. Joughin I, Smith BE, Schoof CG. 2019 Regularized coulomb friction laws for ice sheet sliding: application to Pine Island Glacier, Antarctica. *Geophys. Res. Lett.* 46, 4764–4771. (doi:10.1029/2019GL082526)
- 18. Brondex J, Gagliardini O, Gillet-Chaulet F, Durand G. 2017 Sensitivity of grounding line dynamics to the choice of the friction law. *J. Glaciol.* **63**, 854–866. (doi:10.1017/jog.2017.51)

- 19. Moore PL, Iverson NR. 2002 Slow episodic shear of granular materials regulated by dilatant strengthening. *Geology* **30**, 843–846. (doi:10.1130/0091-7613(2002)030<0843: SESOGM>2.0.CO;2)
- 20. Pailha M, Pouliquen O. 2009 A two-phase flow description of the initiation of underwater granular avalanches. *J. Fluid Mech.* **633**, 115–135. (doi:10.1017/S0022112009007460)
- 21. Jop P, Forterre Y, Pouliquen O. 2006 A constitutive law for dense granular flows. *Nature* **441**, 727–730. (doi:10.1038/nature04801)
- 22. Boyer F, Guazzelli E, Pouliquen O. 2011 Unifying suspension and granular rheology. *Phys. Rev. Lett.* **107**, 188301. (doi:10.1103/PhysRevLett.107.188301)
- 23. Baumgarten AS, Kamrin K. 2019 A general fluid-sediment mixture model and constitutive theory validated in many flow regimes. *J. Fluid Mech.* 861, 721–764. (doi:10.1017/jfm.2018.914)
- 24. Lipovsky BP, Dunham EM. 2017 Slow-slip events on the Whillans Ice Plain, Antarctica, described using rate-and-state friction as an ice stream sliding law. *J. Geophys. Res.: Earth Surf.* **122**, 973–1003. (doi:10.1002/jgrf.v122.4)
- 25. Minchew BM, Meyer CR. 2020 Dilation of subglacial sediment governs incipient surge motion in glaciers with deformable beds. *Proc. R. Soc. A* 476, 20200033. (doi:10.1098/rspa.2020.0033)
- 26. Rathbun AP, Marone C. 2010 Effect of strain localization on frictional behavior of sheared granular materials. *J. Geophys. Res.: Solid Earth* **115**, B01204. (doi:10.1029/2009JB006466)
- 27. Boulton GS, Hindmarsh RCA. 1987 Sediment deformation beneath glaciers: rheology and geological consequences. *J. Geophys. Res.: Solid Earth* **92**, 9059–9082. (doi:10.1029/JB092iB09p09059)
- 28. Zoet LK, Iverson NR. 2020 A slip law for glaciers on deformable beds. *Science* 368, 76–78. (doi:10.1126/science.aaz1183)
- 29. Fowler AC. 2010 The formation of subglacial streams and mega-scale glacial lineations. *Proc. R. Soc. A* 466, 3181–3201. (doi:10.1098/rspa.2010.0009)
- 30. Rosier SHR, Gudmundsson GH, Green JAM. 2015 Temporal variations in the flow of a large Antarctic ice stream controlled by tidally induced changes in the subglacial water system. *Cryosphere* **9**, 1649–1661. (doi:10.5194/tc-9-1649-2015)
- 31. Amarsid L, Delenne JY, Mutabaruka P, Monerie Y, Perales F, Radjai F. 2017 Viscoinertial regime of immersed granular flows. *Phys. Rev. E* **96**, 012901. (doi:10.1103/PhysRevE.96.012901)

Downloaded from https://royalsocietypublishing.org/ on 01 February 2023

- 32. Kasmalkar I, Damsgaard A, Goren L, Suckale J. 2021 Shear variation at the ice-till interface changes the spatial distribution of till porosity and meltwater drainage. *J. Geophys. Res.: Earth Surf.* **126**, e2021JF006460. (doi:10.1029/2021JF006460)
- 33. Wang X, Li G, Liu Q. 2022 An updated critical state model by incorporating inertial effects for granular material in solid–fluid transition regime. *Granular Matter* **24**, 38. (doi:10.1007/s10035-021-01202-6)
- 34. Wood DM, Boulton GS, Rotter JM, Boulton GS, Dobbie KE. 1998 Slow flow of granular aggregates: the deformation of sediments beneath glaciers. *Phil. Trans. R. Soc. Lond. A* **356**, 2713–2745. (doi:10.1098/rsta.1998.0294)
- 35. Iverson NR, Hooyer TS, Fischer UH, Cohen D, Moore PL, Jackson M, Lappegard G, Kohler J. 2007 Soft-bed experiments beneath Engabreen, Norway: regelation infiltration, basal slip and bed deformation. *J. Glaciol.* **53**, 323–340. (doi:10.3189/002214307783258431)
- 36. Freeze RA, Cherry JA. 1979 Groundwater. Upper Saddle River, NJ: Prentice Hall, Inc.
- 37. Minchew BM, Simons M, Riel B, Milillo P. 2017 Tidally induced variations in vertical and horizontal motion on Rutford Ice Stream, West Antarctica, inferred from remotely sensed observations. *J. Geophys. Res. Earth Surf.* 122, 167–190. (doi:10.1002/2016JF003971)
- 38. Gudmundsson GH. 2006 Fortnightly variations in the flow velocity of Rutford Ice Stream, West Antarctica. *Nature* 444, 1063–1064. (doi:10.1038/nature05430)
- 39. Robel AA, Tsai VC, Minchew B, Simons M. 2017 Tidal modulation of ice shelf buttressing stresses. *Ann. Glaciol.* 58, 12–20. (doi:10.1017/aog.2017.22)
- 40. Rosier SHR, Gudmundsson GH. 2020 Exploring mechanisms responsible for tidal modulation in flow of the Filchner–Ronne Ice Shelf. *Cryosphere* 14, 17–37. (doi:10.5194/tc-14-17-2020)
- 41. Warburton KLP, Hewitt DR, Neufeld JA. 2020 Tidal grounding-line migration modulated by subglacial hydrology. *Geophys. Res. Lett.* 47, e2020GL089088. (doi:10.1029/2020GL089088)
- subglacial hydrology. *Geophys. Res. Lett.* **47**, e2020GL089088. (doi:10.1029/2020GL089088)
  42. Iken A, Bindschadler RA. 1986 Combined measurements of subglacial water pressure and surface velocity of Findelengletscher, Switzerland: conclusions about drainage system and

sliding mechanism. J. Glaciol. 32, 101-119. (doi:10.1017/S0022143000006936)

royalsocietypublishing.org/journal/rspa *Proc. R. Soc. A* **479**: 20220536

- 43. Riel B, Minchew B, Bischoff T. 2021 Data-driven inference of the mechanics of slip along glacier beds using physics-informed neural networks: case study on Rutford Ice Stream, Antarctica. *J. Adv. Model. Earth Syst.* 13, e2021MS002621. (doi:10.1029/2021MS002621)
- 44. Guerin G, Mordret A, Rivet D, Lipovsky BP, Minchew BM. 2021 Frictional origin of slip events of the Whillans Ice Stream, Antarctica. *Geophys. Res. Lett.* 48, e2021GL092950. (doi:10.1029/2021GL092950)
- 45. Sergienko OV, MacAyeal DR, Bindschadler RA. 2009 Stick–slip behavior of ice streams: modeling investigations. *Ann. Glaciol.* **50**, 87–94. (doi:10.3189/172756409789624274)
- 46. van den Ende M, Chen J, Ampuero JP, Niemeijer A. 2018 A comparison between rate-and-state friction and microphysical models, based on numerical simulations of fault slip. *Tectonophysics* **733**, 273–295. Physics of Earthquake Rupture Propagation. (doi:10.1016/j.tecto.2017.11.040)
- 47. McCarthy C, Skarbek RM, Savage HM. 2022 Tidal modulation of ice streams: effect of periodic sliding velocity on ice friction and healing. *Front. Earth Sci.* **10**, 719074. (doi:10.3389/feart.2022.719074)
- 48. Tulaczyk S, Kamb WB, Engelhardt HF. 2000 Basal mechanics of Ice Stream B, west Antarctica: 2. Undrained plastic bed model. *J. Geophys. Res.: Solid Earth* **105**, 483–494. (doi:10.1029/1999[B900328)
- 49. Hansen DD, Zoet LK. 2022 Characterizing sediment flux of deforming glacier beds. *J. Geophys. Res.: Earth Surf.* **127**, e2021JF006544. (doi:10.1029/2021JF006544)
- 50. Warburton KLP, Hewitt DR, Neufeld JA. 2023 Shear dilation of subglacial till results in time-dependent sliding laws. Figshare. (doi:10.6084/m9.figshare.c.6360053)