



https://helda.helsinki.fi

GEMv2: Multilingual NLG benchmarking in a single line of code

Gehrmann, Sebastian

The Association for Computational Linguistics 2022

Gehrmann, S, Bhattacharjee, A, Mahendiran, A, Wang, A, Papangelis, A, Madaan, A , McMillan-Major , A , Shvets , A , Upadhyay , A , Bohnet , B , Yao , B , Wilie , B , Bhagavatula, C, You, C, Thomson, C, Garbacea, C, Wang, D, Deutsch, D, Xiong, D , Jin,D,Gkatzia,D,Radev,D,Clark,E,Durmus,E,Ladhak,F,Ginter,F,Winata, GI, Strobelt, H, Novikova, J, Kanerva, J, Chim, J, Zhou, J, Clive, J, Maynez, J, Sedoc, J, Juraska, J, Dhole, K, Raghavi Chandu, K, Perez-Beltrachini, L, Ribeiro, LF R, Tunstall, L, Zhang, L, Pushkarna, M, Creutz, M, White, M, Sanjay Kale, M, Kamal Eddine, M, Ammanamanch, PS, Zhu, Q, Puduppully, R, Kriz, R, Shahriyar, R, bÿMahamood , S , Osei , S , Cahyawijaya , S , `tajner , S , Montella , S Shen, T, Adewumi, T, Raunak, V, Raheja, V, Nikolaev, V, Tsai, V, Jernite, Y, Xu, Y , Sang, Y, Liu, Y, Hou, Y, Hayashi, H, Pu Liang, P, Dusek, O, Subramani, N, Daheim, N, Hasan, T & Cardenas, R 2022, GEMv2: Multilingual NLG benchmarking in a single line of code . in W Che & E Shutova (eds) , Proceedings of the The 2022 Conference on Empirical Methods in Natural Language Processing: System Demonstrations. The bÿAssociation for Computational Linguistics, Stroudsburg, pp. 266 281 Empirical Methods in Natural Language Processing, Abu Dhabi, United Arab Emirates, 07/12/2022.

http://hdl.handle.net/10138/354823

cc_by publishedVersion

Downloaded from Helda, University of Helsinki institutional repository.

This is an electronic reprint of the original article.

This reprint may differ from the original in pagination and typographic detail.

Please cite the original version.

P

GEMv2: Multilingual NLG Benchmarking in a Single Line of Code

Sebastian Gehrmann¹¹, Abhik Bhattacharjee³, Abinaya Mahendiran²⁴, Alex Wang²⁵, Alexandros Papangelis², Aman Madaan⁴, Angelina McMillan-Major¹⁵, Anna Shvets¹⁰, Ashish Upadhyay³², Bernd Bohnet¹¹, Bingsheng Yao³¹, Bryan Wilie³³, Chandra Bhagavatula¹, Chaobin You⁴⁰, Craig Thomson⁴², Cristina Garbacea⁴⁶, Dakuo Wang²⁰, 20, 20, Daniel Deutsch⁴⁻, Deyi Xiong⁴⁰, Di Jin², Dimitra Gkatzia ˚, Dragomir Radev⁵⁰, Elizabeth Clark¹¹, Esin Durmus³⁴, Faisal Ladhak⁻, Filip Ginter¹⁵, Genta Indra Winata³⁵, Hendrik Strobelt¹⁶,²⁰, Hiroaki Hayashi⁴,³³, Jekaterina Novikova⁴⁰, Jenna Kanerva⁴⁵, Jenny Chim²⁰, Jiawei Zhou¹⁴, Jordan Clive⁶, Joshua Maynez¹¹, João Sedoc²⁵, Juraj Juraska¹³, Kaustubh Dhole⁰, Khyathi Raghavi Chandu²², Laura Perez-Beltrachini⁴⁴, Leonardo F. R. Ribeiro³⁻, Lewis Tunstall¹⁵, Li Zhang⁴⁻, Mahima Pushkarna¹¹, Mathias Creutz¹⁵, Michael White³⁰, Mihir Sanjay Kale¹¹, Moussa Kamal Eddine⁵², Nico Daheim³⁰, Nishant Subramani¹,²¹, Ondrej Dusek⁵, Paul Pu Liang⁴, Pawan Sasanka Ammanamanchi¹⁻, Qi Zhu⁴¹, Ratish Puduppully⁴⁴, Reno Kriz¹⁵, Rifat Shahriyar³, Ronald Cardenas⁴⁴, Saad Mahamood⁵¹, Salomey Osei²¹, Samuel Cahyawijaya¹³, Sanja Stajner²ĕ, Sebastien Montella²⁻, Shailza Jolly³⁶, Simon Mille²⁵, Tahmid Hasan³, Tianhao Shen⁴⁰, Tosin Adewumi¹⁰, Vikas Raunak²³, Vipul Raheja¹², Vitaly Nikolaev¹¹, Vivian Tsai¹¹, Yacine Jernite¹⁵, Ying Xu⁴⁶, Yisi Sang³⁵, Yixin Liu⁵⁰, Yufang Hou¹⁶
¹ Allen Institute for AI, ²Amazon Alexa AI, ³Bangladesh University of Engineering and Technology, ⁴Carnegie Mellon University, ⁵Charles University, ⁶Chattermill, ⁷Columbia University, ⁸Edinburgh Napier University, ¹⁶Hugging Face, ¹⁶IBM Research, ¹¹TIIT Hyderabad, ¹¹8 Johns Hopkins University, ¹¹9 Luleā University of Technology, ²⁰Northeastern University, ²²° Orange Labs, ²² Robert Gordon University, ³³ Salesforce Research, ³³ Strivatu University, ³³ Syracuse University, ³³ Tuo Kaiserslautern, ³³ Technical University of Helsinki, ⁴³ University of Aberdeen, ⁴³ University of Pennsylvania, ⁴³ University of Pennsylvania, ⁴³ University of Pennsylvania,

Abstract

Evaluations in machine learning rarely use the latest metrics, datasets, or human evaluation in favor of remaining compatible with prior work. The compatibility, often facilitated through leaderboards, thus leads to outdated but standardized evaluation practices. We pose that the standardization is taking place in the wrong spot. Evaluation infrastructure should enable researchers to use the latest methods and what should be standardized instead is how to incorporate these new evaluation advances. We introduce GEMv2, the new version of the Generation, Evaluation, and Metrics Benchmark which uses a modular infrastructure for dataset, model, and metric developers to benefit from each other's work. GEMv2 supports 40 documented datasets in 51 languages, ongoing online evaluation for all datasets, and our interactive tools make it easier to add new datasets to the living benchmark.

1 Introduction

The standard evaluation process in natural language processing involves comparisons to prior results in a fixed environment, often facilitated through benchmarks and leaderboards. This process, if executed correctly, can advance reproducibility (Belz et al., 2021) and standardize evaluation choices that

lead to better dataset diversity. But static benchmarks also prevent the adoption of new datasets or metrics (Raji et al., 2021), and many evaluation advancements are thus put aside. That means that the focus on surpassing the best prior reported scores reinforces outdated evaluation designs. Furthermore, this process ignores properties that do not match the leaderboard metric (Ethayarajh and Jurafsky, 2020; Bowman and Dahl, 2021; Dehghani et al., 2021). This issue is particularly pertinent in natural language generation (NLG) since the model quality cannot be estimated using accuracy and instead, NLG relies on automatic and human evaluation approaches that constantly improve (Gehrmann et al., 2022; Kasai et al., 2022).

To bridge the gap between advantages of leader-boards and in-depth and evolving evaluations, the Generation, Evaluation, and Metrics benchmark (GEM, Gehrmann et al., 2021) proposed a "living" benchmark. As such, GEM is participatory in that contributors propose new datasets and expand the selection of metrics. Model developers using GEM retain full agency over the evaluation process but are able to choose from a wider range of tasks and metrics. GEM further introduced evaluation suites (Mille et al., 2021; Dhole et al., 2021) that are compatible with its datasets and test various robustness and fairness aspects of models.

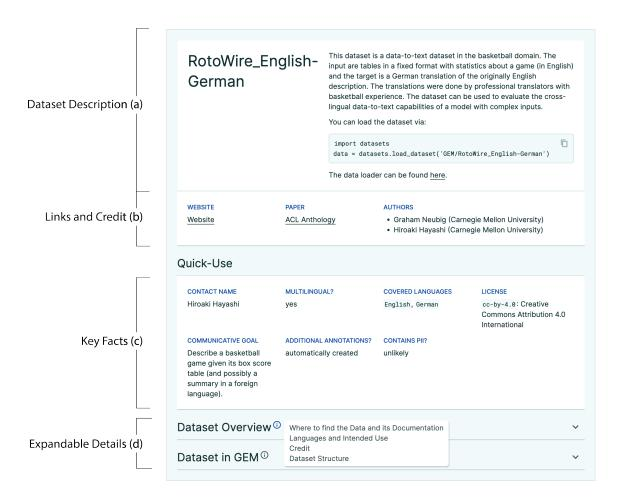


Figure 1: One of the data cards for GEM datasets. (a) shows the header which has the name, a summary, and example code to load it. (b) links to relevant papers and websites, alongside an author list. (c) is the Quick-Use section which summarizes the most important aspect of a dataset, including language(s), PII, and licensing information. (d) is the detailed view which has multiple sections. Each section provides a glance at categories of included questions on hover, and expands to full details on click.

We uncovered several shortcomings in GEMv1 that hindered its scaling and adoption: (1) Centralized data management made adding new datasets too complex. (2) Computing all metrics in a single framework led to dependency issues and was challenging for those with limited compute resources. (3) Participants needed more guidance in our dataset documentation process (McMillan-Major et al., 2021) to guarantee data card quality.

We introduce GEMv2, a modular and extendable NLG evaluation infrastructure which allows for continuous integration of newly developed datasets. We release a data card collection and rendering tool that makes it easier to follow for both card creators and readers. These improvements led to an expansion of GEM from 13 to 40 tasks and from 18 to 51 supported languages. We also introduce an online evaluation process that collects model outputs and computes metrics for all datasets.

2 Features and Functionality

Since evaluation practices evolve, we focus on modularity and maintainability to ensure that new dataset and metrics are compatible with all other features. Model developers are able to use new datasets and metrics without any changes to their existing setup. In this section, we describe the supported user [J]ourneys for various stakeholders in generation research.

J1 - Document a Dataset Every GEM dataset is documented using the data card template by McMillan-Major et al. (2021), which we revised using the Data Card Playbook (Pushkarna et al., 2022). A new card can be filled out or an existing one updated via an interactive form that provides detailed instructions for each field.¹

J2 - Choose a Dataset The data card viewer

huggingface.co/spaces/GEM/
DatasetCardForm

presents information at multiple detail levels in separate columns. Anyone can quickly get a high-level overview of a dataset or read extended information on a documentation category (see Figure 1).

J3 - Create a Data Loader Each dataset has a separate repository at huggingface.co/GEM, with a loader using the Datasets library (Lhoest et al., 2021).² Through this, all supported datasets can be loaded via the same code,

```
from datasets import load_dataset
data = load_dataset(
   'GEM/$dataset_name',
   '$config_name')
```

where \$config_name is the (optional) specification of the dataset configuration to use. To stratify how datasets are accessed, they are implemented according to the following conventions:

- linearized_input: Linearization processes convert structured input to a string. For reproducibility, we implement linearization schemes from prior work (e.g., Saleh et al., 2019; Kale and Rastogi, 2020).
- target and references: String targets and List[string] references ensure compatibility with existing training and eval scripts.
- gem_id: A unique example ID is used to track data points regardless of shuffling.
- J4 Evaluate a Model Model outputs can be evaluated locally using the gem-metrics library or online which will add the outputs to our result overview (J6).³ Both methods require a standardized input format that specifies the dataset and split and which allows us to evaluate all 100+ data splits via the call gem_metrics outputs.json.
- J5 Add a new Metric In gem-metrics, each metric implements a compute() function and our library handles caching, parallelism, tokenization, etc. To avoid dependency conflicts, a metric can optionally specify a docker environment, as suggested by Deutsch and Roth (2022).

```
from .texts import Predictions
from .texts import References
from .metric import ReferencedMetric

class NewMetric(ReferencedMetric):
    def __initialize(self):
        """Load models and artifacts."""
    pass
```

```
def compute(
    self,
    cache,
    predictions: Predictions,
    references: References) -> Dict:
    """Compute the metric."""
    pass
```

J6 - Use Prior Results Comparisons to prior work often only copy reported numbers which could be computed using different evaluation parameters, and a lack of released model outputs frequently prevents a fair side-by-side comparison outside of leaderboards (Gehrmann et al., 2022). To improve comparability, we add every online submission to a growing corpus of model outputs which evaluation researchers can use to develop better metrics or to conduct analyses.

3 Dataset Selection and Loading

To identify candidate datasets, continued to follow the SuperGLUE process (Wang et al., 2019) by soliciting tasks to be included from the research community. Our request to suggest multilingual, challenging, and/or interesting NLG tasks led to 40 submissions. To avoid quality judgments, we imposed only three requirements for selection: (1) consent from dataset authors, (2) availability under a permissive license, (3) the task needs to be able to be cast as a text-to-text problem. 27 tasks were selected in addition to the 13 existing ones (Gehrmann et al., 2021). Three datasets are simplification evaluation sets added to the Wiki-Auto loader (Jiang et al., 2020), while all others have independent data loaders.⁵ All data loaders and cards were produced as part of a month-long hackathon, and we invited the dataset authors and GEM participants to contribute to one or more of the datasets. Afterwards, the organizers managed the ongoing maintenance. New datasets can be added on an ongoing basis, subject to the three requirements. GEMv2 currently supports 40 datasets, listed in Appendix A and described in this section.

Figure 2 shows the distributions of training example count, task types, and their input and target lengths. Data-to-text and summarization are most common, followed by response generation. While data-to-text tasks are spread across resource availability categories, summarization datasets tend to

 $^{^2}Documentation on how to add new datasets can be found at {\tt gem-benchmark.com/tutorials}.$

³huggingface.co/spaces/GEM/ submission-form

⁴Marie (2022) discusses how this practice leads to harmful claims using a translation example (Costa-jussà et al., 2022).

⁵Changes to datasets are documented in the appendix.

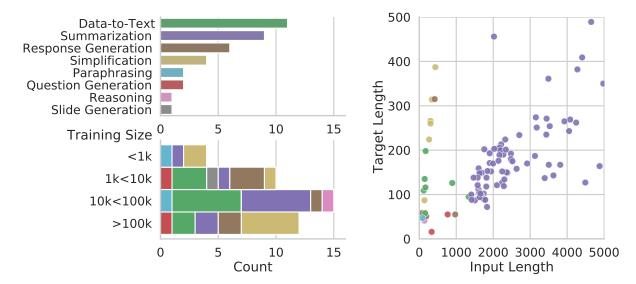


Figure 2: An overview of the properties of the currently supported datasets in GEM. (Top left) A histogram of the supported task types. The most represented tasks are Data-to-Text, followed by Summarization, Response Generation, and Simplification. (Bottom Left) The frequency of different training corpus sizes for dataset configurations, broken down by their task types. While some task types are represented across all resource availability levels, some are concentrated on high resource. (Right) An overview of input and target lengths of different dataset configurations according to the mT5 tokenizer (Xue et al., 2021). Summarization tasks have input lengths of over 1,000 while all other tasks remain under 1,000 tokens. There is a lot more between-task variance in output length. Four dataset configurations are hidden due to the axis truncation.

be larger. While datasets vary in target length, the median input length tends to remain under 500 tokens, likely motivated by modeling limitations. Exceptions to this are summarization, with input lengths beyond what is supported by most models (e.g., WikiCatSum (Perez-Beltrachini et al., 2019) and XLSum (Hasan et al., 2021)), and a class of data-to-text datasets with the communicative goal to generate game summaries from large sports statistic tables (e.g., Hayashi et al., 2019; Thomson et al., 2020; Puduppully et al., 2019a).

We put an emphasis on language diversity, as prior work has found that fewer than 30% of NLG publications (even counting evaluations on machine translation) evaluate on non-English tasks (Gehrmann et al., 2022). While a lot of this focus on English can be traced to a lack of multilingual resources, many non-English NLG datasets have been released in recent years (e.g., Hasan et al., 2021; Ladhak et al., 2020; Mille et al., 2020; Cahyawijaya et al., 2021). As shown in Table 2, we support languages across all resource classes in the taxonomy by Joshi et al. (2020). However, the focus on English is still apparent in the number of datasets supporting a particular language, shown in Table 1, where English is far above all other languages. Moreover, most of the language diversity

stems from the three highly multilingual datasets XLSum (Hasan et al., 2021), WikiLingua (Ladhak et al., 2020), and data from the surface realization shared task '20 (Mille et al., 2020). Excluding those, there are 13 datasets supporting non-English languages, 9 of which are exclusively non-English.

Of the 40 datasets, 14 have multiple configurations which can differ in task setup, languages, their encoding in romanized or original script, or domain. For example, we modified WikiLingua (Ladhak et al., 2020) to have splits from and to any of the 18 supported languages, enabling better crosslingual evaluations. Seventeen datasets have challenge splits, many of which were created for GEM. For example, the challenge set for the conversational weather dataset (Balakrishnan et al., 2019) selects examples from the original test split with complex discourse relations.

4 Data Cards

Each dataset is accompanied by documentation about how it was created, who created it, how it should be used, and the risks in using it (Bender and Friedman, 2018; Gebru et al., 2018). Our original data documentation process (McMillan-Major et al., 2021) required filling out a markdown template following instructions in a separate guide. We

Count	Languages						
1	Amharic, Azerbaijani, Bengali, Burmese, Dutch,						
	Gujarati, Hausa, Igbo, Javanese, Kirundi, Kyr-						
	gyz, Marathi, Nepali, Oromo, Pashto, Per-						
	sian, Pidgin, Punjabi, Scottish Gaelic, Ser-						
	bian, Sinhala, Somali, Sundanese, Swahili,						
	Swedish, Tamil, Telugu, Tigrinya, Ukrainian,						
	Urdu, Uzbek, Welsh, Yoruba						
2	Czech, Italian, Thai, Turkish, Vietnamese						
3	Arabic, Finnish, Hindi, Japanese, Korean, Po						
	tuguese						
4	Indonesian						
6	Chinese, German, Russian, Spanish						
8	French						
28	English						

Table 1: The languages supported in GEMv2 and in how many of its datasets they appear.

analyzed the existing template and the resulting data cards under the dimensions provided in the data card playbook (Pushkarna et al., 2022) and identified the following improvements:

- Accountability: It needs to be clear who will maintain and extend the data cards when a dataset changes, when limitations of a dataset are found, or when it is deprecated (Corry et al., 2021).
- **Utility:** The recommended evaluation process for a dataset should be prominently shown.
- **Quality:** We need a process to validate data card completeness and quality.
- Impact & Consequences: It needs to be clear that we are curators, not editors, and that critiques reflect on the data, not the creators.
- Risk & Recommendations I: We need to expand the documentation of potential PII issues.
- Risk & Recommendations II: To help decide whether to use a dataset, the card needs to discuss differences from other datasets with similar communicative goals.

We modified our template following these insights and to be in line with the playbook approach of dividing between *telescope*, *periscope*, and *microscope* questions based on the length of the expected answer. We implemented this template in an interactive collection tool that can create new cards or load and update existing ones. The tool shows progress bars for the overall answer status and a breakdown for each of the subsections to indicate where more content should be added. The tool further improves the user experience by conditionally rendering questions based on prior answers, e.g., *Is there a risk of PII?* \rightarrow *What kind of PII?*

The output of the tool is a structured json file that

Tax.	Languages					
0	West African Pidgin English, Sinhala					
1	Azerbaijani, Burmese, Gujarati, Igbo, Javanese, Kirundi, Kyrgyz, Nepali, Oromo, Pashto, Scottish Gaelic, Somali, Sundanese, Telugu, Welsh					
2	Amharic, Hausa, Marathi, Punjabi, Swahili, Tigrinya, Yoruba					
3	Bengali, Indonesian, Tamil, Thai, Ukrainian, Urdu, Uzbek					
4	Czech, Dutch, Finnish, Hindi, Italian, Korean, Persian, Portuguese, Russian, Serbian, Swedish, Turkish, Vietnamese					
5	Arabic, Chinese, English, French, German, Japanese, Spanish					

Table 2: Supported languages categorized into the resource taxonomy by Joshi et al. (2020).

we convert into a simple markdown file for the data loader and an optimized web viewer and embedded in our website (Figure 1). The viewer presents important information at the top and splits the detailed rendering into three columns, corresponding to the telescope, periscope, and microscope split. This enables an easy navigation since high-level information can be found by focusing on the left column, moving toward the right for additional details.

The structured format enables us to study trends in dataset construction practices beyond those shown in Section 3.6 For example, 66% of the data cards report that PII is unlikely or definitely not included, while it is likely or definitely included in 33%. In the free-text explanations, we find four types of justifications for absent PII: The majority (7) stated that the data format or domain was restricted to avoid PII. Two stated that the data is in the public domain (e.g., Wikipedia) and another two used fully simulated data. One response described that crowd raters were instructed to avoid mentioning PII. We found that multiple of the PII-likely datasets only use public domain data, indicating that there is confusion about PII definitions.

Another typically hidden aspect is the data sourcing. Our datasets present an almost even split between automatically-, crowdworker-, and expertcreated datasets, with crowdworker-created ones being slightly more common, possibly confounded if experts were hired through crowdworking platforms, as was done for SQuality (Wang et al., 2022). It may thus also possible to compare which of these collection methods leads to more insightful modeling results. We follow up by asking

⁶We encourage others to use the publicly available files for additional investigations.

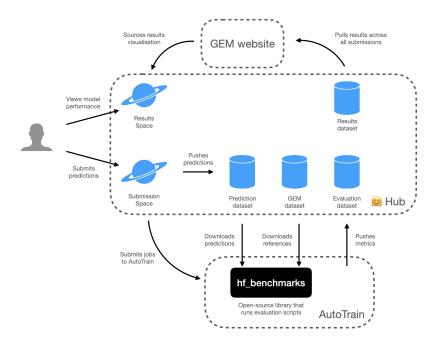


Figure 3: System architecture for hosting GEM on the Hugging Face Hub

which crowdworking platform was used and unsurprisingly, Amazon Mechanical Turk was the most frequent answer, followed by participatory experiments and other non-specified platforms.

5 System Design

To support the automatic evaluation of outputs, we use the Hugging Face Hub to integrate datasets, metrics, and user interfaces for GEM users to submit their outputs. The system architecture is shown in Figure 3, and consists of five main components: **Spaces** We host Streamlit applications on Spaces⁷ for the submission of predictions, downloading of results, and visualization of model performance.

Datasets Dataset repositories are used to host the datasets, submissions, evaluations, and results.

AutoTrain We use AutoTrain⁸, Hugging Face's AutoML platform, to run all evaluation jobs using **Hugging Face Benchmarks**, a library that defines how metrics are computed within AutoTrain.⁹

Metrics We use GEM-metrics to perform the metric computations. In addition to supporting common metrics like BLEU (Papineni et al., 2002) and ROUGE (Lin, 2004), the Docker integration simplifies the calculation of multiple model-based metrics like BLEURT (Sellam et al., 2020).

On submission, a dataset repository with the model outputs is created under the GEM-submissions organisation on the Hugging Face Hub. In parallel, an evaluation job is triggered in AutoTrain which downloads the submission from the Hub, along with all the reference splits of the GEM datasets. These references are used to compute a wide variety of NLG metrics via GEM-metrics. The resulting metrics are then pushed to a dataset repository on the Hub, and used to source the visualization of results on the GEM website 10 and Space. 11

6 Conclusion

We introduce GEMv2 which unifies infrastructure for generation research. We propose a consistent workflow from documenting and choosing datasets to loading and evaluating on them while keeping all supported datasets and metrics compatible with each other. We demonstrate the scalability by releasing the initial version with support for 40 datasets in 51 languages. Of the supported datasets, 23 are improved through configurations, filtering, and re-splitting processes and 17 datasets have challenge sets. We release a submission tool that computes metrics and makes model outputs available to download for evaluation researchers. Researchers who are interested in integrating their dataset are welcome to contact us for support.

⁷huggingface.co/spaces

⁸huggingface.co/autotrain

⁹github.com/huggingface/hf_benchmarks

¹⁰gem-benchmark.com

¹¹ huggingface.co/spaces/GEM/results

7 Broader Impact

As discussed in the main part of the paper, GEMv2 aims to avoid any explicit curation decisions about inclusion and exclusion of datasets beyond licensing and consent. This is a change from the originally set out strict inclusion criteria based on dataset quality. The reason for this is that the entire research community should be the authority to decide whether a dataset is useful and what it is useful for. For example, a dataset with noisy outputs may still be useful to study hallucination avoidance methods. However, this change has implications on how dataset deprecation needs to be handled, in particular for datasets with newly found issues or datasets with better alternatives. Documenting issues and alternatives using the data cards is thus becoming more important in GEMv2 and we encourage researchers to update data cards. Another side effect of positioning GEMv2 as infrastructure that support dataset creators is a decreased risk of erasure. All our documentation and dataset loaders center the work of the creators to encourage users to cite the datasets they use.

Another open issue that we have been working on is the interplay between multilingualism and metrics. We now support multiple languages for which no NLG metrics have been tested, and for which our tokenization schemes may be inappropriate. The freedom to combine every dataset with every metric may lead to more flawed evaluations in those cases. In addition, some datasets were released with specific metrics that we do not support yet.

A final issue we want to point out is the lack of discussion of human evaluation in this overview paper which we omitted for brevity. Human evaluation does not scale and every task requires its own evaluation approach, especially when the goal is to deploy a system to real users. We have thus taken the approach to develop better human evaluation for only a subset of tasks, solving issues pointed out by Tang et al. (2022), Howcroft et al. (2020), and van der Lee et al. (2019), and we will release detailed instructions separately. However, these instructions will not replace a better understanding of the users of deployed systems.

References

Fernando Alva-Manchego, Louis Martin, Antoine Bordes, Carolina Scarton, Benoît Sagot, and Lucia Specia. 2020. ASSET: A dataset for tuning and evaluation of sentence simplification models with multiple rewriting transformations. In *Proceedings of the 58th Annual Meeting of the Association for Computational Linguistics*, pages 4668–4679, Online. Association for Computational Linguistics.

Anusha Balakrishnan, Jinfeng Rao, Kartikeya Upasani, Michael White, and Rajen Subba. 2019. Constrained decoding for neural NLG from compositional representations in task-oriented dialogue. In *Proceedings of the 57th Annual Meeting of the Association for Computational Linguistics*, pages 831–844, Florence, Italy. Association for Computational Linguistics.

Anya Belz, Shubham Agarwal, Anastasia Shimorina, and Ehud Reiter. 2021. A systematic review of reproducibility research in natural language processing. In *Proceedings of the 16th Conference of the European Chapter of the Association for Computational Linguistics: Main Volume*, pages 381–393, Online. Association for Computational Linguistics.

Emily M. Bender and Batya Friedman. 2018. Data statements for natural language processing: Toward mitigating system bias and enabling better science. *Transactions of the Association for Computational Linguistics*, 6:587–604.

Chandra Bhagavatula, Ronan Le Bras, Chaitanya Malaviya, Keisuke Sakaguchi, Ari Holtzman, Hannah Rashkin, Doug Downey, Wen tau Yih, and Yejin Choi. 2020. Abductive commonsense reasoning. In *International Conference on Learning Representations*.

Samuel R. Bowman and George Dahl. 2021. What will it take to fix benchmarking in natural language understanding? In *Proceedings of the 2021 Conference of the North American Chapter of the Association for Computational Linguistics: Human Language Technologies*, pages 4843–4855, Online. Association for Computational Linguistics.

Bill Byrne, Karthik Krishnamoorthi, Saravanan Ganesh, and Mihir Kale. 2021. TicketTalk: Toward humanlevel performance with end-to-end, transaction-based dialog systems. In *Proceedings of the 59th Annual Meeting of the Association for Computational Linguistics and the 11th International Joint Conference on Natural Language Processing (Volume 1: Long Papers)*, pages 671–680, Online. Association for Computational Linguistics.

Bill Byrne, Karthik Krishnamoorthi, Chinnadhurai Sankar, Arvind Neelakantan, Ben Goodrich, Daniel Duckworth, Semih Yavuz, Amit Dubey, Kyu-Young Kim, and Andy Cedilnik. 2019. Taskmaster-1: Toward a realistic and diverse dialog dataset. In Proceedings of the 2019 Conference on Empirical Methods in Natural Language Processing and the 9th International Joint Conference on Natural Language Processing (EMNLP-IJCNLP), pages 4516–4525, Hong Kong, China. Association for Computational Linguistics.

- Samuel Cahyawijaya, Genta Indra Winata, Bryan Wilie, Karissa Vincentio, Xiaohong Li, Adhiguna Kuncoro, Sebastian Ruder, Zhi Yuan Lim, Syafri Bahar, Masayu Khodra, Ayu Purwarianti, and Pascale Fung. 2021. IndoNLG: Benchmark and resources for evaluating Indonesian natural language generation. In *Proceedings of the 2021 Conference on Empirical Methods in Natural Language Processing*, pages 8875–8898, Online and Punta Cana, Dominican Republic. Association for Computational Linguistics.
- Frances Corry, Hamsini Sridharan, Alexandra Sasha Luccioni, Mike Ananny, Jason Schultz, and Kate Crawford. 2021. The problem of zombie datasets: A framework for deprecating datasets. *CoRR*, abs/2111.04424.
- Marta R. Costa-jussà, James Cross, Onur Çelebi, Maha Elbayad, Kenneth Heafield, Kevin Heffernan, Elahe Kalbassi, Janice Lam, Daniel Licht, Jean Maillard, Anna Sun, Skyler Wang, Guillaume Wenzek, Al Youngblood, Bapi Akula, Loïc Barrault, Gabriel Mejia Gonzalez, Prangthip Hansanti, John Hoffman, Semarley Jarrett, Kaushik Ram Sadagopan, Dirk Rowe, Shannon Spruit, Chau Tran, Pierre Andrews, Necip Fazil Ayan, Shruti Bhosale, Sergey Edunov, Angela Fan, Cynthia Gao, Vedanuj Goswami, Francisco Guzmán, Philipp Koehn, Alexandre Mourachko, Christophe Ropers, Safiyyah Saleem, Holger Schwenk, and Jeff Wang. 2022. No language left behind: Scaling human-centered machine translation. CoRR, abs/2207.04672.
- Mathias Creutz. 2018. Open subtitles paraphrase corpus for six languages. In *Proceedings of the 11th edition of the Language Resources and Evaluation Conference (LREC 2018)*, Miyazaki, Japan. European Language Resources Association (ELRA).
- Mostafa Dehghani, Yi Tay, Alexey A. Gritsenko, Zhe Zhao, Neil Houlsby, Fernando Diaz, Donald Metzler, and Oriol Vinyals. 2021. The benchmark lottery. *CoRR*, abs/2107.07002.
- Daniel Deutsch and Dan Roth. 2022. Repro: An Open-Source Library for Improving the Reproducibility and Usability of Publicly Available Research Code. *ArXiv*, abs/2204.13848.
- Ashwin Devaraj, Iain Marshall, Byron Wallace, and Junyi Jessy Li. 2021. Paragraph-level simplification of medical texts. In *Proceedings of the 2021 Conference of the North American Chapter of the Association for Computational Linguistics: Human Language Technologies*, pages 4972–4984, Online. Association for Computational Linguistics.
- Kaustubh D Dhole, Varun Gangal, Sebastian Gehrmann, Aadesh Gupta, Zhenhao Li, Saad Mahamood, Abinaya Mahendiran, Simon Mille, Ashish Srivastava, Samson Tan, et al. 2021. Nl-augmenter: A framework for task-sensitive natural language augmentation. arXiv preprint arXiv:2112.02721.

- Ondřej Dušek, David M. Howcroft, and Verena Rieser. 2019. Semantic noise matters for neural natural language generation. In *Proceedings of the 12th International Conference on Natural Language Generation*, pages 421–426, Tokyo, Japan. Association for Computational Linguistics.
- Ondřej Dušek and Filip Jurčíček. 2019. Neural generation for Czech: Data and baselines. In *Proceedings of the 12th International Conference on Natural Language Generation*, pages 563–574, Tokyo, Japan. Association for Computational Linguistics.
- Ondřej Dušek, Jekaterina Novikova, and Verena Rieser. 2020. Evaluating the state-of-the-art of end-to-end natural language generation: The e2e nlg challenge. *Computer Speech & Language*, 59:123–156.
- Kawin Ethayarajh and Dan Jurafsky. 2020. Utility is in the eye of the user: A critique of NLP leaderboards. In *Proceedings of the 2020 Conference on Empirical Methods in Natural Language Processing (EMNLP)*, pages 4846–4853, Online. Association for Computational Linguistics.
- Claire Gardent, Anastasia Shimorina, Shashi Narayan, and Laura Perez-Beltrachini. 2017a. Creating training corpora for NLG micro-planners. In *Proceedings of the 55th Annual Meeting of the Association for Computational Linguistics (Volume 1: Long Papers)*, pages 179–188, Vancouver, Canada. Association for Computational Linguistics.
- Claire Gardent, Anastasia Shimorina, Shashi Narayan, and Laura Perez-Beltrachini. 2017b. The WebNLG challenge: Generating text from RDF data. In *Proceedings of the 10th International Conference on Natural Language Generation*, pages 124–133, Santiago de Compostela, Spain. Association for Computational Linguistics.
- Timnit Gebru, Jamie Morgenstern, Briana Vecchione, Jennifer Wortman Vaughan, Hanna Wallach, Hal Daumé III, and Kate Crawford. 2018. Datasheets for datasets. In *Proceedings of the Fifth Workshop on Fairness, Accountability, and Transparency in Machine Learning*, Stockholm, Sweden.
- Sebastian Gehrmann, Tosin Adewumi, Karmanya Aggarwal, Pawan Sasanka Ammanamanchi, Anuoluwapo Aremu, Antoine Bosselut, Khyathi Raghavi Chandu, Miruna-Adriana Clinciu, Dipanjan Das, Kaustubh Dhole, Wanyu Du, Esin Durmus, Ondřej Dušek, Chris Chinenye Emezue, Varun Gangal, Cristina Garbacea, Tatsunori Hashimoto, Yufang Hou, Yacine Jernite, Harsh Jhamtani, Yangfeng Ji, Shailza Jolly, Mihir Kale, Dhruv Kumar, Faisal Ladhak, Aman Madaan, Mounica Maddela, Khyati Mahajan, Saad Mahamood, Bodhisattwa Prasad Majumder, Pedro Henrique Martins, Angelina McMillan-Major, Simon Mille, Emiel van Miltenburg, Moin Nadeem, Shashi Narayan, Vitaly Nikolaev, Andre Niyongabo Rubungo, Salomey Osei, Ankur Parikh, Laura Perez-Beltrachini, Niranjan Ramesh Rao, Vikas Raunak, Juan Diego

- Rodriguez, Sashank Santhanam, João Sedoc, Thibault Sellam, Samira Shaikh, Anastasia Shimorina, Marco Antonio Sobrevilla Cabezudo, Hendrik Strobelt, Nishant Subramani, Wei Xu, Diyi Yang, Akhila Yerukola, and Jiawei Zhou. 2021. The GEM benchmark: Natural language generation, its evaluation and metrics. In *Proceedings of the 1st Workshop on Natural Language Generation, Evaluation, and Metrics (GEM 2021)*, pages 96–120, Online. Association for Computational Linguistics.
- Sebastian Gehrmann, Elizabeth Clark, and Thibault Sellam. 2022. Repairing the cracked foundation: A survey of obstacles in evaluation practices for generated text. *CoRR*, abs/2202.06935.
- Tahmid Hasan, Abhik Bhattacharjee, Md. Saiful Islam, Kazi Mubasshir, Yuan-Fang Li, Yong-Bin Kang, M. Sohel Rahman, and Rifat Shahriyar. 2021. XL-sum: Large-scale multilingual abstractive summarization for 44 languages. In *Findings of the Association for Computational Linguistics: ACL-IJCNLP 2021*, pages 4693–4703, Online. Association for Computational Linguistics.
- Hiroaki Hayashi, Yusuke Oda, Alexandra Birch, Ioannis Konstas, Andrew Finch, Minh-Thang Luong, Graham Neubig, and Katsuhito Sudoh. 2019. Findings of the third workshop on neural generation and translation. In *Proceedings of the 3rd Workshop on Neural Generation and Translation*, pages 1–14, Hong Kong. Association for Computational Linguistics.
- David M. Howcroft, Anya Belz, Miruna-Adriana Clinciu, Dimitra Gkatzia, Sadid A. Hasan, Saad Mahamood, Simon Mille, Emiel van Miltenburg, Sashank Santhanam, and Verena Rieser. 2020. Twenty years of confusion in human evaluation: NLG needs evaluation sheets and standardised definitions. In *Proceedings of the 13th International Conference on Natural Language Generation*, pages 169–182, Dublin, Ireland. Association for Computational Linguistics.
- Chao Jiang, Mounica Maddela, Wuwei Lan, Yang Zhong, and Wei Xu. 2020. Neural CRF model for sentence alignment in text simplification. In *Proceedings of the 58th Annual Meeting of the Association for Computational Linguistics*, pages 7943–7960, Online. Association for Computational Linguistics.
- Pratik Joshi, Sebastin Santy, Amar Budhiraja, Kalika Bali, and Monojit Choudhury. 2020. The state and fate of linguistic diversity and inclusion in the NLP world. In *Proceedings of the 58th Annual Meeting of the Association for Computational Linguistics*, pages 6282–6293, Online. Association for Computational Linguistics.
- Juraj Juraska, Kevin Bowden, and Marilyn Walker. 2019. ViGGO: A video game corpus for data-to-text generation in open-domain conversation. In *Proceedings of the 12th International Conference on Natural Language Generation*, pages 164–172, Tokyo, Japan. Association for Computational Linguistics.

- Mihir Kale and Abhinav Rastogi. 2020. Text-to-text pre-training for data-to-text tasks. In *Proceedings of the 13th International Conference on Natural Language Generation*, pages 97–102, Dublin, Ireland. Association for Computational Linguistics.
- Moussa Kamal Eddine, Antoine Tixier, and Michalis Vazirgiannis. 2021. BARThez: a skilled pretrained French sequence-to-sequence model. In *Proceedings of the 2021 Conference on Empirical Methods in Natural Language Processing*, pages 9369–9390, Online and Punta Cana, Dominican Republic. Association for Computational Linguistics.
- Jenna Kanerva, Filip Ginter, Li-Hsin Chang, Iiro Rastas, Valtteri Skantsi, Jemina Kilpeläinen, Hanna-Mari Kupari, Jenna Saarni, Maija Sevón, and Otto Tarkka. 2021. Finnish paraphrase corpus. In *Proceedings of the 23rd Nordic Conference on Computational Linguistics (NoDaLiDa)*, pages 288–298, Reykjavik, Iceland (Online). Linköping University Electronic Press, Sweden.
- Jenna Kanerva, Filip Ginter, and Sampo Pyysalo. 2020. Turku enhanced parser pipeline: From raw text to enhanced graphs in the IWPT 2020 shared task. In Proceedings of the 16th International Conference on Parsing Technologies and the IWPT 2020 Shared Task on Parsing into Enhanced Universal Dependencies, pages 162–173, Online. Association for Computational Linguistics.
- Jenna Kanerva, Samuel Rönnqvist, Riina Kekki, Tapio Salakoski, and Filip Ginter. 2019. Template-free data-to-text generation of Finnish sports news. In *Proceedings of the 22nd Nordic Conference on Computational Linguistics*, pages 242–252, Turku, Finland. Linköping University Electronic Press.
- Jungo Kasai, Keisuke Sakaguchi, Ronan Le Bras, Lavinia Dunagan, Jacob Morrison, Alexander R. Fabbri, Yejin Choi, and Noah A. Smith. 2022. Bidimensional leaderboards: Generate and evaluate language hand in hand. In *Proceedings of the 2022 Conference of the North American Chapter of the Association for Computational Linguistics*, Seattle, Washington. Association for Computational Linguistics.
- Joongwon Kim, Mounica Maddela, Reno Kriz, Wei Xu, and Chris Callison-Burch. 2021a. BiSECT: Learning to split and rephrase sentences with bitexts. In *Proceedings of the 2021 Conference on Empirical Methods in Natural Language Processing*, pages 6193–6209, Online and Punta Cana, Dominican Republic. Association for Computational Linguistics.
- Seokhwan Kim, Yang Liu, Di Jin, Alexandros Papangelis, Karthik Gopalakrishnan, Behnam Hedayatnia, and Dilek Z. Hakkani-Tür. 2021b. "how robust r u?": Evaluating task-oriented dialogue systems on spoken conversations. 2021 IEEE Automatic Speech Recognition and Understanding Workshop (ASRU), pages 1147–1154.

Faisal Ladhak, Esin Durmus, Claire Cardie, and Kathleen McKeown. 2020. WikiLingua: A new benchmark dataset for cross-lingual abstractive summarization. In *Findings of the Association for Computational Linguistics: EMNLP 2020*, pages 4034–4048, Online. Association for Computational Linguistics.

Quentin Lhoest, Albert Villanova del Moral, Yacine Jernite, Abhishek Thakur, Patrick von Platen, Surai Patil, Julien Chaumond, Mariama Drame, Julien Plu, Lewis Tunstall, Joe Davison, Mario Šaško, Gunjan Chhablani, Bhavitvya Malik, Simon Brandeis, Teven Le Scao, Victor Sanh, Canwen Xu, Nicolas Patry, Angelina McMillan-Major, Philipp Schmid, Sylvain Gugger, Clément Delangue, Théo Matussière, Lysandre Debut, Stas Bekman, Pierric Cistac, Thibault Goehringer, Victor Mustar, François Lagunas, Alexander Rush, and Thomas Wolf. 2021. Datasets: A community library for natural language processing. In Proceedings of the 2021 Conference on Empirical Methods in Natural Language Processing: System Demonstrations, pages 175–184, Online and Punta Cana, Dominican Republic. Association for Computational Linguistics.

Bill Yuchen Lin, Wangchunshu Zhou, Ming Shen, Pei Zhou, Chandra Bhagavatula, Yejin Choi, and Xiang Ren. 2020. CommonGen: A constrained text generation challenge for generative commonsense reasoning. In *Findings of the Association for Computational Linguistics: EMNLP 2020*, pages 1823–1840, Online. Association for Computational Linguistics.

Chin-Yew Lin. 2004. ROUGE: A package for automatic evaluation of summaries. In *Text Summarization Branches Out*, pages 74–81, Barcelona, Spain. Association for Computational Linguistics.

Benjamin Marie. 2022. Science left behind.

Angelina McMillan-Major, Salomey Osei, Juan Diego Rodriguez, Pawan Sasanka Ammanamanchi, Sebastian Gehrmann, and Yacine Jernite. 2021. Reusable templates and guides for documenting datasets and models for natural language processing and generation: A case study of the HuggingFace and GEM data and model cards. In *Proceedings of the 1st Workshop on Natural Language Generation, Evaluation, and Metrics (GEM 2021)*, pages 121–135, Online. Association for Computational Linguistics.

Simon Mille, Anya Belz, Bernd Bohnet, Thiago Castro Ferreira, Yvette Graham, and Leo Wanner. 2020. The third multilingual surface realisation shared task (SR'20): Overview and evaluation results. In *Proceedings of the Third Workshop on Multilingual Surface Realisation*, pages 1–20, Barcelona, Spain (Online). Association for Computational Linguistics.

Simon Mille, Kaustubh Dhole, Saad Mahamood, Laura Perez-Beltrachini, Varun Gangal, Mihir Kale, Emiel van Miltenburg, and Sebastian Gehrmann. 2021. Automatic construction of evaluation suites for natural language generation datasets. In *Thirty-fifth Con*ference on Neural Information Processing Systems Datasets and Benchmarks Track (Round 1). Linyong Nan, Dragomir Radev, Rui Zhang, Amrit Rau, Abhinand Sivaprasad, Chiachun Hsieh, Xiangru Tang, Aadit Vyas, Neha Verma, Pranav Krishna, Yangxiaokang Liu, Nadia Irwanto, Jessica Pan, Faiaz Rahman, Ahmad Zaidi, Mutethia Mutuma, Yasin Tarabar, Ankit Gupta, Tao Yu, Yi Chern Tan, Xi Victoria Lin, Caiming Xiong, Richard Socher, and Nazneen Fatema Rajani. 2021. DART: Opendomain structured data record to text generation. In Proceedings of the 2021 Conference of the North American Chapter of the Association for Computational Linguistics: Human Language Technologies, pages 432–447, Online. Association for Computational Linguistics.

Shashi Narayan, Shay B. Cohen, and Mirella Lapata. 2018. Don't give me the details, just the summary! topic-aware convolutional neural networks for extreme summarization. In *Proceedings of the 2018 Conference on Empirical Methods in Natural Language Processing*, pages 1797–1807, Brussels, Belgium. Association for Computational Linguistics.

Jekaterina Novikova, Ondřej Dušek, and Verena Rieser. 2017. The E2E dataset: New challenges for end-to-end generation. In *Proceedings of the 18th Annual SIGdial Meeting on Discourse and Dialogue*, pages 201–206, Saarbrücken, Germany. Association for Computational Linguistics.

Kishore Papineni, Salim Roukos, Todd Ward, and Wei-Jing Zhu. 2002. Bleu: a method for automatic evaluation of machine translation. In *Proceedings of the* 40th Annual Meeting of the Association for Computational Linguistics, pages 311–318, Philadelphia, Pennsylvania, USA. Association for Computational Linguistics.

Ankur Parikh, Xuezhi Wang, Sebastian Gehrmann, Manaal Faruqui, Bhuwan Dhingra, Diyi Yang, and Dipanjan Das. 2020. ToTTo: A controlled table-to-text generation dataset. In *Proceedings of the 2020 Conference on Empirical Methods in Natural Language Processing (EMNLP)*, pages 1173–1186, Online. Association for Computational Linguistics.

Laura Perez-Beltrachini and Mirella Lapata. 2021. Models and datasets for cross-lingual summarisation. In *Proceedings of the 2021 Conference on Empirical Methods in Natural Language Processing*, pages 9408–9423, Online and Punta Cana, Dominican Republic. Association for Computational Linguistics.

Laura Perez-Beltrachini, Yang Liu, and Mirella Lapata. 2019. Generating summaries with topic templates and structured convolutional decoders. In *Proceedings of the 57th Annual Meeting of the Association for Computational Linguistics*, pages 5107–5116, Florence, Italy. Association for Computational Linguistics.

Ratish Puduppully, Li Dong, and Mirella Lapata. 2019a. Data-to-text generation with entity modeling. In *Proceedings of the 57th Annual Meeting of the Association for Computational Linguistics*, pages 2023–

- 2035, Florence, Italy. Association for Computational Linguistics.
- Ratish Puduppully and Mirella Lapata. 2021. Data-totext generation with macro planning. *Transactions of* the Association for Computational Linguistics, 9:510– 527.
- Ratish Puduppully, Jonathan Mallinson, and Mirella Lapata. 2019b. University of Edinburgh's submission to the document-level generation and translation shared task. In *Proceedings of the 3rd Workshop on Neural Generation and Translation*, pages 268–272, Hong Kong. Association for Computational Linguistics.
- Mahima Pushkarna, Andrew Zaldivar, and Oddur Kjartansson. 2022. Data cards: Purposeful and transparent dataset documentation for responsible ai.
- Jun Quan, Shian Zhang, Qian Cao, Zizhong Li, and Deyi Xiong. 2020. RiSAWOZ: A large-scale multidomain Wizard-of-Oz dataset with rich semantic annotations for task-oriented dialogue modeling. In Proceedings of the 2020 Conference on Empirical Methods in Natural Language Processing (EMNLP), pages 930–940, Online. Association for Computational Linguistics.
- Inioluwa Deborah Raji, Emily Denton, Emily M. Bender, Alex Hanna, and Amandalynne Paullada. 2021.
 AI and the everything in the whole wide world benchmark. In Proceedings of the Neural Information Processing Systems Track on Datasets and Benchmarks 1, NeurIPS Datasets and Benchmarks 2021, December 2021, virtual.
- Pranav Rajpurkar, Jian Zhang, Konstantin Lopyrev, and Percy Liang. 2016. SQuAD: 100,000+ Questions for Machine Comprehension of Text. *arXiv e-prints*, page arXiv:1606.05250.
- Abhinav Rastogi, Xiaoxue Zang, Srinivas Sunkara, Raghav Gupta, and Pranav Khaitan. 2020. Towards scalable multi-domain conversational agents: The schema-guided dialogue dataset. In *Proceedings of the AAAI Conference on Artificial Intelligence*, volume 34, pages 8689–8696.
- Fahimeh Saleh, Alexandre Berard, Ioan Calapodescu, and Laurent Besacier. 2019. Naver labs Europe's systems for the document-level generation and translation task at WNGT 2019. In *Proceedings of the 3rd Workshop on Neural Generation and Translation*, pages 273–279, Hong Kong. Association for Computational Linguistics.
- Thomas Scialom, Paul-Alexis Dray, Sylvain Lamprier, Benjamin Piwowarski, and Jacopo Staiano. 2020. Mlsum: The multilingual summarization corpus. *arXiv* preprint arXiv:2004.14900.
- Thibault Sellam, Dipanjan Das, and Ankur Parikh. 2020. BLEURT: Learning robust metrics for text generation. In *Proceedings of the 58th Annual Meeting of the Association for Computational Linguistics*, pages 7881–7892, Online. Association for Computational Linguistics.

- Elior Sulem, Omri Abend, and Ari Rappoport. 2018. BLEU is not suitable for the evaluation of text simplification. In *Proceedings of the 2018 Conference on Empirical Methods in Natural Language Processing*, pages 738–744, Brussels, Belgium. Association for Computational Linguistics.
- Edward Sun, Yufang Hou, Dakuo Wang, Yunfeng Zhang, and Nancy X. R. Wang. 2021. D2S: Document-to-slide generation via query-based text summarization. In *Proceedings of the 2021 Conference of the North American Chapter of the Association for Computational Linguistics: Human Language Technologies*, pages 1405–1418, Online. Association for Computational Linguistics.
- Xiangru Tang, Alexander Fabbri, Haoran Li, Ziming Mao, Griffin Adams, Borui Wang, Asli Celikyilmaz, Yashar Mehdad, and Dragomir Radev. 2022. Investigating crowdsourcing protocols for evaluating the factual consistency of summaries. In *Proceedings of the 2022 Conference of the North American Chapter of the Association for Computational Linguistics: Human Language Technologies*, pages 5680–5692, Seattle, United States. Association for Computational Linguistics.
- Craig Thomson, Ehud Reiter, and Somayajulu Sripada. 2020. SportSett:basketball a robust and maintainable data-set for natural language generation. In *Proceedings of the Workshop on Intelligent Information Processing and Natural Language Generation*, pages 32–40, Santiago de Compostela, Spain. Association for Computational Lingustics.
- Jörg Tiedemann and Lars Nygaard. 2004. The OPUS corpus parallel and free: http://logos.uio.no/opus. In Proceedings of the Fourth International Conference on Language Resources and Evaluation (LREC'04), Lisbon, Portugal. European Language Resources Association (ELRA).
- Sara Tonelli, Alessio Palmero Aprosio, and Francesca Saltori. 2016. Simpitiki: a simplification corpus for italian. In *CLiC-it/EVALITA*.
- Chris van der Lee, Albert Gatt, Emiel van Miltenburg, Sander Wubben, and Emiel Krahmer. 2019. Best practices for the human evaluation of automatically generated text. In *Proceedings of the 12th International Conference on Natural Language Generation*, pages 355–368, Tokyo, Japan. Association for Computational Linguistics.
- Alex Wang, Richard Yuanzhe Pang, Angelica Chen, Jason Phang, and Samuel R. Bowman. 2022. SQuAL-ITY: Building a long-document summarization dataset the hard way. *arXiv* preprint 2205.11465.
- Alex Wang, Yada Pruksachatkun, Nikita Nangia, Amanpreet Singh, Julian Michael, Felix Hill, Omer Levy, and Samuel R. Bowman. 2019. Superglue: A stickier benchmark for general-purpose language understanding systems. In Advances in Neural Information Processing Systems 32: Annual Conference on Neural Information Processing Systems 2019, NeurIPS

2019, December 8-14, 2019, Vancouver, BC, Canada, pages 3261–3275.

Sam Wiseman, Stuart Shieber, and Alexander Rush. 2017. Challenges in data-to-document generation. In *Proceedings of the 2017 Conference on Empirical Methods in Natural Language Processing*, pages 2253–2263, Copenhagen, Denmark. Association for Computational Linguistics.

Wei Xu, Courtney Napoles, Ellie Pavlick, Quanze Chen, and Chris Callison-Burch. 2016. Optimizing statistical machine translation for text simplification. *Transactions of the Association for Computational Linguistics*, 4:401–415.

Ying Xu, Dakuo Wang, Mo Yu, Daniel Ritchie, Bingsheng Yao, Tongshuang Wu, Zheng Zhang, Toby Jia-Jun Li, Nora Bradford, Branda Sun, Tran Bao Hoang, Yisi Sang, Yufang Hou, Xiaojuan Ma, Diyi Yang, Nanyun Peng, Zhou Yu, and Mark Warschauer. 2022. Fantastic questions and where to find them: FairytaleQA – an authentic dataset for narrative comprehension. Association for Computational Linguistics.

Linting Xue, Noah Constant, Adam Roberts, Mihir Kale, Rami Al-Rfou, Aditya Siddhant, Aditya Barua, and Colin Raffel. 2021. mT5: A massively multilingual pre-trained text-to-text transformer. In *Proceedings of the 2021 Conference of the North American Chapter of the Association for Computational Linguistics: Human Language Technologies*, pages 483–498, Online. Association for Computational Linguistics.

- Li Zhang, Huaiyu Zhu, Siddhartha Brahma, and Yunyao Li. 2020. Small but mighty: New benchmarks for split and rephrase. In *Proceedings of the 2020 Conference on Empirical Methods in Natural Language Processing (EMNLP)*, pages 1198–1205, Online. Association for Computational Linguistics.
- Qi Zhu, Kaili Huang, Zheng Zhang, Xiaoyan Zhu, and Minlie Huang. 2020. CrossWOZ: A large-scale Chinese cross-domain task-oriented dialogue dataset. *Transactions of the Association for Computational Linguistics*, 8:281–295.

A Dataset Overviews

We provide a detailed overview of all the supported datasets in Table 3. Input and output lengths are reported in number of tokens according to the mT5 tokenizer (Xue et al., 2021). When multiple configurations for a dataset are available, we report the median of the sizes and lengths.

B Changes to Datasets

B.1 BISECT

The original released *BiSECT* (Kim et al., 2021a) training, validation, and test splits are maintained to ensure a fair comparison. Note that the original BiSECT test set was created by manually selecting 583 high-quality Split and Rephrase instances from 1000 random source-target pairs sampled from the EMEA and JRC-Acquis corpora from the OPUS parallel corpus (Tiedemann and Nygaard, 2004).

As the first challenge set, we include the *HSPLIT-Wiki* test set, containing 359 pairs (Sulem et al., 2018). For each complex sentence, there are four reference splits; To ensure replicability, as reference splits, we again follow the original *BiSECT* paper and present only the references from *HSplit2-full*. In addition to the two evaluation sets used in the original BiSECT paper, we also introduce a second challenge set. For this, we initially consider all 7,293 pairs from the EMEA and JRC-Acquis corpora. From there, we classify each pair using the classification algorithm from Section 4.2 of the original BiSECT paper. The three classes are as follows:

- 1. **Direct Insertion**: when a long sentence *l* contains two independent clauses and requires only minor changes in order to make a fluent and meaning-preserving split *s*.
- 2. **Changes near Split**, when *l* contains one independent and one dependent clause, but modifications are restricted to the region where *l* is split.
- 3. **Changes across Sentences**, where major changes are required throughout *l* in order to create a fluent split *s*.

We keep only pairs labeled as Type 3, and after filtering out pairs with significant length differences (signaling potential content addition/deletion), we present a second challenge set of 1,798 pairs.

Dataset	Citation	Task	Language(s)	Taxonomy	Size	Input Length	Output Length
ART	(Bhagavatula et al., 2020)	Reasoning	en	5	50k	138	41
BiSECT	(Kim et al., 2021a)	Simplification	en, de, es, fr	5	200k-1M	266-434	224-387
Cochrane	(Devaraj et al., 2021)	Simplification	en	5	3.5k		
CommonGen	(Lin et al., 2020)	Data-to-Text	en	5	70k	80	
Conversational Weather	(Balakrishnan et al., 2019)	Response Generation	en	5	25k	417	315
CrossWOZ	(Zhu et al., 2020)	Response Generation	zh	5	5k		
CS Restaurants	(Dušek and Jurčíček, 2019)	Response Generation	cs	4	3.5k	70	58
DART	(Nan et al., 2021)	Data-to-Text	en	5	60k		
DSTC 10	(Kim et al., 2021b)	Data-to-Text	en	5	20k	1337	95
E2E NLG	(Novikova et al., 2017; Dušek et al., 2020; Dušek et al., 2019)	Data-to-Text	en	5	35k	146	135
FairytaleQA	(Xu et al., 2022)	Question Geneartion	en	5	8.5k	335	15.9
IndoNLG	(Cahyawijaya et al., 2021)	Summarization	id, jv, su	1-3	14k-200k	2021	456
MLB	(Puduppully et al., 2019a)	Data-to-Text	en	5	23k	24665	2580
MLSum	(Scialom et al., 2020)	Summarization	es, de	5	220k-250k	4152	147
Opusparcus	(Creutz, 2018)	Paraphrasing	de, en, fi, fr, ru, sv	4-5	0-35M		
OrangeSum	(Kamal Eddine et al., 2021)	Summarization	fr	5	21k-30k	1984	138
RiSAWOZ	(Quan et al., 2020)	Response Generation	zh	5	10k		
RotoWire En-De	(Wiseman et al., 2017; Hayashi et al., 2019)	Data-to-Text	en, de	5	242		
Schema-Guided Dialog	(Rastogi et al., 2020)	Response Generation	en	5	165k	188	51
SciDuet	(Sun et al., 2021)	Slide Generation	en	5	2k	100	51
SIMPITIKI	(Tonelli et al., 2016)	Simplification	it	4	815		
SportSett	(Thomson et al., 2020)	Data-to-Text	en	5	3.7k	5990	1620
Squad V2	(Rajpurkar et al., 2016)	Question Generation	en	5	120k	768	55
SQuALITY v1.1	(Wang et al., 2022)	Summarization	en	5	2500	5000	227
Surface Realization ST 2020	(Mille et al., 2020)	Data-to-Text	ar, en, es, fr, hi, in ko, ja, pt, ru, zh	3–5	250k	892	126
TaskMaster	(Byrne et al., 2019)	Response Generation	en	5	190k	972	55
ToTTo	(Parikh et al., 2020)	Data-to-Text	en	5	120k	357	33
Turku Hockey	(Kanerva et al., 2019)	Data-to-Text	fi	4	2.7k-6.1k	158	58
Turku Paraphrase	(Kanerva et al., 2021)	Paraphrasing	fi	4	81k-170k	87	47
ViGGo	(Juraska et al., 2019)	Data-to-Text	en	5	5.1k	120	109
WebNLG WikiAuto	(Gardent et al., 2017a,b)	Data-to-Text	en, ru	4–5	14k-35k	169.5	157
+ASSET/TURK/Split&Rephrase	(Jiang et al., 2020; Alva- Manchego et al., 2020; Xu et al., 2016; Zhang et al., 2020)	Simplification	en	5	480k		
WikiCatSum	(Perez-Beltrachini et al., 2019)	Summarization	en	5	48k	43527	256
WikiLingua	(Ladhak et al., 2020)	Summarization	ar, cs, de, en, es, fr, hi, id, it, ja, ko, nl,	3–5	5k-3.8M	1607–4650	159–489
			pt, ru, th, tr, vi, zh			2244.5	200.5
XLSum	(Hasan et al., 2021)	Summarization	om, fr, am, ar, az, bn,	0-5	1.3k-300k	1470–9924	137–614
			cy, en, es, gd, fa, gu, ha, hi, ig, id, ja, ko, ky, mr, my, ne, ps, pcm, pt, pa, m, ru, sr, si, so, sw, ta, te,				
			th, ti, tr, uk, ur, uz,				
			vi, yo, zh-CN, zh-TW			3486.5	237
XSum	(Narayan et al., 2018)	Summarization	en	5	23k	1845	153
XWikis	(Perez-Beltrachini and Lapata, 2021)	Summarization	en, de, fr, cs	4-5	44k-461k	1743	102

Table 3: Detailed information about all the datasets currently supported in GEM. We present the name of the dataset, the paper(s) in which the dataset was introduced, the NLG task it performs, the languages the dataset caters to and their resourcedness taxonomy class, the size of the training set (rounded), and the lengths of input and output.

B.2 FairytaleQA

The original release of FairytaleQA (Xu et al., 2022) used separate files to store the fairytale story content and experts-labeled QA-pairs. It provided baseline benchmarks on both Question Answering and Question Generation tasks. In GEMv2, we re-organize the data to be specifically prepared for the Question Generation task. The original dataset contains 2 answers created by different annotators in the evaluation and test splits, but we only take the first answer into consideration for the Question Generation task. The input for this task would be the concatenation of each answer labeled by human experts and the related story section(s), and the output target would be the corresponding question labeled by human experts.

B.3 MLB Data to Text

We follow the serialization format introduced in (Puduppully and Lapata, 2021) for the linearized_input field. Specifically, we serialize the home team records, the visiting team records, and the player records. We next serialize the records of the innings in chronological order.

B.4 Opusparcus

Compared to the original release of Opusparcus (Creutz, 2018), available through the Language Bank of Finland, ¹² the GEMv2 release contains a few additions to facilitate the use of this resource:

The validation and test sets now come in two versions, the so-called *regular* validation and test sets and the *full* sets. The regular sets only contain

¹²https://www.kielipankki.fi/corpora/
opusparcus/

sentence pairs that qualify as paraphrases. The full sets are the original sets from the original release, which contain all sentence pairs successfully annotated by the annotators, including the sentence pairs that were rejected as paraphrases. The validation sets were called development sets in the original release.

The training sets are orders of magnitudes larger than the validation and test sets. Therefore the training sets have not been annotated manually and the true paraphrase status of each entry is unknown. In the original release, each training set entry is accompanied by an automatically calculated ranking score, which reflects how likely that entry contains a true paraphrase pair. The entries are ordered in the data, best first, worst last. If you use the original release, you need to control yourself how large and how clean a portion of the training data you will use.

In the GEMv2 release, the training sets come in predefined subsets. Using the so-called *quality* parameter, the user can control for the estimated proportion (in percent) of true paraphrases in the retrieved training subset. Allowed quality values range between 60 and 100, in increments of 5 (60, 65, 70, ..., 100). A value of 60 means that 60 % of the sentence pairs in the training set are estimated to be true paraphrases (and the remaining 40 % are not). A higher value produces a smaller but cleaner set. The smaller sets are subsets of the larger sets, such that the quality=95 set is a subset of quality=90, which is a subset of quality=85, and so on. Depending on this parameter, the dataset can fall into all resourcedness categories in Figure 2.

B.5 ROTOWIRE_English-German

We introduce a field linearized_input, which serializes the input table into a string. We follow a serialization format similar to that of Saleh et al. (2019). More specifically, we serialize all the records of the home team followed by that of the visiting team. We next serialize the records of the players of the home team followed by that of the visiting team. We rank the players by points in descending order. In addition, we add information about the relative rank of a player within a team following Puduppully et al. (2019b).

B.6 SciDuet

The original released *SciDuet* (Sun et al., 2021) uses two json files to store paper information and slide information, respectively. In GEMv2, we

merge these two files and reorganize the structure so that each data instance contains the complete input (i.e., paper title/abstract/section headers/section content, as well as slide title) and output (i.e., slide text content). In addition, we introduce a new challenging dataset in GEMv2 by removing slides if their titles match with any section headers from the corresponding paper.

B.7 SIMPITIKI

The original release of SIMPITIKI (Tonelli et al., 2016) includes two xml files, corresponding to the version 1 and version 2 respectively. The second version has better sentence boundaries. However, no training, validation and test splits were officially proposed for both release. In GEM, we randomly and independently split both xml files into training, validation and test sets. Note that version 1 and version 2 have different splits. We also generated challenge sets were some simplification transformations in the test set are not part of the training set and thus unseen in the training phase. Then, as SIMPITIKI leverages data from Wikipedia and the Municipality of Trento corpora, we further propose splits based on the respective data source.

B.8 SportSett Basketball

Similar to MLB Data-to-Text, SportSett also follows the serialization format introduced in (Puduppully and Lapata, 2021) for the linearized_input field. The serialisation starts with current game's information such as date and venue of the game. This is followed with both team's information (linescores) including their next game's information as well. Finally, the players' information (box-scores) is serialised, starting with home team's players and then visiting team's players.

B.9 squad_v2

SQuAD2.0 (Rajpurkar et al., 2016) combines the 100,000 questions in SQuAD1.1 with over 50,000 unanswerable questions written adversarially by crowdworkers to look similar to answerable ones. The original SQuAD2.0 dataset has only training and dev (validation) splits. A new test split is created from the train split and added as part of the squad_v2 dataset.

B.10 Taskmaster-3

According to Byrne et al. (2021), the Taskmaster-3 (also called TicketTalk) dataset consists of 23,789 movie ticketing dialogs, where the customer's goal

is to purchase tickets after deciding on theater, time, movie name, number of tickets, and date, or opt out of the transaction. This collection was created using the "self-dialog" method, i.e., a single, crowd-sourced worker is paid to create a conversation writing turns for both speakers- the customer and the ticketing agent.

B.11 Turku Hockey

To ease the use of the data, in addition to the game-level structuring as used in the original Turku Hockey data release (Kanerva et al., 2019), we provide a simplified event-level structuring. In the event-level generation, the structured input data is linearized to string representation separately for each game event, and the task objective is thus to generate the description separately for each game event directly using the linearized input representation. In comparison, the objective of the game-level generation is to process the structured data for the entire game at once, and generate descriptions for all relevant events. The linearized event inputs are produced using similar approach as described in the original paper.

B.12 Turku Paraphrase

In GEMv2, the Turku Paraphrase data can be loaded with three different configurations, plain, classification, and generation. While the plain configuration models the data similarly to the original release, the two other options directly applies several transformations beneficial for the named task. In *classification* each example is provided using both (text1, text2, label) and (text2, text1, label) ordering, as paraphrase classification does not depend on the order of the given statements. In cases with a directionality annotation in the paraphrase pair, the label is flipped accordingly when creating the additional examples. In generation, on the other hand, the data is pre-processed to include only examples suitable for the paraphrase generation task, therefore discarding, e.g., negative and highly context dependent examples, which does not fit the generation task as such. In addition, the examples with annotated directionality (one statements being more detailed than the other, for instance one mentioning a woman while the other a person), the example is always provided using ordering where the input is more detailed and the output more general in order to prevent model hallucination (model learning to generate facts not present in the input). For more details about the annotated labels and the

directionality, see Kanerva et al. (2020).

B.13 WikiLingua

The original release of WikiLingua (Ladhak et al., 2020) released a dataset of article-summary pairs in 18 languages, but had only created train/val/test splits for 4 language pairs (es-en, tr-en, ru-en, vi-en), for the purposes of crosslingual evaluation. As part of GEMv1, we created train/val/test splits for all 18 languages. To further facilitate building multilingual and crosslingual models for all 18 languages, the GEMv2 release contains the following changes to the GEMv1 release:

In the original WikiLingua release, each document-summary pair in any of the 17 non-English languages has a corresponding parallel document-summary pair in English. A given English document-summary pair can have parallel document-summary pairs in multiple languages. In order to facilitate crosslingual experiments across all language pairs, for the GEMv2 release, we align document-summary pairs across the other 17 languages via English. For example, if a given document-summary pair in English has corresponding parallel pairs in Turkish and Vietnamese, we can then align these to get Turkish-Vietnamese parallel pairs. As a result, in addition to supporting all the functionality in GEMv1, the v2 loader allows the user to specify and load crosslingual data for any language pair in the dataset.

In addition to the original evaluation sets (val and test), we also have sub-sampled versions in order to facilitate faster development cycles. To create the sub-sampled versions, for each evaluation set, we randomly sample 3,000 instances.¹³

We further clean the dataset by removing payloads for thumbnails that were scraped into the document and summary texts and we filter out all instances with a summary length longer than 60% of the input document length. This removes around 5% of the data.

C Contribution Statements

Organizing GEM would not be possible without community contributions and the mutual goal of improving NLG and its evaluation. To give proper credit to all contributors, this section lists the involvements of all co-authors. Besides the detailed list, everyone contributed to discussion sessions,

 $^{^{13}\}mbox{Evaluation}$ sets that have fewer than 3,000 instances were not sub-sampled.

made dataset suggestions, and participated in proof reading the final paper.

Dataset Loaders The new data loaders and associated data cards were created by the following people:

ART: Chandra Bhagavatula, Nico Daheim, Aman Madaan

BiSect: Jenny Chim, Reno Kriz

Conversational Weather: Vipul Raheja, Michael White

CrossWOZ: Qi Zhu

DSTC10: Nico Daheim, Di Jin, Alexandros

Papangelis

FairyTaleQA: Bingsheng Yao

IndoNLG: Bryan Wilie, Samuel Cahyawijaya,

Genta Indra Winata

MLB: Ratish Puduppully

Opusparcus: Mathias Creutz

OrangeSum: Moussa Kamal Eddine

RiSAWOZ: Tianhao Shen, Deyi Xiong, Chaobin

You

RotoWire En-De: Hiroaki Hayashi, Ratish Pudup-

pully

SciDuet: Yufang Hou, Dakuo Wang

SIMPITIKI: Sebastien Montella, Vipul Raheja Split and Rephrase: Cristina Garbacea, Reno Kriz, Li Zhang

SportSett: Craig Thomson, Ashish Upadhyay

Squad V2: Abinaya Mahendiran

SQuALITY: Alex Wang

Surface Realisation ST: Bernd Bohnet, Simon Mille

TaskMaster: Tosin Adewumi *ToTTo (port)*: Abinaya Mahendiran

Turku Hockey: Filip Ginter, Jenna Kanerva *Turku Paraphrase*: Filip Ginter, Jenna Kanerva

ViGGo: Juraj Juraska, Aman Madaan

WikiCatSum: Ronald Cardenas Acosta, Laura

Perez-Beltrachini

WikiLingua (port): Jenny Chim, Faisal Ladhak XLSum: Abhik Bhattacharjee, Tahmid Hasan, Rifat

Shahriyar

XSum (port): Abinaya Mahendiran

XWikis: Ronald Cardenas Acosta, Laura Perez-

Beltrachini

Lewis Tunstall designed and implemented the infrastructure to host GEMv2 on the Hugging Face Hub. Sebastian Gehrmann addressed the remaining loader issues and ported the remaining GEMv1 datasets. Anna Shvets developed dataset-agnostic

bias detection filters. Simon Mille coordinated progress during the hackathon.

Documentation The updated tutorials for using GEM and adding new data loaders were developed and tested by Jenny Chim, Paul Pu Liang, and Anna Shvets.

Data Cards The questions in the revised data card template were created during sessions led by Mahima Pushkarna with the help of Yacine Jernite, Angelina McMillan-Major, Nishant Subramani, Pawan Sasanka Ammanamanchi, and Sebastian Gehrmann. The collection tool was implemented by Yacine Jernite and Sebastian Gehrmann. The data card rendering tool was developed by Vivian Tsai and Mahima Pushkarna.

Human Evaluation The human evaluation working group is led by João Sedoc. Its members include Jenny Chim, Elizabeth Clark, Daniel Deutsch, Kaustubh Dhole, Khyathi Raghavi Chandu, Sebastian Gehrmann, Yufang Hou, Yixin Liu, Saad Mahamood, Simon Mille, Vitaly Nikolaev, Salomey Osei, Dragomir Radev, Yisi Sang, and Alex Wang.

Metrics The metrics library, originally developed for GEMv1, was extended by Jordan Clive, Nico Daheim, Daniel Deutsch, Ondrej Dusek, Sebastian Gehrmann, Aman Madaan, Joshua Maynez, Vikas Raunak, Leonardo F. R. Ribeiro, and Anna Shvets.

Paper Writing and Analyses Sebastian Gehrmann led the writing of the paper. Abinaya Mahendiran and Jekaterina Novikova contributed analyses that were used to create Figure 2 and Table 3.

Submission Infrastructure Lewis Tunstall led the development of the submission infrastructure. Hendrik Strobelt led the extension of the result visualization tool to ensure compatibility with the new submission system.

Baselines Additional baseline results were provided by Tosin Adewumi, Mihir Sanjay Kale, Joshua Maynez, and Leonardo F. R. Ribeiro.