Contents lists available at ScienceDirect

Information Sciences

journal homepage: www.elsevier.com/locate/ins

Extracting tactics learned from self-play in general games

Dennis J.N.J. Soemers ^{a,*}, Spyridon Samothrakis ^b, Éric Piette ^a, Matthew Stephenson ^a

^a Maastricht University, Department of Advanced Computing Sciences, Paul-Henri Spaaklaan 1, 6229 EN Maastricht, the Netherlands ^b University of Essex, Institute for Analytics and Data Science, Wivenhoe Park, Colchester CO4 3SQ, UK

ARTICLE INFO

Article history: Received 26 July 2022 Received in revised form 26 December 2022 Accepted 28 December 2022 Available online 30 December 2022

Keywords: Games Feature selection Decision trees Explainable AI

ABSTRACT

Local, spatial state-action features can be used to effectively train linear policies from selfplay in a wide variety of board games. Such policies can play games directly, or be used to bias tree search agents. However, the resulting feature sets can be large, with a significant amount of overlap and redundancies between features. This is a problem for two reasons. Firstly, large feature sets can be computationally expensive, which reduces the playing strength of agents based on them. Secondly, redundancies and correlations between features impair the ability for humans to analyse, interpret, or understand tactics learned by the policies. We look towards decision trees for their ability to perform feature selection, and serve as interpretable models. Previous work on distilling policies into decision trees uses states as inputs, and distributions over the complete action space as outputs. In contrast, we propose and evaluate a variety of decision tree types, which take state-action pairs as inputs, and provide various different types of outputs on a per-action basis. An empirical evaluation over 43 different board games is presented, and two of those games are used as case studies where we attempt to interpret the discovered features. © 2022 The Author(s). Published by Elsevier Inc. This is an open access article under the CC

BY license (http://creativecommons.org/licenses/by/4.0/).

1. Introduction

Machine learning techniques have been shown to be capable of producing superhuman game playing agents for a variety of games, but identifying the key, basic tactics in an explicit *white-box* format for general games remains a challenge. State-of-the-art results in terms of game playing strength [1,2] are, in recent years, essentially always obtained using Deep Neural Networks (DNNs) [3] as function approximators for policies and/or value functions [4]. Such approaches based on deep learning require significant computational resources [5,6] even for just a single game, which makes their use prohibitive for research projects that require scaling up to orders of 1000 or more different games [7,8]. Additionally, despite numerous efforts, the interpretability of DNNs remains a concern [9]. Explaining game playing agents is crucial if one is interested in using these agents as teaching aids, rather than black-box adversaries.

As a less computationally intensive alternative, simple linear functions of state-action features have been proposed [10]. Fig. 1 provides some intuition for what such state-action features look like and what they may encode. This approach generally does not lead to state-of-the-art or superhuman playing strength, but can allow for meaningful policies to be trained in a wide variety of games in relatively short amounts of time—for example, by using only 100 or 200 games of self-play [11,12], in contrast to the many millions typically used for deep learning.

* Corresponding author. E-mail address: dennis.soemers@maastrichtuniversity.nl (D.J.N.J. Soemers).

https://doi.org/10.1016/j.ins.2022.12.080

0020-0255/ \odot 2022 The Author(s). Published by Elsevier Inc.

This is an open access article under the CC BY license (http://creativecommons.org/licenses/by/4.0/).







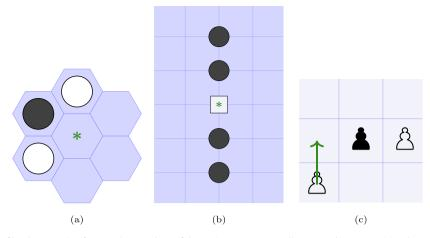


Fig. 1. Three examples of local state-action features that may be useful in various games. A small square indicates a position that must be empty. Uncovered sites are drawn for ease of interpretation, but play no role in the feature; they may be empty or non-empty or even not exist at all. (a) This feature matches actions that either complete or break a "bridge" of white pieces, depending on which player is the player to move. (b) This feature matches actions that either complete or break a line of five black pieces. (c) This feature matches actions that move the bottom-left white pawn in such a way that the black pawn becomes flanked by two white pawns.

The set of features discovered and used by these training processes [11] often contain many strongly correlated or otherwise redundant features, leading to two issues. Firstly, this can negatively affect the playing strength of the resulting agents [11], because greater numbers of features are associated with greater computational costs, which reduces the space explored by search algorithms such as Monte-Carlo tree search (MCTS) [13]. Secondly, strong correlations between features, and presence of redundant features, can hamper explainability and interpretability. This is the case in particular when directly inspecting the trained weights of a linear model without accounting for such correlations [14,15], but also when using more advanced methods, such as permute-and-predict methods, for estimating feature importance [16]. Because our set of features grows dynamically during the training process (as discussed in SubSection 2.4), and training from self-play inherently leads to a non-stationary data stream, correlations and dependencies between features can change over time. Some features may not be redundant initially, but become redundant later on in a training process, or vice versa. This reduces the likelihood that online approaches such as ℓ_1 regularisation [17] can effectively identify and ignore redundant features.

This paper explores how to address these two issues and extract meaningful, understandable, and explainable tactics after training such linear models via self-play, by distilling them into a variety of decision or regression trees. Such trees will ideally select a relatively small number of key features to represent relevant tactics for any game under consideration. We find that previous decision tree models for policies are problematic in domains with large and variable action spaces. Therefore, the primary focus of this paper is on proposing and evaluating different ways in which the outputs of decision trees can be represented. Note that, in terms of explainability, the primary interest is in providing useful but basic tactics for beginners, which could, for instance, be included in automatically-generated manuals for new (possibly procedurally-generated) or otherwise unknown games [18]. Automatically generating insights into basic tactics for games may also be interesting to aid game designers, and can also be used to gain a deeper, more explicit understanding of what our algorithms manage (or fail) to learn.

The remainder of this paper is structured as follows. Section 2 provides background information on work that this paper directly builds on, as well as other related work. A discussion of various ways in which different features can have strong correlations or other dependencies is provided in Section 3. Several different types of decision trees, with state-action features as inputs and various different output representations, are proposed and discussed in Section 4. Section 5 describes an evaluation of the proposed techniques, and Section 6 finally concludes the paper.

2. Background

This section discusses related work on explainability in reinforcement learning in games, and it provides background information on the considered problem setting and the training processes used to generate the initial sets of features and policies. These policies are the ones that are subsequently distilled into smaller, more interpretable policies with smaller sets of features in the remainder of the paper.

2.1. Related work on explainability in reinforcement learning and games

In related work on explainability in games, and reinforcement learning (RL) more generally, there is often a focus on (1) *local* explanations, which are explanations on a per-state basis, (2) explaining value functions, and/or (3) explaining policies

in domains with fixed, and relatively small, avatar-centric action spaces. For example, Lin et al. [19] focus on generating contrastive explanations for a model's preference for one action over another for specific states. Baier and Kaisers [20,21] consider the problem of explaining individual decisions made by tree search algorithms such as MCTS, and Silva et al. [22] generate counterfactual justifications for decisions made by an adversarial tree search for Curling. Pálsson and Björnsson [23] generate visualisations of the most important parts of the state representation for the predictions made by a value function on a per-state basis in the game of Breakthrough, and Hilton et al. [24] similarly visualise important parts of the state for policies and value functions in the CoinRun environment. In contrast, the aim in this paper is to extract general, simple tactics that can be explained to humans for general use throughout an entire game (or substantial portions thereof).

Coppens et al. [25,26] and Deproost [27] distil trained policies into various forms of decision trees and rules, which can lead to local (state-specific) as well as global (game-wide) explanations of policies. These were evaluated in environments such as the Mario Al benchmark, Ms. Pacman, and Enduro. Other commonly-used environments in work on explainable RL are CoinRun [24], Lunar Lander, Cart Pole, and Mountain Car [28,19]. These are all environments with fixed and relatively small action spaces, where actions can easily be labelled and understood when used as outputs for a classifier. These are often actions such as "left," "right," and "jump," which are typically used to control a single avatar. In contrast, this paper considers (board) games with significantly larger action spaces, where the subsets of the action space that are legal can also vary from state to state. Previous approaches, where all possibly unique actions are enumerated as potential target classes for a classifier, quickly lead to decision trees or rules that become difficult to understand when they have to distinguish between hundreds or thousands of distinct target classes.

McGrath et al. [29] describe an extensive analysis of the state-of-the-art Chess engine of AlphaZero, attempting to gain insight into which concepts it learns, and when it does so throughout its training process. The majority of this analysis assumes that deep, expert human knowledge is already explicitly available (to actively probe the network during training for such concepts), and relies on massive amounts of self-play data for a single game. Neither of these are assumed to be available in this paper. Interestingly, their analysis suggests that AlphaZero tends to learn tactical skills before it learns positional skills. This may be an artefact of how the training process (based on the use of tree search in self-play) works, or it may be an indication that learning local tactics is inherently easier than, or a prerequisite for, learning global strategies. This intuition is one of the reasons that, given the assumed computational constraints and requirements for extremely short training runs in this paper, the focus is placed on learning policies based on local patterns, rather than functions such as state-value functions, which operate on a more global level.

2.2. Markov decision processes

This paper uses the standard formalism of Markov decision processes (MDPs), as commonly used in RL [4] to formalise the problem setting. An MDP is defined by a set of states \mathscr{S} , a set of actions \mathscr{A} , an initial state $s_0 \in \mathscr{S}$, and dynamics \mathscr{P} such that $\mathscr{P}(s', r|s, a)$ denotes the probability of transitioning into a successor state $s' \in \mathscr{S}$ and obtaining a real-valued reward r, when selecting an action $a \in \mathscr{A}$ from a current state $s \in \mathscr{S}$. The set of legal actions may be restricted depending on the current state, and $\mathscr{A}(s) \subseteq \mathscr{A}$ is used to denote the actions that are legal in a state s. The behaviour of an agent is described as a policy π , such that $0 \leq \pi(s, a) \leq 1$ denotes the probability that the agent selects an action $a \in \mathscr{A}$ when it is in a state s, and $\sum_{a \in \mathscr{A}(s)} \pi(s, a) = 1$.

Note that the standard MDP formalism applies to a single agent, but the games considered in this paper are actually environments with multiple (typically 2) agents, who often have opposing objectives. This is important to take into account when designing self-play training algorithms to train policies π , but in this paper it is assumed that such policies have already been trained [11]. Given this assumption, it is safe to use the standard MDP formalism throughout this paper, implicitly assuming that any influence of other agents has already been absorbed into the dynamics \mathcal{P} .

2.3. Spatial state-action features

In previous work [10], we proposed a formalisation for *spatial state-action features* that allows for applicability to a wide variety of (board) games. Essentially any game that involves 2-dimensional, discrete areas, with spatial semantics having some degree of relevance to gameplay, is supported. For any given state-action pair (s, a), where *s* denotes a game state and *a* an action that is legal in *s*, such a feature tests whether a certain pattern (or configuration) of requirements in the local area around the action *a* matches in the state *s*. For example, a feature can test whether the destination of a move is next to a friendly or enemy piece, whether it moves away from a position next to the edge of the board, or any other combination of one or more such conditions for one or more positions specified relative to positions affected by *a*. Several examples are depicted in Fig. 1.

2.4. Feature discovery and policy training

In previous work on the use of patterns in games such as Go, it is relatively common to exhaustively enumerate all patterns of a given size (e.g., all 3×3 patterns centred on the intersection under consideration) [30–34]. When considering

games with arbitrary board geometries [35] or significantly greater numbers of types of distinct pieces than in Go (e.g., twelve in Chess versus two in Go), it is no longer feasible to exhaustively generate all such patterns even for a small size.

For this reason, an approach is used where the discovery of new features and the training of policies using those features are intertwined in a self-play training process [11]. This starts with a smaller set of simple *atomic* features, and new features are iteratively constructed by combining existing features (or rotated or reflected instances of them) into more complex, compound patterns [11]. This process is depicted in Fig. 2. The atomic features that the process starts with are features that only have a single requirement for the game state data, in addition to any requirements they may have for action data. For example, an atomic feature may require a single site (relative to some reference point) to be occupied by a white stone.

Given a (dynamically growing) set of features, a parameterised policy π_{θ} is trained from self-play by learning a vector of parameters $\theta = [\theta_0, \theta_1, \dots, \theta_{n-1}]$. Such a vector contains one parameter (or weight) θ_i for every feature ϕ_i in a set of n features. Whenever new features are discovered and added to the set during a training process, new parameters—initialised to a value of 0—are appended to the parameter vector. Features $\phi_i : \mathscr{S} \times \mathscr{A}(s) \to \{0, 1\}$ are binary features that take values of either $\phi_i(s, a) = 0$ or $\phi_i(s, a) = 1$ for any input state-action pair (s, a). A boldface $\phi(s, a) = [\phi_0(s, a), \phi_1(s, a), \dots, \phi_{n-1}(s, a)]$ is used to denote a vector of such feature values for a state-action pair (s, a). The dot product between a feature vector and a trained parameter vector produces a logit $z_{\theta}(s, a) = \theta^{\top} \phi(s, a)$. For any given state s, the probabilities $\pi_{\theta}(s, a)$ of all the legal actions $a \in \mathscr{A}(s)$ of the policy are then computed by a softmax over the logits, as in Eq. 1:

$$\pi_{\theta}(s,a) = \frac{\exp\left(z_{\theta}(s,a)\right)}{\sum_{a' \in \mathscr{A}(s)} \exp\left(z_{\theta}(s,a')\right)} \tag{1}$$

The policies considered in this paper—which are to be distilled into decision trees—were trained in a similar way as the policies in AlphaZero [2], which means that they were trained using a cross-entropy loss to mimic the behaviour of a searchbased agent. This may be viewed as a form of multinomial logistic regression, albeit with a non-stationary target distribution, the performance of which is meant to improve in terms of playing strength as training progresses. For further details on the setup of the self-play training processes used to train initial policies for the experiments in this paper, we refer to our earlier work [10].

3. Feature dependencies

Sets of features constructed and used as described in SubSection 2.4 frequently contain many subsets of features with strong correlations or dependencies between each other. This can be considered problematic for two reasons. Firstly, if there are many redundancies in the set of features, computing policies may be slower than necessary, which harms the playing strength of tree search algorithms guided by such a policy [11]. Secondly, understanding, interpreting, or analysing the importance of features based on their trained weights becomes error-prone when features are not mutually independent [14–16]. In this section, three different ways in which (strong) dependencies between features may exist are distinguished.

3.1. Game-agnostic dependencies

For some pairs of features ϕ_i and ϕ_j , $i \neq j$, we have that one of them being (in) active by definition-regardless of which game is being played-implies the other also being (in) active, i.e. $(\phi_i(s, a) = 0) \Rightarrow (\phi_j(s, a) = 0)$ or $(\phi_i(s, a) = 1) \Rightarrow (\phi_j(s, a) = 1)$. Consider, for example, the different features depicted in Fig. 2. By definition, whenever a feature that was constructed by combining a pair of other features is active, its constituents must also be active. Conversely, whenever a simpler feature is not active, any compound feature with the simpler feature as a constituent also cannot be active. Note that these are just examples: there may also be similar implications between features that are not each other's constituents. For example, if a feature that requires at least one friendly adjacent piece is active, this automatically implies that another feature that requires at least one non-empty adjacent position must also be active.

3.2. Emergent dependencies from game rules

Some pairs of features ϕ_i and ϕ_j , $i \neq j$, may have strong correlations or implications between each other only in certain games, as a result of such a game's rules. For example, in the game of Chess, pawns are only allowed to move diagonally if that results in the capture of an opposing piece. Hence, in this game, a feature that matches diagonal pawn moves correlates perfectly with a feature that matches diagonal pawn moves towards an enemy piece. This is depicted in Fig. 3. Different games may also allow pawns to move diagonally towards empty positions, and in such games these two features would no longer be equivalent. Breakthrough is an example of such a game. These features would still have a strong dependency as described in the previous subsection, but may not correlate perfectly in all games.

A related issue is that some features have extremely low or high marginal probabilities of being active, and are therefore uninformative, as a result of a game's rules. For example, in the game of Tic-Tac-Toe, features that require the destination of an action to be empty are always active, because this is also a requirement for moves to be legal in this game. Similarly, a

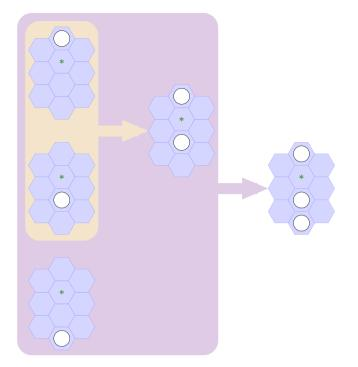


Fig. 2. Example of how new features are generated by combining instances of existing features. On the left-hand side, we start with three instances of atomic features. The top and middle instances are first combined into a new feature that matches actions that place a stone in between two white stones. This more complex feature is subsequently combined again with another feature, finally resulting in a feature that matches actions that complete or break a line of four white stones.

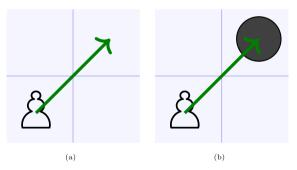


Fig. 3. Two example features that may or may not be equivalent depending on the game they are used in. Both encode, for grids of square cells, a diagonal move by a white pawn, but (b) has the additional restriction that the destination must be occupied by a black piece (of any type, indicated by a circle).

feature that requires the destination of an action to be within two steps of an edge of the board is always active, because this game is played on a grid of 3×3 cells.

3.3. Emergent dependencies from policies

Finally, there can be dependencies between features that are not necessarily due to the particular game being played, but rather due to the policies used to play them. By design, the self-play approaches used to generate experience for feature discovery and weight training [1,11] have some degree of exploration—for diversity in generated experience—but also a clear bias towards selecting actions that are considered to be strong by the agent used in self-play. This causes the distribution of states that are experienced—and therefore also legal actions that are observed—to be highly non-uniform. This can result in

certain pairs of features very frequently or very rarely co-occurring *in practice*, even if perhaps they would not when observing gameplay from different agents.

Consider, for example, the game of Tic-Tac-Toe, in which players take turns placing pieces on a 3×3 grid, and the first player to complete a line of three wins. MCTS-based players almost always open the game by playing in the centre of the board.¹ This causes certain features (see Fig. 4) to have very high or low marginal probabilities of matching any legal actions in the first turn of the second player, which could be different if other openings were observed more frequently. These high or low marginal probabilities also lead to high or low co-occurrences with other features that may be less affected by the different openings.

3.4. Discussion

The three previous subsections described various types of dependencies between features. Each of these can lead to situations where the probabilities of being (in) active for some features can be predicted with high (sometimes perfect) accuracy based on the activity of other features. This can lead to redundancies in sets of features, where some are "unnecessary" in the presence of others. In terms of computational costs, this is not a major issue in the case of game-agnostic dependencies (SubSection 3.1), because pattern matching is performed using the highly efficient "SPatterNet" approach [10], which already leverages such relations to speed up pattern matching. More specifically, this is a technique that aims to optimise the order in which propositions are evaluated for pattern matching with a larger set of features, and in this process it can automatically account for the game-agnostic relations as listed in Table 1. However, the other types of dependencies cannot be accounted for without domain knowledge of the particular game being played or the agents that are playing, which means that redundancies due to these other types are harmful in terms of computational efficiency.

In terms of understanding or explaining policies, it is also important to keep these dependencies in mind. The single weight of an individual feature, without accounting for features that are likely to co-occur or likely *not* to co-occur, does not necessarily give a good idea of the strength of actions for which that feature matches. Furthermore, especially in the case of perfect correlations, there can be different features that provide equally valid explanations in theory, but where some may be subjectively viewed as more representative than others. For example, the two features depicted in Fig. 3 could form equally valid explanations for the idea that using a pawn to capture an enemy is a strong (or weak) move in Chess, but we imagine that humans may prefer the rightmost feature since it more explicitly also visualises the enemy piece.

4. Decision trees of state-action features


Since decision trees are generally considered to be inherently interpretable models [15,9], and can also be used to select the most important features [36], we look towards them for feature selection (with the ultimate goal of reducing computational overhead whilst preserving strong policies) as well as the extraction of explainable tactics.

4.1. Decision tree structures

When using function approximators for policy training in games or RL, it is customary for these functions (often neural networks) to take a representation of a state *s* as input, and produce one logit z(s, a) as output for every action *a* that may possibly be legal in *any* state *s* [4]. Resulting vectors of logits are transformed into discrete probability distributions over the actions by applying a softmax (plus invalid action masking [37] in games where some actions are sometimes illegal). When such policies are subsequently distilled into decision trees or rules for explainability, these are typically trained as classifiers that again use representations of states *s* as input (splitting on features of states), and produce probability distributions over all actions (which must all be explicitly enumerated as potential target classes) as outputs [25–27]. An example of what such a decision tree could look like is depicted in Fig. 5. In the example case of Tic-Tac-Toe, every leaf node outputs a probability distribution over nine possible actions (some of which may be illegal depending on the input game state *s*). In more complex games such as Chess or Shogi, the output distributions would have to be defined for thousands of different elements [2].

The input and output structures for the original (linear) policies considered in this paper are different, since they take a representation of a state-action pair (s, a) as input, and produce only a single logit for that same (s, a) pair as output. Hence, the most straightforward way to distil such a policy into a decision tree would be to build a *regression* tree that takes representations of state-action pairs as input (splitting on state-action features), and produces individual logits as outputs. An example of such a tree is depicted in Fig. 6. This approach, as well as three other proposed variants of decision trees (*multiclass state-action classification trees, best-action classification trees, and imbalanced best-action classification trees*), are discussed next.

¹ Players based on algorithms such as $\alpha\beta$ -search are more likely to also open in one of the corners, but MCTS tends to have a preference for the centre of the board because this has a greater probability of leading to wins against random players.



(a) This feature matches ac- (b) This feature matches ac- (c) This feature matches ac-

tions diagonally adjacent to a tions orthogonally adjacent to tions at two orthogonal steps $\left(\frac{1}{2} \right) = \left(\frac{1}{2} \right) \left(\frac$

white stone. a white stone. from a white stone.

Fig. 4. MCTS-based players have a strong tendency to open games of Tic-Tac-Toe in the centre of the board. Therefore, it is highly likely for every action available in the first turn of the second player to match either the feature depicted in (a) or the one in (b). If the first player opens in a corner, the second player also has legal moves in their first turn that match the feature depicted in (c), but this is rarely observed in self-play between MCTS agents.

Table 1

Game-agnostic relations between propositions in features that the SPatterNet approach [10] for pattern matching can automatically account for. Propositions *a* in the left column, when true, always imply the matching propositions in the right column. In every proposition, *x* denotes a site (i.e., a cell or an intersection of a game board). Redundancies in feature sets due to these relations are therefore not harmful in terms of computational efficiency. Table reproduced from [10].

Proposition a	Propositions proven by a		
x is empty	x is empty		
	x is not owned by p (for any $p > 0$)		
	x is not piece i (for any $i > 0$)		
x is not empty	x is not empty		
x is owned by p	x is owned by p		
	x is not piece <i>i</i> (for any <i>i</i> not owned by <i>p</i>)		
	x is piece <i>i</i> (if <i>i</i> is the sole type owned by <i>p</i>)		
	x is not empty		
x is not owned by p	x is not owned by p		
	x is not piece i (for any i owned by p)		
x is piece i	x is piece i		
	x is not empty		
	x is not piece j (for any $j \neq i$)		
	x is owned by p (where p is the owner of i)		
	x is not owned by p (for any p that does not own i)		
x is not piece i	x is not piece i		
	x is not owned by p (if i is the sole type owned by p)		

4.1.1. Logit regression trees

In terms of raw playing strength, regression trees that output logits—exactly as our original policies do—may be expected to have the highest potential performance. Such a *logit regression tree* is at least as expressive as a linear policy is, and—in contrast to some of the other structures described below—does not involve any additional approximations or simplifications. In fact, such a tree could even be *more* expressive than a linear policy, because decision trees are non-linear functions of their input features.

In terms of explainability, we argue that single-logit outputs could be problematic. Every individual feature used in branching points, as well as the entire path from root to leaf node, could be considered interpretable, but the logit output itself would be difficult to understand. In isolation, a logit value z(s, a) does not have any meaning. A logit z(s, a) only gains some meaning when it is compared to another logit z(s, a') for a different action $a' \neq a$ that is legal in the same state *s*, and even then the exact relationship is somewhat difficult to understand. The exact relationship is that the ratio of probabilities assigned to two actions by a policy π is given by the ratio of the exponentials of their logits:

$$\frac{\pi(s,a)}{\pi(s,a')} = \frac{\exp(z(s,a))}{\sum_{b \in \mathscr{A}(s)} \exp(z(s,b))} \times \frac{\sum_{b \in \mathscr{A}(s)} \exp(z(s,b))}{\exp(z(s,a'))} = \frac{\exp(z(s,a))}{\exp(z(s,a'))}$$
(2)

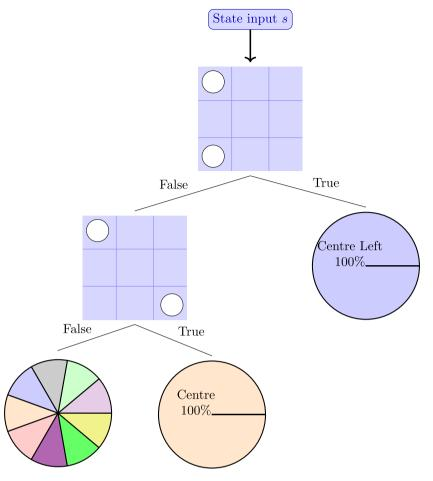


Fig. 5. Example of a handcrafted policy for Tic-Tac-Toe, modelled as a decision tree that takes states as inputs and produces probability distributions over all possible actions as outputs. This decision tree can recognise two particular cases of winning actions for the white player, but otherwise recommends a uniform distribution over all actions.

This relationship is arguably not nearly as easy to interpret as the direct probabilities assigned to *all* actions at once by classifier trees that take states as inputs and enumerate all actions (in domains with small and fixed action spaces) as potential target classes.

4.1.2. Multiclass state-action classification trees

While the logit outputs z(s, a) for state-action pairs (s, a) discussed above can be informative for a software agent, they may be difficult for humans to interpret. If the goal is to help humans easily recognise actions that are likely to be weak or strong in general based on local patterns around such actions, it may be more helpful for a decision tree to be trained to explicitly provide outputs that can be directly interpreted as such qualitative estimates of action quality. Following this intuition, we propose to train a decision tree that takes state-action pairs (s, a) as input, and as output classifies that action in that state as belonging to one out of a small selection of classes, each of which provides a qualitative judgement of action quality. More specifically, the following three classes are used in the implementation and experiments discussed in this paper, but different partitions would also be possible:

- 1. Bottom 25%: label assigned to actions *a* that are predicted to be among the worst 25% of legal actions $\mathscr{A}(s)$ in the state *s*.
- 2. *IQR*: label assigned to actions *a* that are predicted to be in the interquartile range (better than bottom 25%, but worse than top 25%) of legal actions $\mathscr{A}(s)$ in the state *s*.
- 3. Top 25%: label assigned to actions *a* that are predicted to be among the best 25% of legal actions $\mathscr{A}(s)$ in the state *s*.

Fig. 7 depicts an example of such a tree.

In comparison to logit regression trees, multiclass state-action classification trees involve an additional level of approximation in the sense that larger collections of inputs that would have distinct outputs in a logit regression tree are grouped

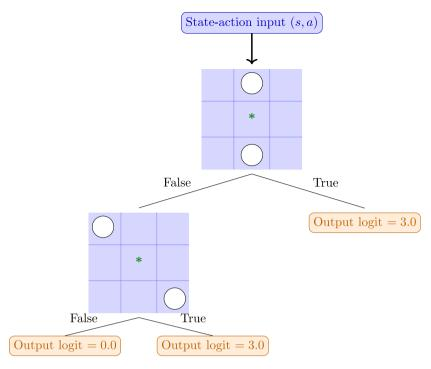


Fig. 6. Example logit regression tree for a handcrafted policy for Tic-Tac-Toe, modelled as a regression tree that takes state-action pairs (s, a) as inputs and produces a single logit for such a pair as output. This regression tree can detect actions that complete any (assuming local rotations and reflections of features are used, which we do) orthogonal or diagonal line by placing the third stone in the middle of such a line, and assigns logit values of 3.0 to such actions. Any other action is assigned a logit value of 0.0. These outputs are meaningless on their own, but in combination with logits for other legal actions can easily be transformed into probabilities by a computer program.

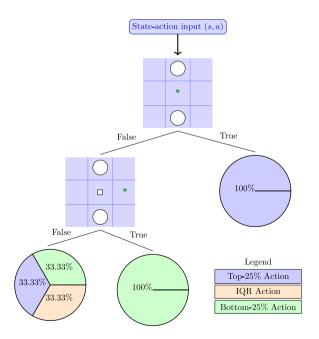


Fig. 7. Example multiclass classification tree for a handcrafted policy for Tic-Tac-Toe, modelled as a decision tree that takes state-action pairs (s, a) as inputs and produces a single classification for such a pair as output. This tree can recognise some winning actions (assuming this is a policy for the white player), classifying those actions as being likely top-25% actions. It can also recognise some cases where winning actions are possible but not picked (actions placing next to an empty cell in between two white pieces), and classifies those as being likely bottom-25% actions. Any other cases are classified as being equally likely to belong to any of the three possible classes.

together and assigned identical target labels for this type of classification tree. This may be expected to lead to a lower level of playing strength when used to control a policy, but the output representation is arguably easier to interpret.

4.1.3. Best-action classification trees

One potential issue with multiclass state-action classification trees as described above is that there is a natural ordering of the output classes (i.e., *Top* 25% > IQR > Bottom 25%), but neither the model nor the decision tree induction algorithm account for this in any way. For example, it is possible for a tree to predict equal probabilities of 0.5 for the *Bottom* 25% and *Top* 25% classes for a given input pair (*s*, *a*), with a probability of 0.0 for the *IQR* class. This is not strictly wrong: it is very well possible that certain patterns correlate strongly with both weak and strong actions, whilst not correlating strongly with "average" actions. However, it may be considered undesirable for the purpose of generating explanations of tactics, since such an output distribution does not give any clear, actionable recommendations. There are techniques to account for ordinal classes, but they work by transforming a single *k*-class classification problem into *k* – 1 separate binary classification problems [38]. This would result in a collection of multiple different decision trees, which would also hamper interpretability.

To avoid the potential for confusion discussed above, we propose to further simplify the output space by training a classifier that outputs a single probability estimate for any given (s, a) input pair. This can be viewed as a binary classification problem, with "positive" and "negative" classes. The first two types of target labels that were considered, but found to be problematic, are:

- 1. Best-action indicator, i.e. a target class of 1 if and only if $\pi(s, a) = \max_{a'} \pi(s, a')$, and 0 otherwise. The core issue with this is that the trained policies π are expected to be imperfect, and these target labels punish actions a' with probabilities $\pi(s, a')$ close to (but not equal to) the maximum too harshly: they are treated as being equal to the worst actions.
- 2. Probability of playing, i.e. a "soft" target class simply equal to $\pi(s, a)$. The core issue with this target label is that it is highly sensitive to the number of legal actions in a state *s*: the best action in a state with many legal actions may have a lower value $\pi(s, a)$ than a weak action in a different state with few legal actions.

Finally, as a target label that does not suffer from either of the issues described above, we propose to use $\frac{\pi(s,a)}{\max_{a'}\pi(s,a')}$ as the target label for an input pair (s, a). The outputs of such a model may intuitively be interpreted as estimators of the (unnormalised, since they need not add up to 1) probabilities of actions to be the best action in their state. This is somewhat similar to the logit regression tree outputs, but the main difference is that these outputs are on a linear scale, rather than the exponential scale on which logits should be interpreted. Fig. 8 depicts a handcrafted example of this type of tree.

4.1.4. Imbalanced best-action classification trees

As a final type of decision tree, we consider one that uses the same target labels as described in 4.1.3, but where every branch for cases where a feature evaluates to true is forced to immediately lead to a leaf node. Only branches followed when tested features evaluate to false can lead to new decision nodes. This special structure means that the decision tree may be read as a chain of *if-then-else-if* rules. These are arguably even easier to interpret than more balanced decision trees, because a human can forget about previous features when navigating down the tree (or list of rules) to "simulate" the decision tree's process; as soon as one feature evaluates to true, it is guaranteed to immediately produce an output for that input. The example decision tree depicted in Fig. 8 would have qualified as this type of tree if the "True" branch from the root node directly led to a single leaf.

4.2. Training classification and regression trees

Classification and regression trees are trained using the customary top-down tree induction strategy which, at each branching point, greedily selects whichever feature maximises some notion of information gain when used to split on [39]. The self-play training process used to train our initial policies [10] collects game states *s* encountered during self-play between MCTS-based players in an experience buffer. These game states, extracted from the experience buffer at the end of the training process, as well as the fully trained (linear) policy π_{θ} , are used to construct the training data set for the decision trees.

Let \mathscr{D} denote a dataset of all state-action pairs (s, a) that can reach a node in a decision tree. For example, in the case of a root node, this would simply be the set of all possible (s, a) pairs such that $a \in \mathscr{A}(s)$ is a legal action in s, and s is one of the game states extracted from the experience buffer. In the case of a node deeper than the root node, this set would be reduced to only contain those (s, a) pairs that would lead to the node under consideration, based on the feature vectors $\phi(s, a)$ and the tests performed in earlier nodes of the decision tree. Let ϕ_i be a candidate feature under consideration to be split on for a new split in the tree. Let $\mathscr{D}_{\phi_i}^T \subseteq \mathscr{D}$ denote the subset of data that would follow the branch for $\phi_i(s, a) = 1$, and $\mathscr{D}_{\phi_i}^F \subseteq \mathscr{D}$ the remaining subset for the case where $\phi_i(s, a) = 0$. The following subsections describe the splitting criteria used for the various types of decision trees proposed in this paper. For all types of decision trees, splits that result in either one of the branches representing $k \leq 5$ state-action pairs are prohibited, and splits that do not provide any improvement whatsoever with respect to the splitting criterion in comparison to the current (unsplit) node are also prohibited.

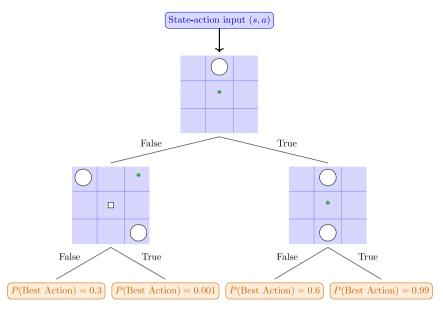


Fig. 8. Example best-action classification tree for a handcrafted Tic-Tac-Toe policy, modelled as a binary classification tree that takes state-action pairs (*s*, *a*) as inputs, and produces probability estimates of *a* being a "best action" in *s* as outputs.

4.2.1. Training logit regression trees

The splitting criterion used for logit regression trees is to select features that lead to a minimal sum of squared errors between the target logits $z(s, a) = \theta^{\top} \phi(s, a)$ and the logits predicted by the regression tree. It is assumed that a leaf node of a logit regression tree simply predicts the mean of the target logits z(s, a) for all (s, a) pairs in the dataset that leads to that leaf. With some abuse of notation, let $\overline{z}(\mathscr{D})$ denote the mean of all the z(s, a) values for all (s, a) pairs in a dataset \mathscr{D} . The sum of squared errors resulting from a split on a candidate feature ϕ_i is given by Eq. 3:

$$SSE(\mathscr{D},\phi_i) = \sum_{(s,a)\in\mathscr{P}_{\phi_i}^T} \left(z(s,a) - \bar{z}(\mathscr{D}_{\phi_i}^T) \right)^2 + \sum_{(s,a)\in\mathscr{P}_{\phi_i}^F} \left(z(s,a) - \bar{z}(\mathscr{D}_{\phi_i}^F) \right)^2$$
(3)

4.2.2. Training multiclass state-action classification trees

As described in SubsubSection 4.1.2, every state-action pair (s, a) is assigned one class $c(s, a) \in \mathscr{C}$ as target label, where in this paper a set of three possible classes $\mathscr{C} = \{Bottom 25\%, IQR, Top 25\%\}$ is used. Let $0 \leq P(c'|\mathscr{D}) \leq 1$ denote the proportion of state-action pairs (s, a) in a dataset \mathscr{D} such that c(s, a) = c'. Let $|\mathscr{D}|$ denote the cardinality of a dataset \mathscr{D} , i.e. the number of state-action pairs it contains. Let $H(\mathscr{D}) = -\sum_{c' \in \mathscr{C}} P(c', \mathscr{D}) \log_2(P(c', \mathscr{D}))$ denote the entropy of a dataset \mathscr{D} . The feature ϕ_i used for splitting is the one that maximises information gain, which is computed as in Eq. 4:

$$IG(\mathscr{D},\phi_i) = H(\mathscr{D}) - \frac{|\mathscr{D}_{\phi_i}^{\mathsf{T}}|}{|\mathscr{D}|} H(\mathscr{D}_{\phi_i}^{\mathsf{T}}) - \frac{|\mathscr{D}_{\phi_i}^{\mathsf{F}}|}{|\mathscr{D}|} H(\mathscr{D}_{\phi_i}^{\mathsf{F}})$$

$$\tag{4}$$

4.2.3. Training best-action classification trees

As described in SubsubSection 4.1.3, smooth target labels $\frac{\pi(s,a)}{\max_{a}\pi(s,a')}$ are used, rather than discrete (binary) class labels for the best-action classification trees. This means that, even though we may intuitively think of them as classifiers—due to the outputs being interpretable as estimates of the probability of belonging to a *best-action* class—they technically function more like regression trees. Therefore, a splitting criterion similar to Eq. 3 is used, with $\frac{\pi(s,a)}{\max_{a'}\pi(s,a')}$ rather than logits as target labels. The key distinction with logit regression trees is that these outputs are on a linear scale, and bounded in the [0, 1] range, whereas the logit outputs are on an exponential scale, with an unbounded range.

4.2.4. Training imbalanced best-action classification trees

The primary distinction between the imbalanced and the regular best-action classification trees is that, in the imbalanced version, further splits are never created after at least one feature has evaluated to true. Two variants of this idea are considered.

The first variant, referred to as the asymmetric variant, only takes into consideration the sum of squared errors over the subset of data $\mathscr{D}_{\phi_i}^T$ in the "true" branch of a potential split on a feature ϕ_i . The rationale behind this is that, if we read such an imbalanced tree as a chain of *if-then-else-if* rules, purity in the subset of data that a rule applies to may be valued more highly than purity in the other subset of data (which the rule does *not* apply to). If a rule applies, the model gives a direct recommendation, which we can be more confident in if the dataset it applies to is pure. In contrast, if a rule does not apply, we simply drop down to subsequent rules (if any exist), rather than giving a direct recommendation.

The second variant, referred to as the symmetric variant, adds up the sums of squared errors for both subsets of data resulting from a split, as per the usual splitting criterion. Note that "asymmetric" and "symmetric" refer to (a) symmetry in which subsets of data play a role in splitting criteria, whereas "imbalanced" is used to describe the shape of the tree.

4.3. Policy training objective

All of the splitting criteria discussed previously for the various types of decision trees depend on the parameters θ of a fully trained policy π_{θ} —either through the logits z(s, a) it computes for state-action pairs (s, a), or the action probabilities $\pi_{\theta}(s, a)$ computed by such a policy. A common training objective for training such a policy from self-play, following Expert Iteration [40] and AlphaGo Zero [1], is to minimise the cross-entropy (CE) between the policy π and an expert policy π^{M} , where π^{M} is typically derived from the distribution of visit counts of a tree search process by MCTS.

Soemers et al. [41] remarked that MCTS (by design) allocates a part of its search budget on exploration, and that this means that a policy π trained to mimic the behaviour of MCTS through such a CE-based objective is also explicitly trained to have some degree of exploratory behaviour. While this is desirable when such a policy is subsequently used to guide future tree searches (which should again have some degree of exploration), it may be less desirable for extracting explainable tactics or a small set of key features. In comparison to CE, an alternative training objective referred to as Tree-Search Policy Gradients (TSPG) [41] was shown to (i) produce policies that are stronger in terms of standalone playing strength (without tree search), (ii) have a more precise focus with larger weights distributed over a smaller set of features, and (iii) have less entropy in the resulting probability distributions over actions. Due to these aspects, the TSPG objective was hypothesised to be more suitable than CE for goals such as the ones considered in this paper. To further evaluate this, decision trees trained on policies optimised for TSPG as well as the standard CE objective are included in the following experiments.

5. Evaluation

For a quantitative empirical evaluation, we focus on comparing the playing strength of the various types of decision trees proposed in this paper to that of the full policies (using all discovered features). This is comparable to the experiments used in other work on explainable RL based on various types of decision trees and rules [28,25–27], and can also give an indication of whether or not the trees successfully select and focus on the most important features. The following types of trained agents are considered:

- **Logit (Obj;** *d*): logit regression tree (see 4.1.1) with a maximum depth of *d*, trained to mimic the full policy with objective **Obj** (either CE or TSPG).
- **Multiclass (Obj;** *d*): multiclass state-action classification tree (see 4.1.2) with a maximum depth of *d*, trained to predict between three classes (bottom 25%, IQR, top 25%), based on the full policy with objective **Obj** (either CE or TSPG).
- **Best-Action (Obj;** *d*): best-action classification tree (see 4.1.3) with a maximum depth of *d*, trained for binary classification (output probability of being best action), based on the full policy with objective **Obj** (either CE or TSPG).
- **Asymm. Imb. Best-Action (Obj;** *d*): imbalanced best-action classification tree (see 4.1.4) with a maximum depth of *d*, with imbalanced tree structure and *asymmetric* splitting criterion (see 4.2.4), based on the full policy with objective **Obj** (either CE or TSPG).
- **Symm. Imb. Best-Action (Obj;** *d*): imbalanced best-action classification tree (see 4.1.4) with a maximum depth of *d*, with imbalanced tree structure and *symmetric* splitting criterion (see 4.2.4), based on the full policy with objective **Obj** (either CE or TSPG).
- Full Policy (CE): the full (linear) policy trained for the standard Cross-Entropy (CE) objective, using all discovered features.
- Full Policy (TSPG): the full (linear) policy trained for the Tree-Search Policy Gradients (TSPG) objective [41], using all discovered features.

Unless specified otherwise, these agents select actions as follows. The agents based on logit regression trees sample actions according to a softmax over the output logits from their trees. The agents based on multiclass classification trees sample actions proportionally to $P(\text{Top25\%}) \times (1 - P(\text{Bottom25\%}))$. The agents based on any of the best-action classification trees sample actions proportionally to their outputs. The full (linear) policies sample actions according to a softmax over the logits predicted by their dot products. Additionally, two types of agents that do not involve any training are included:

- Random: an agent that selects actions uniformly at random.
- **UCT**: a standard UCT agent [13], using 1 s of thinking time per move (note that all other agents play significantly faster than this, because they do not run any tree search).

All agents, training code, games, and experiments are implemented in the Ludii general game system [42].²

5.1. Results in small games

First, results are presented from experiments in a set of 13 "small games." These are sequential, deterministic, 2-player games played on relatively small boards—each having at most 11 playable sites. In all of these, basic tree search algorithms such as UCT, and potentially even trained policies based on simple features, may be expected to be capable of strong or even optimal play. The games included in this set are Akidada, Alquerque de Tres, Haretavl, Hat Diviyan Keliya, Ho-Bag Gonu, Jeu Militaire, Kaooa, Madelinette, Mu Torere (with the Complete (Observed) ruleset), Mu Torere (with the Simple (Suggested) ruleset), Pong Hau K'i, Three Men's Morris, and Tic-Tac-Toe.

For each of these games, every type of decision tree is trained with maximum depths of $d \in \{1, 2, 3, 4, 5, 10\}$. This means that we ultimately end up with $(5 \times 2 \times 6) + 4 = 64$ distinct agents: 5 types of decision trees, each trained for 2 objectives (CE and TSPG), each with 6 different depth limits, plus the 2 full policies (CE and TSPG), the random agent, and the UCT agent. Each of these agents is evaluated in every game by playing 50 matches (25 as first and 25 as second player) against each of the 63 other agents, for a total of $50 \times 63 = 3150$ matches per game, per agent. Win percentages averaged over all possible opponents in a game are used as the primary measure of playing strength. Draws are counted as half wins for each player. If a match did not end after 250 moves, it is declared a draw.

Fig. 9 depicts the average win percentages of all of these agents, for all 13 small games, on the *y*-axes. The maximum depth *d* for agents based on decision trees is varied along the *x*-axes. The four agents that are not based on decision trees are simply plotted as horizontal lines. Policies optimised for CE (as well as Random) are drawn as dotted lines, and policies optimised for TSPG (as well as UCT) are drawn as solid lines.

To summarise the results across all 13 small games in a single plot, performance profiles [43] are provided for all types of agents (only displaying decision tree agents with d = 5) in Fig. 10. The *x*-axis shows average UCT-normalised scores, which are scores (win percentages) that have been linearly rescaled on a per-game, per-opponent basis, such that 1.0 corresponds to the performance of UCT in that game against that opponent. The *y*-axis shows the fraction of runs for which an agent obtained a score greater than any given UCT-normalised score τ . Shaded areas indicate 95% bootstrap confidence intervals based on 10,000 bootstrap replicates, sampling from the runs against different opponents. Note that this means that the intervals indicate uncertainty due to variability in performance with respect to different opponents, rather than variability due to randomness in any training or evaluation processes.

5.2. Results in other games

Where the results described above were for a set of 13 small games, in this section we look towards a different set of 30 other games: Alquerque, Amazons, Ard Ri, Arimaa, Ataxx, Bao Ki Arabu (Zanzibar 1), Bizingo, Breakthrough, Chess, English Draughts, Fanorona, Fox and Geese, Go, Gomoku, Gonnect, Havannah, Hex, Knightthrough, Konane, Lines of Action, Omega, Pentalath, Pretwa, Reversi, Royal Game of Ur, Shobu, Surakarta, Tablut, XII Scripta, and Yavalath. All of these are sequential, 2-player games, with most of them being deterministic, but some stochastic. In contrast to the small games, plain UCT agents or trained policies using only simple patterns cannot be expected to play (close to) optimally in these games, but meaningful (better than random) play may still be expected.

The overall setup of experiments in these games is similar to the setup described above for small games, with two primary differences. Firstly, UCT is no longer included in the evaluations in order to avoid the large amount of computation time required by this agent for evaluations against a large number of possible opponents (63 other agents) in such a large set of games, including many relatively large and complex games. Secondly, matches are allowed to continue for up to 1000 moves rather than 250 before declaring them a draw, since the limit of 250, which is appropriate for the small games, may be too low for many of these larger games.

Fig. 11 summarises the results for all 63 agents by reporting the median, interquartile mean, and mean win rate for every agent against all other agents, across all 30 games. The 95% bootstrap confidence intervals represent variability in performance across different games and different opponents, rather than variability due to stochasticity in training or evaluation processes. Fig. 12 depicts performance profiles for the same experiment, restricted to only depth limits of d = 5 for agents based on decision trees for visual clarity.

5.3. Biasing MCTS with trained features

While previous work has already demonstrated that full sets of features (without subsequent selection of a smaller subset) can improve the playing strength of MCTS by biasing it in many games, it was also found that they can reduce the play-

² Source code is available at https://github.com/Ludeme/Ludii/.

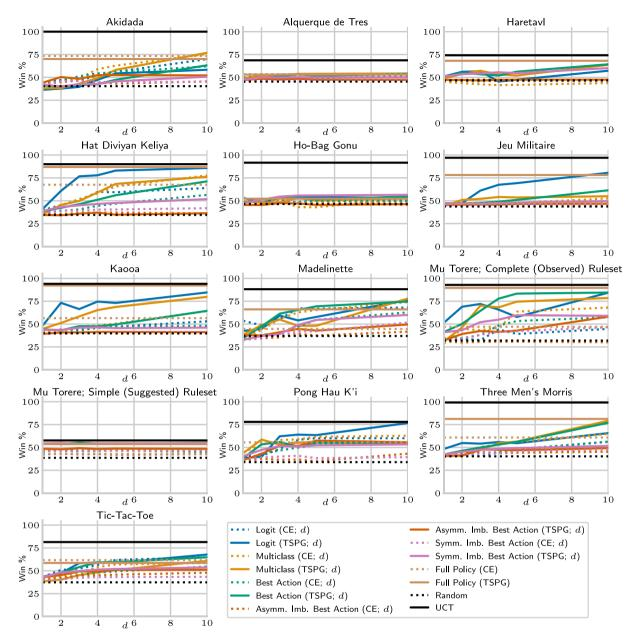


Fig. 9. Win percentages, averaged over all other agents as opponents, for various types of agents in 13 small games. Data plotted for maximum decision tree depths $d \in \{1, 2, 3, 4, 5, 10\}$ along *x*-axis.

ing strength in some games [11,12]. Such reductions in playing strength are likely due to the computational overhead incurred by using features, which may be mitigated by using only smaller subsets of features. Therefore, the performance of biased versions of MCTS—biased by full policies as well as decision trees—is evaluated against the standard UCT baseline, on the complete set of 30 games also used in the previous subsection. Every agent uses one second of search time per move. For every game and every matchup, 150 evaluation matches were run (with every agent playing each side of the matchup 75 times).

Because policies trained for the TSPG objective were previously found not to provide additional value to MCTS [41], we focus only on policies trained for the CE objective. This experiment is repeated with the **Logit** trees (because their output representation is the same as that of the full policies), and **Multiclass** trees (because **Multiclass** (**CE**; 5) appears to outperform **Logit** (**CE**; 5) in Fig. 12).

Table 2 lists the median, interquartile mean (IQM), and mean win rates of MCTS agents biased by various different policies against UCT, aggregated over the 30 games. Fig. 13 additionally depicts performance profiles for MCTS agents biased by **Mul**-

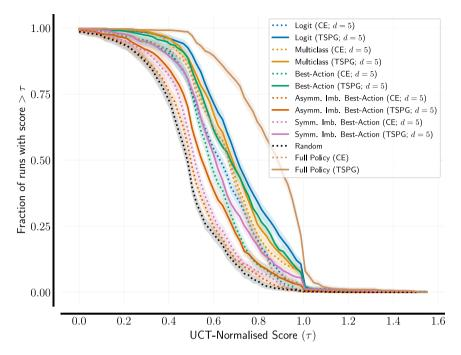


Fig. 10. Performance profiles [43] for several agents, summarising performance across all 13 small games. Performance is measured by UCT-normalised scores τ , which are win percentages that have been linearly rescaled on a per-game, per-opponent basis, with the performance of UCT always being equal to 1.0.

ticlass trees (as well as the full policy) against UCT. Performance profiles for agents biased by **Logit** trees are omitted to save space (these results were similar to those for the **Multiclass** trees).

5.4. Discussion

The plots in Fig. 9 show that, generally, the playing strength tends to increase (or eventually stabilise) as the depth limits of decision trees increase in the small games. As expected, deeper decision trees can express more powerful policies. The imbalanced trees tend to perform worse than the (larger) balanced trees, and trees (as well as non-tree policies) trained for the TSPG objective tend to outperform policies trained for the CE objective. These plots do not provide a clear ranking among the other types of decision trees (Logit, Multiclass, and Best-Action), which differs from game to game.

Three of the 13 small games appear to be exceptions, in that most types of policies have similar levels of playing strength, and these remain constant regardless of depth limits. This may be an indication that these games have a low strategic (or tactical) depth [44], but it may also simply indicate that the training algorithms fail to learn relevant tactics. For the first of these three games, *Alquerque de Tres*, an $\alpha\beta$ -search of less than a second easily finds that optimal play leads to a draw after six moves, which indeed points to a game with relatively little strategic depth. The second game, *Ho-Bag Gonu*, keeps going on infinitely under perfect play, and requires a chain of multiple unforced errors before an optimal player can capitalise and obtain a victory. The third game, *Mu Torere; Simple (Suggested Ruleset)* uses a flawed (as a result of a mistranslation) ruleset [7] in which the first player can win in a single move. This is in contrast to *Mu Torere; Complete (Observed Ruleset)*, which uses the ruleset based on the correct translation, for which a greater variety in performance levels between the policies is observed. For all three of these games, we find that sufficiently deep trees can learn to play optimally against UCT, but they fail to learn how to exploit mistakes by suboptimal players. In the case of *Mu Torere*, no features or trees are learnt for the second player at all, because all the experience collected from self-play by MCTS-based agents consists of the first player winning in a single move. These issues could potentially be improved by introducing additional exploration in the self-play process.

The performance profiles depicted in Fig. 10 suggest that, on average, Logit outperforms Multiclass (for the TSPG objective), and Multiclass outperforms Best-Action, followed by the Symmetric and Asymmetric variants of the Imbalanced Best-Action classification trees. This ordering corresponds to the number of simplifications and approximations made for the sake of arguable improvements with respect to interpretability. The output type of Logit trees is equal to the output type of the original policies, but difficult to interpret. The Multiclass classification tree simplifies the output representation to a threeclass problem, and the Best-Action classification tree further simplifies this to a binary classification problem. The Symmetric Imbalanced Best-Action tree imposes additional constraints on the shape of the tree (also causing it to use fewer features), and the Asymmetric variant furthermore adjusts the splitting criterion. However, these differences in performance tend to be

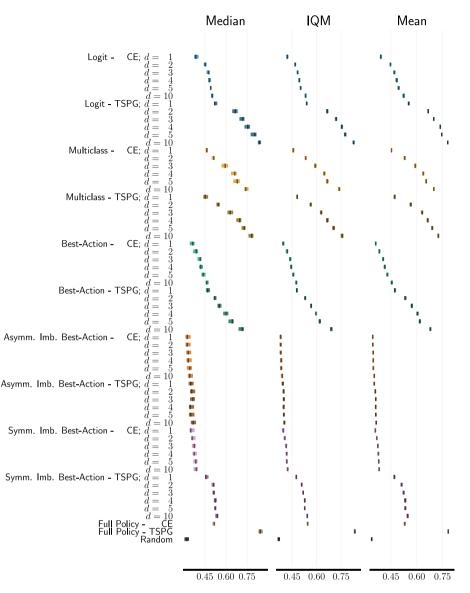


Fig. 11. Aggregate metrics for the performance levels of all 63 agents in the set of 30 games. The median, interquartile mean (IQM), and mean of the win rates are computed over runs in all games against all possible opponents. Coloured bars represent 95% bootstrap confidence intervals, estimated from 10,000 bootstrap replicates using the rliable library [43].

relatively small, in particular among the top three decision tree types. One exception is that, when training for the crossentropy objective, Multiclass trees appear to outperform Logit trees.

For the set of larger games, Figs. 11 and 12 paint a similar overall picture in terms of ranking decision tree types by playing strength, albeit with more pronounced differences between the types. Policies trained for the TSPG objective also have a clearer advantage over policies trained for CE, with Fig. 11 even showing that some TSPG trees limited to a depth of d = 1perform at a similar level to CE trees limited to a depth of d = 10. Again, Multiclass trees trained for the CE objective outperform Logit trees for this objective. We hypothesise that using the less fine-grained output representation of the Multiclass trees may implement a helpful form of regularisation.

Table 3 provides upper bounds on the number of distinct features that various types of policies may use. The full policy always has up to 400 new features generated from self-play (but possibly fewer if the training process takes too long). The number of (atomic) features that are used to initiate a training process can vary greatly depending on the game. We focused on displaying and discussing results for the trees limited to d = 5, since these are guaranteed to use substantially fewer features than the full policy. In contrast, the larger trees (limited to d = 10) might use the full feature set, which makes evaluating them less interesting with respect to the potential use of decision trees for feature selection.

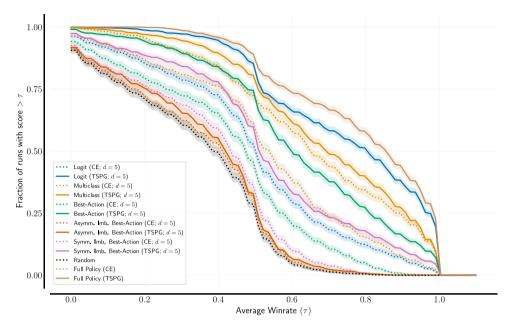


Fig. 12. Performance profiles summarising the performance of several agents (only displaying results for decision trees with depth limits of d = 5) across 30 different games. Performance is measured by the win rate averaged over all possible opponents (all other agents, including trees with depth limits $d \neq 5$).

Table 2

Median, interquartile mean (IQM), and mean win rates (across 30 games)
of MCTS agents biased by various trained policies against UCT.

	Win rate against UCT		
Agent	Median	IQM	Mean
MCTS with Logit (CE ; <i>d</i>) trees			
d = 1	0.61	0.66	0.64
d = 2	0.72	0.70	0.68
d = 3	0.69	0.71	0.70
d = 4	0.70	0.70	0.69
d = 5	0.63	0.66	0.66
d = 10	0.67	0.62	0.59
MCTS with Multiclass (CE ; <i>d</i>) trees			
d = 1	0.66	0.62	0.60
d = 2	0.66	0.67	0.66
d = 3	0.73	0.72	0.67
d = 4	0.72	0.72	0.68
d = 5	0.67	0.71	0.66
d = 10	0.63	0.60	0.56
MCTS with Full Policy (CE)	0.69	0.64	0.58

The results in Table 2 show that, according to all of the three different aggregate statistics (median, IQM, and mean), MCTS agents biased by any of the trained policies tend to outperform UCT over the set of 30 games. Note that there may of course be individual games where this is not the case. In general, it appears that the best results tend to be obtained by using trees limited to depths of 3 or 4. The observation that such policies tend to outperform the larger trees and the full policies suggests that feature selection can indeed improve playing strength, likely due to a reduction in computational overhead.

The performance profiles in Fig. 13 tend to intersect many times. This suggests that there is no clear single restriction on the size of trained policies that consistently works best for biasing MCTS in all games. Only the full policies and the largest trees, with a depth limit of d = 10, somewhat stand out as likely being the worst performers. In the top-left section of the plot, the smallest tree restricted to d = 1 has the best performance level; this policy (with the lowest computational overhead) has the lowest number of cases with an extremely poor performance level. In the bottom-right section of the plot, the trees with depth limits of 4 and 5 have the best performance levels; these policies have the greatest likelihood of delivering extremely strong levels of performance (win rates exceeding 0.8).

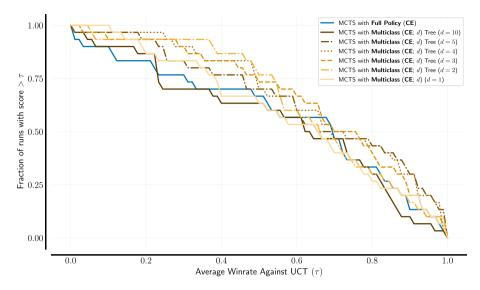


Fig. 13. Performance profiles summarising the performance of MCTS agents biased by several different policies against UCT, across 30 different games.

Table 3
Upper bounds on the number of distinct features that various policies may use.

Policy	Number of Distinct Features			
	Initial Feature Set	From Training	Total	
Balanced Decision Trees				
d = 1			1	
d = 2			≼ 3	
d = 3			≼ 7	
d = 4			≤ 15	
d = 5			≼ 31	
d = 10			≤ 1023	
Imbalanced Decision Trees				
d = 1			1	
d = 2			≤ 2	
d = 3			≼ 3	
d = 4			$\leqslant 4$	
d = 5			≼ 5	
d = 10			≤ 10	
Full Policy	72-452	≼ 400	≼472-852	

5.5. Case studies

In addition to the quantitative results focused on playing strength, we manually inspect several decision trees and the features they use for two different games. This gives an impression of the ways in which we can learn about the games' tactics as well as the AI training process.

5.5.1. Tic-Tac-Toe

Fig. 14 depicts two trees, each restricted to a maximum depth of d = 1, that were learnt for Player 1 (the white player) for the game of *Tic-Tac-Toe*. The tree in Fig. 14a is a Logit regression tree, and the one in Fig. 14b is a Best-Action classification tree. Due to the depth limit of d = 1, each tree is limited to only a single feature.

Both trees have selected sensible features that are clearly relevant to the game, but different ones. The Logit regression tree has selected a feature that strongly recommends playing below a consecutive line of two crosses, which prevents the opponent from making a winning move in the next turn. Note that, due to rotations and reflections, this feature can also apply to moves that block orthogonal lines by placing a circle to their left, right, or above them. However, blocking lines by placing a stone in between two opposing pieces, or blocking diagonal lines, would require additional features. It should be remarked that this feature also has a redundant constraint: it requires a hypothetical site diagonally below the recommended action to be off the board. Because the game is played on a 3×3 grid of square

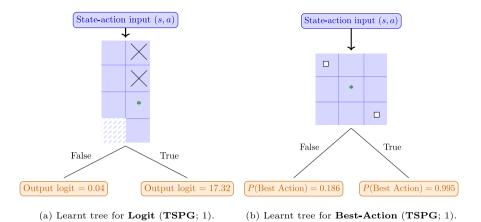


Fig. 14. Two trees with depth limits of d = 1 that were built for the game of Tic-Tac-Toe. A shaded square indicates that position must be an "off-board" position (i.e., not exist as a part of the board). A small white square indicates a position that must be empty.

cells, the constraint is already implied by the rest of the feature. Hence, an equivalent feature (which would likely be preferable from the point of view of interpretability) could simply omit this constraint. This equivalence is emergent from the game's rules, as discussed in 3.2.

The feature used by the Best-Action classification tree is one that recommends playing in a position that has two opposite diagonal connections to empty cells. On the 3×3 grid of Tic-Tac-Toe, the only cell that can ever satisfy this condition is the centre cell. This feature no longer recommends playing in the centre if at least two corners on the same side of the board are already occupied, so in theory it is different from a pure centre-detector. However, in practice, it is almost equivalent due to the strong preference of many agents—such as MCTS agents, but also the policy of this decision tree itself—to immediately play in the centre in the very first move of the game. This is an example of a dependency between features that emerges from the policies used to play, as discussed in 3.3.

5.5.2. Hex

Hex is a 2-player connection game, played on a (by default 11×11) rhombus of hexagonal cells, where each player has the objective of creating a connection between two opposite sides of the board with pieces of their colour. For this game, there is extensive documentation available of patterns, tactics, and strategies that work well for humans [45] as well as AI players [46,47]. Fig. 15 depicts four features for this game.

The feature in Fig. 15a is selected as the first feature by **Logit** (**TSPG**; *d*) trees. In the case of such a tree restricted to d = 1, it predicts a logit of 4.16 for actions that match the feature, and 25.86 otherwise, which means that it strongly discourages such moves. We are not aware of this having any particular strategic or tactical relevance, and suspect it is simply an artefact resulting from the limited playing strength of the MCTS agents used in self-play training.

The feature in Fig. 15b is selected as the first feature by **Multiclass** (**TSPG**; *d*) trees. The tree restricted to d = 1 predicts { $P(Bottom25\%) = 3.7 \times 10^{-4}, P(IQR) = 0.98, P(Top25\%) = 0.02$ } for actions that match the feature, and { $P(Bottom25\%) = 0.07, P(IQR) = 0.93, P(Top25\%) = 4.1 \times 10^{-4}$ } for actions that do not match the feature. This means that the feature is used to slightly discourage playing in either of the opponent's goal regions, which may indeed be a useful basic strategy for AI. However, the fact that actions are classified as being overwhelmingly likely to belong to the IQR class regardless of whether or not the feature matches, with probabilities of 0.98 and 0.93, respectively, arguably makes for questionable advice to humans.

The feature in Fig. 15c is selected as the first feature by **Best-Action** (**TSPG**; *d*) trees. The tree restricted to d = 1 predicts a probability of 0.22 of being the best action for actions that match the feature, versus a probability of 0.01 for actions that do not match the feature. The action encouraged by this feature prevents what could otherwise become a future connection between the two opposing (black) pieces. It could be viewed as a longer-range, less "urgent" variant of the feature depicted by Fig. 15d, which in turn closely relates to the well-known concepts of virtual connections and bridges in Hex [45]. Patterns related to this strategy have also previously been used to improve the playing strength of UCT in several connection games, including Hex [46]. The feature depicted in Fig. 15c is also used by the other types of decision trees at deeper levels; at depth d = 3 for the Logit regression tree, and depth d = 2 for the Multiclass classification tree. Note that the formation of the two black pieces in Fig. 15c would, in the absence of other pieces, have formed a *loose connection*, which Browne [45] describes as an intermediate Hex strategy. Hence, this feature could also be viewed as the final step of an attack against such a loose connection by the white player.

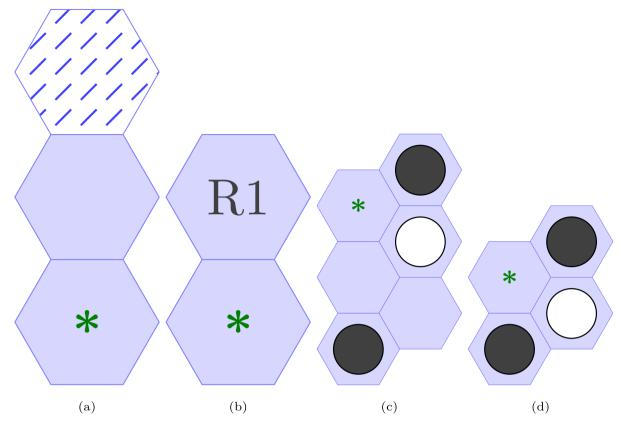


Fig. 15. Four features for the first player (white) in the game of *Hex.* (a) The first feature selected by **Logit** (**TSPG**; *d*) trees. It matches any move in the second ring of cells from the edge of the board. (b) The first feature selected by **Multiclass** (**TSPG**; *d*) trees. It matches any move that has an adjacent position which is closer to the region with index 1 (which, in Ludii, is the set of all cells along the black edges, which the black player aims to connect) than the position of the move. In practice, this feature applies to any move except for moves along the black board edges. (c) The first feature selected by **Best-Action** (**TSPG**; *d*) trees, including imbalanced variants. Note that the undecorated cells are unrestricted; they need not be empty. (d) A bridge intrusion feature, which is a well-known tactic for *Hex* to stop the two black stones from connecting.

6. Conclusion

We have explored the problem of distilling linear policies for game playing—in this case based on local patterns that are matched to the game state in the spatial area around actions—into various forms of decision trees, for a wide variety of board games. Decision trees inherently perform feature selection, meaning that they can be used to identify key features from a substantially larger set of features used in the original policies. Furthermore, decision trees are generally considered to be highly interpretable models, making them a popular choice for explaining policies in RL. Many of the games considered in this paper have substantially larger action spaces than environments used in previous work on explaining policies. Therefore, we proposed and evaluated a variety of different output representations for decision trees that take state-action pairs, rather than just states, as inputs. These provide per-action advice in a variety of forms, with some hypothesised to be more readily interpretable than others.

Empirical evaluations in a set of 13 small games, and an additional set of 30 larger games, show that the performance (in terms of playing strength) of different types of decision trees tends to decrease as the output representations are simplified for the sake of (hypothesised) improvements in interpretability, but this differs from game to game. The Logit regression trees in particular tend to perform close to the level of the full policies, with significantly lower total feature counts (for depth limits up to and including d = 5) and lower feature counts along any single path from root to leaf. Decision trees trained for the Tree-Search Policy Gradients objective [41] convincingly outperform those with equal feature counts and depth limits trained for the standard cross-entropy objective. Full policies, as well as all sizes of decision trees (for the Multiclass type and CE objective), with depth limits of about 3 or 4, appear to provide the most stable improvements. This suggests that using these decision trees for feature selection can improve the playing strength of biased MCTS agents. Taking two games (Tic-Tac-Toe and Hex) as case studies in which we manually inspect the learnt trees and the features they focus on, we find primarily features that are easily recognised as relevant to the games' strategies and tactics, with a small number of features for which their importance or relevance is not immediately clear to us.

In this work, feature selection (by building decision trees) was performed as a separate step after fully training a policy. During that original policy training process, the set of features only ever grows. A core reason for not already removing any features during that process is that "irrelevant" features may still be useful for building compound features, and therefore there is a risk that removing features too early hampers the ability to construct valuable new features too much. An interesting avenue for future research would be to interleave feature removal in that process in a manner that accounts for such a risk. Given the ability to obtain small sets of key features, another interesting direction for future work would be to use such small sets of features in move hash codes for various enhancements of tree search algorithms, such as FAST [48], PPAF [49], or move groups [50].

CRediT authorship contribution statement

Dennis J.N.J. Soemers: Conceptualization, Methodology, Software, Formal analysis, Investigation, Writing – original draft, Writing – review & editing, Visualization. **Spyridon Samothrakis:** Methodology, Resources, Writing – review & editing. Éric **Piette:** Writing – review & editing. **Matthew Stephenson:** Writing – review & editing.

Data availability

Data will be made available on request.

Declaration of Competing Interest

The authors declare that they have no known competing financial interests or personal relationships that could have appeared to influence the work reported in this paper.

Acknowledgements

This research is funded by the European Research Council as part of the Digital Ludeme Project (ERC Consolidator Grant #771292) led by Cameron Browne at Maastricht University's Department of Advanced Computing Sciences. This work was carried out on the Dutch national e-infrastructure with the support of SURF Cooperative. We wish to thank Cameron Browne and Mark Winands for feedback on earlier drafts of the paper. We thank the anonymous reviewers for helpful feedback on the paper.

References

- [1] D. Silver, J. Schrittwieser, K. Simonyan, I. Antonoglou, A. Huang, A. Guez, T. Hubert, L. Baker, M. Lai, A. Bolton, Y. Chen, T. Lillicrap, F. Hui, L. Sifre, G. van den Driessche, T. Graepel, D. Hassabis, Mastering the game of Go without human knowledge, Nature 550 (2017) 354–359.
- [2] D. Silver, T. Hubert, J. Schrittwieser, I. Antonoglou, M. Lai, A. Guez, M. Lanctot, L. Sifre, D. Kumaran, T. Graepel, T. Lillicrap, K. Simonyan, D. Hassabis, A general reinforcement learning algorithm that masters chess, shogi, and Go through self-play, Science 362 (2018) 1140–1144.
- [3] Y. LeCun, Y. Bengio, G. Hinton, Deep learning, Nature 521 (2015) 436–444.
- [4] R.S. Sutton, A.G. Barto, Reinforcement Learning: An Introduction, second ed., MIT Press, Cambridge, MA, 2018.
- [5] N.C. Thompson, K. Greenewald, K. Lee, G.F. Manso, The computational limits of deep learning, https://arxiv.org/abs/2007.05558, 2020.
- [6] J.S. Obando-Ceron, P.S. Castro, Revisiting rainbow: Promoting more insightful and inclusive deep reinforcement learning research, in: M. Meila, T. Zhang (Eds.), Proceedings of the 38th International Conference on Machine Learning, PMLR, 2021, pp. 1373–1383.
- [7] C. Browne, Modern techniques for ancient games, in: IEEE Conference on Computational Intelligence and Games, IEEE Press, Maastricht, 2018, pp. 490– 497.
- [8] C. Browne, D.J.N.J. Soemers, É. Piette, M. Stephenson, M. Conrad, W. Crist, T. Depaulis, E. Duggan, F. Horn, S. Kelk, S.M. Lucas, J.P. Neto, D. Parlett, A. Saffidine, U. Schädler, J.N. Silva, A. de Voogt, M.H.M. Winands, Foundations of Digital Archæoludology (Technical Report), Schloss Dagstuhl Research Meeting, Germany, 2019.
- [9] Y. Zhang, P. Tiňo, A. Leonardis, K. Tang, A survey on neural network interpretability, IEEE Trans. Emerg. Top. Comput. Intell. 5 (2021) 726-742.
- [10] D.J.N.J. Soemers, É. Piette, M. Stephenson, C. Browne, Spatial state-action features for general games, Under review (2022).
- [11] D.J.N.J. Soemers, É. Piette, C. Browne, Biasing MCTS with features for general games, in: Proceedings of the 2019 IEEE Congress on Evolutionary Computation, IEEE, 2019, pp. 442–449.
- [12] D.J.N.J. Soemers, É. Piette, M. Stephenson, C. Browne, Manipulating the distributions of experience used for self-play learning in Expert Iteration, in: Proceedings of the 2020 IEEE Conference on Games, IEEE, 2020, pp. 245–252.
- [13] C. Browne, E. Powley, D. Whitehouse, S. Lucas, P.I. Cowling, P. Rohlfshagen, S. Tavener, D. Perez, S. Samothrakis, S. Colton, A Survey of Monte Carlo Tree Search Methods, IEEE Trans. Comput. Intell. AI Games 4 (2012) 1–49.
- [14] C. Molnar, G. Casalicchio, B. Bischl, Quantifying model complexity via functional decomposition for better post-hoc interpretability, in: P. Cellier, K. Driessens (Eds.), ECML PKDD 2019: Machine Learning and Knowledge Discovery in Databases, Communications in Computer and Information Science, vol. 1167, Springer, Cham, 2020, pp. 193–204.
- [15] C. Molnar, Interpretable Machine Learning, Self-published, 2020.
- [16] G. Hooker, L. Mentch, S. Zhou, Unrestricted permutation forces extrapolation: variable importance requires at least one more model, or there is no free variable importance, Stat. Comput. 31 (2021).
- [17] R. Tibshirani, Regression shrinkage and selection via the lasso, J. R. Stat. Soc.: Ser. B (Statistical Methodology) 58 (1996) 267–288.
- [18] M. Stephenson, É. Piette, D.J.N.J. Soemers, C. Browne, Automatic generation of board game manuals, in: C. Browne, A. Kishimoto, J. Schaeffer (Eds.), Advances in Computers Games (ACG 2021), Lect. Notes Comput. Sci., vol. 13262, Springer, Cham, 2022, pp. 211–222.
- [19] Z. Lin, K.-H. Lam, A. Fern, Contrastive explanations for reinforcement learning via embedded self predictions, in: Proceedings of the 2021 International Conference on Learning Representations (ICLR), 2021.
- [20] H. Baier, M. Kaisers, Explainable search, in: 2020 IJCAI-PRICAI Workshop on Explainable Artificial Intelligence, 2020.
- [21] H. Baier, M. Kaisers, Towards explainable MCTS, in: 2021 AAAI Workshop on Explainable Agency in AI, 2021.

- [22] C.R. Silva, M. Bowling, L.H.S. Lelis, Teaching people by justifying tree search decisions: An empirical study in curling, J. Artif. Intell. Res. 72 (2021) 1083– 1102.
- [23] A. Pálsson, Y. Björnsson, Evaluating interpretability methods for DNNs in game-playing agents, in: C. Browne, A. Kishimoto, J. Schaeffer (Eds.), Advances in Computer Games (ACG 2021), Lect. Notes Comput. Sci., vol. 13262, Springer, Cham, 2022, pp. 71–81.
- [24] J. Hilton, N. Cammarata, S. Carter, G. Goh, C. Olah, Understanding rl vision, Distill (2020). https://distill.pub/2020/understanding-rl-vision.
- [25] Y. Coppens, K. Efthymiadis, T. Lenaerts, A. Nowé, Distilling deep reinforcement learning policies in soft decision trees, in: T. Miller, R. Weber, D. Magazzeni (Eds.), Proceedings of the IJCAI 2019 Workshop on Explainable Artificial Intelligence, 2019, pp. 1–6.
- [26] Y. Coppens, D. Steckelmacher, C.M. Jonker, A. Nowé, Synthesising reinforcement learning policies through set-valued inductive rule learning, in: F. Heintz, M. Milano, B. O'Sullivan (Eds.), Trustworthy AI Integrating Learning, Optimization and Reasoning TAILOR 2020, volume 12641 of Lecture Notes in Computer Science, Cham, 2021, pp. 163–179.
- [27] S. Deproost, Neural Tree Distillation to Explain Deep Reinforcement Learning Policies (Masters thesis), Vrije Universiteit Brussel, Brussels, Belgium, 2021.
- [28] G. Liu, O. Schulte, W. Zhu, Q. Li, Toward interpretable deep reinforcement learning with linear model U-trees, in: M. Berlingerio, F. Bonchi, T. Gärtner, N. Hurley, G. Ifrim (Eds.), Machine Learning and Knowledge Discovery in Databases. ECML PKDD 2018, volume 11052 of Lecture Notes in Computer Science, Cham, 2019, pp. 414–429.
- [29] T. McGrath, A. Kapishnikov, N. Tomaev, A. Pearce, M. Wattenberg, D. Hassabis, B. Kim, U. Paquet, V. Kramnik, Acquisition of chess knowledge in AlphaZero, Proc. Natl. Acad. Sci. U.S.A. 119 (2022).
- [30] D. Fotland, Knowledge representation in The Many Faces of Go, http://www.smart-games.com/knowpap.txt, 1993.
- [31] D. Stern, R. Herbrich, T. Graepel, Bayesian pattern ranking for move prediction in the game of Go, in: W.W. Cohen, A. Moore (Eds.), Proceedings of the 23rd International Conference on Machine Learning, 2006, pp. 873–880.
- [32] D. Silver, R. Sutton, M. Müller, Reinforcement learning of local shape in the game of Go, in: Proceedings of the 20th International Joint Conference on Artificial Intelligence, 2007, pp. 1053–1058.
- [33] S. Gelly, D. Silver, Combining online and offline knowledge in UCT, in: Proceedings of the 24th International Conference on Machine Learning, 2007, pp. 273–280.
- [34] N. Araki, K. Yoshida, Y. Tsuruoka, J. Tsujii, Move prediction in Go with the maximum entropy method, in: Proceedings of the 2007 IEEE Symposium on Computational Intelligence and Games IEEE, 2007, pp. 189–195.
- [35] C. Browne, É. Piette, M. Stephenson, D.J.N.J. Soemers, General board geometry, in: C. Browne, A. Kishimoto, J. Schaeffer (Eds.), Advances in Computer Games (ACG 2021), Lect. Notes Comput. Sci., vol. 13262, Springer, Cham, 2022, pp. 235–246.
- [36] J. Dunn, L. Mingardi, Y.D. Zhuo, Comparing interpretability and explainability for feature selection, https://arxiv.org/abs/2105.05328, 2021.
- [37] S. Huang, S. Ontañón, A closer look at invalid action masking in policy gradient algorithms, https://arxiv.org/abs/2006.14171, 2020.
- [38] E. Frank, M. Hall, A simple approach to ordinal classification, in: L. de Raedt, P. Flach (Eds.), European Conference on Machine Learning, Lect. Notes Comput. Sci., vol. 2167, Springer, Berlin, Heidelberg, 2001, pp. 145–156.
- [39] J.R. Quinlan, Induction of decision trees, Mach. Learn. 1 (1986) 81-106.
- [40] T. Anthony, Z. Tian, D. Barber, Thinking fast and slow with deep learning and tree search, in: I. Guyon, U.V. Luxburg, S. Bengio, H. Wallach, R. Fergus, S. Vishwanathan, R. Garnett (Eds.), Advances in Neural Information Processing Systems 30, Curran Associates Inc, 2017, pp. 5360–5370.
- [41] D.J.N.J. Soemers, É. Piette, M. Stephenson, C. Browne, Learning policies from self-play with policy gradients and MCTS value estimates, in: Proceedings of the 2019 IEEE Conference on Games, IEEE, 2019, pp. 329–336.
- [42] É. Piette, D.J.N.J. Soemers, M. Stephenson, C.F. Sironi, M.H.M. Winands, C. Browne, Ludii the ludemic general game system, in: Proceedings of the 24th European Conference on Artificial Intelligence (ECAI 2020), volume 325 of Frontiers in Artificial Intelligence and Applications, IOS Press, 2020, pp. 411– 418.
- [43] R. Agarwal, M. Schwarzer, P.S. Castro, A. Courville, M.G. Bellemare, Deep reinforcement learning at the edge of the statistical precipice, Advances in Neural Information Processing Systems, 2021.
- [44] F. Lantz, A. Isaksen, A. Jaffe, A. Nealen, J. Togelius, Depth in strategic games, in: AAAI '17 Workshop on What's Next for AI?, AAAI Press, San Francisco, 2017.
- [45] C. Browne, Hex Strategy: Making the Right Connections, AK Peters, Massachusetts, 2000.
- [46] T. Raiko, J. Peltonen, Application of UCT search to the connection games of Hex, Y, *Star, and Renkula!, in: Proceedings of the Finnish Artificial Intelligence Conference, 2008, pp 89–93.
- [47] S.-C. Huang, B. Arneson, R.B. Hayward, M. Müller, J. Pawlewicz, Mohex 2.0: A pattern-based MCTS Hex player, in: H. van den Herik, H. Iida, A. Plaat (Eds.), Computers and Games. CG 2013, volume 8427 of Lecture Notes in Computer Science, Cham, 2014, pp. 60–71.
- [48] H. Finnsson, Y. Björnsson, Learning simulation control in general game-playing agents, in: Proceedings of the 24th AAAI Conference on Artificial Intelligence, AAAI Press, 2010, pp. 954–959.
- [49] T. Cazenave, Playout policy adaptation with move features, Theoret. Comput. Sci. 644 (2016) 43–52.
- [50] G. van Eyck, M. Müller, Revisiting move groups in Monte-Carlo tree search, in: H.J. van den Herik, A. Plaat (Eds.), Advances in Computer Games, Lect. Notes Comput. Sci., vol. 7168, Springer, Berlin, Heidelberg, 2011, pp. 13–23.