OPEN ACCESS Scientific journal of the European Ecocycles Society



Ecocycles, Vol. 9, No. 1, pp. 25-31 (2023) DOI: <u>10.19040/ecocycles.v9i1.253</u>

RESEARCH ARTICLE

The competitiveness of the invasive weed *Parthenium hysterophorus* with field tomato (*Lycopersicum esculentum*) in Israel

Tuvia Yaacoby¹, Gal Yaacoby² and Baruch Rubin¹

¹RH Smith Institute of Plant Sciences and Genetics, Faculty of Agriculture, Food and Environment, The Hebrew University of Jerusalem, Rehovot, Israel ²Center for Innovation & Entrepreneurship, Sapir Academic College, Hof Ashkelon, Israel. Corresponding author: Tuvia Yaacoby, email: <u>tuvia.yaacoby@mail.huji.ac.il</u>

Abstract - Crop-weed competition is a significant barrier to successful crop production. Understanding invasive weed competing with field crops is rather difficult, mainly due to the absence of physiological and ecological knowledge, which allows selective and appropriate control of the weed. *Parthenium hysterophorus* is a worldwide noxious annual weed infesting field crops and orchards. A competition experiment between *P. hysterophorus* and field tomatoes in containers under controlled conditions resulted in a decrease in tomato biomass production. We found that the presence of *P. hysterophorus* at all planting ratios in a replacement series caused a significant reduction (~18% to 40%) of tomato shoot biomass m⁻², whereas *P. hysterophorus* plants gained ~11 to 75 % in shoot biomass m⁻² at all planting ratios with tomato plants. Our results emphasize the need for efficient management of this invasive weed to achieve reasonable yield and allow marketable cropping.

Keywords - competition, invasive weed, Parthenium hysterophorus, dry weight

Received: December 18, 2022

Accepted: January 10, 2023

INTRODUCTION

Parthenium hysterophorus is an annual or short-lived perennial plant native to the subtropics of North and South America. It is a notorious invasive species which has spread to Australia, Africa, Asia, Oceania, and the Middle-east. It has become a serious agricultural and rangeland threat affecting crop production and animal husbandry, as well as human health and biodiversity (C.A.B.I. 2014, Adkins & Shabbir 2014). In Israel, P. hysterophorus was first detected at 1980 in a fishpond bank in Bet She'an valley (Dafni & Heller 1982). P. hysterophorus was probably introduced to Israel via the importation of animal feed grains from the U.S.A. (T. Yaacoby, personal information), exhibiting a slow dispersal for almost 30 years, and recently started to invade new areas (Yaacoby 2008, 2011, Yaacoby and Rubin 2014). Due to its high impact on agriculture and the natural environment, a nationwide survey was conducted, recording the current locations where the weed was established (Matzrafi et al. 2021).

Currently, the European and Mediterranean Plant Protection Organization (E.P.P.O.) officially recorded *P. hysterophorus* presence only in Israel (E.P.P.O. quarantine database 2013). The species was also introduced to India and Ethiopia, possibly as a contaminant of grain from the USA-AID. In addition, there are records of its introduction (India and Ethiopia) as a contaminant of pasture seed and food aid (Murphy and Cheesman 2006), and through seeds attached to animals and vehicles (harvesters, military machinery, and other anthropogenic and transportation means) (Auld et al. 1982).

P. hysterophorus matures very quickly, with flowering commencing 4–6 weeks after germination, reproduces only by seeds and is known to be highly prolific, as a single plant may produce, on average, 40,000 seeds (Dhileepan 2012). *P. hysterophorus* seeds exhibit dormancy mechanisms and can form persistent seed banks, especially where the seeds are incorporated into the soil at moderate depths (Navie et al., 1998). The species tolerates a wide variety of soils and is a pioneer that can colonize a wide range of habitats: grazing land, summer crops, disturbed and cultivated areas, roadsides, recreation areas, as well as riverbanks and floodplains. Given suitable ambient temperatures, it can establish in areas receiving very low rainfall (Navie et al., 1996).

P. hysterophorus causes significant negative impacts on pastures and crops, reaching 40% yield loss in several dryland crops (Khosla and Sobit 1981, cited in Kandasamy 2005). In India, losses in crop yield ranged between 6.5 to 55%, with maximum losses observed in arugula (55%) and sunflower (52.5%) (Khan and Aneja 2016). Interference can cause yield losses of. In Ethiopia, when *P. hysterophorus* was left uncontrolled throughout the growing season, the grain yield of *Sorghum bicolor* was reduced by 40 to 97% (Tamado et al., 2002). Furthermore, because *P. hysterophorus* contains sesquiterpenes and phenolic metabolites, it is toxic to cattle,

horses and other animals (Navie et al. 1996). In addition, frequent contact with *P. hysterophorus* or its pollen can produce severe allergic reactions such as dermatitis, hay fever and asthma in humans and livestock (Sahrawat et al., 2018).

A better knowledge of the ecology and biology of invasive, competing species has resulted in increased use and development of more mechanistic-based and dynamic population models for weed management. The use of prediction models is an essential and integral part of plant competition study (Park et al., 2003). Knowing the competition capacity of such a weed is crucial for developing future crop management programs. Different types of competition experiments are used in agricultural studies (Spitters and van den Bergh 1982). Here we applied replacement (substitution) experiments to assess the impact of weed interference on the target crop tomato.

Replacement experiments measure the competition between species by the replacement principle. A range of mixtures is generated, starting with a monoculture of species 1, progressively replacing plants of species 1 with those of species 2 until a monoculture of species 2 is obtained. The replacement-series design (substitutive experiment) was developed to overcome some of the criticisms of the additive design (Gibson et al., 1999, Jolliffe 2000) and is often used to determine which of two species is the most competitive, as well as to gain insight into plant-to-plant interactions (Radosevich 1987). The replacement series is most valuable for providing information about the interactions among species, and these interactions can be categorized as negative, positive, or neutral.

There are four possible outcomes for the interaction of a crop species and a weed when grown in a replacement series: (1) the two observed yield responses are straight lines: The ability of each species to interfere with the other is equivalent, or the two species are located so far apart that no interaction occurs between them, (2) one response curve is concave, and the other is convex: one species is more aggressive than the other (concave response), (3) both response curves are convex, and the total yield of the two species in a mixed stand is less than that of their respective yields in a pure stand: It is a case of mutual antagonism, (4) both response curves are concave, and the total yield of the two species in a mixed stand is greater than that of their respective yields in a pure stand - it is a case of symbiosis.

The advantages of this approach are: a) well-suited design to rank the competitive ability of a species under a given set of conditions, b) appropriate design to examine both competition mechanisms and outcomes between crops and weeds (Akey et al., 1991; Wang et al. 2006) and between two weed species (Blackshaw and Schaalje 1993) or weed biotypes (Higgins and Mack 1987; O'Donovan et al., 1999), c) useful in predicting shifts in species composition over time (Conard and Radosevich 1979; Radosevich and Holt 1984), d) yield ratios can be calculated to describe patterns of resource use and relative aggressiveness among the species (Harper 1977). However, the replacement approach has some disadvantages. In most fields, weed invasions initially increase the number of plants without substitution. In addition, experimental outcomes may depend upon the total plant density selected and specific resource supply conditions used.

In the present study, we applied replacement (substitution) experiments to assess the interference impact of *P. hysteron-phorus* on the target crop – field tomato.

MATERIALS AND METHODS

Plant material. Seeds of *P. hysterophorus* were collected from a highly infested chickpea field in Jordan valley (Kibbutz Degania, 32°42'29"N, 35°34'28"E). Field tomato M-82 seeds were obtained from HUJI, the Faculty of Agriculture, Rehovot.

Seed germination and seedling emergence. Germination of *P. hysterophorus* and Field tomato (M-82) was carried out in a controlled environment (28/22°C day/night, with a 12 h photoperiod).

Plant growth. Uniform seedlings at first to second leaf stage were transplanted in 90 L (60X50x30 cm) styrofoam container filled with a 4:1 ratio of planting mix (20:35:20 coco, peat, tuff, respectively), loamy sand soil (Typic Haploxeralfs) pH 7.5, containing 6% clay, 3.5% silt, 90% sand, no organic matter.

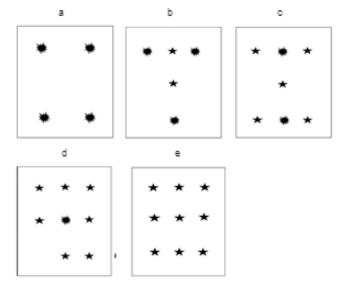


Figure 1. Tomato/Parthenium planting ratios: a- 100/0, b-75/25, c-50/50, d-25/75, e- 0/100, respectively (planting layout were: tomato P. hysterophorus)

The seedlings were planted as shown in Fig. 1, giving a maximal number of a) four tomato seedlings per container, corresponding to field planting spacing of 30 to 40 cm between plants and rows, equal to 16 plants m⁻²), and b) nine *P. hysterophorus* seedling per container (according to weed infestation found in a tomato field in Jezreel valley, equal to 36 plants m⁻²). Plants were grown in a screen house at the Faculty of Agriculture, Food and Environment, The Hebrew University of Jerusalem, Rehovot, Israel (31°54'18"N,

34°48'17"E), under natural daylight and temperatures, and were fertilized with a soluble 20-20-20 (N-P-K) fertilizer and irrigated as required. At harvest time, 35 days after planting, the total shoot fresh and dry biomass were determined. The experiment was conducted with four replicates.

The seedlings were planted in several densities according to the replacement experiment design: 100% crop - No weed, 75% crop - 25% weed, 50% crop - 50% weed, 25% crop - 75% weed and No crop - 100% weed.

RESULTS AND DISCUSSION

Our results show that the presence of *P. hysterophorus* plants caused a reduction of tomato fresh and dry biomass compared to tomato planting alone (Figs 2, 3). Tomato fresh weight was reduced while the competing *P. hysterophorus* plants' fresh weight increased (Table 1). Tomato plants lost 18 to 40% of their F.W. when replaced by *P. hysterophorus* plants, whose F.W. increased by 11 to 75%.

In terms of total biomass accumulation (tomato + P. *hysterophorus*), their combined biomass in all mixture ratios was higher than when species were grown as monocultures. Notably, we found that *P. hysterophorus* biomass was significantly lower when planted alone (Table 1), probably due to severe intra-species competition.

Following these substitution scenarios, expected tomato biomass per unit area (Table 2) predicts losses of up to 85%. This prediction is not surprising, as other studies reported a massive reduction in the biomass of grain sorghum due to competition with *P. hysterophorus* in Ethiopian dryland. Such heavy loss occurs even at low densities of *P. hysterophorus*, e.g., five plants m⁻² (Bajwa et al., 2020).

A large body of evidence supports increased weed competitiveness in fields amended with nitrogen, phosphorus and potassium (DiTomaso 1995; Buhler 2002; Zimdahl 2018).

Even though we amended the competing plants with N:P:K fertilization, we did not reach the high levels occurring in the field reservoir under intensive fertilization. Nevertheless, our findings may serve as a baseline for predicting field competition. We assume that the competitiveness of *P. hysterophorus* in crop fields will be at least as high as that we measured in our controlled experiment.

In addition to the weed/crop competition outcome presented above, we found a strong intraspecific competition between *P. hysterophorus* plants when grown in a monoculture (100/0 ratio). The recorded fresh and dry weight of *P. hysterophorus* plants in monoculture was much lower compared to the weight in the 75/25 weed/crop planting ratio - 202 vs 334g plant⁻¹, respectively (Figs 1 and 2).

Figure 2 shows the relation between raw material consumption (in thd. tonnes) and GDP per capita in PPS at the EU level for 2000-2020 smoothed by the nonlinear curve. The graph suggests nonlinear relation between raw materials consumption and GDP per capita. The relation is moderately negative, the value of $\tau = -0.212$, which became barely statistical significant (p-value<0.05). The results suggest that rising income can moderate raw materials consumption, but after some income level (not determined), it appears that raw materials consumption has risen again.

Invasive weeds are a real threat to agriculture and the environment in Israel (Dafni and Heller 1980; Yair et al., 2019) and the rest of the world (Paini et al., 2016). According to C.L.I.M.E.X. and other modules (McConnachie et al. 2011, Kriticos et al. 2012, 2015), Israel, like most of the Mediterranean region, will suffer from *P. hysterophorus* spreading to almost 100% of the agricultural land, especially in irrigated crops. Field tomatoes, like other row crops, e.g. cotton, maize, and sunflower might be the next target for *P. hysterophorus* infestation in Israel. Our findings indicate the significance of the expected negative impact of *P. hysterophorus* on the field tomato crop, suggesting the need for a non-compromising control.

Table 1. Mean fresh (F.W.) and dry (D.W.) weight of tomato and Parthenium plants in different planting ratios: 25/75, 50/50, 75/25, 100/0, and 0/100, respectively. ANOVA for F.W. (F (7,31) = 3.878, p>0.001) and D.W. (F (7,31) = 9.055, p>0.0001). Capital letters show significant differences between weed and tomato at each planting ratio (t-test p<0.05)

Planting ratio	Parthenium F.W. (g plant ⁻¹)	Tomato F.W. (g plant ⁻¹)	Container total F.W. (g)	
T-100	0	340 ^A (±71.98)	1,360	
T-75 + P-25	210 ^B (±33.65)	307 ^A (± 37.89)	1,343	
T-50 + P-50	262 ^{AB} (±69.32)	$186^{\text{B}} (\pm 36.12)$	1,683	
T-25 + P-75	333 ^A (±118.05)	$196^{\text{B}} (\pm 72.16)$	2,533	
P-100	210 ^B (±24.83)	0	1,894	
Planting ratio	Parthenium D.W. (g plant ⁻¹)	Tomato D.W.	Container total D.W. (g)	
_		(g plant ⁻¹)	_	
T-100	0	52 ^B (±5.49)	211	
T-75 + P-25	41 ^{CD} (±7.99)	$42^{\text{BCD}} (\pm 4.55)$	212	
T-50 + P-50	50^{BC} (±8.78)	31 ^E (±4.06)	317	
T-25 + P-75	64 ^A (±12.25)	40^{DE} (±4.84)	493	
P-100	37^{DE} (±3.21)	0	333	

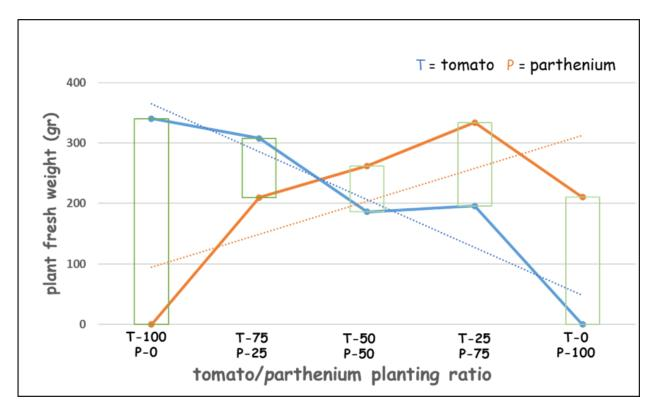


Figure 2. Effect of competition between tomato and Parthenium plants grown at four different ratios on shoot fresh weight

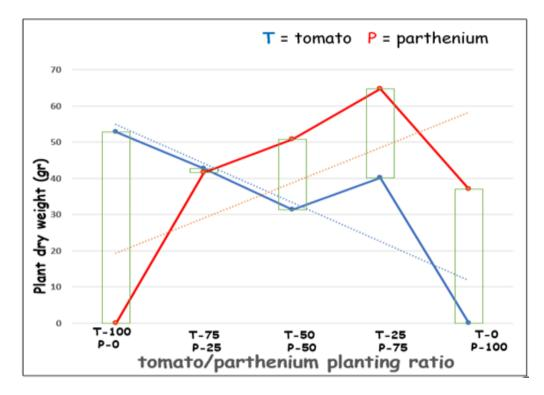


Figure 3. Effect of competition between tomato and *Parthenium* plants grown at four different ratios on shoot dry weight

Planting ratios	Parthenium		Tomato		Total D.W.	Total F.W.
	DW	FW	DW	FW	$(g m^{-2})$	$(g m^{-2})$
	$(g m^{-2})$	$(g m^{-2})$	$(g m^{-2})$	$(g m^{-2})$		
100 -0	0	0	832	5,440	832	5,440
75 - 25	336	1,680	516	3,684	852	5,364
50 - 50	1020	5,240	248	1,488	1,268	6,728
25 - 75	1820	9,352	160	784	1,980	10,136
0 -100	1332	7,560	0	0	1,332	7,560

CONCLUSION

The results of this experiment suggest that *Parthenium hysterophorus* is a harmful weed for the field tomato crop at various establishing ratios. The competition experiment showed that after 35 days of growth, *P. hysterophorus* already caused a massive reduction of tomato fresh and dry shoot weight, even under optimal growing conditions for both species. We expect that *field* conditions will be much less favourable due to the presence of other weeds competing with the tomato crop.

ACKNOWLEDGEMENTS

The study was supported by the Chief Scientist of the Ministry of Agriculture of Israel.

REFERENCES

Adkins, S., Shabbir, A. (2014) Biology, ecology and management of the invasive Parthenium weed (*Parthenium hysterophorus* L.). Pest Management Science, 70, 1023 - 1029.

DOI: <u>10.1002/ps.3708</u>

Akey, W.C., Jurik, T.W., Dekker, J. (1991) A replacement series evaluation of competition between velvetleaf (Abutilon theophrasti) and soybean (Glycine max). Weed Research 31, 63 -72.

DOI: 10.1111/j.1365-3180.1991.tb01744.x

Auld, B.A., Hosking, J., McFadyen, R. (1982) Analysis of the spread of tiger pear and Parthenium weed in Australia. Australian Weeds. 2, 56-60.

Bajwa, Ali A., Nawaz, A., Farooq, M., Chauhan, B.S., Adkins, S. (2020) Parthenium weed (Parthenium hysteronphorus) competition with grain sorghum under arid conditions. Experimental Agriculture 56, 387- 396. DOI: <u>10.1017/S0014479720000034</u>

Blackshaw, R.E., Schaalje, G.B. (1993) Density and species proportion effects on interference between redstem filaree (Erodium cicutarium) and round-leaved mallow (Malva pusilla). Weed Science 41, 594 – 599. DOI: 10.1017/S0043174500076372

Buhler, D.D. (2002) Challenges and opportunities for integrated weed management. Weed Science 50, 273 – 280. DOI: <u>10.4236/ajps.2020.119106</u>

C.A.B.I. (2014) *Parthenium hysterophorus*. <u>http://www.cabi.org/isc/datasheet/45573</u> (accessed 01.16.2023)

Conard, S.G., Radosevich, S.R. (1979) Ecological fitness of Senecio vulgaris and Amaranthus retroflexus biotypes susceptible and resistant to atrazine. Journal Applied Ecology 16,171 - 177.

Dafni, A., Heller, D. (1980) The threat posed by alien weeds in Israel. Weed Research 20, 277- 283. DOI: 10.1111/j.1365-3180.1980.tb01619.x

Dafni, A., Heller, D. (1982) Adventive flora of Israel– phytogeographical, ecological and agricultural aspects. Plant Systematics and Evolution. 140, 1–18. DOI: 10.1007/BF02409894

Dafni, A., Heller, D. (1990) Invasions of adventive plants in Israel. In: F. di Castri. A. J. Hansen and M. Debussche (eds.), Biological Invasions in Europe and the Mediterranean Basin. pp. 135 – 160.

DOI: <u>10.1007/978-94-009-1876-4_8</u>

Dhileepan, K. (2012) Reproductive variation in naturally occurring populations of the weed Parthenium hysterophorus (Asteraceae) in Australia. Weed Science. 2012 60, 571–576. DOI: <u>10.1614/WS-D-12-00005.1</u>

DiTomaso, J.M. (1995) Approaches for improving crop competitiveness through the manipulation of fertilization strategies. Weed Science 43,491 - 497. DOI: 10.1017/S0043174500081522

E.P.P.O. (2013) PQR-EPPO database on quarantine pests. Available: <u>www.eppo.int/DATABASES/pqr/pqr.htm</u> (accessed 01.16.2023)

Gibson, D.J., Connolly, J., Hartnett, D.C., Weidenhamer, J.D. (1999) Designs for greenhouse studies of interactions between plants. Journal of Ecology 87, 1-16.

DOI: <u>10.1046/j.1365-2745.1999.00321.x</u>

Harper, J. L., ed. (1977) Population Biology of Plants. 4th ed. New York: Academic Press. 306 p

Higgins, S.S., Mack, R.N. (1987) Comparative responses of Achillea millefolium ecotypes to competition and soil type. Oecologia 73,591–597. DOI: 10.1007/BF00379421

Jolliffe, P. A. (2000) The replacement series. Journal of Ecology 88, 371-385. DOI: 10.1046/j.1365-2745.2000.00470.x

Kandasamy, O.S. (2005) Parthenium weed: status and prospects of chemical control in India. In: Ramachandra Prasad TV, Nanjappa HV, Devendra R, Manjunath Subramanya A, Chandrashekar S et al., editors. Proceedings of the Second International Conference on Parthenium Management: University of Agricultural Sciences, Bangalore, India. pp. 134–142.

Khan, S.A Aneja, K.R. (2016) Parthenium infestation and yield losses in agricultural crops. Indian Journal of Weed Science 48(4): 428 – 431. DOI: 10.5958/0974-8164.2016.00109.X

Khosla, S.N., Sobit, S.N. (1981) Effective control of *Parthenium hysterophorus* L. Pesticides 15, 18–19.

Kriticos, D. J., Brunel, S., Ota, N., Fried, G., Lansink, A.G.J.M., Panetta, F.D., Prasad, T.V., Shabbir, A., Yaacoby, T. (2015) Downscaling Pest Risk Analyses: Identifying Current and Future Potentially Suitable Habitats for Parthenium hysterophorus with Particular Reference to Europe and North Africa. PLOS ONE, September 1. DOI: 10.1371/journal.pone.0132807

McConnachie, A.J., Strathie, L.W., Mersie, W., Gebrehiwo,t L., Zewdie, K., Abdurehim, A. (2011) Current and potential geographical distribution of the invasive plant *Parthenium hysterophorus* (Asteraceae) in eastern and southern Africa. Weed Research 51, 71–84.

DOI: <u>10.1111/j.1365-3180.2010.00820.x</u>

Matzrafi, M., Raz, H., Rubin, B., Yaacoby, T., Eizenberg, H. (2021) Distribution and Biology of the Invasive Weed Parthenium hysterophorus L. in Israel. Frontiers in Agronomy. Volume 3, Article 639991 <u>https://www.frontiersin.org/articles/10.3389/fagro.2021.639991/full</u>

Murphy, S.T., Cheesman, O.D. (2006) The Aid Trade– International Assistance Programs as Pathways for the Introduction of Invasive Alien Species (a preliminary report). A paper prepared by C.A.B.I. Bioscience, U.K. Centre. 38 p.

Navie, S., McFadyen, R., Panetta, F., Adkins, S. (1996) The biology of Australian weeds. *Parthenium hysterophorus* L. Plant Protection Quarterly. 11, 76 – 88.

Navie, S., Panetta, F., McFadyen, R., Adkins, S. (1998) Behavior of buried and surface-sown seeds of Parthenium hysterophorus. Weed Research 38, 335 – 341. DOI: <u>10.1046/j.1365-3180.1998.00104.x</u>

O'Donovan, J.T., Newman, J.C., Blackshaw, R.E., Harker, K.N., Derksen, D.A, Thomas, A.G. (1999) Growth, competitiveness, and seed germination of triallate/difenzoquat-susceptible and -resistant wild oat populations. Canadian Journal of Plant Science 79,303 – 312. DOI: 10.4141/P98-060

Paini, D.R., Sheppard, A.W., Cook, D.C., De Barro, P.J., Worner, S., Thomas M.B. (2016) Global threat to agriculture from invasive species. Proceedings of the National Academy of Science USA 113(27),7575 -7579. DOI: <u>10.1073/pnas.1602205113</u>

Page, E.R., Tollenaar, M., Lee, E.A., Lukens, L.,Swanton. C.J. (2010) Shade avoidance: an integral component of crop weed competition. Weed Research 50, 281–288. DOI: <u>10.1073/pnas.1602205113</u>

Park, S.E., Benjamin, L.R., Watkinson, A.R. (2003) The Theory and Application of Plant Competition Models: An Agronomic Perspective. Annals of Botany 92(6), 741–748. DOI: <u>10.1093/aob/mcg204</u>

Radosevich, S.A., Holt, J. (1984) Weed Ecology: Implications for Vegetation Management. New York: Wiley. Radosevich, S.R. (1987) Methods to Study Interactions among Crops and Weeds. Weed Technology 1, 190 - 198. DOI: <u>10.1017/S0890037X00029523</u>

Sahrawat, A., Sharma, J., Rahul, S.N., Tiwari, S., Rai, D.V. (2018) Parthenium hysterophorus Current Status and Its Possible Effects on Mammalians - A Review: International Journal of Current Microbiology and Applied Sciences7(11), 3548 -3557.

DOI: <u>10.20546/ijcmas.2018.711.407</u>

Spitters, C.J.T., van den Bergh, J.P. (1982) Competition between crop and weeds: A system approach. In: W. Holzner and N. Numata (eds.), Biology and Ecology of Weeds. Chapter 12, 137-148. DOI: <u>10.1007/978-94-017-0916-3_12</u>

Tamado, T., Ohlander, L., Milberg, P. (2002) Interference by the weed Parthenium hysterophorus L. with grain sorghum: influence of weed density and duration of competition. International Journal of Pest Management 48, 183 - 188. DOI: <u>10.1080/09670870110101739</u>

Yaacoby, T. (2011). Invasive Weeds in the Mediterranean Region. 17th International Plant Protection Congress. Honolulu, Hawaii, U.S.A. 53-s.

Yaacoby, T., Rubin, B. (2014). Parthenium hysterophorus L., a spreading invasive weed in Israel. 4th International

Symposium Environmental Weeds and Invasive Plants. Montpellier, France. pp. 38.

Yaacoby, T. (2019). Control of the invading species Ambrosia confertiflora and Parthenium hysterophorus with Aminopyralid herbicide. In: 15th International Conference on Ecology and Management of Alien Plant invasions (E.M.A.P.I. Prague, Czech Republic. p. 203. Yair, Y., Sibony, M., Goldberg, A., Confino-Cohen, R., Rubin, B., Shahar, E. (2019) Ragweed species (*Ambrosia* spp.) in Israel: Distribution and allergenicity. *Aerobiologia* 35, 85-95.

DOI: 10.1007/s10453-018-9542-6

Zimdahl, R. ed (2018) Integrated Weed Management for Sustainable Agriculture. Philadelphia, PA: Burleigh Dodds Science Publishing. 476 p. DOI: <u>10.4324/9781351114417</u>



 \bigcirc 2023 by the author(s). This article is an open-access article distributed under the terms and conditions of the Creative Commons Attribution (CC BY) license (<u>http://creativecommons.org/licenses/by/4.0/</u>).