An Examination of How Robots, Artificial Intelligence, and Machinery Learning are Being Applied in the Medical and Healthcare Industries

Dr. Kamal Gulati¹, Dr. Keyurkumar M Nayak², B. Shanmuga Priya³, B.Venkatesh⁴, Yedlla Satyam⁵, Dr. Deepak Chahal⁶

¹Associate Professor, Amity University, Noida, Uttar Pradesh, India, drkamalgulati@gmail.com, Orcid ID: 0000-0002-1186-1426 ²Director, University of Mumbai`s Garware Institute of Career Education and Development, India, keyurdhuya@gmail.com ³Assistant Professor (Sr.Scale), Symbiosis Centre for Management Studies - Bengaluru, Symbiosis International (Deemed University), India,

mtssp77@gmail.com

⁴Assistant Professor, CSE-AIML&IoT, VNR Vignana Jyothi Institute of Engineering & Technology, India, venkycaptain@gmail.com
⁵Assistant Professor, Information Technology, CMR Technical Campus, India, yedla.satyam@gmail.com
6Professor, Information Technology, Jagan Institute of Management Studies, Rohini, Delhi, India, Deepak.chahal@jimsindia.org

Abstract

Machine learning techniques are associated with diagnostics systems to apply methods that enable computers to link patient data to earlier data and give instructions to correct the disease. In recent years, researchers have promoted two or three data mining based techniques for disease diagnosis. Each function in machine learning and data mining techniques is built through characteristics and features.

As a part of prognosis, information must be separated from patient data and information retrieved in stored databases and comparative records. For any disease, early diagnosis or diagnosis will determine the chances of a correct recovery. Disease prediction therefore becomes a more important task to support physicians in delivering efficient treatment to people. In health care, data is being created and disposed of at an extraordinary rate compared to the health care sectors. Data for medical profiling is often found in a variety of sources such as electronic health records, lab and imaging systems, doctor notes and accounts. The medical records database will then contain irrelevant data sourced from multiple sources. Preprocessing data and eliminating irrelevant data then immediately opening it up for predictive analysis is one of the significant difficulties of the health care industry.

Keywords:-Health, Mining, Machine Learning, Artificial Intelligence, Healthcare, Deep learning.

I. INTRODUCTION

The database contains two or three data (records) of patients affected with practically the same disease in each category, but its severity will not be the same for each of the participants in a particular category. Treatment, medication, exercise and bill contrast depending on the outcome of the disease. The data in each category is further collected with the help of association inference, which has established its essentiality in disease prediction because of its high predictability. Efficient and fast prediction can be accepted by appropriately coordinating the data based on classification in a tree structure. A hybrid algorithm contributed by Unexpected Forest Algorithm and Fuzzy Decision Tree is designed for classification of medical data and prediction of disease.

Data mining is a vast plethora of methodologies that are applied to titular and complex databases. It eliminates randomness and detects secret systems as these data mining systems are computationally adapted to practically every situation. The advances in data mining were innovative when lucrative data on laptops was removed. Additionally, it licenses customers to continuously check through their data. We use data mining in business neighborhood advance epic data plan, robust multiprocessor laptop and keep abreast of data mining algorithms.

In this data age, we see that data signifies power and achievement. In the light of sophisticated developments like laptops, satellites etc., we have accumulated vast amount of data.

With the presence of computers and tools for increasingly critical levels of care, we began to collect and manage a vast array of data, subject to the ability of laptops to help sort this mix of data. Gave.

Unfortunately, these overwhelming mixes of data set aside on different plans became overwhelming in a brief moment. This mysterious uproar has provoked the development of the Directors' System created database and database.

Fit database manager systems have been a monster asset for managing the titular corpus of data, especially for the lasting conviction of data created from a widely disposed opportunity at any given point.

In addition to the advancement of databases, board structures have added a new huge party of massive levels of data. Today, we have an apparently more remarkable amount of data than we can: from system and practical data to satellite images, text reports and the military getting it. Data retrieval is no longer satisfactory for decision making.

Faced with monster data grouping, we have now worked out new requirements for definitive decision making. We have collected a wide variety of data ranging from explicit mathematical assessments and text records to really confusing data, for example, spatial data, media channels and hypertext archives.

Machine learning includes ideas from various fields such as computational learning theory, artificial neural networks, statistics, stochastic modelling, genetic algorithms, and pattern recognition. Therefore, it includes a general class of methods as indicated by the nature of manipulation that occurs during learning, for example, recognition methods, for example, nearest neighbor or example-based learning, discriminant analysis and Bayesian classifiers. Learning from patient data poses two or three difficulties, as these datasets are characterized by incompleteness (missing parameter values), inaccuracy (systematic or unexpected movements in the data), scarcity (various as well as nonrepresentable patient records not open). is, and inaccuracy (improper selection of parameters).

The increasingly incomparable quality of machine learning in diagnosing disease and organizing and classifying health information will empower the general practitioner and accelerate decision-making in the health center. The health care system records huge amounts of data on patient details and it turns into a tedious and difficult task to separate those data for humans. Machine learning techniques help TPs in building decision support models and explanations about the data. It gives healthcare professionals a fundamental way to examine data and give a better accurate diagnosis of disease. Machine learning techniques used in the health care system require the storage of sufficient data and authorization to use that data.

II. REVIEW OF LITERATURE

Agrawalet al. (2011) They present a strategy for this rapidly becoming multidisciplinary assessment space, summarizing the approaches needed, and differing views on how they are important in some uses in science data evaluation. We do. This paper gives an idea about this rapidly becoming multidisciplinary exam district and structures the essential technology that is fundamental to applications in science and obviously data evaluation. Medical data is a collection of extremely large degrees of data that is generated through the use of person-to-person communication sites, bargaining, scientific experiments, sensor networks and sharing of resources, etc. Gartner attributes the volume to 3Vs velocity, variety, and medical data. Velocity is the rate of a data stream for any given process, for medical data the data rate is exceptionally fast, for example data sharing is at an expedient rate. Exceptionally rapid data growth, for example, streaming data generated in weather reports and stock costs. Variety is a collection of different types of data - structured, semi-structured and unstructured. Structured data is the type that is directly generated by arrangement such as mode. The format used for this type of data is structured, for example relational data. Semi-structured data is a structured and unstructured format, for example, Internet log records. Unstructured data is a type that does not have a structured format such as images and recordings. Volume is the Goliath degree data that goes beyond storage and takes care of the capabilities of the existing system. The lower cost of computation results in more direct collection and storage of data (Bajri et al., 2019). According to the International Data Corporation (IDC), the data volume was 1.8ZB, a ninefold expansion over five years. One researcher proposed the veracity and value of comparatively characterizing medical data at 5Vs.

Verity is a stir in data that traditional software lacks in its ability to differentiate. Data integrity is a concern for decision making as a result of the availability of uproar. For example, agreed community posts that are in an unstructured format are not reliable. The veracity attribute is of most concern to the care of the data (Uddin and Gupta, 2014). Value decisionmaking is the enhancement in the production process which is one of the most essential medical data attributes. The need to use volume, velocity and diversity results in innovative techniques of data storage and visualization (Miklef et al., 2018).

Medical data is of interest to academia and industry because of its applications in data mining, information retrieval, interpersonal organization analysis, opinion mining, and sentiment analysis, etc. Database was invented in 1970 which could store and manage data. As data volumes increased, "share-nothing" architectures were characterized that stored and cycled the data in line with operations. With the development of long-term performance in good communication, sensors, and client interactions, there was a need for better techniques for thinking about such Goliath degree data. Novel techniques were invented to regulate vast expansive data known as "medical data". The application areas of medical data are manufacturing, healthcare, education, media and business management. Loose community analysis, sentiment analysis, business decision making, social recommendation, machine learning, distributed computing, and IoT are related technologies where tremendous amount of data is effectively connected. Medical data is additionally applied in the ICT field for online learning (Huda et al., 2018).

Kumar et al. (2011) : Medical data mining and analysis requires innovative and further built techniques to deal with

mixed types of data efficiently and effectively. Cluster, factorization. regression, univariate support, and classification analysis are fundamental methods used in medical data.Overall, all healthcare relationships around the world have segregated health care data in the electronic method. Healthcare data exceptionally consists of data that draws patients from healthcare efforts as well as what is good for all. The limit of such data is increasingly free. Considering the robustness of the size of electronic healthcare data, it has a kind of multidimensional nature. Thus, we can say that health care data is particularly heavy on the mind. It certainly makes it difficult to extract huge data from this using standard techniques.Despite this, due to advances in the field of encounters, it is currently conceivable to limit fundamental models from science and extraordinarily surprising subjects. Data mining is productive in a situation where huge collections of healthcare data are open.

Shippet al., (2014): Data mining essentially removes monster models that weren't known long ago. These models can then be integrated into the data and important decisions can be visualized with the help of this data. Various benefits are offered by data mining. Some of them have been shown to go along with: it expects a fundamental part in the space of examination and abuse, giving better medical treatment at a reasonable cost, certification of diseases in the early stages, smart health care decision support structure, etc. .Data mining systems are surprisingly fundamental in the healthcare space. They provide better medical support to patients and act in healthcare relationships in various medical affiliation decisions. A piece of the association offered by data mining strategies in health care are: huge number of hospital stays, co-ordination of hospitals, better robust treatment, fraudulent insurance claims by patients as well as providers, readmission of patients, better Sees treatment techniques for a particular party of patients, improves appropriate drug thought structures, etc.As a result of this vast number of reasons, inspectors are heavily affected by the restrictions of data mining. Experts in the healthcare sector use data mining systems extensively. There are different structures of data mining. Some of them are gathering, forming groups, confidently moving away, etc.

Hsuet al. (2016): Every medical data related to patient as well as health related affiliation is important. It is expected to play an important role in the healthcare industry with the aid of such a key asset known as data mining. In fact experts see the proliferation of medical environments as data mining tools, which provide better medical type of help to a vast amount of people at undeniably insignificant cost, better customer relationship directors, better connection of health resources etc. .

It provides important data in health care that may be fundamental to decision making for the Board, for example, evaluation of medical staff, decisions related to health insurance logic, certification of treatment, contamination prediction, etc.

Proper evaluation of data mining is used to anticipate different diseases. Proposed a data mining technique to regulate the deal with the outcome and proposed new data mining principles and proposed reforms to additionally strengthen the health care infrastructure.

Bhardwajet al. (2011): Healthcare covers simple examples of diagnosis, treatment and avoidance of confusion, injury and other physical and mental barriers in individuals. The healthcare business is progressing at a rapid pace in various countries. The healthcare business should undeniably be the spot with rich data because they create a tremendous degree of data, including electronic medical records, administrative reports, and other benchmarking searches. These health care data are used at any rate. As talked about in 2.0, data mining can discover new and tremendous data from these monster versions of data. Data mining in health care is more commonly being used to represent the prognosis of various diseases as well as support diagnostics for experts' clinical decision-making. The discussion on the various methods used in the healthcare profession is set aside as follows.

Narayananet al. (2012) : The specific district is used to find the fundamental changes in the data set. Bo Mutilation et al used three different discrepancy assertion techniques, standard support vector data illustration, thickness induced support vector data illustration and Gaussian mixing, to focus on the accuracy of the discrepancy that is comparable to that of the lever issue dataset. There is major confirmation on a dataset that has been received from the UCI. The method focuses on the use of AUC accuracy. The results obtained by the standard for the appropriate dataset were 93.59%. Whereas the conventional standard deviation obtained from practically identical dataset is 2.63. Sketchy datasets are willing to be open across all datasets, anomaly district would be an unusual structure to address this matter, yet since there is only one particular paper examining this technique, we cannot comment on a tremendous pile on adequacy. can of law.

III. RESULTS

Following are the main components of Pregel:

- (i) Vertex class: This is used for allocating state of vertex. Vertices share message with others only after their state if allocated- active or inactive. Vertex.
- (ii) Message class: This is used for sending and receiving messages amongst vertices. This is shared in supersteps, i.e. superstep i send message to superstep i+1 and share their states.

Also public key is used in the beneath form:

 $\{ c, d, l, z_1 \} \\ \{ c, d, l, z_2 \}$

 $\{c, d, l, z_n\}$

Private key---- { c, d, l, t}

 $\{ c, d, l, (t_1, t_2, t_3....t_n) \}$

It is motivated as Pregel like system for distributed approach. It is based on Bulk Synchronous model introduced by Leslie Valiant. There are some more functionalities included in Giraph as compared to Pregel – master computation and out-of-core computation. It is fault-tolerant library. It is open source and also Java implementation of Pregel model (Martella et al., 2017). It can run large number of edges in graph with parallel computations.

Giraph is implemented using MapReduce in following phases In this phase, social graph file containing nodes and edges information is sent to master node. Master node checks the input format and after processing file is compatible to be sent to worker nodes. Worker nodes are configured in this phase.

(i) In this phase, worker nodes are distributed using MapReduce. Messages are exchanged in these nodes through vertex communication APIs. Local computation is done on these nodes and based on requirement graphs are manipulated and processed. HDFS (Hadoop Distributed File Systems) is also used in this phase to store and fetch the social graph file.

(ii) In this phase, outputs from processed nodes are analyzed, and processing is deployed for proper output format. Combined output is sent for analyzing the social graph.

The sample code for running giraph job on Hadoop and Mapreduce is as follows:

- 1. Create directory in HDFS using following commands: hadoop fs –mkdir input hadoop fs –mkdir output
- 2. Copy social graph text file in input directory on HDFS hadoop fs –put example.txt input
- 3. Running job on Mapreduce

This job calculates the shortest path in social graph on distributed nodes. Source to use for job is given in command as Simple Shortest Paths Vertex. source=1; this can be changed to any vertex. Json Long Double Float Double Vertex Input Format is used as input format and Id With Value Text Output Format is used as output format. Also utilization of private key can be done like this:

 $\label{eq:c_c} \left\{ \begin{array}{l} c,\,d,\,l,\,t_1 \right\} \\ \left\{ c,\,d,\,l,\,t_2 \right\} \\ \left\{ \begin{array}{l} c,\,d,\,l,\,t_3 \right\} \\ . \end{array} \right.$

$\{c, d, l, t_n\}$

Terms which are used in this command are as follows:

- (i) –vif used for Vertex Input Format
- (ii) -vip path of data for input in HDFS
- (iii) –of output format
- (iv) -op path of data for output in HDFS
- (v) –ca custom argument for key value

There are many other algorithms and techniques which can be processed on distributed platform using Giraph on Hadoop and MapReduce. Packages which are used for specific purpose in Giraph are as follows:

- (i) org.apache.giraph.benchmark used for benchmark optimization
- (ii) org.apache.giraph.conf Graph configuration
- (iii) org.apache.giraph.examples- used for predefined Giraph examples
- (iv) org.apache.giraph.graph graph objects
- (v) org.apache.giraph.master functionality for graph coordination
- (vi) org.apache.giraph.types graph types
- (vii) org.apache.giraph.partition- graph conversion in subgraphs Classes which are used for specific purpose in Giraph are as follows:
- (i) Page Rank Computation PageRank implementation
- (ii) Shortest Path Computation Shortest Path algorithm
- (iii) Max Computation Max value in graph
- (iv) Random Walk Computation Random walk on graph
- (v) Simple Shortest Path Computation Basic

Pregel shortest path

It is observed that Graphics processors provide more speed in terms of response time as compared to CPU.

Deep learning based recommender systems is used with deep feed-forward model.

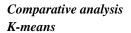
The benefit of having multiple secret keys is that a user can create multiple signature with the help of DSA.

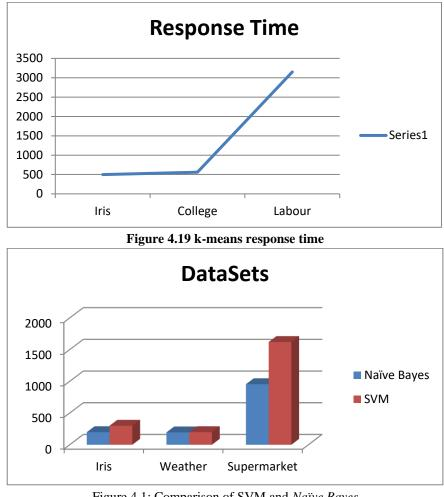
It is clear that as the numbers of instances are increased, response time increases linearly.

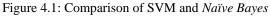
It is concluded that large-scale datasets cannot be deployed directly using centralized approach.

SVM and Naïve Bayes

Support Vector Machine (SVM) also implemented on Medical data technologies.







Comparative analysis on CPU and GPU

CPU i.e. linear approach and on GPU i.e. parallel approach. These algorithms are implemented using Iris dataset and Weka library. Google Colab using Python 3 and GPU are used for implementing and comparing response time. Figure depicts K-means and SVM algorithms using CPU and GPU. It is clear that response time is very less using GPU.

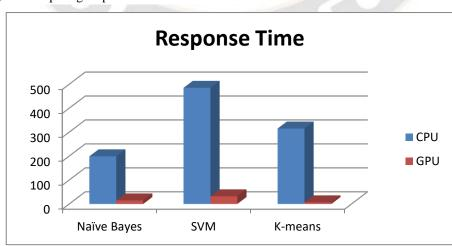


Figure 2: Response Time

K-prototype on MapReduce

Speedup improvement is validated by comparing $K_1(K-Prototype on 1 node)$ with K_m (K-Prototype on 5 nodes). *Dataset description*

In experiment analysis, Hadoop 1.2.1 using VMWare is used. K-prototype works on numerical and categorical data using HDFS.

It is depicted that K-prototype is deployed on single node and multiple nodes to analyze the difference in CPU time. K-prototype1 is implementation of

K-prototype on 1 node,K-prototype3 is implementation of

K-prototype on 3 nodes, and K-prototype5 is implementation of K-prototype on 5 nodes.

Kprototype1 is the implementation of K-prototype on 1 node,Kprototype3 is the implementation of K-prototype on 3 nodes, and Kprototype5 is implementation of K-prototype on 5 nodes.

In this research work, it is observed that K-means can perform well for numerical data. Medical data is collection of numerical as well as categorical data. K-means is not efficient for categorical data as it is based on distance measure using geometric space.

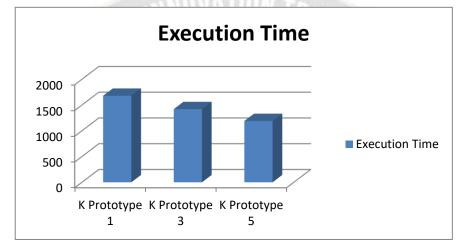
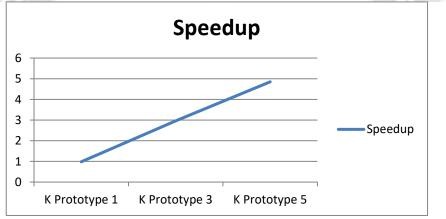


Figure 3: k-prototype

K-prototype algorithm is implemented in the research work, which uses Euclidean distance for numerical and Hamming distance for categorical data. Intelligent splitter is proposed in this research work which splits numerical and categorical data before sending data to Mapper and Reducer. Approximately linear speedup is achieved using proposed approach.





Different risks exist to PC structures and the data they contain starting from the inside and outside affiliations. A few normal risks mix toxic codes, for instance, viruses, redirections, or worms. Hurtful code regularly takes advantage of shortcomings in working plan programming yet depends, furthermore, upon genuine lacks, for instance, the inability to convey, update or train workers in the usage of antivirus programming. Compromising code could attract refusal of alliance attacks, duplicate, data robbery and various blocks. Attacks by irrefutable harmful code, for instance, the Melissa or Love bug viruses include the bet of "specialists", and International Journal on Recent and Innovation Trends in Computing and Communication ISSN: 2321-8169 Volume: 10 Issue: 2s DOI: https://doi.org/10.17762/ijritcc.v10i2s.5947 Article Received: 18 October 2022 Revised: 10 November 2022 Accepted: 24 December 2022

outsiders with objective to hurt unequivocal affiliations or network tries considering everything.

Insiders with restricted choice to network undertakings and disdain against their manager actually release the most trickery to not convey anything of truly set up specialists unexpectedly committing messes up.

For individuals with risk concerning protecting the security of modernized data assets, the epic component survey is that each PC structure with its host association has its own security deficiencies or shortcomings. To keep the probability of dishonesty from bets, affiliations ought to play out a data security risk assessment which fills in as the foundation for a data attestation plan. Since PC security is relative, for instance There is no such thing as absolutely security, a data request plan endeavors to apply practical control measures to lessen to satisfactory levels the probability of episode to a relationship from likely risks. Around the day's end, the data attestation plan should control risk.

IV. CONCLUSION

General algorithms work through structures shown at the initial specific events of validation, development, transformation, and standard judgment to find surprising solutions to issues of prediction and strategy. Gases are used in data mining to settle speculations about positions between factors such as partnership rules or any other internal formalism. One load of RA is that the techniques are difficult to unravel. Furthermore, they do not provide explanatory factual measures that enable the client to see value in driving motivation why the technique appeared on a particular strategy.

Decision trees (DTs) seem to be explicitly used in decision evaluation, where each non-terminal center looks at the test or data for a considered decision. Subject to the accepted result of the test, one chooses a particular branch. To organize a particular data thing, one starts at the origin and follows the assertion until reaching the terminal neighborhood (or leaf); till then the decision is made.

REFERENCES

- Sobia Wassan, Chen Xi, Tian Shen, Kamal Gulati, Kinza Ibraheem, Rana M. Amir Latif Rajpoot, "The Impact of Online Learning System on Students Affected with Stroke Disease", Behavioural Neurology, vol. 2022, Article ID 4847066, 14 pages, 2022. https://doi.org/10.1155/2022/4847066
- [2] Sobia Wassan, Tian Shen, Chen Xi, Kamal Gulati, Danish Vasan, Beenish Suhail, "Customer Experience towards the Product during a Coronavirus Outbreak", Behavioural Neurology, vol. 2022, Article ID 4279346, 18 pages, 2022. https://doi.org/10.1155/2022/4279346
- [3] Dhiman, G.; Juneja, S.; Viriyasitavat, W.; Mohafez, H.; Hadizadeh, M.; Islam, M.A.; El Bayoumy, I.; Gulati, K. A

Novel Machine-Learning-Based Hybrid CNN Model for Tumor Identification in Medical Image Processing. Sustainability 2022, 14, 1447. https://doi.org/10.3390/su14031447

- [4] Akanksha, E., Sharma, N., & Gulati, K. (2021, January). OPNN: Optimized Probabilistic Neural Network based Automatic Detection of Maize Plant Disease Detection. In 2021 6th International Conference on Inventive Computation Technologies (ICICT) (pp. 1322-1328). IEEE.
- [5] Gulati, K., Boddu, R. S. K., Kapila, D., Bangare, S. L., Chandnani, N., & Saravanan, G. (2021). A review paper on wireless sensor network techniques in Internet of Things (IoT). Materials Today: Proceedings.
- [6] Gulati, K., Kumar, S. S., Boddu, R. S. K., Sarvakar, K., Sharma, D. K., & Nomani, M. Z. M. (2021). Comparative analysis of machine learning-based classification models using sentiment classification of tweets related to COVID-19 pandemic. Materials Today: Proceedings.
- [7] Wisetsri, W., R.T.S., Julie Aarthy, C.C., Thakur, V., Pandey. D. and Gulati K. (2021), Systematic Analysis and Future Research Directions in Artificial Intelligence for Marketing. Turkish Journal of Computer and Mathematics Education (TURCOMAT), 12(11), 43-55.
- [8] Akanksha, E., Sharma, N., & Gulati, K. (2021, April). Review on Reinforcement Learning, Research Evolution and Scope of Application. In 2021 5th International Conference on Computing Methodologies and Communication (ICCMC) (pp. 1416-1423). IEEE.
- [9] Singh, U. S., Singh, N., Gulati, K., Bhasin, N. K., & Sreejith, P. M. (2021). A study on the revolution of consumer relationships as a combination of human interactions and digital transformations. Materials Today: Proceedings.
- [10] Gulati, K., Boddu, R. S. K., Kapila, D., Bangare, S. L., Chandnani, N., & Saravanan, G. (2021). A review paper on wireless sensor network techniques in Internet of Things (IoT). Materials Today: Proceedings.
- [11] SANGEETHA, D. M., PRIYA, D. R., ELIAS, J., MAMGAIN, D. P., WASSAN, S., & GULATI, D. K. (2021). Techniques Using Artificial Intelligence to Solve Stock Market Forecast, Sales Estimating and Market Division Issues. Journal of Contemporary Issues in Business and Government, 27(3), 209-215.
- [12] Dovhan, O.D., Yurchenko, O.M., Naidon, J.O., Peliukh, O.S., Tkachuk, N.I. and Gulati, K. (2021), "Formation of the counter intelligence strategy of Ukraine: national and legal dimension", World Journal of Engineering, Vol. ahead-of-print No. ahead-of-print. https://doi.org/10.1108/WJE-06-2021-0358
- [13] Billewar, S.R., Jadhav, K., Sriram, V.P., Arun, D.A., Mohd Abdul, S., Gulati, K. and Bhasin, D.N.K.K. (2021), "The rise of 3D E-Commerce: the online shopping gets real with virtual reality and augmented reality during COVID-19", World Journal of Engineering, Vol. aheadof-print No. ahead-of-print. https://doi.org/10.1108/WJE-06-2021-0338

- [14] Sanil, H.S., Singh, D., Raj, K.B., Choubey, S., Bhasin, N.K.K., Yadav, R. and Gulati, K. (2021), "Role of machine learning in changing social and business ecosystem – a qualitative study to explore the factors contributing to competitive advantage during COVID pandemic", World Journal of Engineering, Vol. ahead-ofprint No. ahead-of-print. https://doi.org/10.1108/WJE-06-2021-0357
- [15] L. M. I. L. Joseph, P. Goel, A. Jain, K. Rajyalakshmi, K. Gulati and P. Singh, "A Novel Hybrid Deep Learning Algorithm for Smart City Traffic Congestion Predictions," 2021 6th International Conference on Signal Processing, Computing and Control (ISPCC), 2021, pp. 561-565, doi: 10.1109/ISPCC53510.2021.9609467.
- [16] S. L. Bangare, S. Prakash, K. Gulati, B. Veeru, G. Dhiman and S. Jaiswal, "The Architecture, Classification, and Unsolved Research Issues of Big Data extraction as well as decomposing the Internet of Vehicles (IoV)," 2021 6th International Conference on Signal Processing, Computing and Control (ISPCC), 2021, pp. 566-571, doi: 10.1109/ISPCC53510.2021.9609451.
- [17] V. P. Sriram, K. B. Raj, K. Srinivas, H. Pallathadka, G. S. Sajja and K. Gulati, "An Extensive Systematic Review of RFID Technology Role in Supply Chain Management (SCM)," 2021 6th International Conference on Signal Processing, Computing and Control (ISPCC), 2021, pp. 789-794, doi: 10.1109/ISPCC53510.2021.9609414.
- [18] A. Agrawal, S. Misra, R. Narayanan, L. Polepeddi, and A. Choudhary, "A lung cancer outcome calculator using ensemble data mining on SEER data," Proceedings of the Tenth International Workshop on Data Mining in Bioinformatics (BIOKDD), pp. 1–9, 2011.
- [19] A. Agrawal, S. Misra, R. Narayanan, L. Polepeddi, and A. Choudhary, "Lung cancer survival prediction using ensemble data mining on seer data," Scientific Programming, vol. 20, no. 1, pp. 29–42, 2012.
- [20] Bajri Ali, U. Khan, A. Tufail and M. Kim, "Analyzing potential of SVM based classifiers for intelligent and less invasive breast cancer prognosis," Second International Conference on Computer Engineering and Applications, pp 313-319, 2019.
- [21] Birst Inc., http://www.birst.com.
- [22] Brian Hay "Storm Clouds Rising: Security Challenges For Iaas Cloud Computing" 44th Hawaii International International Conference On Systems Science (HICSS-44 2011), Proceedings, 4-7 January 2011
- [23] C. A. Shipp, A study on diversity in classifier ensembles. University of Wales, Bangor, 2014.
- [24] C. Hsu, "Generalizing self-organizing map for categorical data," IEEE Transactions on Neural Networks, vol. 17, no. 2, pp. 294–304, Mar. 2016.
- [25] Huda. Burges, "A tutorial on support vector machines for pattern recognition," Data Mining and Knowledge Discovery, vol. 2, no. 2: pp. 121-168, 2018.
- [26] Dharminder Kumar and Deepak Bhardwaj, "Rise of Data Mining: Current and Future Application Areas", IJCSI

International Journal of Computer Science Issues, Vol. 8, Issue 5, No 1, September 2011.

- [27] Miklef, "Addressing cloud computing security issues", Department of Product and Systems Design Engineering, University of the Aegean, Syros 84100, Greece, Future Generation Computer Systems 28 (2018) 583–592.
- [28] Uddin, "Addressing cloud computing security issues", Department of Product and Systems Design Engineering, University of the Aegean, Syros 84100, Greece, Future Generation Computer Systems 28 (2014) 583–592.