A Novel Approach for Speech to Text Recognition System Using Hidden Markov Model

Babu Kumar¹, Ajay Vikram Singh², Parul Agarwal³ ¹Department Of AIIT, Amity University,Uttar Pradesh, India <u>kbabu551@gmail.com</u> ²Department Of AIIT, Amity University Uttar Pradesh, Noida India <u>Avsingh1@amity.edu</u> ³Department Of Computer Science, Jamia Hamdard University, New Delhi India <u>pagarwal@jamiahamdard.ac.in</u>

Abstract—Speech recognition is the application of sophisticated algorithms which involve the transforming of the human voice to text. Speech identification is essential as it utilizes by several biometric identification systems and voice-controlled automation systems. Variations in recording equipment, speakers, situations, and environments make speech recognition a tough undertaking. Three major phases comprise speech recognition: speech pre-processing, feature extraction, and speech categorization. This work presents a comprehensive study with the objectives of comprehending, analyzing, and enhancing these models and approaches, such as Hidden Markov Models and Artificial Neural Networks, employed in the voice recognition system for feature extraction and classification.

Keywords-Hidden Markov Model, Artificial Neural Network, feature extraction, speech categorization

I. INTRODUCTION

The articulation of distinct vowels and consonants constitutes speech. Humans generally express their words in a trained or acquired language. The person's ear receives the speech, and the brain processes the speech to create the required action, response, or emotion. Speech recognition involves both database development (training) and recognition methods. Collecting speaker audio samples and extracting word properties characterize database creation. Recognition identifies spoken words by comparing the current and recorded voice features. Real-time recognition compares the chances of an unidentified verbal word to a record of recognized disputes, then picks the highest probability word. There are two types of speech recognition: text-dependent and text-independent. To reduce computing time, they employed the MFCC technique for feature extraction. In the step of matching features, Euclidean distance was used as the similarity criterion. Due to the great precision of the employed algorithms, they obtained a voice command system with high precision.

The first training consisted of one repeat for each command, followed by one repetition for each command during testing sessions. The resulting mistake rate was 15%. Second, they doubled the number of training samples and obtained error rates of zero [4]. Both modules demonstrated successful identification rates in both clean and loud areas where they were tested. These recognition rates are quite effective when compared to those of comparable systems. In both contexts, the multi-speaker mode outperformed speaker-independent mode in terms of recognition rates. Then, the Hidden Markov Model is castoff to train these characteristics into the HMM constraints and to calculate the log-likelihood of full speech samples.

Speech acknowledgment, often identified as automated speech recognition (ASR), is the process of translating an audio input into text data using an artificial intelligence system. Speech recognition structures are divided into inaccessible word recognition and incessant speech recognition based on the speech modality based on the speaker mode, voice recognition systems can be categorized as either speaker-dependent or speaker-independent.

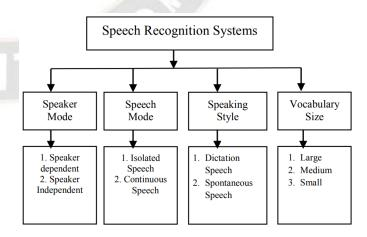
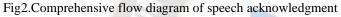


Fig 1. Organization of Speech Recognition Structure

Figure 2 depicts a generalised flow diagram for a voice recognition system. The speech pre-processing step includes noise reduction from the input voice signal, among other things. The feature extraction stage involves creating Unique, concise speech signal representation. The classification stage uses AI-based techniques to recognize speech.





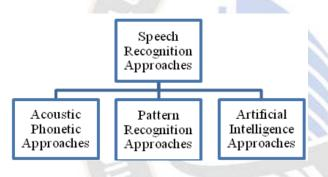


Fig 3. Principal Speech Recognition Methodologies

In audio phonic techniques, phonemes are extracted and identified from the speech stream. In this method, the phantom analysis evaluates the audio properties of various phonic units. The steady acoustic zone is subsequently separated and labeled. The proper word is selected using segmented and phonetic labeling [4]. Pattern recognition approaches comprise two core processes: pattern recognition and pattern comparison. The system is taught using labeled data in pattern training, and unidentified speech is matched to trained labelled data in pattern comparison [4][5]. Artificial intelligence approaches integrate auditory phonetic and pattern recognition methods. Classification criteria are generated from linguistic, spectrogram, or phonetic information of the voice stream in this approach [4].

II. LITERATURE SURVEY

The author [1] has built many strategies for automatic voice recognition systems using various withdrawal and organization expertise. Approaches like PCAE, ICAU, and ZCRK produce good outcomes for voice acknowledgment systems with a limited vocabulary, but they are sensitive to noise, and provide superior results for average and huge terminology speech recognition systems but achieve unwell when contextual sound is present. Various techniques can provide robust performance for noisy data. KNNA and Nave Baiyes classification are humble but only work well with short vocabulary datasets. SVM works better with medium-sized data, although training time was longer with large datasets. For huge datasets, neural networks also necessitate a lengthy training period. Contempt the detail that various approaches for voice recognition have been utilizable with promising results, there was still room for noisy voice recognition, unplanned speech recognition, and big data speech recognition.

The author [2] proposed the core concepts and strategies for speech recognition. The many options available for constructing an ASR system were fully outlined, along with their benefits and drawbacks. The performance of the ASR system was determined by two elements. The first technique used was feature extraction, and the second was a voice recognition approach tailored to the specific language. In this paper, the author attempted to present a comprehensive assessment of research on voice recognition as well as the technological and statistical progress of this topic. Despite the fact that important techniques have been developed over the previous two decades, the author is aware that all of these approaches are significant and diverse.

The HMM-based voice recognition system has been covered in this [3] by the author. Based on this comprehensive research, it has been determined that MFCC was the most popular choice for noise-resistant feature extraction of speech, and that HMM was the most effective modelling technique overall due to its ability to simultaneously improve identification accuracy and speed.

The author [4] has reviewed various feature extraction and recognition strategies, and it can be stated that the performance of the MFCC methodology was superior to that of the LPCC technique. Speech recognition is a difficult and intriguing topic in and of itself. It has been determined that HMM is the most effective method for creating language models. Speech recognition has produced a technical impact on society and captivated scientists as an essential regulator. It was hoped that this study would provide ASR's research team with insight and motivation.

The author [5] introduced mSLAM, a multilingual model that has been trained to represent dialog and text in a common depiction space. The model was skilled on 51 languages using w2v-BERT and 101 languages using SpanBERT trained the model on unlabeled and matched speech-transcript data using an unique TLM goal to enhance depiction distribution across

the two modes it beats voice baselines on speech execution of tasks while keeping ASR quality.

Master a novel approach for the combined display of speech and text that the author [6] has disclosed. It performed better than the current state of the art when it comes to speech recognition and speech translation tasks. In order to solve the challenge of joint representation, Maestro first aligns text and voice and then trains a text depiction to be compatible with a W2v-BERT speech model. Because of this, the ASR is significantly improved by 9%, and the ST improved by 2.8 BLEU.

The author [7] proposed the development of a voice recognition system for speech recognition in noisy environments. The work modifies the MFCC method, which cannot extract speech signal features at lower frequencies. Proposed was an effective voice recognition system that combines MFCC features with frequency sub band breakdown utilising subband coding. Compared to the existing MFCC technique, the HMM network's improved recognition is a result of the two input features. It has been noted that the implemented system is more effective for correct qualification and recognition compared to the existing method.

The author [8] presented self-supervised speech representation learning using w2v-BERT. w2v-BERT consisted of a incompatible unit for discretizing unceasing speech and a disguised prediction module for performing disguised linguistic modelling on the discretized speech. The improvement also applies to a more difficult internal dataset. The author also offered an examination of the significance of the incompatible component in w2v-masked BERT's language modeling capability.

In addition to 6,000 hours of tagged speech data, one million hours of unlabeled speech data are utilised to construct acoustic models. Using student-teacher learning, the author [9] streamlined target generation without decoding or confidence modelling. To optimise storage and parallelize the goal generation, the author stored the teacher model's most valuable logits. The author established the concept of planned learning, which involves interleaving unlabeled and labelled data learning.

The author [10] devised and constructed a laser transmission system for voice signals, using the CMU ARCTIC database to test the technology. The author employed the most prevalent embedded deep learning models for voice recognition The TDNN and LSTM for voice recognition can achieve 18.09% WER, demonstrating that laser transmission of speech signals utilising deep learning models for speech recognition is viable. Leveraging this paper's study, the author demonstrated a method for using voice cypher to open smart locks, demonstrated the hardware design architecture for laser transmission of speech signals, and executed TDNN and LSTM deep learning models on the embedded ARM processor. Deep learning voice recognition processes the incoming laser transmission speech stream to generate a character set. Using the LCS similarity comparison method, it compares the character set of the voice cypher delivered by the laser to the user's pre-recorded speech cypher. Author sentences consisting of 7 to 15 words were utilised as the unlocking cypher, and the maximum criterion for matching similarity is set at larger than 70%. In this instance, it was opened, since the voice recognition result of WER within 37.27 percent may pass the cypher verification method and unlock the door lock with a success rate of 95%. While enhancing security, usability is also improved. Future smart locks that employ lasers to broadcast voice encryption may be able to implement the technique presented in this study. The author presented two optical communication circuits of his own invention for the transmitter and receiver. Although there were no significant innovations in the circuit architecture. Unavailable in the market is the application of optical communication transmission in conjunction with sophisticated speech recognition to open the lock.

The author [11] conducted a comparative analysis of the most advanced Bangla speech-to-text conversion systems in terms of dataset size, feature extraction approaches, methodologies employed, toolkits, and accuracy. In addition, this study elaborates on the obstacles connected with Bangla voice processing research, the applications of automated speech-to-text conversion in several domains of the Bangla language, and prospective future research directions. Speech recognition is currently utilised for live subtitling on television, dictation tools in the healthcare system, automobile systems, military applications, and off-line speech-to-text conversion for the education system in several languages. To reach extremely high levels of precision in any of these applications, human editing of the output is required. However, we are unable to utilise these sorts of apps in our native language due to a lack of resources and research in this field. Recent study in a controlled context with a limited vocabulary yielded encouraging outcomes.

The author [12] compared 4 Speech-to-Text winidows, including Google, Naver CSR, Watson, and Azure, when transliterating Korean-speaking foreigners. Respondents were recording themselves reciting a prepared sentence, which was then fed individually into the ST engine to create the recorded text. The presentation of the engine was divided into various categories. The presentation contrast findings may be utilised to establish the appropriate STT engine for developing STT-based or AI-based apps for the asian Language Spoken by Foreigners.

The author [13] used speech-to-text (STT) to record human speech. The system extracted, classified, and recognised speech in many ways. The suggested system classifies voice using CNNs. CNN, a self-optimizing neural network, classifies input signals on its own. Convolutional and pooling layers extract high-level features, while FC layer classifies the data. Databases store prerecorded speech. Database testing and training are crucial. Samples from the training database are tested in the training phase. Each sample's characteristics were merged to form a feature vector. The system extracts a sample's attributes when it's analysed. The most related attributes are output. System design utilised MATLAB (V2018a).

The author [14] has identified several strategies that come under STT and TTS and has researched their applications and uses. In STT, the author may conclude that HMM is a superior speech-to-text converter, despite its shortcomings, due to its computational feasibility. Similarly, under TTS systems, formant synthesis employing parallel and cascade synthesis is the most effective converter. The widespread usage of hybrid machine translation is owing to its incorporation of both rulebased and statistical machine translation approaches. It ensures the development of syntactically linked and grammatically accurate text, as well as text smoothness, rapid learning ability, and data collection, which are components of SMT.

The author [15] described JoeyS2T, an extension of the JoeyNMT toolset for the ASR and ST tasks of spoken language processing. JoeyS2T was characterized by its simple design, priority on simplicity, accessibility and repeatability in its code and documentation. The code was self-contained and needed minimum prior familiarity with speech or language processing. JoeyS2T scored comparably to or better than other ASR or ST code bases in benchmark tests, but having far less sophisticated code. Future additions may need support for cutting-edge architectures such as wav2vec and Conformer, despite the fact that its functionality was kept to a minimum.

III. FEATURE EXTRACTION PROCEDURE

The amputation of voice signal features is a vital component. There are several strategies for extracting features from speech signals, such as arithmetical approaches, and many more like this. This section discusses the key feature extraction strategies used for automated voice recognition. A single speech transmission carries speaker-specific information. While the human brain can distinguish different speakers based on dialect, speaking style, speech context, and emotional state, building identification algorithms based on these traits is impracticable due to their enormous complexity. Using pitch, intensity, formant frequencies, and related parameters, effective identification algorithms may be created.

In two ways, Feature extraction helps identify speakers by low-level features. The extraction creates enough information for effective speaker categorization and captures it in an efficient form and size. Second, feature extraction is a data reduction method that captures the speaker's main attributes at a low data rate. The feature extractor converts digitizeditised speech into feature vectors. In speech recognition systems, several feature extraction approaches are utilized. It helps to achieve the objective of identifying speakers based on lowlevel attributes [3]. The presence of rhythmic patterns in the speech signal supports the use of the cepstral approach for feature extraction from our speech data. The extraction offers enough information in speaker identification to allow for accurate speaker discrimination.

Lined analytical cepstral constants and Mel-frequency cepstral constants are retrieved from the relevant windowed voice examples for comparison. The following describes how to extract these features:

1. LPAC is a approach that approximates a voice trial as a lined mixture of previous dialog models. Linear estimate is commonly employed in low-bit-rate voice broadcast. The LPAC characteristics are produced by minimizing the sum of sharpened changes between the definite and linearly predicted speech models. Eq. 1 gives the forecast of a voice sample x(n):

 $\mathbf{x}(\mathbf{n}) = \sum \mathbf{i} = 1 \operatorname{paix}(\mathbf{n} - 1) \tag{1}$

where x(n) represents the model actuality foretold, $x(n \ I represents the preceding sample, P represents the instruction, and I represents the forecast quantity.$

2. MFCC is cepstrum coefficients that may be calculated from any audio source. The MFCC is figured using the Mel scale by smearing a series of triangle band pass filters to a windowed sample's discrete Fourier transform (DFT) and then taking a discrete cosine transform of the resultant logarithmic power spectrum. This assistances to well depict the language's lively variations. The following equation can be used to convert a voice sample regularity constituent to its Mel scale equivalent:

$$Mel(f)=1127log(1+f700)$$
 (2)

where f denotes the occurrence module to be transformed to its Mel worth.

IV. EXPERIMENTATION DATA

This work makes use of two databases, both of which include strings of the spoken numerals 1-9. The sample rates in the databases differ, and more information about these two datasets is provided below:

1. From the Center for Spoken Language Considerate folder, a total of twenty speakers (eleven females and nine men) are utilized. Each speaker repeats the numerals 1 through 9 sixteen times. This database features an 8 kHz sample rate and 16-bit encoding, provides further information on this.

2. Texas Instruments and Massachusetts Institute of Technology Digits database 326 speakers (201 males, 150 females) were taken from this dataset, split evenly into exercise and challenging sets. This database's sample rate is 30 kHz, with 26-bit programming, contains further information about this.

A. Principal Component Analysis

The major constituent investigation is a nonlinear approach for extracting arithmetical features. It is founded on the calculation of voice data eigenvectors. It is modest, quick, and straightforward to smear to any type of speech [6]. PCA is demonstrated superior for gaussian data. The accuracy of language recognition for PCA is lower for incessant and impulsive speech[7]. PCA technique is frequently used to reduce MFCC characteristics and other structures[8].

B. Sovereign Module Analysis

Autonomous component examination is another approach of nonlinear feature abstraction that might produce promising results when applied to data that is not of the Gaussian distribution. The PCA is expanded upon by the ICA. In addition, the ICA technique may be used to reduce the dimensionality of features. [9][10][11].

C. Zero Crossing Recognition

In zero-crossing recognition techniques, the zero voyage of a voice indication over a specified channel is monitored in order to distinguish spoken words [12]. For zero crossing measurement, the original signal or first speech signal derivative was utilised [13]. This approach is typically impacted by noise and may yield less precise results for voiceless fricatives [14].

D. Rectilinear Predictive Coding

Frame-by-frame, Linear Predictive Coding processes audio data. In this method, voice sign is initially pre-established for each edge. Windowing is then done to the signal. Each windowed frame is thus automatically associated. The order of LPC is determined by the signal's maximum autocorrelation, and the final resultants serve as LPC constants. LPC is simple and straightforward to device, but is often reserved for tiny vocabularies. Again, LPC achieves poorly for identically spoken vowel words. [15].

E. Hidden Markov Model

HMM is applicable to both standalone and linked word recognition. In HMM, signals are characterized as either piecewise stationary or short-time notepaper. HMM is basic and trainable automatically. HMM, method is founded on statistical Gaussian signal distribution.

Neural Network

F.

The template is used to format your paper and style the text. All margins, column widths, line spaces, and text fonts are prescribed; please do not alter them. You may note peculiarities. For example, the head margin in this template measures proportionately more than is customary. This measurement and others are deliberate, using specifications that anticipate your paper as one part of the entire proceedings, and not as an independent document. Please do not revise any of the current designations.

V. SPEECH RECOGNITION STRUCTURE

Voice indication chiefly delivers spoken words or messages. Determining the underlying meaning of an utterance is under the scope of speech recognition. The success of speech recognition relies on the extraction and modeling of speechdependent properties that differentiate one word from another.

- 1. Function extraction
- 2. Pattern instruction
- 3. Matching patterns.
- 4. Decision logic

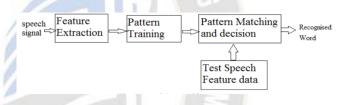
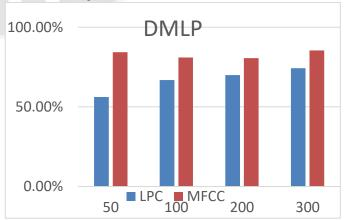


Fig. 4 Speech Recognition System

VI. DYNAMIC MULTI-LAYER PERCEPTRON RESULTS

For each set of utterances, nine HMMs are created. During trying, the scheme is programmed to compute the Kullback-Leibler remoteness amid the unseen remark and the training collection of HMMs.

The Dynamic MLP was likened with a ordinary static input MLP for assessment and the consequences of these are obtainable in Fig. 5.



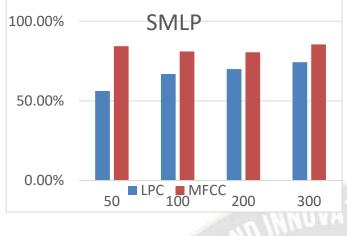


Fig 5. Active MLP vs standard MLP

These results show that the dynamic technique performs better, thus more trials used it alone it aslso shows the results of Dynamic MLP testing utilising samples from both datasets. The number following the feature name indicates how the network was trained.

VII. CLASSIFIER IN SPEECH RECOGNITION

Different classifiers are used in voice recognition to accurately detect spoken words by comparing them to pre-trained data. The procedure of predicting the proper lesson tag for a given data item is known as classification. This section goes through some of the most important categorization procedures used in speech appreciation systems. A voice signal can be presented to a recognizer in two ways. These two approaches are phonetic or whole-word. Both strategies are investigated in this study to tackle one of the fundamental features of speech signals, variable speech duration. Voice length variability is the discrepancy between a speech signal and spoken words. Speech signal durations are determined by the person saying the words, and even repeating the same phrase does not ensure that the period of the voice will be consistent for a particular word. The Lively Multi-layer Perceptron Neural Network employs a full word technique that has been adapted to account for the unpredictability in the duration of language signals. The unseen Markov perfect technique trusts the word and phonic approaches since it is founded on a phonic method that focuses on the phonemes inside the words.

VIII. TYPICAL MULTI-LAYER PERCEPTRON

MLPs are neural network topologies that use feedforward allow complete connection amongst nodes in the preceding coating and nodes in the subsequent layer. Weights are used to connect nodes from one layer to those from the next. The outputs of each node inside the relevant levels are calculated the same way.

IX. PLANNED LIVELY MULTI-LAYER PERCEPTRON OPERATION

The idea of vitality is offered for application to the typical MLP. By means of a typical MLP might need a fixed amount of contribution neurons, which would then be linked to the relevant network units. For word-based voice gratitude, all MFCC feature course edges are concurrently provided to the network's input layer for each computed word.

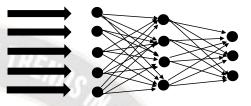


Fig 6. Standard MLP structure

In general, the number of input layers is selected to handle the greatest number of participation vectors that the system is anticipated to process. For contribution trajectories of lower size, the idle contribution neurons are discarded by transmission them a value of 0. Thus, these unused neurons have no effect on the network's computations. Nevertheless, while adopting such a method normalizes the contributions seen by MLP networks, the additional computations required for these wasted efforts increase processing time in an unnecessary manner. The objective is to generate a collection of networks that can accommodate inputs of changing duration. By doing so, just the lively neurons necessary for each network computation are utilised. Thus, voice duration variance is automatically adjusted and the computing impact is minimized. This last aspect is especially crucial for mobile deployment on-device. For a typical MLP, all calculations inside both networks are identical. Only the masses treated during a given network output computation were altered during backpropagation. This sped up network training.

A. K-Nearest Neighbour Classifier

The K closest neighbour classifier is a non-linear classifier that is founded on a basic pattern corresponding procedure. This approach computes the distance between each training and test set of data. Further K neighbours of test data points are chosen based on their proximity. Because KNN requires no training but requires extensive testing, it is referred to as a lazy learner. The algorithm's performance is determined on the worth of K chosen. It is straightforward to construct, but it achieves poorly for smooth values of K and takes a long period for big databases.

В. Support Vector Machine

SVM may be applied using either lined or nonlinear seed functions. By comparing test data points to support vectors, SVM classifiers reduce recognition time. The primary goal of the SVM exercise is to generate a conclusion limit or hyperplane. SVM may be used to classify two information as well as data from multiple groups. SVM method is simple, excellent, and has a quicker accuracy for modest databases. SVM training becomes time demanding for larger databases and feature sets.

С. Artificial neural network

ANN is made up of 3 main layers: input, hidden, and output. Features collected from voice signals are given for the input layer. ANN modifies the weights of hidden layers throughout the training phase to predict the proper class tag. ANN is a keen knowledge classifier since it pre-trains the typical before challenging it on the test facts opinion. ANN achieves restored for continuous-valued contribution and output but gets timedemanding as the number of hidden layers increases.

D. Naive Bayes Scheme

The supervised classifier naive bayes is utilized in multispectral voice identification. This technique is founded on the Bayesian likelihood organization philosophy. Although naive bayes is straightforward to build, it only works well with tiny datasets.

X. HIDDEN MARKOV MODELLING IMPLEMENTATION

A hidden Markov model is an arithmetic model in which the modelled structure is believed to be a Markov procedure with unfamiliar constraints; the problem is to find the unseen limitations from the noticeable data. In a hidden Markov

model, the state is obscured, but variables impacted by the state are apparent. Each state has an output token likelihood dispersal. Consequently, the series of tokens produced by an HMM provides some insight on the arrangement of circumstances. A hidden Markov model is a simplification of a combination model in which the unseen variables that determine the combination component to be picked for each remark are associated through a Markov procedure as opposed to being independent. HMM generates stochastic replicas using known words and analyses the likelihood that an unknown word was produced by each model. This (kind of) organises our feature vectors into a Markov matrix that holds the probability of state changes using statistical theory. In other words, if each of our code words represented a state, the HMM would survey the series of state transitions and construct a perfect that contains the probability of each state advancing to the next state.

HMMs are additional prevalent since they can be qualified inevitably and are computationally viable and simple to implement. HMM models these frames for recognition by assuming that the speech signal is quasi-static for short periods. It gaps the signal's feature vector into a number of states and calculates the likelihood that the signal will transition from one state to another. HMMs may synthesise speech (sequences of cepstral vectors) using a number of states for each model and, often, mixes of multivariate Gaussian distributions to mimic each state's short-term spectra (state output distributions).

HMM is defined by the discrete nature of its observations. i. N is the quantity of conditions in the assumed perfect, these conditions are concealed in the perfect.

| Table 1: Analysis of calculation time in seconds for 123.6 seconds of voice files | | | | | | | | | |
|---|-------------------------|------|----------|---------|-------|--------|---------|---------|---------|
| Device | Processor | RAM | HMM 4 | HMM 8 | HMM12 | DMLP50 | DMLP100 | DMLP200 | DMLP300 |
| Galaxy S3 | 1.4 GHz (quad- core) | 1 GB | 139.3366 | 201.893 | 66.12 | 0.5664 | 0.564 | 2.301 | 4.6645 |
| Galaxy S4 | 1.9 GHz (quad- core) | 2 GB | 38.8962 | 38.8962 | 19.78 | 0.3326 | 0.332 | 1.989 | 5.1152 |
| Galaxy S5 | 2.5 GHz (quad- core) | 2 GB | 26.1068 | 26.19 | 12.77 | 0.1512 | 0.151 | 0.6988 | 1.032 |
| Note 2 | 1.6 GHz (quad- core) | 2 GB | 106.911 | 106.911 | 86.44 | 0.3246 | 0.3376 | 1.4506 | 3.322 |
| Note 3 | 2.3 GHz (quad- | 3 GB | 26.7236 | 26.723 | 12.76 | 0.246 | 0.207 | 1.252 | 3.3466 |

ii. M is the figure of separate comment symbols equivalent to the physical output of a certain model.

iii. A is a state evolution prospect circulation distinct by NxN matrix as shown in reckoning.

 $A = \{aij\}$

$$aij = p\{ qt+1 = j/qt = i\}, 1 \le i, j \le Nn +$$
(4)

core)

 $\sum aij = 1, 1 \le i, j \le Nn+1$

(5)

Where qt holds the present state. Evolution prospects must satisfy stochastic constraints. B is the experimental symbol likelihood spreading matrix (3) specified by the NxM matrix equation.

(6)

$$bj(k) = p{ot=vk|qt=j}, 1 \le j \le N, 1 \le k \le M$$

 $\sum bj(k) = 1, 1 \le k \le M(7)$

Where Vk denotes the alphabetical Kth remark symbol and Ot is the current parameter vector. It must adhere to stochastic constraints is a distribution matrix for the starting state, defined as Nx1 π ={ π 1}

The process concealed Markov model is founded on a freely accessible java package. The HMM application first use the K-means bunch approach to construct an HMM that is not dependent on the time dependency of the explanations. This is used as an initializer. A BaumWelch loop is then used to improve the training of an HMM used to represent the speech.

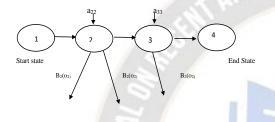


Fig. 7 A standard left-to-right HMM (where aij is the transition probability between station states I and j;

Table 1 compares the particular compute dispensation times for the two organization algorithms in addition to the feature extraction processing durations. After lading the corresponding acoustic feature trajectory data into the moveable strategies, this computation time is consumed. This is done to guarantee that the test is only a comparison of the various categorization approaches. Respectively test was repeated six time, and an regular was calculated. This is done to maintain some uniformity in the calculation speeds on moveable strategies. It should be emphasised that the numerous mobile strategies were not designed to segregate other activities that were running on them. As a result, the computation times displayed include time spent by other contextual programmes while the mobile device was running the test.

So, as time progresses, a word's signal characteristics will shift to those of a different basic speech unit, signifying a change to a different state with a specific transition probability, as determined by HMM. O is a symbol for the observed sequence of observation vectors.

$$O = o(1), 1(2), \dots, o(T)$$

Here, at time t, we extract an m-dimensional vector for each observation of (t) using

 $O(t) = [01(t), 02(t), \dots, om(t)]T$

Fig. 7 A standard left-to-right HMM (where aij is the transition probability between station states I and j;

There are often three issues that HMMs are put to use to resolve in the actual world. The following are examples of these issues:

1. How to effectively determine P(O), the likelihood of the occurrence of the ordered set in the given model, given the model = A,B, and the observation sequence.

2. Considering the concept $\lambda = \{A, B, \prod\}$ and the data, how to pick an optimal matching state sequence.

3. Optimizing the model's P(O) by varying its input parameters = A,B.

It is believed that the probability of changing states do not rely on the instant at which the change occurs. Mathematically, it may be expressed as:

P[qt1+1=j| q t1 = i] = P[qt2+1=j| q t2 = i] for any t_1 and t_2

The determination of the optimal set Θ of parameters in correspondence to a given utterance can be undertaken by relying on a simple property of the quantities to be maximized in both the two cases (MLE, MAP).

If Q is the number to be maximised and Q start and Q opt are the initial and end values of Q, then:

Q opt - Q start = Dq

In a similar vein, we may think of the changes in the model's parameters as differentials, from their initial values to their optimal ones: d I daij, dbi(Yt), where I = 1,...,N, J = 1,...,N, and t = 1,...,T.

Parameter q, with q' representing the best possible value, and starting point (initial) value (qstart) are all included here. Maximizing the above equation with regard to ', and therefore ignoring the starting values'start in the preceding equation, allows us to quickly and easily determine the ideal values of e.

XI. SIMULATION

To aid in the development of an HMM network for voice recognition, a vocabulary bank of words is kept on hand for training purposes. Each word in the lexicon, such as "discreet," "fourier," "transform," "wisy," "easy," "tell," "fall," "the," "depth," "well," "cell," and "five," is associated with a feature defined as understanding of that word in speech during HMM network training. Only the audio recording of the utterance of the target word is used to extract the characteristics.

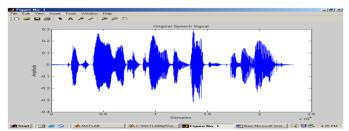


Fig. 8: The phrase "is simple to detect the depth of a well" was recorded at 16KHz as a speech test.

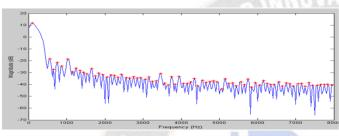


Fig. 9: Training's chosen peaks of vitality

XII. CONCLUSION

In the present study, we have thus analysed a variety of information extraction and classification strategies for automated speech recognition systems. The calculation period for the HMM is also projected to grow exponentially with greater quantities of target data since HMMs are intended and instigated for remote recognition in such a way that an HMM illustration of every word is produced. Ran the unrecognised word through all of the HMMs that were used to create the training data to see which ones recognise it. As a result, the total amount of time needed to calculate increases exponentially. Since all digits are processed by the same network, the calculation time of the neural network would expand as the network size increased. However, this growth is expected to be far reduced for the comparable HMM system. However, further research is needed to qualify this assumption.

Though the HMM approaches exceed the dynamic MLP system in relations of absolute gratitude presentation, all of the HMMs take significantly lengthier to calculate than the DMLP scheme. Utilizing available resources in the most efficient way MLP network assembly, it is reasonable to claim that the HMM's bordering gratitude presentation benefit of 1.66% is This improvement is hampered by high processing times. The Dynamic MLP calculates test data 8935.4% faster than the HMM. This is just too significant a computational time benefit to overlook for a 1.66% presentation increase. The KNN and Nave Bayes classifiers are simple, but only achieve well for tiny terminology datasets. SVM works better with medium-

sized datasets, while large datasets require more training time. Large datasets need extensive training time for neural networks. Although numerous approaches for voice recognition have been utilised with auspicious results, there is still room for audio recognition in loud environments, unprompted speech recognition, and speech recognition for big data.

REFERENCES

- [1]. Amberkar, A., Awasarmol, P., Deshmukh, G., & Dave, P. (2018, March). Speech recognition using recurrent neural networks. In 2018 international conference on current trends towards converging technologies (ICCTCT) (pp. 1-4). IEEE.
- [2]. Singh, A. P., Nath, R., & Kumar, S. (2018, November). A survey: Speech recognition approaches and techniques. In 2018 5th IEEE Uttar Pradesh Section International Conference on Electrical, Electronics and Computer Engineering (UPCON) (pp. 1-4). IEEE.
- [3]. Chavan, R. S., & Sable, G. S. (2013). An overview of speech recognition using HMM. *International Journal of Computer Science and Mobile Computing*, 2(6), 233-238.
- [4]. Desai, N., Dhameliya, K., & Desai, V. (2013). Feature extraction and classification techniques for speech recognition: A review. *International Journal of Emerging Technology and Advanced Engineering*, 3(12), 367-371.
- [5]. Bapna, A., Cherry, C., Zhang, Y., Jia, Y., Johnson, M., Cheng, Y., ... & Conneau, A. (2022). mSLAM: Massively multilingual joint pre-training for speech and text. *arXiv preprint arXiv:2202.01374*.
- [6]. Chen, Z., Zhang, Y., Rosenberg, A., Ramabhadran, B., Moreno, P., Bapna, A., & Zen, H. (2022). MAESTRO: Matched Speech Text Representations through Modality Matching. arXiv preprint arXiv:2204.03409.
- [7]. Patel, I., & Rao, Y. S. (2010, March). Speech recognition using hidden Markov model with MFCC-subband technique. In 2010 International Conference on Recent Trends in Information, Telecommunication and Computing (pp. 168-172). IEEE.
- [8]. Chung, Y. A., Zhang, Y., Han, W., Chiu, C. C., Qin, J., Pang, R., & Wu, Y. (2021, December). W2v-bert: Combining contrastive learning and masked language modeling for self-supervised speech pre-training. In 2021 IEEE Automatic Speech Recognition and Understanding Workshop (ASRU) (pp. 244-250). IEEE.
- [9]. Parthasarathi, S. H. K., & Strom, N. (2019, May). Lessons from building acoustic models with a million hours of speech. In *ICASSP* 2019-2019 IEEE International Conference on Acoustics, Speech and Signal Processing (ICASSP) (pp. 6670-6674). IEEE.
- [10]. Guo, C. Y., Hsieh, T. L., Chang, C. C., & Perng, J. W. A Novel Smart Photoelectric Lock System: Speech Transmitted by Laser and Speech to Text. Available at SSRN 4268119.
- [11]. Akther, A., & Debnath, R. (2022). AUTOMATED SPEECH-TO-TEXT CONVERSION SYSTEMS IN

BANGLA LANGUAGE: A SYSTEMATIC LITERATURE REVIEW. *Khulna University Studies*, 566-583.

- [12]. Wahyutama, A. B., & Hwang, M. (2022, July). Performance Comparison of Open Speech-To-Text Engines using Sentence Transformer Similarity Check with the Korean Language by Foreigners. In 2022 IEEE International Conference on Industry 4.0, Artificial Intelligence, and Communications Technology (IAICT) (pp. 97-101). IEEE.
- [13]. Venkatasubramanian, S., & Mohankumar, R. (2022). A Deep Convolutional Neural Network-Based Speech-to-Text Conversion for Multilingual Languages. In *Computational Vision and Bio-Inspired Computing* (pp. 617-633). Springer, Singapore.
- [14]. Trivedi, A., Pant, N., Shah, P., Sonik, S., & Agrawal, S. (2018). Speech to text and text to speech recognition systems-Areview. *IOSR J. Comput. Eng*, 20(2), 36-43.
- [15]. Ohta, M., Kreutzer, J., & Riezler, S. (2022). JoeyS2T: Minimalistic Speech-to-Text Modeling with JoeyNMT. arXiv preprint arXiv:2210.02545