# RESEARCH CONCERNING THE EFFECTIVENESS OF THE ENTOMOPATHOGENIC FUNGI FOR CONTROLLING THE MAIZE LEAF WEEVIL (*TANYMECUS DILATICOLLIS* GYLL) IN THE GREENHOUSE CONDITIONS

# Georgescu Emil<sup>1\*</sup>, Cristina Fătu<sup>1</sup>, Lidia Cana<sup>2</sup>, Nicoleta Balaban<sup>3</sup>

 (1)National Agricultural Research Development Institute (NARDI) Fundulea, 1 Nicolae Titulescu, 915200, Fundulea, Calarasi County, Romania (2)Institute of Research-Development for Plant Protection, 8 Ion Ionescu de la Brad, 013811, district 1, Bucharest, Romania (3)SC Lava&Cuce RO SRL, 77 Vulturilor, 030167, district 3, Bucharest, Romania

\*Corresponding author email: <a href="mailto:emilgeorgescu2013@gmail.com">emilgeorgescu2013@gmail.com</a>

#### Abstract

Maize leaf weevil (Tanymecus dilaticollis Gyll) is the most dangerous pest of the maize crop in the south and southeast of Romania. Each year there were attacked one million hectares cultivated with maize were. In case of high pest pressure, weevils can destroy maize plants. After the ban on neonicotinoids, no active ingredients are available in Romania for maize seed treatments to control this pest. This study there were evaluated the effectiveness of three entomopathogenic fungi, Beauveria bassiana (strains BbTd, BbTy), B. pseudobassiana (BpPA), and Metarhizium anisopliae (MaF), for controlling the T. dilaticollis weevils, in the greenhouse conditions, using high pest pressure (4 weevils/plant). It has sowed maize in plastic pots. After the plant's emergence, it added insects collected from the field and it was pulverized solutions with entomopathogenic fungus at each variant. It has assessed phytotoxicity, attack incidence (%), attack intensity on a scale from 1 (plants not attacked) to 9 (plants destroyed), plant heights, and weevils mortality at eight days after infections with entomopathogenic fungi. The conditions of the high pest pressure from the greenhouse it has registered lower weevils mortality. Only in the case of M. anisopliae (MaF) and B. bassiana (BbTy) weevils was mortality higher than 10 %. At all experimental variants from the greenhouse, attack incidence was 100 %, while attack intensity ranged from 8.75 in the control variant to 7.10 in the case of M. anisopliae (MaF) fungus. In this study, there weren't significant statistical differences between control and treated variants concerning both weevils attack intensity and mortality (p<0.05).

Key words: maize, weevil, entomopathogenic fungi, control

## INTRODUCTION

Maize leaf weevil (*Tanymecus dilaticollis* Gyll) is one of the main pests of the maize crops in Romania (Paulian *et al.*, 1972; Paulian, 1978; Voinescu, 1985; Bărbulescu *et al.*, 2001; Cristea *et al.*, 2004; Popov *and* Bărbulescu, 2007; Trotuș et al., 2011, 2019; Georgescu *et al.*, 2014, 2018; Badiu *et al.*, 2019; Toader *et al.*, 2020). If the attack occurs when maize is in early vegetation stages (BBCH

10-BBCH 14), the plants can be destroyed (Roşca and Istrate, 2009). The same authors mentioned that in later vegetation stages (BBCH 15-BBCH 16), the pest attack is less economically important, and maize plants survive. According to the data from the literature, maize leaf weevil is a polyphagous pest, with 34 host plants in Romania, exhibiting preferences for maize and sunflower crops, sometimes on soybean, lucerne, or cereals (Paulian,

1972; Paulian et al., 1979; Bărbulescu and 1998). The same authors Voinescu, mentioned pea (Pisum sativum) is a repellent crop for weevils. The most favorable areas of this pest are in the south and southeast of Romania. Every year, one million hectares cultivated with maize are attacked by this pest, the same as one-half million hectares with sunflower (Popov et al., 2004, 2005, 2007a). Recent data from the literature reveal damages made by the weevils in the area considered, until now, less favorable for this pest, such as South Transylvania (central part of Romania) or Botosani county (North-East of Romania)(Antonie et al., 2012; Badiu et al., 2019). Possible explication for increasing the attack of maize leaf weevil in areas considered less favorable is climate changes and global warming (Diffenbaugh et al., 2008; Bozo, 2011; Choudhary et al., 2019).

Researches made in Romania make in evidence that drought and high temperatures, registered in spring, when maize is in early vegetation stages (BBCH 10-BBCH 14), favored weevils' activity on the ground and feeding process (Paulian, 1972: Popov et al., 2006: Rosca and Istrate, 2009). In the last ten years, weather conditions in this pest's favorable areas were atypical (Marin et al., Georgescu et al., 2014; 2015: Angearu et al., 2020). Research in Romania proves that maize cultivated in monoculture for several years increased the maize leaf weevils population from one year to another and the pest attack at this crop (Bărbulescu et Voinescu, 1998; Voinescu et Bărbulescu, 1998: Popov et Bărbulescu, 2007). The same authors mentioned that in case of short crop rotations or sunflower sowed after maize (both are host plants), maize leaf weevil populations can increase from one another. Researches vear to from Romania make in evidence that seed treatment with systemic insecticides, with rapid translocation of the active ingredient in plants after their emergence, was the most effectiveness method for controlling maize pests that attack this crop in the first vegetation stages (BBCH 10-BBCH 14). including maize leaf weevils (Voinescu, 1985; Bărbulescu and Voinescu, 1998; Bărbulescu et al., 2001; Vasilescu et al., 2005; Popov et al., 2007b; Georgescu et al., 2014, Trotus et al., 2019). Popov and Bărbulescu (2007) mentioned that seed treatment is a method with lower impact on environment, compared with foliar or granules application and higher effectiveness in controlling of several crop pest species destroyed plants in early that can vegetation stages. After the ban of the seed treatment and foliar application of the neonicotinoids active ingredients, as a result of the European Commission regulations 218/783. 218/784. and 218/785 (Official Journal of the European Union, 2018a,b,c), no alternative remain available in Romania for maize seed treatment to control maize leaf weevil attack. In the last years, several studies have been made, both in experimental fields and commercial farm conditions, to find alternatives to banned neonicotinoids active ingredients used in maize seed treatment (Georgescu et al., 2018, 2019, 2021, 2022; Trască F. et al., 2019; 2021; Toader et al., 2020; Amuza et al., 2021; Trască G. et al., 2021). All the alternatives studied in these researches have lower or zero effectiveness in controlling maize pests when plants are in early vegetation stages, including maize leaf weevil (T. dilaticollis). As a result, Romania obtains

temporary authorizations for using the neonicotinoids active ingredients (imidacloprid, clothianidin, thiamethoxam) for maize seed treatment to control maize leaf weevil from 2014 to 2022 (MADR data, 2022). In the last decades, much research has been done concerning biological control of the agricultural. horticultural, forest, or stored product pests using entomopathogenic fungus (Storey and Gardner, 1988; Wraight et al., 2010; Dinu et al., 2013; Bradl et al., 2017; Fătu et al., 2020). Recent studies in laboratory conditions show the susceptibility of some pest species, such as Plodia interpunctella or Calliteara pudibunda larva, to Beauveria bassiana Romanian strains (Fătu et al., 2010; 2019). Several studies were made in our country concerning the endophytic potential of an autochthonous strain of B. bassiana isolated from Lymantria *dispar* pest or the effectiveness of granulated bio-product on the base of B. bassiana for protection of solanaceous crops (Dinu et al., 2016, 2018). In the literature is little information about the biological control of maize leaf weevil (T. dilaticollis), mainly from Bulgaria. Draganova et al. (2012) report that B. bassiana and Metarhizium

anisopliae caused infection and death in weevils, while Takov et al. (2013)mentioned that gregarines (protozoan) and B. bassiana fungus caused diseases and mortality in *T. dilaticollis* populations. A recent study made in Bulgaria, in laboratory conditions, in Petri dishes, revealed that Naturalis mycoinsecticide, based on B. bassiana fungus, shows a high lethal effect (100% mortality) on T. *dilaticollis* males and females at a 2.3x10<sup>5</sup> and concentration of 2.3x10<sup>6</sup> conidia/mL. The same author

concluded that in the field conditions, after 20 days from the two treatments with the Naturalis mycoinsecticide at a rate of 200 mL/0.1 ha, it registered a significant mean weevils mortality compared with the control (untreated) variant. In a very recent study published in Romanian Agricultural Research, Fătu et al. (2023, first online 2022) reveal that Romanian strains of B. bassiana (BbTd1) and B. pseudobassiana (BbLy) determined high mortality in T. dilaticollis population, in the laboratory conditions, in Petri dishes. The same authors mentioned that B. bassiana (BbTd1) and *B. pseudobassiana* (BbLy) applied in the field, as conidia multiplied on barley grains, incorporated in the soil, didn't affect the weevil's density in the maize field. This study aims to test the effectiveness of the entomopathogenic fungus (B. bassiana, B. pseudobassiana, and *M. anisopliae*) in controlling the maize leaf weevil (T. dilaticollis) at maize crop. It is the first study with biological control of the maize leaf weevil made in Romania in areenhouse conditions.

## MATERIALS AND METHODS

The experience was carried out in the greenhouse at the National Agricultural Development Research and Institute (NARDI) Fundulea, Călărasi County, Romania (latitude: 44°46' N; longitude: 26°32' E; alt.: 68 m a.s.l.) in the year 2021. Maize plants were sowed in plastic pots (12x12x10 cm). Each pot has placed five maize seeds at an equal distance (fig. 1). One seed was placed in the centre of the pot, and the other four were close to the corners. Before sowing, the pots were filled <sup>3</sup>/<sub>4</sub> with soil obtained from the areas without chemical treatments. After the seeds were placed in the ground, plastic pots were filled with soil, and then the soil

surface from each pot was slightly compressed and soaked with water to ensure the uniform emergence of the plants. Each experimental variant has used four pots, one pot representing a replication. This study has tested one strain of *B. pseudobassiana* (BpPa), two strains of *B. bassiana* (BbTd, BbTy), and one strain of *M. anisopliae* (MaF) (table 1).

Table 1. Experimental variants from the study ingreenhouse conditions at NARDI Fundulea

Nr. crt.	Variant (strain)	Specie	Dose (UFC/ml)
1.	Control		_
2.	BpPa	Beauveria pseubassiana	$1x10^{7}$
3.	BbTd	Beauveria bassiana	1x10 <sup>7</sup>
4.	BbTy	Beauveria bassiana	$1 x 10^{7}$
5.	MaF	Metarhizium anisopliae	1x10 <sup>7</sup>

This experiment used the F423 maize hybrid (F470) created at NARDI Fundulea (Horhocea et al., 2020). After the emergence of the maize plants in the plastic pots, it has added 20 weevils in each pot (4 weevils/plant). This way, it has simulated conditions of high pest density from the field. The weevils were collected from the areas without any chemical treatment, located at the Centre for Organic Farming from NARDI Fundulea, and then were maintained inactive in the laboratory for a few days; at 15±2 °C air temperature and 80-85 % air relative humidity. The weevils must be manipulated carefully.



Figure 1. Sowing maize in plastic pots. Green house assessment (NARDI Fundulea)

Immediately after the weevils were added, the pots were covered with isolators (fig. 2). After a few minutes, each variant it has spraying soil, emerged plants, and weevils with entomopathogenic fungus solution (fig. 3). Before the spraying, it was removed the upper side of the isolators. To avoid contamination, the pots from each variant were placed a few meters from each other. After spraying one variant (four pots), the technician changed the protection equipment. The solutions with entomopathogenic fungus were prepared at the Institute of Research-Development for Plant Protection, Bucharest.



Figure 2. Weevils added in the plastic pot. Green house assessment (NARDI Fundulea)

Phytotoxicity was Assessments: assessed for times, at 1, 2, 4, and 8 days after starting the experience, according to EPPO PP1/135 standard (EPPO standards. 2014). The weevil's mortality was recorded daily for eight days after starting the experiment in the greenhouse. The dead insects were removed from the pots and put in Petri dishes. At the same time, dead weevils were checked to see if they presented mycosis symptoms resulting from infection with entomopathogenic fungus.

The **attack incidence** was assessed for 1, 2, 4, and 8 days after the experience started.

The **attack intensity** was evaluated after eight days after the start of the experience, when maize plants from the pots arrived in the four leaves stage (BBCH 14), using a scale from 1 (plants not attacked) to 9 (plants destroyed), elaborated by Paulian (1972) and improved by Bărbulescu (1995). The attack intensity scale (fig. 4) is presented, in detail, below:

-note 1: plant not attacked;

-note 2: plant with 2-3 simple bites on the leaf edge;

-note 3: plants with bites or clips on all four leaves edge;

-note 4: plants with leaves chafed in the proportion of 25 %;

-note 5-plants with leaves chafed in the proportion of 50 %;

-note 6-plants with leaves chafed in the proportion of 75 %;

-note 7-plants with leaves chafed almost at the level of the stem;

-note 8-plants with leaves completely chafed and beginning of the stem destroyed;

-note 9-plants destroyed, with stem chafed close to the soil level.



Figure 3. Solution with entomopathogenic fungus, before spraying

**Plants' height** was measured eight days from the start of the experiment when maize plants arrived in the four leaves stage (BBCH 14). The air temperature was recorded during the greenhouse experiment with Klimalogg.pro data logger. These climatic data were recorded once time every 15 minutes.

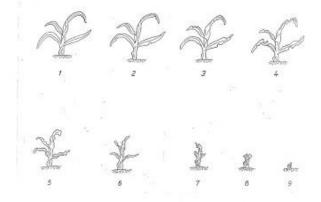


Figure 4. Attack intensity scale (1-9), NARDI Fundulea

The data from greenhouse assessments were **statistically analyzed** with ARM 20xx software using the Student-Newman-Keuls test (Student, 1927; Neuman, 1939; Keuls, 1952). Correlations graphs are made with Microsoft Excel 2003 software.

### **RESULTS AND DISCUSSIONS**

The experiment in the greenhouse conditions at NARDI Fundulea started on 25 May and ended eight days later, on 2 June. Analyzing the temperature during the study, it can be concluded that the maximum temperature was higher than 25 °C, even higher than 29 °C (fig 5).

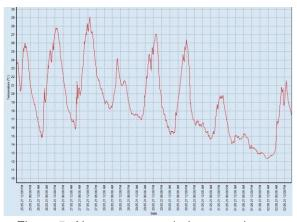


Figure 5. Air temperature during greenhouse experience, at NARDI Fundulea

Generally, the minimum temperature was over 15 °C (except on 26 May). According to Roșca and Istrate (2009), weevil activity is favored at temperatures higher than 20 °C during the daytime. Analyzing meteorological data from the greenhouse experiment, these conditions were registered between 25 and 30 May. However, between 31 May and 2 June, air temperatures in the greenhouse decreased below 20 °C. As a result, weevils' activity on the ground and feeding processes were reduced. The most favorable conditions for weevil activity were registered in the first five days from the start of the experiment.

Table 2. Phytotoxicity (%) Greenhouse experiment at NARDI Fundulea

Variant	Phytotoxicity (%)			
(strain)	1 day*	2 days	4 days	8 days
Control	0a	0a	0	0a
BpPa	0a	0a	0a	0a
BbTd	0a	0a	0a	0a
BbTy	0a	0a	0a	0a
MaF	0a	0a	0a	0a
LSD (P=0.05)	0	0	0	0
Standard deviation (SD)	0	0	0	0
Variation coefficient (CV)	0	0	0	0

\*days after starting of the greenhouse experiment Means followed by the same letter do not significantly differ (P=0.05, Student-Newman-Keuls test)

During this experiment, in the greenhouse conditions, treatments with one strain of B. pseudobassiana (BpPa), two strains of B. bassiana (BbTd, BbTy), and one strain of M. anisopliae (MaF) are safe for maize plants, in first vegetation stages (BBCH 14). No phytotoxic 10-BBCH effect occurred (tab. 2). In this experience, it registered lower daily weevils mortality (fig. 6). At B. pseudobassiana (BpPa) strain, first mortalities were recorded at four and five days after the starting of the experience (3.75 %). At the B. bassiana (BbTd) strain, first weevils mortality was recorded five days after the start of the

experience and then had an increasing tendency. However, the maximum daily mortality in this variant was below 4 %. In the case of the *B. bassiana* (BbTy) strain and *M. anisopliae* (MaF) strain, it has recorded maximum daily weevils mortality at three days from the start of the greenhouse experiment (6.25 %).

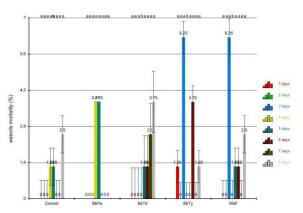


Figure 6. Daily weevils mortality (%) in the green house experiment, at NARDI Fundulea

At the end of the greenhouse experiment, eight days after the introduction of the weevils in the plastic pots with maize plants and spraying with entomopathogenic biopreparates, weevil mortality was low. Only in the case of *B. bassiana* (BbTy) and M. *anisopliae* (MaF) strains the weevils mortality was higher than 10 % (table 4).

Table 3. Weevils attack incidence in the greenhouse
experiment at NARDI Fundulea

Variant	Attack incidence (%)			
(strain)	1 day*	2 days	4 days	8 days
Control	100a	100a	100a	100a
BpPa	100a	100a	100a	100a
BbTd	100a	100a	100a	100a
BbTy	100a	100a	100a	100a
MaF	100a	100a	100a	100a
LSD (P=0.05)	0	0	0	0
Standard deviation (SD)	0	0	0	0
Variation coefficient (CV)	0	0	0	0

\*days after starting of the greenhouse experiment Means followed by the same letter do not significantly differ (P=0.05, Student-Newman-Keuls test)

According to Student-Newman-Keuls (SNK) test, there weren't significant

statistical differences concerning weevils mortality at the control (untreated) variant and treated variants (p<0.05). А possible explanation is that the fungus period that can affect weevils is too low. In the experiences made in a laboratory, using Petri dishes, direct exposure of the weevils to *B. bassiana* fungus causes high mortality in the weevils in a short period (Toshova et al., 2021). The Romanian research team arrived at the same conclusions (Fătu et al., 2023, first online, November 2022). However, in this experiment, made in the greenhouse, the suspension with conidia applied on the plants, weevils and soil immediately after the weevils were added to the pots wasn't effective in controlling this pest. Another possible explication is weevil behaviour. Not all the insects stay at the soil surface, on the pots, after their introduction. Some were hidden in the soil cracks. This is the maize leaf weevil's natural behaviour (Paulian et al., 1972). Another possible explication is that higher temperatures registered in the first five days from the start of the experience didn't favour entomopathogenic fungus spores germination.

Table 4. Weevils attack incidence in the greenhouse experiment at NARDI Fundulea

experiment at NARDI Fundulea				
Variant	Attack intensity	Weevils		
(strain)	(1-9)	mortality* (%)		
Control	8.75a	5.00		
BpPa	7.60a	7.50		
BbTd	8.65a	8.75		
BbTy	7.45a	12.50		
MaF	7.10a	11.25		
LSD (P=0.05)	1.471	1.312		
Standard deviation (SD)	0.955	0.851		
Variation coefficient (CV)	12.070	47.300		

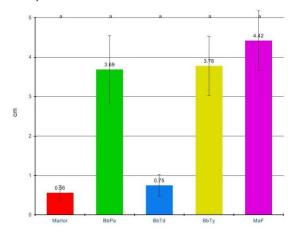
\*weevils mortality at the end of the experience

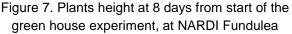
Means followed by the same letter do not significantly differ (P=0.05, Student-Newman-Keuls test)

#### Data from the literature reveal that for B.

bassiana fungus development, the optimum temperature is between 23 and 28 °C, the minimum temperature is between 5 and 10 °C, and the maximum temperature is between 30 and 38 °C (Fătu *et* al., 2020). The same authors mentioned that optimal temperatures for conidia germination of *M. anisopliae* fungus are very different and

varied with regions where the different strains originated. As a result, the optimal temperature for M. anisopliae conidia germination has a wide variation, from 2.5 to 37 °C. Analyzing the temperatures during the greenhouse experiment can ascertain a variation of this parameter between 15 and 27 °C. Another critical factor for entomopathogenic fungus evolution is soil humidity. According to Luz and Fargues (1997), cited by Fătu et al. (2020), conidia of B. bassiana germinate at 90 % humidity. However, these conditions are not registered in the most favorable area of T. dilaticollis, the south, and southeast of Romania (Popov et al., 2006).





Regarding **attack incidenc**e, data from table 3 show that all maize plants from plastic pots were attacked by the weevils (attack incidence 100 %). The insect started feeding with maize immediately after they were added to the pots. The activity of the weevils was favored by high temperatures, especially in the first five days after the start of the experiment. Data from table 4 reveal that weevils' attack intensity, registered when maize was in the first vegetation stages, on a scale from 1 (plants not attacked) to 9 (plants destroyed) was almost maximum at the control variant.

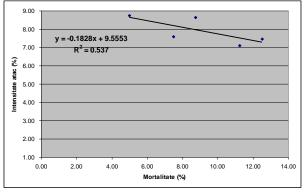


Figure 8. Relation between weevils mortality and attack intensity at greenhouse experiment

The lowest values of the attack were registered in the case of variants BpPa, BbTy, and MaF, where attack intensity ranged from 7.10 to 7.60, plants were almost destroyed in these cases too, and only a few could recover after the attack.

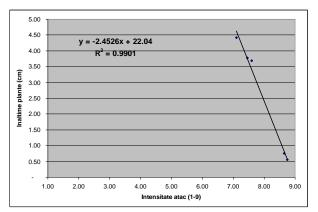


Figure 9. Relation between weevils attack intensity and plants height at greenhouse experiment

According to the SNK test, it hasn't registered significant statistical differences between weevils' attack intensity at maize plants from the control variant and weevils'

attack intensity at the treated variants (p<0.05). Plants' height at eight days from the start of the greenhouse experiment, when maize was in the four leaves stage (BBCH 14), have low values due to high weevils attack intensity. According to the SNK test, it hasn't registered significant statistical differences between plants' height in the untreated variant and plants' height in the treated variant (fig. 7). In the greenhouse experiment, it has registered a negative correlation between weevil's mortality and weevils attack intensity and negative correlation between weevils attack intensity and plants height (fig. 8 and 9). In conditions of high pest pressure, from the greenhouse, at NARDI Fundulea, in the spring of 2021, only two weevils from a total number of 400 used in this experience present symptoms of infection with entomopathogenic fungus. Further researches are necessary, both in the greenhouse and field conditions, to find the most effective formulation of bioinsecticides based the on entomopathogenic fungus for controlling maize leaf weevils and protecting maize plants in the first vegetation stages in harsh conditions from the favorable pest area in Romania (drought and high temperatures).

#### CONCLUSIONS

In the greenhouse experiment, in the spring of 2021, at NARDI Fundulea, in the conditions of high pest pressure (4 weevils/plant) spraying with a solution on the base of entomopathogenic fungus *B. pseudobassiana* (strain BpPa), *B. bassiana* (strains BbTd and BbTy) or *M. anisopliae* (strain MaF) wasn't effective in the protection of the maize plants, in early vegetation stages (BBCH 10-BBCH 14), against maize leaf weevil attack.

## ACKNOWLEDGEMENTS

This research work was carried out with the financial support of the Ministry of Agriculture and Rural Development, in the frame of the national project ADER 1.5.6 (contract 1.5.6./19.09.2019) coordinated by the Institute of Research-Development for Plant Protection, Bucharest, where National Agricultural Research Development Institute, Fundulea was a partner (P1).

## REFERENCES

- Amuza A.C., Zaharia, R., Gheorghe, A., Georgescu, E., Traşca, G., Podea, M., Pintilie, P., L., Sapcaliu, A., Mincea, C. (2021). Impact of neonicotinoid insecticides residues applied as seed treatments on maize and on bees and hive products. *Romanian Journal for Plant Protection*, 14, 100-105.
- Angearu, C.V., Ontel, I., Boldeanu, G., Mihailescu, D., Nertan, A., Craciunescu, V., Irimescu, A. (2020). Multi-temporal analysis and trends of the drought based on MODIS data in agricultural areas. *Romania. Remote Sensing*, 12(23), 3940.
- Antonie, I., Stanciu, M., Sand, C., Blaj, R. (2012). The researches regarding the biodiversity of the entomologic of the corn cultures in the Sibiu County. *Scientific Papers, Series Management, Economy. Engineering. in Agriculture and Rural Development*, 12(1), 5-10.
- Badiu, A.F., Iamandei, M., Trotuş, E., Georgescu, E.I.V., (2019). Study concerning *Tanymecus* sp. populations behavior in some locations from Romania in period 2010-2018. *Acta Agricola Romanica*, 1(1), 108-136.
- Bărbulescu, A., 1995. Results obtained in 1994 in the research on diseases and pests of cereals and some industrial and forage crops. *Problems of Plant Protection*, 23(2), 125-170.
- Bărbulescu, A., Voinescu, I. (1998). Influence of the crop rotation on the evolution of

Tanymecus dilaticollis. Annals of N.A.R.D.I. Fundulea, 65, 321-326.

- Bărbulescu, A., Voinescu, I., Sadagorschi,
  D., Penescu A., Popov, C., Vasilescu, S.
  (2001). Cruieser 350 FS-A new product
  for maize and sunflower seed treatment
  against *Tanymecus dilaticollis* Gyll. *Romanian Agricultural Research*, 15, 77-87.
- Bozo, L. (2011). Climate change in Central Europe: Observations and Model Scenarios. Agrisafe final conference "Climate change: Challenges and Opportunities in Agriculture", 9-11.
- Brandl, M.A., Schumann, M., Przyklenk, M., Patel, A., Vidal, S., (2017). Wireworm damage reduction in potatoes with an attract-and-kill strategy using *Metarhizium brunneum*. *Journal of pest science*, 90(2), 479-493.
- Choudhary, J. S., Madhumita, K., Fand, B. B. (2019). Linking insect pest models with climate change scenarios to project against future risks of agricultural insect pests, *CAB Reviews*, 14(055), 1-13.
- Cristea, M., Căbulea, I., Sarca, T. (2004). Maize-Monographic study (Porumbul-Studiu monografic). *Romanian Academy Publishing House*, Chapter 1: 589-626.
- Diffenbaugh N.S., Krupke C.H., White M.A., Alexander C. A. (2008). Global warming presents new challenges for maize pest management. *Environmental Research Letters*, 3 (4), 1-9.
- Dinu, M.M., Fătu, A.C., Chiriloaie, A., Andrei, (2013). Insecticidal potential A.M., assessment of entomopathogenic stored product microorganisms against insects. Romanian Journal for Plant Protection, 6, 51-54.
- Dinu, M.M., Fătu, A.C., Andrei, A.M., (2016). Preliminary study on air dispersion of Beauveria *bassiana* spores from fungal granulated bioproduct. *Romanian Journal for Plant Protection*, 9, 22-26.

- Dinu, M.M., Fătu, A.C., Andrei, A.M., (2018).
  Exploring endophytic potential of an autochthonous strain of *Beauveria bassiana* (bals.) Vuill. (Ascomycota: Hypocreales). *Romanian Journal for Plant Protection*, 11, 49-56.
- Draganova, S.A., Toshova, T.B., Takov, D.I., (2012). Fungal pathogen of grey corn weevil *Tanymecus dilaticollis* (Coleoptera: Curculionidae) and Bioassay with some *Beauveria bassiana* isolates. *Acta Zoologica Bulgarica*, 64(3), 289-294.
- Fătu, C., Fătu, V., Andrei, A.M., (2010). Temperature requirements in *Beauveria* bassiana–Plodia interpunctella laboratory bioassay. *Romanian Journal for Plant Protecton*, 3, 65-68.
- Fătu, A.C., Dinu, M.M., Țane, C.M., Cojanu, D., Ciornei, C., Andrei, A.M., (2019).
  Susceptibility of *Calliteara pudibunda* I. on *Beauveria bassiana* (Bals.) Vuill.
  Romanian strains. *Romanian Journal for Plant Protection*, 12, 91-92.
- Fătu, A.C., Lumînare, C.M., Cojanu, D., Dinu, M.M., (2020). Influence of environmental factors on entomopathogenic microorganisms with potential as biological control agents – minireview. *Romanian Journal for Plant Protection*, 13, 96-104.
- Fătu, A.C., Georgescu, E., Iamandei, M., Mateescu, M., Vlad, I.A., (2023, first online, November, 2022), Evaluation of Beauveria bassiana Beauveria and pseudobassiana against Tanymecus dilaticollis, Romanian Agricultural Research, 40, DII 2067-5720 RAR 2022https://www.incda-72, fundulea.ro/rar/nr40fol/rar40.13.pdf
- Georgescu, E., Cană, L., Popov, C., Gărgăriță, R., Râșnoveanu, L., Voinea, L. (2014). Maize leaf weevil (*Tanymecus dilaticollis* Gyll) in the context of neonicotinoid seed treatment restriction.

Annals of N.A.R.D.I. Fundulea, 82, 251-277.

- Georgescu E., Cană, L., Gargarita R., Voinea L, Râșnoveanu, L., (2015). Atypically Behavior of the Maize Leaf Weevil (*Tanymecus Dilaticollis* Gyll) on Maize and Sunflower Crops, in Climatic Conditions of the Year 2014, in South-East of Romania, *Agriculture and Agricultural Science Procedia*, 6, 9-16.
- Georgescu, E., Creţu, A., Zob, C., Cană, L. (2019) Are there Alternatives at Maize Seed Treatment for Controlling of the Maize Leaf Weevil (*Tanymecus Dilaticollis* Gyll)?. *Proceedings of the International Scientific Congress "Life Sciences, a challenge for the future" (17th-18th October 2019, Iasi, Romania), First edition,* 64-70.
- Georgescu, E., Cană, L., Toader, M., Râșnoveanu, L. (2022). The perspectives to use an organic extract from the Fabaceae family to control the maize leaf weevil (*Tanymecus dilaticollis* Gyll) at the maize crop in Romania. *Scientific Papers, Series Agronomy*, 65(1), 9-14.
- Georgescu, E., Creţu, A., Zob, C., Cană, L. (2018). Preliminary results concerning maize leaf weevil (Tanymecus dilaticollis Gyll) control. in commercial farm conditions. from south-east of the Romania. Scientific Papers. Series Agronomy, 61(1), 221-226.
- Horhocea, D., Ciocăzanu, I., Iordan, H.L., Ciontu, C. (2020). Experiment results obtained at commercial and perspective maize hybrids recently created at NARDI Fundulea. *Annals of N.A.R.D.I. Fundulea*, 88, 35-47.
- Keuls, M. (1952). The use of the "studentized range" in connection with an analysis of variance. *Euphytica*, (1), 112-122.
- Marin, L., Birsan, M.V., Bojariu, R., Dumitrescu, A., Micu, D.M., Manea, A.

(2014). An overview of annual climatic changes in Romania: trends in air temperature, precipitation, sunshine hours, cloud cover, relative humidity and wind speed during the 1961–2013 period. *Carpathian Journal of Earth and Environmental Sciences*, 9(4), 253-258.

- Newman, D. (1939). The distribution of range in samples from a normal population, expressed in terms of an independent estimate of standard deviation. Biometrika, 31(1), 20-30.
- Paulian, F. (1972). Contribution at knowledge of the development, ecology and control of the *Tanymecus dilaticollis* specie (Contribuţii la cunoaşterea dezvoltării, ecologiei şi combaterii speciei Tanymecus dilaticollis). *Doctoral thesis, I.A.N.B. Buchares*t, chapter IV: 49-57, chapter IV: 193-200, chapter IV: 209-225.
- Paulian, F. (1978). Maize pests and their control (Dăunătorii porumbului şi combaterea lor). Academy of Agricultural Sciences, Agricultural Library, Bucharest: 1-32.
- Paulian, F., Popov, C., Grigorescu, R. (1979). The role of the feeding regime in the life of *Tanymecus dilaticollis* Gyll. adults (Curculionidae: Coleoptera). *Problems of Plant Protection*, 7(4), 363-374.
- Popov, C., Guran, M., Raranciuc, S., Rotărescu, M., Spiridon, C., Vasilescu, S., Gogu, F. (2004). Phytosanitary state of cereals, leguminous for grain, industrial and fodder crops in Romania in 2003. *Problems of Plant Protection*, 32(1), 1-23.
- Popov, C., Guran, M., Raranciuc, S., Rotărescu, M., Spiridon, C., Vasilescu, S., Gogu, F. (2005). Phytosanitary state of the cereals, leguminous for grains, forage and technical crops from Romania, year 2004. *Problems of Plant Protection, 34(1-2)*, 15-37.

- Popov, C., Trotuş, E., Vasilescu, S., Bărbulescu, A., Râşnoveanu, L. (2006).
  Drought effect on pest attack in field crops. *Romanian Agricultural Research*, 23, 43-52.
- Popov, C., Raranciuc, S., Spiridon, C., Vasilescu, S., Cană, L., (2007a). Phytosanitary state the of cereals. leguminous for grains, forage and technical crops from Romania, year 2006. Problems of Plant Protection, 35(1), 1-24.
- Popov, C., Bărbulescu, A., Raranciuc, S. (2007b). Seed treatment a modern, efficient and less pollutant method for field crops protection, Annals of N.A.R.D.I. Fundulea, 74: 133-139.
- Popov, C., Bărbulescu, A. (2007). 50 years of scientific activity in field protection domain against diseases and pests. *Annals of N.A.R.D.I. Fundulea*, 75, 371-404.
- Roșca, I., Istrate, R. (2009). Entomology (Agriculture, Horticulture, Forest). *Alpha Mdn Publishing House, Bucharest*, pg. 119-124.
- Storey, G.K., Gardner, W.A. (1988). Movement of an aqueous spray of *Beauveria bassiana* into the profile of four Georgia soils. *Environmental Entomology*, 17, 135-139.
- Student, (1927). Errors of Routine Analysis. *Biometrika*, 19(1/2). 151-164.
- Takov, D., Draganova, S., Toshova, T. (2013). Gregarine and Beauveria bassiana infections of the arev corn weevil Tanymecus dilaticollis (Coleoptera: Curculionidae). Acta Phytopathologica et Entomologica Hungarica, 48(2), 309-320.
- Toader, M., Georgescu, E., Ionescu, A.M., Sonea, C., 2020. Test of some insecticides for *Tanymecus dilaticollis* Gyll. control, in organic agriculture conditions. *Romanian Biotechnological Letters*, 25(6), 2070-2078.
- Toshova, T., Velchev, D., Pilarska, D., Todorov, I., Draganova, S., Holuša, J., Takov, D. (2021). Effect of bioinsecticides on the grey maize weevil *Tanymecus*

*dilaticollis. Plant Protection Science*, 57(3), 240-247.

- Trașcă, F., Trașcă, G., Georgescu, E.I., (2019). New data about the control of wireworms (*Agriotes* spp.) from the main field crops under the Pitesti-Albota area. *Annals of N.A.R.D.I. Fundulea*, 87, 261-269.
- Trașcă, F., Trașcă, G., Podea, M.M., Ghiorghe, C., Dinuță, C.I., Gheorghe, R.M., Georgescu, E.I., (2021). Damages and integrated control possibilities of wire worms in corn crops, in the area of subcarpatic hills. *Annals of N.A.R.D.I. Fundulea*, 89, 177-190.
- Traşcă, G., Podea, M.M., Ghiorghe, C., Dinuţă, C.I., Gheorghe, R., M., Georgescu, E.I., (2021). Research on the control of *Agriotes* spp. in the sunflower, crop in the context of restriction of seed treatment with neonicotinoid insecticides, *Annals of N.A.R.D.I. Fundulea*, 89, 191-200.
- Trotuş, E., Buburuz A.A., Zaharia, P. (2011). Researches on the protection of maize crops against soil pests. *Agronomical Researches in Moldavia*, 4, 45-51.
- Trotuş, E., Mincea, C., Dudoiu, R., Pintilie, P.L., Georgescu, E.I., (2019). The preliminary results regarding the impact of the neonicotinoids insecticides, applied at rape, sunflower and maize seed treatment, on the harmful entomofauna and honey bees. *Annals of N.A.R.D.I. Fundulea*, 87, 251-260.
- Vasilescu, V.S., Popov, C., Stoica, V., Negrilă, M., Procopovici E. (2005). Results regarding control of maize leaf weevil (*Tanymecus dilaticollis* Gyll) by chemical seed treatment during 2000-2004. *Scientific Papers, USAMV Bucharest*, 48, 343-350.
- Voinescu, I. (1985). Maize seed treatment with carbamic insecticides, effective method for controlling of the weevil T. *dilaticollis* Gyll. Problems of Plant Protection, 13(2), 151-156.

- Voinescu I., Barbulescu A. (1998). Evolution maize weevil leaf of (Tanymecus dilaticollis Gyll.) in various crops depending on the preceding crop. Proceedings of International Symposium on Integrated Protection of Filed Crops, Vrnjaka Banja, 157-164.
- Wraight, S.P., Ramos, M.E., Avery, P.B., Jaronski, S.T., Vandenberg, J.D. (2010).
  Comparative virulence of *Beauveria bassiana* isolates against lepidopteran pests of vegetable crops. *Journal of invertebrate pathology*, 103(3), 186-199.
- \*\*\*EPPO Standards (2014). Phytotoxicity assessment, PP 1/135(4). European and Mediterranean Plant Protection Organization, 44, 265–273. DOI: 10.1111/epp.12134
- \*\*\*Official Journal of the European Union, (2018a). Commission implementing regulation (EU) 2018/783 of 29 May 2018 amending Implementing Regulation (EU) No 540/2011 as regards the conditions of approval of the active substance imidacloprid. 61(L132), 31-34, ISSN 1977-0677.
- \*\*\*Official Journal of the European Union, (2018b). Commission implementing regulation (EU) 2018/784 of 29 May 2018 amending Implementing Regulation (EU) No 540/2011 as regards the conditions of approval of the active substance clothianidin. 61(L132), 35-39, ISSN 1977-0677.
- \*\*\*Official Journal of the European Union, (2018c). Commission implementing regulation (EU) 2018/785 of 29 May 2018 amending Implementing Regulation (EU) No 540/2011 as regards the conditions of approval of the active substance thiamethoxam. 61(L132), 40-44, ISSN 1977-0677.

\*\*\*MADR data, 2020. https://www.madr.ro/fitosanitar.html (accessed on 1.11.2022).