Binghamton University

The Open Repository @ Binghamton (The ORB)

Research Days Posters 2022

Division of Research

2022

Relationships between Mental Distress and Food Intake Parameters Using Exploratory Data Analysis

Kanishk Barhanpurkar Binghamton University--SUNY

Saloumeh Sadeghzadeh Binghamton University--SUNY

Lina Begdache
Binghamton University--SUNY

Follow this and additional works at: https://orb.binghamton.edu/research_days_posters_2022

Recommended Citation

Barhanpurkar, Kanishk; Sadeghzadeh, Saloumeh; and Begdache, Lina, "Relationships between Mental Distress and Food Intake Parameters Using Exploratory Data Analysis" (2022). *Research Days Posters* 2022. 76.

https://orb.binghamton.edu/research_days_posters_2022/76

This Book is brought to you for free and open access by the Division of Research at The Open Repository @ Binghamton (The ORB). It has been accepted for inclusion in Research Days Posters 2022 by an authorized administrator of The Open Repository @ Binghamton (The ORB). For more information, please contact ORB@binghamton.edu.

Analysis of Mental Distress and Food Intake Parameters using EDA Techniques Kanishk Barhanpurkar

Faculty: Prof. Lina Begdache & Prof. Saloumeh Sadeghzadeh

UNIVERSITY

STATE UNIVERSITY OF NEW YORK

BINGHAMTON

Abstract

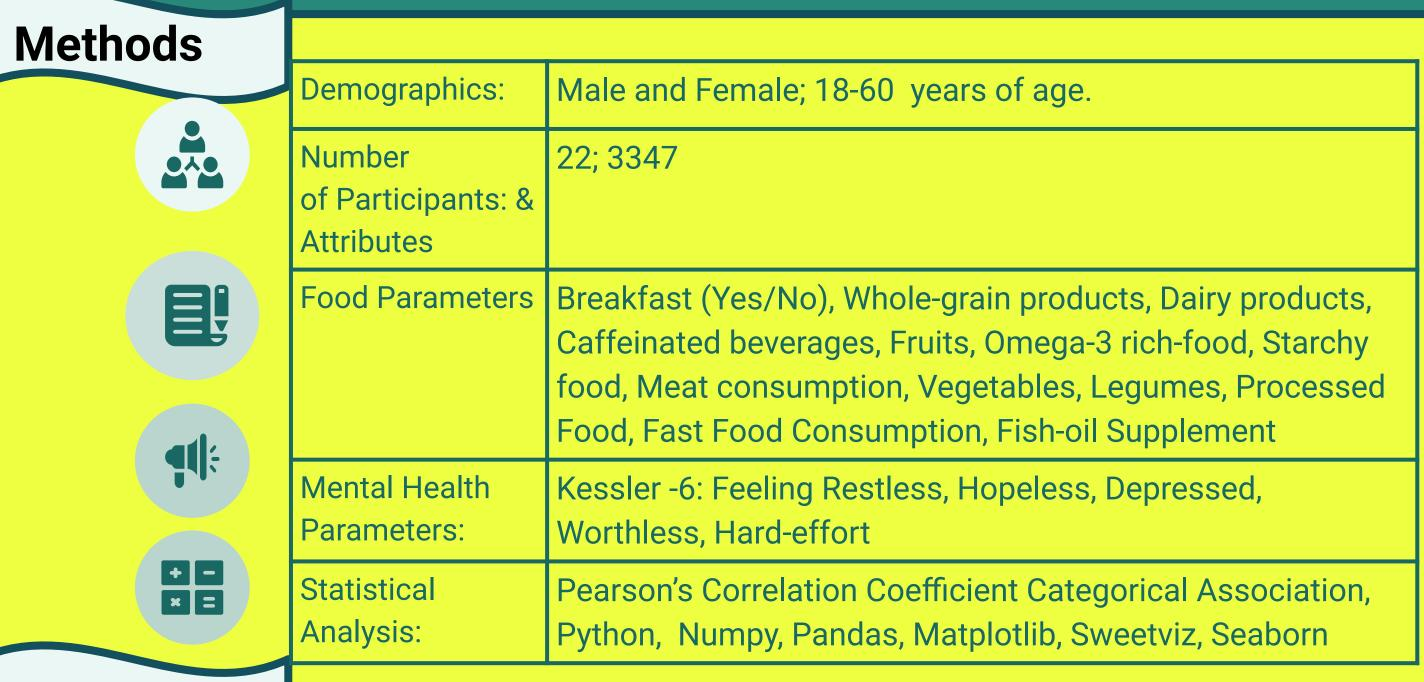
- Dietary intake plays an important role in the development of physical and mental health.
- Mapping of mental health parameters is still an area in need of further research.
- It is a strenuous task as it is widely dependent on a broad spectrum of attributes.
- The dataset is collected from a survey study on a group of 227 individuals.
- The mapping of the mental health and dietary intake parameters using Exploratory Data Analysis (EDA) and correlation techniques.

Introduction

- Vital nutrients support day-to-day activities and biological processes. The physical health parameters can be easily correlated with the type of dietary intake.
- Correlation is an analysis of the co-variation between two or more variables. The correlation helps to understand the relation between the large-scale and complex data-sets.
- A questionnaire that contains 26 parameters is used for collecting information related to dietary intake and mental health parameters.
- The mental distress score is calculated based on the notion of anxiety and depressive feelings; and categorized into three levels of mental distress (low, moderate and severe).
- The main aim for the research survey is to highlight the importance of correlation between the food-intake parameters and mental distress.

Acknowledgements

We thank all the volunteers who contributed their daily information to support this study.



Results

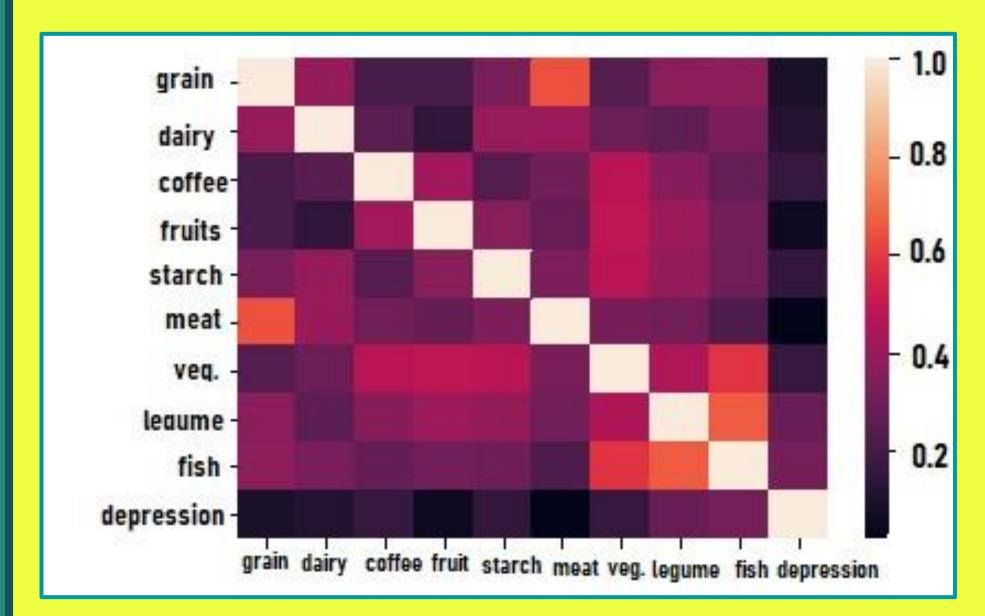


Figure 1: Heatmap for moderate mental distress and prominent food factors.

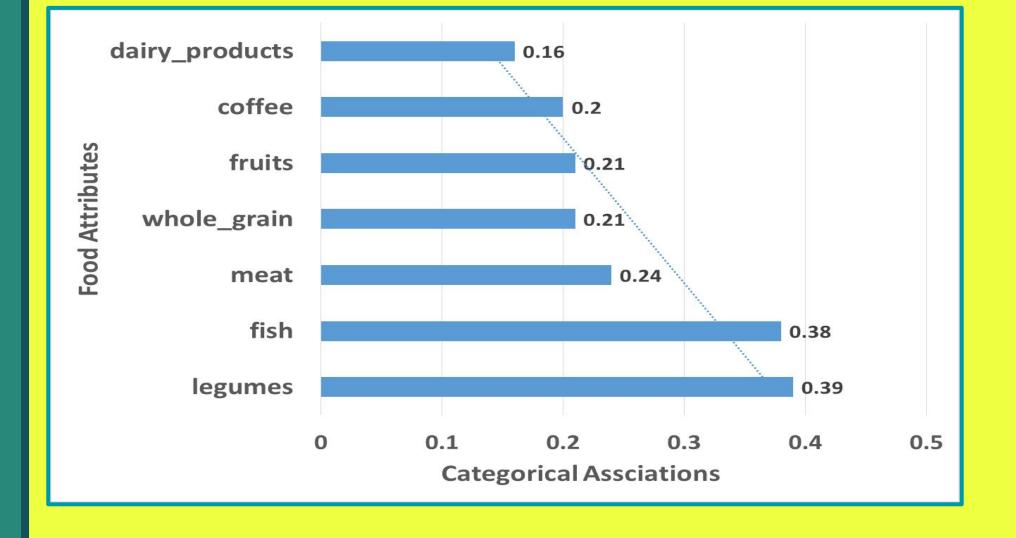


Figure 2: Categorical Association of food attributes for moderate mental distress

Discussion

- Our finding includes mapping of food parameters (consumption of different types of food products) and depression level for the group of people belongs to age group of 18-60.
- Mental distress can be categorized among three categories based on a total score: Low-scale (0-5), Medium-scale (6-10) and High-scale (11-23).
- The low positive correlation (0-0.2: black region) obtain from dairy products, meat products and fruits shows no absolute impact on mental health.
- However, the findings based on the positive correlation range between (0.3-0.5) may contains food factors including the coffee intake, starchy products, legumes and fish.
- The study result shows the consistent insights that coffee can be an prominent factor in elevating risk of mental distress (Navarro, A. M. et al., 2018).
- Additionally, the low positive correlation for the vegetables and fruits is unvarying with the (Grases, G. et al., 2019)

Conclusion

- In conclusion,
 - The food intake parameters can be mapped on mental health parameters using exploratory data analysis (EDA).
 - The correlation techniques are useful for the detection of depression based on the depression score.
- Furthermore, machine learning algorithms can be used for evaluating the accuracy of the hypothesis based on food intake attributes.

References

- 1. Begdache, L., Sadeghzadeh, S., Derose, G., & Abrams, C. (2020). Diet, Exercise, Lifestyle, and Mental Distress among Young and Mature Men and Women: A Repeated Cross-Sectional Study. Nutrients, 13(1), 24.
- 2. Awawdeh, R., & Shatnawi, M. Q. (2022). Nutrition-Mental Health Association Using Big Data Techniques. In Proceedings of Sixth International Congress on Information and Communication Technology (pp. 63-72). Springer, Singapore.
- 3. Navarro, A. M., Abasheva, D., Martínez-González, M. Á., Ruiz-Estigarribia, L. (2018). Coffee Consumption and the Risk of Depression in a Middle-Aged Cohort: The SUN Project. Nutrients, 10(9), 1333.
- 4. Grases, G., Colom, M.A., Sanchis, P. et al. Possible relation between consumption of different food groups and depression. BMC Psychol 7, 14 (2019).