DOI:10.14232/abs.2022.1.1-6



ARTICLE

Estimation of population structure, growth and condition of Parastromateus niger in the Bay of Bengal: suggestions for catchable sizes

Asmaul Husna, Md. Rashedul Kabir Mondol, Md. Rabiul Hasan, Md. Yeamin Hossain*

Department of Fisheries, University of Rajshahi, Rajshahi-6205, Bangladesh

ABSTRACT Black pomfret (Parastromateus niger) is one of the major commercial species of pomfret fishery in Bangladesh. This study illustrates the population structure (Length Frequency Distribution, LFD), relationship between length and weight (LWR), relationships between length and length (LLRs), Fulton's condition factor (K_c) and relative weight (W_B) of *P. niger* in the Bay of Bengal (BoB). A total of 225 *P. niger* were collected from the four locations during January to December 2020. LFD analysis indicates three length classes 21-27cm, 30-32 cm and 35-37 cm, respectively. This species showed isometric growth pattern (b=2.981) that indicates that the size and weight increases proportionally and the surrounding habitat provides favourable environment for the growth. LWR between TL and BW were highly correlated ($r^2 = 0.951$). LLRs also showed significant correlation between TL and SL ($r^2 = 0.845$) and TL and FL ($r^2 = 0.861$). The mean value of K_F was found as 1.60 which indicates that the BoB provides healthy environment for this species. The mean value of W_R (101.09) indicates that the relationship between prey and predator was in balanced condition. This study suggests optimum catchable length for P. niger at 27 cm. Therefore, these findings could provide important information to design effective conservation and management planning for this species.

Acta Biol Szeged 66(1):1-6 (2022)

KEY WORDS

condition factor Parastromateus niger population structure

ARTICLE INFORMATION

Submitted 24 April 2022 Accepted

10 August 2022. *Corresponding author

E-mail: yeamin.fish@ru.ac.bd

Introduction

Pomfrets are economically important fish that inhabit in Indian coast, as well as in Singapore, Japan and Kuwait due to their high market price (Yukio et al. 1992; Dadzie et al. 2007; Tan 2009; Mazumdar et al. 2012). Chinese pomfret (Pampus chinensis), black pomfret (Parastromateus niger) and silver pomfret (Pampus argenteus) are important contributor of multispecies commercial fishery that comprises about 95% of the total pomfret catches in Bangladesh (DoF 2016). In the Bay of Bengal, the carangid species, P. niger is a commercially important marine fish because of its favored source of high nutritional value for human consumption (Oopkaew et al. 2020). Black pomfret are found mainly in coastal, estuarine and marine habitats and distributed in depth of 5-105 meters of the Bay of Bengal along the Bangladesh coast (Shahidhullah 1986). They are amphidromous and bentho-pelagic fish (Riede 2004) and feeds mainly on zooplankton, ctenophores, scalps, jellyfish, medusa and small benthic organisms (Last 1997). About 13,061 MT pomfret was caught from Bangladesh coast of the Bay of Bengal in 2006-2007 and the production continued increasing until 2009-2010. There was a significant drop in pomfret production in 2011-2012 and it was 39,537 MT. In last decade pomfret production has gradually decreased and in 2019-2020 it was only 10,023 MT (Fig. 1) (DoF 2021).

Length-weight relationships (LWRs), length-length relationships (LLRs), and condition factor (K) are key parameters for designing sustainable management plan of any fish population or species (King 2007). Both LWR and LLRs are also important in fisheries management to compare growth of fish in different habitats and to measure fish stock size for its judicious exploitation (Le Cren 1951; Garcia et al. 1998; Moutopoulos and Stergiou 2002; Froese 2006; Hossain et al. 2006). Another important parameter, condition factor provides important knowledge on the condition and well-being state of the fish species and its community to manage and conserve the natural population (Le Cren 1951; Tesch 1968; Fulton 1904; Sarkar et al. 2009; Muchlisin et al. 2010). In addition, relative weight (W_R) is also a biometric tool that is used for assessing condition of the fish (Rypel and Richter 2008).

Several studies on biological aspects were carried out of black pomfret from different part of the world but no report on Length Frequency Distribution (LFD), lengthlength relationship and relative weight is available in the

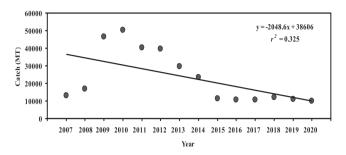


Figure 1. Total catch (MT) of pomfrets from 2006-07 to 2019-20 from the Bay of Bengal, Bangladesh.

literature from the Bay of Bengal (Table 1). However, the objective of the current study is to delineate the different biological parameters (LFD, LWR, LLRs, condition factor and relative weight) of *P. niger* which are important to conserve and manage for the sustainability of the fish in their natural habitat.

Materials and methods

Data collection

For this study 225 black pomfret individuals were sampled from four locations of the Bay of Bengal along the Bangladesh coast (Cox's Bazar; Chittagong; Kuakata, Potuakhali; Patharghata, Borguna) from January to December 2020 through contract fishermen. These pomfret individuals were caught by using gill net (mesh size: 3 cm). The collected fish individuals were then kept in ice immediately and then 5% formalin solution was used to fix as soon as possible to avoid fish decomposition. Finally, the specimens were transferred to the laboratory where all morphometric data were recorded according to Froese and Pauly (2019). For each specimen length data (total length, TL; standard length, SL; fork length, FL) were recorded by using measuring scale and body weight (BW) was taken on electronic balance with 0.01g accuracy. To study the

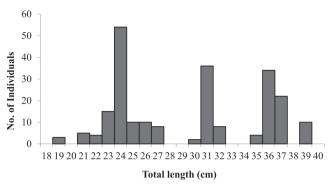


Figure 2. Population structure of P. niger in the Bay of Bengal, Bangladesh.

population structure, length-frequency distributions (LFDs) of black pomfret were measured individually following 1.0 cm intervals of total length (TL).

Length-Weight Relationship (LWRs)

To calculate length-weight relationship (LWR) the following equation was used:

BW=
$$a \times TL^b$$

Where, BW = body weight, a = constant, b = regression co-efficient and TL = total length. In addition, a and b parameters with 95% confidence limits and the statistical significance level of r^2 were estimated.

Length-Length Relationship (LLRs)

The length- length relationships (LLRs) between total length and different body lengths were measured by an equation:

$$Y = a + bX$$

Where Y = various body length, X = total length, a = proportionally constant and b = regression co-efficient.

Table 1. Comparative study of estimated biological parameters of P. niger from previous studies.

References	Aspects	Habitat
Akhter et al. (2020)	Length-weight relationship, condition factor, hepatosomatic and gonadosomatic index	Bay of Bengal (Cox's Bazar)
Dadzie et al. (2008)	Length-length relationship, length-weight relationship, gonad- osomatic index, condition factor, size at maturity and fecundity	Arabian Gulf (Kuwaiti waters)
Dadzie (2007)	Food and feeding habits	Arabian Gulf (Kuwaiti waters)
Damora et al. (2018)	Growth and mortality rate	Paloh Waters (Indonesia)
Karim et al. (2020)	Length-weight relationship	Bay of Bengal (Cox's Bazar, Chittagong, Kuakata, Patharghata)
Sahraei et al. (2018)	Length-weight relationship	Persian Gulf
Tao et al. (2012)	Age and growth change and population dynamics	Taiwan Strait

Table 2. Descriptive statistics on length (cm) and weight (g) measurements and their 95% CL of P. niger from the Bay of Bengal, Bangladesh.

Measurements	n	Min	Max	Mode	Median	Mean ± SD	95% CL
TL		18	38	23	30	28.45 ± 5.71	27.70-29.20
SL	225	11	29	21	20	21.02 ± 4.60	20.41-21.62
FL		16	35	20	23	23.67 ± 5.13	22.99-24.34
BW		99	903	186	399	414.70 ± 249.20	381.9-447.4

Table 3. The estimated parameters of length-weight relationship and growth pattern of P. niger from the Bay of Bengal, Bangladesh.

Equation	а	b	95% CL of a	95% CL of b	r²	GT
$BW = a^{x}TL^{b}$	0.0169	2.981	0.0126-0.0228	2.89-3.07	0.951	I

Fulton's Condition Factor (K_F) and Relative Weight (W_R)

The Fulton's condition factor (K_E) was assessed by

$$K_E = W/L^3 \times 100$$

Where W stands for total body weight and L denotes total length.

The relative weight (W_R) of *P. niger* was determined by the following equation.

$$W_R = (W/W_S) \times 100$$
, (Froese 2006)

Where W denotes total body weight and W_s denotes anticipated standard weight which was measured by $W_s = a \times L^b$ where a and b parameters were acquired from the LWRs.

Statistical analysis

Statistical analyses were performed using Microsoft Excel-add-in-DDXL and Graph Pad Prism (version 6.5)

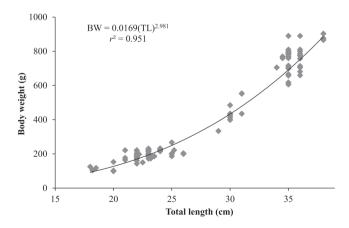


Figure 3. Relationship between total length (TL) and body weight (BW) of the *P. niger* in the Bay of Bengal, Bangladesh.

software. To compare the mean relative weight (W_R) with 100 Wilcoxon Signed Rank Test was used.

Results

Population structure

In this study, the total length of the fish ranged from 18 cm to 38 cm (Table 2) and three distinct size group were identified (21-27cm, 30-32cm and 35-37 cm, respectively) (Fig. 2). About 47% fish was present in the length class of 21-27 cm. However, 20.5% was present in the length class of 30-32 cm and 26.7% in the length class of 35-37 cm.

Length-Weight relationship (LWR)

The r^2 (0.951) value of the LWR (TL vs. BW) showed that the relationship between total length (TL) and body weight (BW) was highly correlated (Table 3). The estimated b (2.981) value showed isometric growth pattern for P. niger indicating the size and weight for the species increases proportionally (Fig. 3).

Length-Length relationships (LLRs)

Both TL vs. SL and TL vs. FL were estimated and plotted as TL = 0.740 (SL)-0.0399 and TL = 0.833 (FL)-0.0335. LLRs were highly significant with r^2 (\leq 0.845) value (Table 4) indicates that TL vs. SL (Fig. 4) and TL vs. FL (Fig. 5) were highly correlated.

Fulton's Condition Factor (K_F) and Relative Weight (W_R)

This study recorded the value of K_F for P. niger as 1.14 to 2.9 with the mean 1.60±0.015 as well as the 95% confidence of the mean value ranges from 1.57 to 1.63 (Table 5). The calculated standard weight (W_s) for P. niger ranged from 93.29 to 865.41 g and the mean value was 408.94 g where the mean relative weight (W) for P. niger was found as 101.09 g with a range of 71.63 to 149.61 g (confidence limit ranged from 99.27 to 102.92 g) (Table 5).

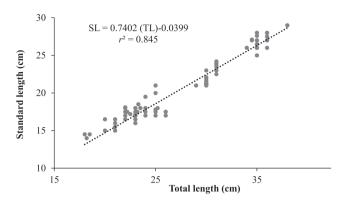


Figure 4. Relationship between total length (TL) and standard length (SL) of the *P. niger* in the Bay of Bengal, Bangladesh.

Discussion

The present study has provided important information on the LFD, growth pattern, LLRs, Fulton condition factor and relative weight of *P. niger* in the Bay of Bengal along the Bangladesh coast.

For the management of the fish populations and resource evaluation length frequency distribution (LFD) analysis plays a vital role (Gayanilo and Pauly 1997). After examining the total 225 specimens of *P. niger*, the half of the individual of this fish was found for the length class of 21 to 27 cm. Therefore, it could be suggested that the fish might not be caught below 27 cm and allow them to grow for maximum yield for sustainable fisheries.

In our study, the maximum size of *P. niger* was recorded as 38 cm TL (Table 2) from the Bay of Bengal. But the previous study recorded the maximum value of TL as 54 cm from the Bay of Bengal that was much higher than our recorded value (Karim et al. 2020). Another study found the value of TL as 30.9 cm from the Bay of Bengal (Cox's Bazar) which was lower than our finding (Akhter et al. 2020). This maximum length (38 cm) was also smaller than the fish of 56.2 cm caught from the Persian Gulf (Sahraei et al. 2018) and 45 cm from the Indonesian coast (Damora et al. 2018). The information on maximum length can be used to estimate the population parameters of fish species (Hossain 2010).

This study showed the isometric growth pattern of P. niger where the b value was close to 3 (b = 2.981), which indicates that the length increases proportionally with

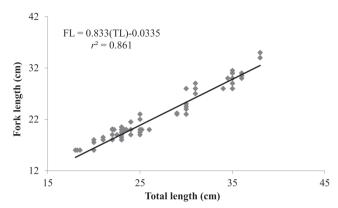


Figure 5. Relationship between total length (TL) and fork length (FL) of the *P. niger* in the Bay of Bengal, Bangladesh.

the body weight and this trend of proportional growth continues throughout the life. Both Akhter et al. (2020) and Karim et al. (2020) found negative allometric growth for this pomfret fish in the Bay of Bengal, where the values of b were less than 3. The fish also showed negative allometric growth (b < 3) in the Kuwait coast of the Arabian Gulf (Dadzie et al. 2008). Larger or smaller b value than 3 indicates positive (fish become weighty as length increases) or negative (fish grow more in length than weight) allometric growth as it will grow differently in three dimensions (Ricker 1973; Wootton 1998; Gayanilo et al. 2003). Several studies were also performed on condition factors of other pomfret species and two pomfret species Chinese pomfret (P. chinensis) and silver pomfret (P. argenteus) had negative allometric growth (Dadzie et al. 2008; Akhter et al. 2020; Karim et al. 2020). Additionally, the length-weight relationship (LWR) between TL and BW was found highly correlated as the value of r^2 was 0.951 for *P. niger* which matched with the previous studies (Dadzie et al. 2008; Akhter et al. 2020; Karim et al. 2020).

The current study estimated the relationship between the total length and other body length (Table 2) where the correlation of co-efficient ($r^2 = 0.845$) indicates that the TL and SL increases proportionally for the species in its natural habitat. The similar result was found for TL and FL ($r^2 = 0.861$) as well. The LLR was highly correlated with all r^2 values ≥ 0.845 . No information was found on the length-length relationship for black pomfret in the Bay of Bengal along the Bangladesh coast.

The value of K_F is presented in Table 5 which indi-

Table 4. The estimated parameters of length-length relationships of *P. niger* from the Bay of Bengal, Bangladesh.

Equation	а	b	95% CL of a	95% CL of b	r²	
$TL = a + b^{x} SL$	0.0399	0.740	3.07-5.85	1.08-1.21	0.845	
$TL = a + b^{x} FL$	0.0335	0.833	2.67-5.32	0.98-1.09	0.861	

Condition	Min	Max	Mode	Median	Mean ± SD	95% CL	
Fulton's condition factor (K_F)	1.14	2.9	1.81	1.61	1.60 ± 0.015	1.57-1.63	
Relative weight (W_R)	71.63	149.61	113.56	101.17	101.09 ± 0.926	99.27-102.92	
Standard weight (W _s)	93.29	865.41	193.73	427.75	408.94 ± 15.51	378.37-439.51	

Table 5. Data on Fulton's condition factor (K_s), Relative weight (W_s) and Standard weight (W_s) of P. niger from the Bay of Bengal, Bangladesh.

cates that the fish ($P.\ niger$) was still in good condition in its natural habitat which is like the previous study where K_F values were ranged from 2.89 to 3.51 (Akhter et al. 2020). This result also indicates the Bay of Bengal provides favorable environment for the growth of the fish species. In our study, we found relative weight (W_R) ranged from 71.63 to 149.61. The mean value of W_R was 101.09 ± 0.926 and this value was not significantly different (P = 0.563) from the median value of 100 derived from the Wilcoxon Signed Rank Test which indicates that the relationship between prey and predator was in balanced condition for the species in its natural habitat and the surrounding environment provides good condition for the growth of the fish.

Conclusion

The present findings describe that the fish shows isometric growth and the condition of the fish is good with the surrounding environment. From our findings it could also be suggested from population structure that the fish might be caught above 27 cm for maximum sustainable yield. In a nutshell, the present study provides important information for conservationist, aquatic managers and government for the sustainable conservation and management planning for pomfret fisheries in the Bay of Bengal.

Acknowledgments

The authors like to acknowledge World Bank Funded Marine Fisheries Stock Assessment Project: PIU-BARC (Bangladesh Agricultural Research Council), NATP-2 PBRG-156 for financial support to conduct this study. The authors are also grateful to the anonymous fishermen for their assistance and support in sample collection.

References

Akhter F, Islam MM, Iida M, Zahangir MM (2020) Reproductive seasonality and the gonadal maturation of silver pomfret, *Pampus argenteus* in the Bay of Bengal, Bangladesh. J Mar Biolog Assoc UK 100(7):1155-1161.

Dadzie S (2007) Food and feeding habits of the black pomfret, *Parastromateus niger* (Carangidae) in the Kuwaiti waters of the Arabian Gulf. Cybium 31(1):77-84.

Dadzie S, Abou-Seedo F, Manyala JO (2008) Length-length relationship, length-weight relationship, gonadosomatic index, condition factor, size at maturity and fecundity of *Parastromateus niger* (Carangidae) in Kuwaiti waters. J Appl Ichthyol 24(3):334-336.

Damora A, Ariyogagautama D, Wahju RI, Susanto H, Wang J (2018) Growth and mortality rate of black pomfret, *Parastromateus niger* (Bloch 1795) and silver pomfret *Pampus argenteus* (Euphrasen 1788) in Paloh Waters, West Kalimantan, Indonesia. Biodiversitas 19(6):2247-2251.

DoF (2016) Annual Report 2016. Dhaka, Department of Fisheries, Ministry of Fisheries and Livestock, Government of Bangladesh.

DoF (2021) Annual report 2021. Dhaka, Department of Fisheries, Ministry of Fisheries and Livestock, Government of Bangladesh.

Froese R (2006) Cube law, condition factor and weight-length relationships: history, meta-analysis and recommendations. J Appl Ichthyol 22(4):241-253.

Froese R, Pauly D (2019) Fishbase 2019. Available: http://www.fishbase.org. Accessed 15 March 2019.

Fulton TW (1904) The rate of growth of fishes. Twentysecond Annual Report, Part III. Fisheries Board of Scotland, Edinburgh. 141-241.

Garcia CB, Duarte JO, Sandoval N, Schiller DV, Melo G, Navajas P (1998) Length-weight relationships of demersal fishes from the Gulf of Salamanca, Colombia. Naga 21(3):30-32.

Gayanilo FC, Pauly D (1997) Fisat: FAO-ICLARM stock assessment tools: Reference Manual (No. 8). Food & Agriculture Organization, Rome, Italy.

Gayanilo FC, Sparre P, Pauly D (2003) FAO-ICLARM stock assessment tool (FiSAT II) user's guide, FAO Computerized Information Series (Fisheries). No. 8, Rome, FAO., 266.

Hossain MY (2010) Morphometric relationships of lengthweight and length-length of four Cyprinid small indigenous fish species from the Padma River (NW Bangladesh). Turkish J Fish Aquat Sci 10(1):131-134.

Hossain MY, Ahmed ZF, Leunda PM, Jasmine S, Oscoz J, Miranda R, Ohtomi J (2006) Condition, length—weight and length—length relationships of the Asian striped cat-

- fish *Mystus vittatus* (Bloch 1794) (Siluriformes: Bagridae) in the Mathabhanga River, southwestern Bangladesh. J Appl Ichthyol 22(4):304-307.
- Karim E, Liu Q, Rahman MF, Khatun H, Protim Barman P, Shamsuzzaman M, Mahmud Y (2020) Comparative assessment of population biology of three popular pomfret species, *Pampus argenteus*, *Pampus chinensis* and *Parastromateus niger* in the Bay of Bengal, Bangladesh. Iran J Fish Sci 19(2):793-813.
- King M (2007) Fisheries Biology, Assessment and Management. 2nd Ed, Oxford Press, London, 382.
- Last PR (1997) Freshwater and estuarine elasmobranchs of Australia. In Elasmobranch biodiversity, conservation and management: Proc Int Sem Workshop, Sabah, Malaysia, 185-193.
- Le Cren ED (1951) The length-weight relationship and seasonal cycle in gonad weight and condition in the perch (*Perca fluviatilis*). J Anim Ecol 20(2):201-219.
- Mazumdar B, Nagesh TS, Talwar NA (2012) Growth and exploitation level of black pomfret, *Parastromateus niger* (Bloch 1795) off West Bengal Coast. Fish Technol 49(1):99-102.
- Moutopoulos DK, Stergiou KI (2002) Length-weight and length-length relationships of fish species from the Aegean Sea (Greece). J Appl Ichthiol 18(3):200-203.
- Muchlisin ZA, Musman M, Siti Azizah, MN (2010) Lengthweight relationships and condition factors of two threatened fishes, *Rasbora tawarensis* and *Poropuntius tawarensis*, endemic to Lake Laut Tawar, Aceh Province, Indonesia. J Appl Ichthiol 26(6):949-953.
- Oopkaew L, Kaewphetmadan S, Bunprasert W, Chontananarth T (2020) First report, prevalence, and molecular identification of *Lecithocladium cristatum* in the black pomfret fish, *Parastromateus niger* (Family: Carangidae). Microsc Microanal Res 33(2):24-27.
- Ricker WE (1973) Linear regressions in fishery research. J Fish Res Board Can 30:409-434.

- Riede K (2004) Global register of migratory species: from global to regional scales: final report of the R&D-Project 808 05 081. Federal Agency for Nature Conservation.
- Rypel AL, Richter TJ (2008) Empirical percentile standard weight equation for the blacktail redhorse. N Am J Fish Mang 28(6):1843-1846.
- Sahraei H, Raeisi H, Pouladi M, Pirali Zefrehei A (2018) Length-weight relationship of black pomfret (*Parastromateus niger*) in the coastal waters of Qeshm Island, Hormozgan Province, Iran. J Persian Gulf 9(33):19-23.
- Sarkar UK, Deepak PK (2009) The diet of clown knife fish *Chitala chitala* (Hamilton-Buchanan) an endangered Notopterid from different wild population (India). Electron I Ichthyol 1:11-20.
- Shahidhullah M (1986) Marine fisheries resources management in Bangladesh and current status of exploitation. Mar Fish Bull 3:22.
- Tan HH (2009) Observations on the black pomfret, *Parastromateus niger* (Teleostei: Perciformes: Carangidae). Nat Singap 2:167-169.
- Tao Y, Mingru C, Jianguo D, Zhenbin L, Shengyun Y (2012) Age and growth changes and population dynamics of the black pomfret (*Parastromateus niger*) and the frigate tuna (*Auxis thazard thazard*), in the Taiwan Strait. Lat Am J Aquat Res 40(3):649-656.
- Tesch FW (1968) Age and growth. In Ricker WE, Ed., Methods for Assessment of Fish Production in Freshwaters. Blackwell Scientific Publications, Oxford, 93-123.
- Wootton RJ (1998) Ecology of Teleost Fishes. 2nd Ed., Kluwer, Dordrecht.
- Yukio I, Yuichi S, Koji O, Minori H, Katsumi H (1992) Report on a collection of carangoid and formionid fishes from the Huuga Nada area, southern Japan. Bull Fac Agric Mizayaki Univ 39:109-116.