Check for updates

OPEN ACCESS

EDITED BY Akash Tariq, Xinjiang Institute of Ecology and Geography (CAS), China

REVIEWED BY

Maierdang Keyimu, Xinjiang Institute of Ecology and Geography (CAS), China Zeeshan Ahmed, Xinjiang Institute of Ecology and Geography(CAS), China

*CORRESPONDENCE

Zhipeng Sha zp_sha@163.com Ruiheng Lyu lvrh514723@126.com

[†]These authors have contributed equally to this work and share first authorship

SPECIALTY SECTION

This article was submitted to Plant Abiotic Stress, a section of the journal Frontiers in Plant Science

RECEIVED 24 September 2022 ACCEPTED 25 November 2022 PUBLISHED 16 December 2022

CITATION

Zhang Y, Cheng X, Sha Z, Lekammudiyanse MU, Ma W, Dayananda B, Li S and Lyu R (2022) Environmental drivers of the leaf nitrogen and phosphorus stoichiometry characteristics of critically endangered *Acer catalpifolium. Front. Plant Sci.* 13:1052565. doi: 10.3389/fpls.2022.1052565

COPYRIGHT

© 2022 Zhang, Cheng, Sha, Lekammudiyanse, Ma, Dayananda, Li and Lyu. This is an open-access article distributed under the terms of the Creative Commons Attribution License (CC BY). The use, distribution or reproduction in other forums is permitted, provided the original author(s) and the copyright owner(s) are credited and that the original publication in this journal is cited, in accordance with accepted academic practice. No use, distribution or reproduction is permitted which does not comply with these terms.

Environmental drivers of the leaf nitrogen and phosphorus stoichiometry characteristics of critically endangered Acer catalpifolium

Yuyang Zhang^{1†}, Xiaoyu Cheng^{1†}, Zhipeng Sha^{2*}, Manuja U. Lekammudiyanse³, Wenbao Ma⁴, Buddhi Dayananda⁵, Shuang Li⁶ and Ruiheng Lyu^{1*}

¹The National-Local Joint Engineering Laboratory of High Efficiency and Superior-Quality Cultivation and Fruit Deep Processing Technology on Characteristic Fruit Trees, College of Horticulture and Forestry Sciences, Tarim University, Alar, China, ²Faculty of Morden Agricultural Engineering, Kunming University of Science and Technology, Kunming, China, ³Coastal Marine Ecosystems Research Centre, Central Queensland University, Gladstone, QLD, Australia, ⁴Ecological Restoration and Conservation of Forests and Wetlands Key Laboratory of Sichuan Province, Sichuan Academy of Forestry, Chengdu, China, ⁵School of Agriculture and Food Sciences, The University of Queensland, Brisbane QLD, Australia, ⁶State Key Laboratory of Environmental Criteria and Risk Assessment, Chinese Research Academy of Environmental Sciences, Beijing, China

Acer catalpifolium is a perennial deciduous broad-leaved woody plant, listed in the second-class protection program in China mainly distributed on the northwest edge of Chengdu plain. However, extensive anthropogenic disturbances and pollutants emissions (such as SO_2 , NH_3 and NO_X) in this area have created a heterogeneous habitat for this species and its impacts have not been systematically studied. In this study, we investigated the leaf nitrogen (N) and phosphorus (P) content of A. catalpifolium in the natural distribution areas, and a series of simulation experiments (e.g., various water and light supply regimes, different acid and N deposition levels, reintroduction management) were conducted to analyze responses of N and P stoichiometric characteristics to environmental changes. The results showed that leaf nitrogen content (LNC) was 14.49 ~ 25.44 mg g⁻¹, leaf phosphorus content (LPC) was 1.29~3.81 mg g⁻¹ and the N/P ratio of the leaf (L-N/P) was 4.87~13.93. As per the simulation experiments, LNC of A. catalpifolium is found to be relatively high at strong light conditions (80% of full light), high N deposition (100 and 150 kg N ha⁻¹), low acidity rainwater, reintroduction to understory area or N fertilizer applications. A high level of LPC was found when applied with 80% of full light and moderate N deposition (100 kg N ha⁻¹). L-N/P was high under severe shade (8% of full light), severe N deposition (200 kg N ha⁻¹), and reintroduction to gap and undergrowth habitat; however, low L-N/P was observed at low acidity rainwater or P fertilizer application. The nutrient supply facilitates corresponding elements uptake, shade tends to induce P limitation and soil acidification shows N limitation. Our results provide theoretical guidance for field management and nutrient supply regimes for future protection, population rejuvenation of this species and provide guidelines for conservation and nutrient management strategies for the endangered species.

KEYWORDS

environmental factors, N/P ratio(L-N/P), leaf nitrogen content (LNC), leaf phosphorus content (LPC), Acer catalpifolium

Introduction

Ecological stoichiometry explains the relationship between the structure, function, and elements of the ecosystem in which plants themselves live (Elser and Hamilton, 2007; Sardans et al., 2012b). In plant leaf stoichiometry, N and P play an important role in the study of vegetation composition, ecosystem function, and nutrient constraints (Allen and Gillooly, 2009). The variation patterns of N and P concentrations and N/P ratio in leaves (L-N/P) and their influencing factors (biological and abiotic) have been widely reported (Reich and Oleksyn, 2004; Han et al., 2005; Ågren, 2008). Based on the previous findings, a series of hypotheses were constructed to explain the causes of leaf stoichiometry changes such as the biogeochemical cycle hypothesis, temperature-physiology hypothesis, plant growth rate hypothesis, and soil substrate age hypothesis (Chadwick et al., 1999; McGroddy et al., 2004; Ågren, 2008).

The biogeochemical hypothesis proposed that the storage capacity of the plant's available nutrients in the soil is an important driving factor in the current status of leaf nutrients (McGroddy et al., 2004). The N from the environment (96.3 Tg N yr⁻¹ of atmospheric N was deposited into the terrestrial ecosystems in 2016 (Ackerman et al., 2018)) into the system effectively improves the utilization and absorption of N by plants. A comprehensive analysis of 201 research reports found that simulated N deposition could increase the leaf nitrogen content (LNC) in terrestrial ecosystems, but leaf phosphorus concentration (LPC) was weak in response to N deposition (Sardans et al., 2017). Furthermore, previous studies suggested that N addition can significantly reduce the P concentration of plants aboveground due to massive imbalance of availability N and P which stimulates plant to take up more N but limit P uptake (Li et al., 2016b; Deng et al., 2017). In contrast, some studies have shown that N deposition increases the absorption of N and P by plants (Braun et al., 2009; Huang et al., 2012).

The temperature-physiology hypothesis suggests that plant metabolism is highly sensitive to temperature (Reich and Oleksyn, 2004). With the decrease in temperature, plant physiological domestication and adaptation increased LNC and LPC, while L-N/P increased accordingly (Reich and Oleksyn, 2004). Studies that used global databases have shown that LNC and LPC were higher in high latitudes than in low latitudes (Tian et al., 2017), and the change from relative P limitation to N limitation increased with the increase in latitude (Du et al., 2020). The soil substrate age hypothesis also predicts that the restriction of phosphorus from the Arctic (relatively young geologically) to tropical regions increases gradually, and is mainly limited by less weathered phosphate rock (Chadwick et al., 1999a).

The plant growth rate hypothesis has suggested that the relative growth rate of plants depends on the rate of protein synthesis (subject to phosphorus-rich ribosomal RNA) indicated plants relative growth rate mainly determined by the P concentration or P:N ratio of plants (Ågren, 2008; Peng et al., 2011). Under drought conditions, plants allocate more resources to growth and energy metabolism including the allocation of N, P and other elements to roots to facilitate water absorption (Gargallo-Garriga et al., 2014; Gargallo-Garriga et al., 2015). According to the results of literature integration analysis, drought can improve LNC on the whole but has no significant impact on LPC (Sardans et al., 2017). However, an arid environment can reduce the ability of plants to absorb and utilize nutrients and restrict plant growth (He and Dijkstra, 2014), which conforms to the plant growth rate hypothesis as a whole.

Experiments on field fertilization of plants show that the N:P of plants also have high internal stability (Demars and Edwards, 2007; Yu et al., 2010; Yu et al., 2011). However, N:P of a plant itself is not completely consistent with N:P in its habitat (water, air, and soil), which might be the reason for the plant's ability in absorbing and storing nutrients to adapt to the habitat (Chapin et al., 1990; Chapin et al., 1993). This phenomenon is known as "resource supply-demand", which is an asymmetric matching phenomenon of plants' adaptation to their local environment (Güsewell, 2004). The stoichiometric characteristics of plants are usually defined by their limiting elements, which can be explained by "Liebig's law of the minimum" (von Liebig, 1855). The demand for chemical elements in plants is limited by the element with the smallest supply (known as the limiting

10.3389/fpls.2022.1052565

element), which has an important influence on the growth rate, population structure, and structural stability of plants (Vitousek et al., 2010). Hence, the study of plant restrictive elements is the premise to restore the population and judge the law of population development (Elser and Hamilton, 2007; Vitousek et al., 2010), N:P is an important indicator of plant nutrient restriction. Previous studies have suggested that low L-N/P (< 14) and high N:P (> 16) were driven by the N limitation and phosphorus limitation respectively, and the moderate L-N/P (14 < N:P < 16) can be the reason of both N and P limitation (Güsewell, 2004; Wassen et al., 2005).

Plant stoichiometry characteristics can be further affected by climate change scenarios (Vitousek et al., 2010). Due to anthropogenic activities (such as the burning of fossil fuels, transportation, and intensive agriculture), global reactive N emissions rise sharply, which can differ the N and P inputs in the terrestrial ecosystem (Vitousek et al., 2010). Moreover, an integrated analysis has shown that the significant changes in leaf stoichiometry are related to the increased CO_2 concentration, drought conditions, and P enrichment (Sardans et al., 2017).

Acer catalpifolium Rehd. belongs to the family Sapindaceae and is a large broad-leaved deciduous tree with a tall and straight trunk, which has been listed in the "wild plants with extremely small populations" (WPESP) rescue and protection plan due to the critically endangered status in China (Zhang et al., 2020). Previous field investigation stated the narrow distribution of this species (mainly in the rain zone of west China) and serious obstacle to the regeneration of natural population (Zhang et al., 2018). This distribution area is affected by anthropogenic emissions with large N deposition and frequent acid rains which have profoundly affected the A. catalpifolium habitat (Du et al., 2020; Zhang et al., 2021a; Zhang et al., 2021b), however, it is still unclear how these emissions change the N and P content in the soil and at what level these changes can affect the growth of A. catalpifolium. We conducted field investigations combined with a series of simulation experiments to analyze the driving factors of L-N/P as well as the response to different environmental change scenarios.

Materials and methods

Field investigation

In November 2017, mature and healthy *A. catalpifolium* leaves were collected from the natural populations from Leibo, Yibin, Dujiangyan, Ya'an, Emei mountain, and Pingwu regions in Sichuan province. A total of 22 sampling sites were selected from the above locations, and nine samples were taken from artificial planting *A. catalpifolium* forest (10 years old) in Emei mountain. Three healthy plants were selected from each sampling site, and 10 healthy and intact leaves were collected from each plant. In addition, soil samples were collected (n=6) at

each corresponding sampling site. Part of the collected soil samples were stored in a -20 °C refrigerator before measuring the available N content, and the rest was air-dried to measure other properties (including soil pH, organic matter, total N, available P and K). The longitude and latitude, altitude, tree height, and diameter at breast height (DBH) of the sampling sites were recorded (detailed procedure refer to Zhang et al. (2018)).

Simulation experiment

The simulation experiments were carried out in Beijing (different water and light simulation experiments) and Tangchang Town of Sichuan Province (simulated acid and N deposition experiments). The seedlings of *A. catalpifolium* used in simulation experiments were grown in a seedbed that contained Burozem and bark sawdust humus. After one month of cultivation, the seedlings with similar growth characteristics were transplanted into pots (one plant per pot) and prepared for experimental treatments. The size of the pot was $35 \text{cm} \times 45 \text{cm}$, the soil used for potting was same as that in the seedbed, both Burozem and bark sawdust humus, soil organic matter 2.52%; total N 0.14%; total P 0.24%; total K 0.47%; available P 27.21 mg kg⁻¹; available K 134.68 mg kg⁻¹.

Simulated different water and light conditions experiment

After transplantation, seedlings were placed in three light conditions (L1, L2, and L3 represented 80%, 50% (using single layer black nylon mesh net), and 8% (using double layer black nylon mesh net) of total light, respectively) which were manipulated by the different layers of black mesh nylon nets, and four water treatments (W1, W2, W3, and W4 represented 35%, 55%, 75% and 95% water holding capacity, respectively). Each treatment was replicated six times (Zhang et al., 2019).

Simulated acid deposition experiment

The acid deposition experiment was conducted from 1^{st} May 2017 to 31^{st} October 2018 and was set up as two acid deposition patterns (leaf and soil application) × two acid rain types (sulfuric acid dominant acid rain, and nitric acid balanced acid rain) × three acidity gradients (pH 2.5, 3.5 and 4.5). The control (CK) also included and only received filtered water. The sulfuric acid dominant acid rain applied to leaf and soil was expressed as SL (SL2.5, SL3.5, and SL4.5) and SS (SS2.5, SS3.5 and SS4.5) respectively, nitric acid balanced acid rain applied to leaf and soil are expressed as NL (NL2.5, NL3.5, and NL4.5) and NS (NS2.5, NS3.5 and NS4.5) respectively (Zhang et al., 2021b).

Each treatment was replicated six times. The leaves were collected from each treatment at end of the experiment.

Simulated N deposition experiment

The simulated N deposition experiment was conducted at the same time with an acid deposition experiment. Five N deposition levels (i.e., 30, 60, 100, 150, and 200 kg N ha⁻¹ y⁻¹represented by N3, N6, N10, N15, and N20, respectively) and CK (only received filtered water) were included in this experiment. The N addition was conducted every 15 days, with 20 additions for the entire duration of the pot experiment. Different NH_4NO_3 aqueous solutions (prepared according to the treatment concentrations) of 300 ml were added to corresponding treatment pots and a similar volume of water was added to the CK. Each treatment was replicated six times. Daily field management routines such as irrigation and weeding were kept the same with the simulated acid deposition experiments. The leaves samples were collected from each treatment at end of the experiment.

Wild reintroduction experiment

Various light environments in forest

Acer catalpifolium with the same growth features was selected and transplanted to its natural habitat (located in Western Asia Alpine Botanical Garden, Institute of Plants, Chinese Academy of Sciences) in November 2017. Five A. catalpifolium were planted at a spacing of $2 \text{ m} \times 2 \text{ m}$ under each light condition (including unshaded land, forest edge, gap and understory) in the forest (n=5).

Soil fertilization experiment

In this experiment, we included six soil amendments, which were N fertilizer (urea, 46% N, 1 kg per plant), P fertilizer (calcium superphosphate, 12% P_2O_5 , 4 kg per plant), NP fertilizer (1 kg urea per plant plus 4 kg calcium superphosphate per plant), vermicompost (10 kg per plant), charcoal (10 kg per plant). *A. catalpifolium* planted at the spacing of 2 m × 2 m, soil amendments were applied to different treatments in two times (the first is planting time and the second is in April 2018). Daily weeding, pest control, and irrigation were carried out to ensure the normal growth of *A. catalpifolium*.

Chemical analysis of soil and plant samples

Fully expanded and disease-free leaves of *A. catalpifolium* were collected from field investigation, simulation experiments

and wild reintroduction experiments and leave samples were oven-dried with 105 °C for 30 mins and then 85 °C for 72 h until a constant weight resulted. Leaf samples were ground and digested by H_2SO_4 - H_2O_2 solution and determined the N and P content using an AA3 continuous flow analyzer. Soil properties such as soil pH, soil organic matter, soil total N content, soil available nitrogen (NO_3^-N and NH_4^+ -N), phosphorus and potassium were measured using the determination methods described by Sha et al. (2020).

Data analysis

In order to clarify the effects of explanatory variables on nutrient concentration and L-N/P characteristics of *A. catalpifolium*, explanatory variables were divided into soil factors, geographical factors and species factors, and the strong colinearity and irrelevant variables were eliminated through multiple linear regression analysis combined with stepwise regression analysis model.

The IBM SPSS 22 (IBM Corp, 2013) was used to analyze the significant difference in leaf N and P content as well as L-N/P under different treatments (p<0.05). Multivariate regression analysis were performed using R Program 4.1.1 (R Core Team, 2021). Figures were developed by using Origin 9.0 and R 4.1.1.

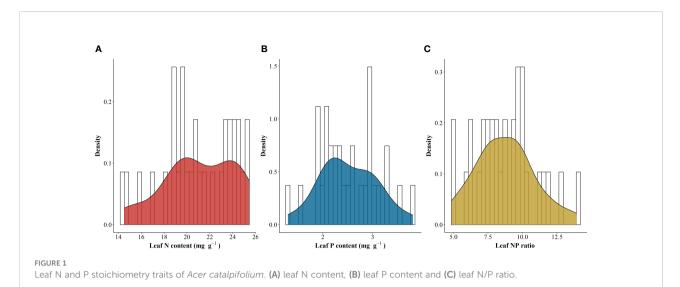
Results

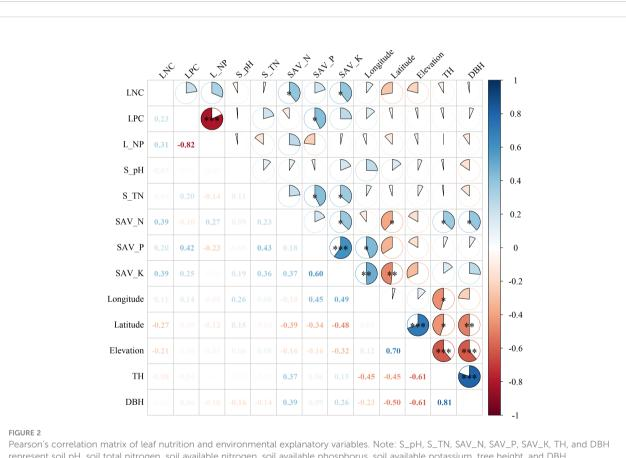
Leaf N and P stoichiometric characteristics of *Acer catalpifolium* and its drivers

The LNC and LPC of *A. catalpifolium* were 20.02 mg g⁻¹ (14.49-25.44), 2.27 mg g⁻¹ (1.29-3.81) (Figures 1A, B), and the mean L-N/P of *A. catalpifolium* were 8.75 (4.87-13.93) (Figure 1C).

LNC was significantly correlated with soil available N (SAV_N), potassium (SAV_K) (Figure 2), the correlation coefficients were 0.39 and 0.39. The LPC was significantly correlated with soil available P (SAV_P) and the correlation coefficient was 0.42. Tree height (TH) was negatively correlated with longtitude, latitude and elevation, and positively correlated with SAV_N, the correlation coefficients were -0.45, -0.45, -0.61 and 0.37 respectively.

The changes in LNC were mainly controlled by soil pH, total N, available N, available K, altitude and DBH, and the overall explanation rate of N concentration of *A. catalpifolium* was 31% (Table 1). The LPC was only related to soil available P, and its explanation rate for LPC change was 15%. In terms of L-N/P, consistent with Pearson correlation analysis and redundancy analysis, the L-N/P of *A. catalpifolium* was mainly affected by





represent soil pH, soil total nitrogen, soil available nitrogen, soil available phosphorus, soil available potassium, tree height, and DBH, respectively. Asterisk (*) indicated significant correlation with *, ** and *** indicating significance levels at 0.05 0.01 and 0.001, respectively.

soil available N and P, and the explanation rate of L-N/P variation was 19%.

At the single factor level, the explanation rate of soil available N to the change of L-N/P was only 7.1% (Figure 3A), and that of available P was 5.3% (Figure 3B).

Effects of water and light on N and P stoichiometric characteristics

Different water and light supply regimes have changed foliar N and P composistion of *A. catalpifolium*. The LNC was high in L1 light

Variables		LNC		LPC		L-N/P	
		Estimate	Р	Estimate	Р	Estimate	Р
	(Intercept)	75.82	0.21	16.53	0.22	-14.93	0.76
Soil	S_pH	-0.61	0.32	0.08	0.53	-0.56	0.26
	S_TN	-0.34	0.17	0.01	0.88	-0.17	0.38
	SAV_N	0.42	0.02*	-0.04	0.26	0.25	0.06
	SAV_P	0.00	0.74	0.01	0.05	-0.02	0.10
	SAV_K	0.01	0.05	0.00	0.54	0.00	0.49
Geography	Longitude	-0.64	0.28	-0.16	0.22	0.30	0.52
	Latitude	0.69	0.36	0.09	0.59	-0.15	0.80
	Elevation	-0.01	0.06	0.00	0.90	-0.00	0.69
Species	TH	-0.14	0.24	-0.03	0.21	0.09	0.30
	DBH	-0.07	0.23	0.02	0.21	-0.11	0.04*
F		2.05		0.92		1.09	
R ²		0.25		0.02		0.03	
Р		0.08		0.52		0.41	
Variables		LNC		LPC		L-N/P	
		Estimate	Р	Estimate	Р	Estimate	Р
	(Intercept)	27.96	0.00***	2.35	0.00***	7.43	0.00***
Soil	S_pH	-0.76	0.14	_	_	_	_
	S_TN	-0.30	0.16	_	_	_	_
	SAV_N	0.39	0.01**	_	_	0.17	0.04*
	SAV_P	_	_	0.01	0.02*	-0.01	0.06
	SAV_K	0.01	0.04*	_	_	_	_
Geography	Longitude	_	_	_	_	_	_
	Latitude	_	_	_	_	_	_
	Elevation	-0.00	0.11	_	_	_	_
Species	TH	_	_	_	_	_	_
	DBH	-0.12	0.01**	_	_	_	_
F value		3.25		6.35		3.50	
R ²		0.31		0.15		0.19	
Р		0.02*		0.02*		0.04*	

TABLE 1 Multivariate regression analysis of N/P in the foliage of Acer catalpifolium.

Asterisk (*) indicated significant impact, with *, ** and *** indicating significance levels at 0.05 0.01 and 0.001, respectively.

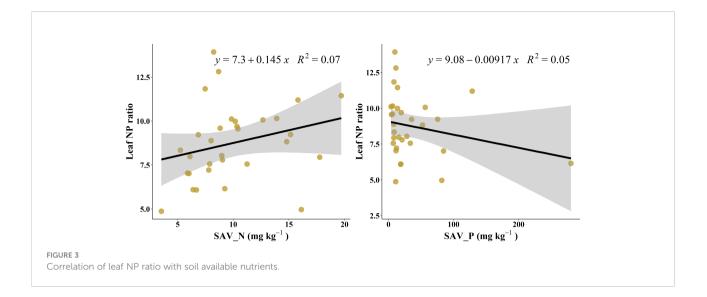
condition, of which L1W2 and L1W3 treatments were significantly higher than those of L2W1 and L3 light treatments (p<0.05) (Figure 4A). The LPC was also higher under L1 light, but under the same light condition, there was no significant difference in LPC among different water treatments (p>0.05) (Figure 4B). The L-N/P in L3W3 treatment was significantly higher than that in W1 and W3 treatment under L1 light (p<0.05) (Figure 5C).

Effects of simulated acid deposition on stoichiometric characteristics of N and P in *Acer catalpifolium* leaves

Significant variations in foliar N and P content under different acid deposition patterns were observed. Leaf acid spraying did not significantly change the LNC of A. *catalpifolium* with CK. The LNC under NL4.5 treatment was significantly higher than that under NL2.5 treatment (p<0.05) (Table 2). The LNC under NS3.5 and NS4.5 treatments were significantly higher than that under NL2.5 treatment (p<0.05). The LPC of NS2.5 and SS2.5 was significantly higher than that of CK, NL2.5, and NL2.5 (p<0.05). The L-N/P of NS2.5 and SS2.5 was significantly lower than that of NL3.5 and NL4.5 (p<0.05).

Effects of simulated nitrogen deposition on stoichiometric characteristics of N and P in *Acer catalpifolium* leaves

Simulated different N deposition levels have altered foliar nutrients status, significantly increased the LNC of *A. catalpifolium* (p<0.05) and the LNC increased with the increase of N addition (Figure 5A). The changes of LPC in the



leaf of *A. catalpifolium* under simulated N deposition were similar to those of LNC (Figure 5B). The LPC under N10 treatment was significantly higher than CK (p<0.05) (Figure 5B). The L-N/P under N20 treatment was significantly higher than CK (p<0.05) (Figure 5C).

Effect of different canopy density on leaf N and P stoichiometric characteristics of *Acer catalpifolium* leaves

Under different canopy density habitats, LNC of leaves of *A. catalpifolium* was higher in the light environment of the understory, but there was no significant difference among treatments (p>0.05) (Figure 6A). On the contrary, the LPC of *A. catalpifolium* was lower in understory light and significantly lower than that of no shading treatment (p<0.05) (Figure 6B). The L-N/P under gap and understory light was higher than that that of no shading (p<0.05) (Figure 6C).

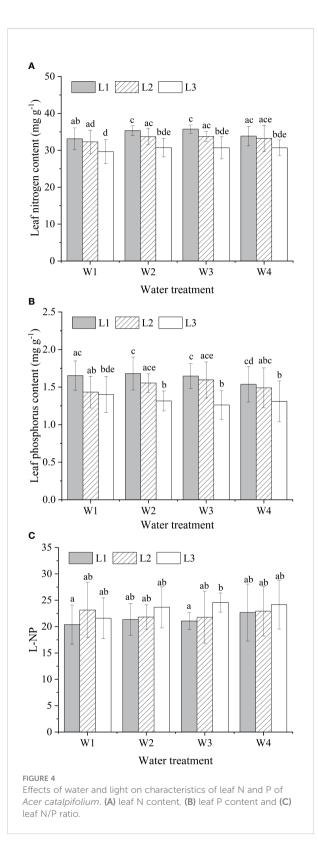
Effects of soil amendment on leaf N and P stoichiometric characteristics of *Acer catalpifolium*

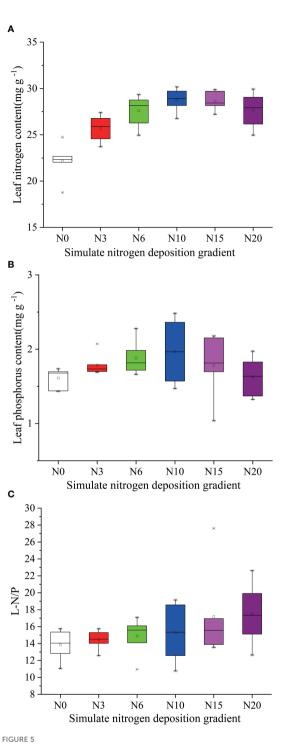
The amendments application changed soil nutrients pool. N fertilizer application increased the LNC of *A. catalpifolium* which was significantly higher than that of CK and P fertilizer (p<0.05) (Figure 7A). Different soil amendment applications had little effect on the LPC of *A. catalpifolium* (Figure 7B). The L-N/P ratio of leaves treated with P fertilizer was lower compared to N fertilizer and vermicompost (p<0.05) (Figure 7C).

Discussion

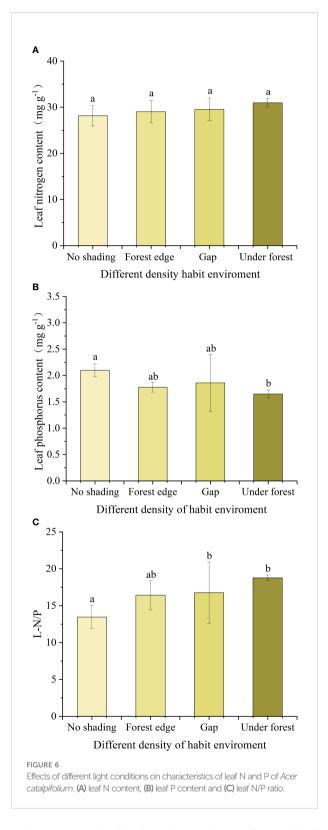
The results from field investigation, simulation experiments and wild reintroduction experiments provided a quantitative perspective of the effect of environmental changes in leaf N and P stoichiometric characteristics of Acer catalpifolium. The LNC and LPC of A. catalpifolium in this study were found higher than that of the data synthesis study which indicated the average LNC and LPC of woody plants (based on the global plant leaf N and P stoichiometry dataset) are 18.22 g kg⁻¹ and 1.10 g kg⁻¹, respectively (Tian et al., 2017). Stoichiometric studies of 753 species in China also showed relatively low LNC (18.6 g kg⁻¹) and LPC (1.21 g kg⁻¹), but the L-N/P (14.4) was higher compared to this study (Han et al., 2005). L-N/P is an important indicator of plant nutrient restriction. Previous studies have pointed out that when L-N/P < 14, nutrients are N limited, l-N/P > 16 is P limited, and when 14 < L-N/P < 16, it is common N and P limited (Güsewell, 2004; Wassen et al., 2005). The range of L-N/ P of A. catalpifolium was 4.87 ~ 13.93 in the rain zone of west China, indicating that there was a strong N limitation in the distribution area of A. catalpifolium. The L-N/P is affected by factors such as geography, climate and soil, the temperaturephysiology hypothesis holds that plant metabolism is more sensitive to temperature, and plant physiological domestication and adaptation increase plant LNC and LPC, while L-N/P increases with the decrease of temperature (Reich and Oleksyn, 2004). Results from a global database confirm that plant LNC and LPC are higher at high latitudes (Tian et al., 2017), and change from relative P limit to N limit (i.e., L-N/P increase) with increasing latitudes (Du et al., 2020).

Acer catalpifolium had a small geographical distribution gradient (the mid-latitude variation range in this survey was





Effects of simulated N deposition on characteristics of leaf N and P of *Acer catalpifolium*. (A) leaf N content, (B) leaf P content and (C) leaf N/P ratio.

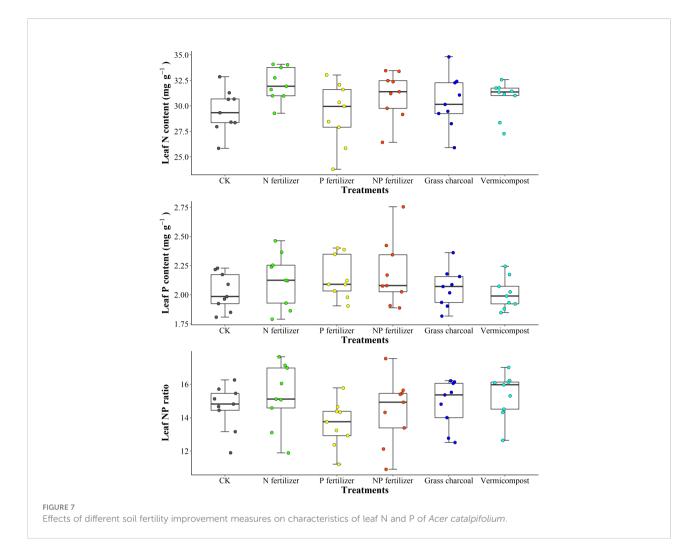


only $29.36^{\circ} \sim 32.24^{\circ}$). Therefore, the contribution of geographical explanation variables to N and P stoichiometry of *A. catalpifolium* was weak according to stepwise regression analysis. The soil substrate age hypothesis predicts that the

restriction of P increases gradually from geologically young Arctic to tropical regions and is mainly limited by less weathered phosphate rock (Chadwick et al., 1999), and the biogeochemical hypothesis pointed out the storage capacity of plants available nutrients in the soil largely reflect the current status of leaf nutrients (McGroddy et al., 2004). In this study, soil available N (ammonium N + nitrate N) and soil available P (Olsen-P) contributed the most to the changes of N and P stoichiometry of A. catalpifolium, both of which reached significant levels. Among species factors, stepwise regression analysis showed that there was a negative correlation between DBH of A. catalpifolium and LNC, which was inconsistent with previous studies (Liu et al., 2020). In this survey, the DBH of A. catalpifolium had a large variation range (The DBH ranges from 8 cm to 54 cm), and the correlation between DBH and LNC used different tree ages which may be responsible for the difference from previous findings.

Light and water are key factors that limit plant growth, plant growth rate hypothesis holds that the relative growth rate of plants depends on the rate of protein synthesis (restricted by Prich ribosomal RNA), in other words, the relative growth rate of plants is positively correlated with plant P concentration and P/ N (Ågren, 2008; Peng et al., 2011). The relative growth rate of A. catalpifolium decreased with the decrease of light conditions (Zhang et al., 2019), and its corresponding LNC and LPC also decreased (especially under W2 and W3 moisture conditions), while L-N/P showed an increasing trend. This is consistent with previous studies (Wang et al., 2013); The plants in the waterlight test had significantly higher LNC but lower LPC than those in the A. catalpifolium distribution area, and the higher LNC was mainly due to the high frequency of water recharge in the greenhouse test that facilitated soil N mineralization (Dijkstra et al., 2016), while the soil used in this study was typical calcareous fluvo-aquic soil in north China, and the reaction between soil P and calcium limited the effectiveness of P thus making the LPC relatively (Graf, 1980). Moreover, differences in NP stoichiometry at different growth stages (saplings were studied in the water and light trials) likewise made an important contribution to the differences in leaf nutrients between the two sites.

In the acid deposition study, the LNC of *A. catalpifolium* was similar to that of plants in the distribution area but differed significantly from the Beijing water and light test (Figure 4), consistent with previous studies on *Acer mono* at different study sites also found large differences in LNC concentrations (27.91 ± 0.58 mg g⁻¹ in Beijing and 12.99 ± 1.30 mg g⁻¹ in Shanxi) but small differences in LPC (Song et al., 2019). Acid rain acting on plant leaves alters cell permeability thereby leaching important elements from the leaves thus affecting leaf morphology and physiological functions (Zeng et al., 2005; Liu et al., 2018). LNC was significantly lower in the NL2.5 treatment but similar changes were not observed under sulfuric acid dominant acid rain treatment, further demonstrating that HNO₃ has a stronger



effect on leaf related to stronger oxidative stress on physiological activity than H₂SO₄. In addition, the LNC increased significantly under the low acidity treatment and was slightly higher than CK, which is consistent with previous studies (Hu et al., 2019), The presence of abundant available N in acid rain at low acidity is beneficial for leaf uptake, counteracting the negative effects of acid rain or even further enhancing leaf physiological activities such as increasing LNC, chlorophyll and photosynthetic rate (Dong et al., 2017a; Dong et al., 2017b). Differing from leaf acid spraying, soil acid addition directly enriched the available N pool in soil and aided in nutrient uptake of A. catalpifolium. Additionally, the soil acidification due to the continuous input of exogenous H⁺ and could improve P acquisition by plants, just like the simulated forest soil acidification experiment, soil P bioeffectiveness was found to be increased by 15-30% (Ohno and Amirbahman, 2010), and similar patterns were observed in other agricultural fields and water bodies (Kopáček et al., 2015; Wang et al., 2017). In the simulated acid rain experiment, the CK of A. catalpifolium showed co-limitation of N and P (Table 2). Leaf

acid spray did not significantly change L-N/P in our study, but the LPC elevation was high under the soil acid addition treatment (especially high acidity treatment) and the leaves shifted from NP co-limitation to N limitation. These results were consistent with Hu et al. (2019) 's study on the influence of simulated acid rain on the stoichiometry of *Camellia sinensis*. However, it is worth noting that this experiment was only conducted for one year of continuous acid addition and the results may change in long-term acid addition. With the longterm aggravation of soil acidification, the mobility of Al, Mn and other elements can further increase and make toxic conditions in the plant that limit the plant growth and P absorption efficiency (Yang et al., 2008).

Environmental N (atmospheric N deposition) into terrestrial ecosystems effectively increases N uptake by plants. Simulated N deposition (N addition) was found to increase LNC by 22% (from 225 observations) in terrestrial ecosystem plants, and LNC by 30% approximately (from128 observations) in temperate forests (Sardans et al. (2017)). Similarly, the LNC of catalpa

Added method	Treatments	Acidity	$LNC(mg g^{-1})$	$LPC(mg g^{-1})$	L-N/P
_	СК	_	22.15 ± 1.93bcd	1.61 ± 0.14bc	13.85 ± 1.78ab
		2.5	20.46 ± 2.96b	1.42 ± 0.29b	14.79 ± 2.89ab
	NL	3.5	23.03 ± 3.75ab	1.48 ± 0.37bd	16.95 ± 7.11a
1 f		4.5	24.72 ± 3.71ac	1.59 ± 0.24bc	15.82 ± 2.76ac
Leaf spray		2.5	22.08 ± 3.35bc	1.44 ± 0.23b	15.47 ± 2.61acd
	SL	3.5	22.52 ± 3.21ab	1.57 ± 0.18bc	14.59 ± 3.02ab
		4.5	21.72 ± 3.85bc	1.51 ± 0.28bc	$14.50\pm1.85 ab$
		2.5	25.68 ± 1.72ad	$2.41 \pm 0.85a$	$11.44 \pm 2.81b$
	NS	3.5	25.01 ± 3.35ac	1.97 ± 0.44acd	13.04 ± 2.59bc
Soil added		4.5	25.88 ± 2.36a	2.01 ± 0.29ac	13.01 ± 1.24bc
Son added		2.5	23.53 ± 3.36ab	2.22 ± 0.60a	11.33 ± 3.56b
	SS	3.5	24.36 ± 2.37ac	2.14 ± 0.49a	11.79 ± 2.15b
		4.5	24.82 ± 3.21ac	2.16 ± 0.62ac	12.06 ± 2.83bd

TABLE 2 Effects of simulated acid deposition on characteristics of leaf N and P of Acer catalpifolium.

maple was found to be increased by 16-30% under the influence of simulated deposition and the response of LPC to N deposition was lower relative to LNC (Sardans et al., 2017). Some studies targeting the aboveground parts of plants have also concluded that N addition significantly reduces P concentration (Li et al., 2016a; Deng et al., 2017), it has also been suggested that plants can respond to increased N resources by increasing P uptake or by enhancing P resorption capacity (Sardans et al., 2012a). The weak response of LPC to simulated N deposition found in this study, L-N/P increased significantly by 15% and *A. catalpifolium* shifted from a co-limitation of N and P to a limitation of P (especially N15 and N20 treatments). Similarly, a previous study based on data integration has found that N addition can increase L-N/P by 10-27% (Sardans et al., 2017).

In the wild reintroduction experiment, the LNC responded to the N fertilizer, P fertilizer and N, P fertilizer treatments by the same mechanism as the simulated N deposition plant response. We found that the LPC under N and P treatments increased by 6% and 8% compared to CK, respectively, which is lower than the previous findings on LPC (Sardans et al., 2017) and the difference may be related to the frequency of fertilizer addition (only twice) and treatment cycle (Li et al., 2016b; Li et al., 2019). In this study of field habitat selection, the change of L-N/P of A. catalpifolium was also small, and L-N/P was reduced by P application, which was consistent with previous research results (Sardans et al., 2017). However, we observed nonsignificant increase in L-N/P between N and NP treatments (Figure 7C). A study pointed out that long-term N addition had a more significant change in L-N/P (Fujita et al., 2010). Among the fertilization treatments, peat soil and vermicompost mainly improved soil structure and promoted root growth, and N and P concentration and N and P ratio in leaves of A. catalpifolium showed little response to the addition of two substrates (Figure 7C). However, further follow-up studies are needed to clarify the long-term effects of substrate addition.

In the habitat experiment with different canopy densities, the essence is to explore the effects of different light environments on the nutrients of *A. catalpifolium*. The LNC of *A. catalpifolium* showed a weak response to different canopy density treatments, but the LPC of *A. catalpifolium* growing under the forest was relatively low, resulting in a relatively high L-N/P. This is consistent with the results of the water-light experiment and is consistent with the plant growth rate hypothesis, namely, the increase of P uptake by plants with increasing light intensity is positively correlated with the P/N (Ågren, 2008; Peng et al., 2011).

Conclusion

The stoichiometric characteristics of N and P in leaves of A. catalpifolium in field population and applied with different treatments were studied. The results showed that the LNC, LPC and L-N/P in the field population were 14.49~25.44 mg g^{-1} , 1.29~3.81 mg g^{-1} , and 4.87~13.93 respectively. The N/P in the wild population was affected by soil available N and P. The LNC and LPC were higher under high light treatment. Under simulated N deposition, LNC and LPC of A. catalpifolium were the highest applied with N10 treatment, while L-N/P was the highest for N20 treatment. Under simulated acid deposition, LNC and LPC were higher in soil application with high acidity treatment and L-N/P was high in leaf application. Applied to different canopy closure habitats, LNC of A. catalpifolium was higher, LPC was lower in the understory, and L-N/P was higher in gap and understory habitats. The LNC of N fertilizer treatment was significantly increased compared with the CK, while the LPC of A. catalpifolium increased slightly under substrate and fertilization, and the L-N/P of A. catalpifolium was lower under P fertilization. These results provide solid guidance for field management and nutrient supply regimes for the future protection and population rejuvenation of this species. Moreover, this provides guidelines to develop and implement a suitable management strategy such as conservation and nutrient management, and translocation plan to manage the regeneration of populations and help prevent the loss of remaining populations.

Data availability statement

The raw data supporting the conclusions of this article will be made available by the authors, without undue reservation.

Author contributions

ZS and RL conceived and designed the study and provided suggestions and comments for the manuscript. YZ and XC collected and analyzed the data and wrote the manuscript. SL and YZ collected the samples. BD, ML, and RL revised the manuscript. All authors read and approved the manuscript.

References

Ackerman, D., Millet, D. B., and Chen, X. (2018). Global estimates of inorganic nitrogen deposition across four decades. *Global Biogeochem. Cycles* 33, 100–107. doi: 10.1029/2018GB005990

Ågren, G. (2008). Stoichiometry and nutrition of plant growth in natural communities. *Annu. Rev. Ecol. Evol. Syst.* 39, 153–170. doi: 10.1016/j.chnaes.2017.10.003

Allen, A., and Gillooly, J. (2009). Towards an integration of ecological stoichiometry and the metabolic theory of ecology to better understand nutrient cycling. *Ecol. Lett.* 12, 369–384. doi: 10.1111/j.1461-0248.2009.01302.x

Braun, S., Thomas, V., Quiring, R., and Flückiger, W. (2009). Does nitrogen deposition increase forest production? the role of phosphorus. *Environ. Pollut.* 158, 2043–2052. doi: 10.1016/j.envpol.2009.11.030

Chadwick, O. A., Derry, L. A., Vitousek, P. M., Huebert, B. J., and Hedin, L. O. (1999). Changing sources of nutrients during four million years of ecosystem development. *Nature* 397, 491–497. doi: 10.1038/17276

Chapin, F. S., Autumn, K., and Pugnaire, F. (1993). Evolution of suites of traits in response to environmental stress. *Am. Nat.* 142, S78–S92. doi: 10.1086/285524

Chapin, F. S., Schulze, E., and Mooney, H. A. (1990). The ecology and economics of storage in plants. *Annu. Rev. Ecol. Syst.* 21, 423–447. doi: 10.1146/ANNUREV.ES.21.110190.002231

Demars, B., and Edwards, A. (2007). Tissue nutrient concentrations in freshwater aquatic macrophytes: High inter-taxon differences and low phenotypic response to nutrient supply. *Freshw. Biol.* 52, 2073–2086. doi: 10.1111/j.1365-2427.2007.01817.x

Deng, Q., Hui, D., Dennis, S., and Reddy, K. (2017). Responses of terrestrial ecosystem phosphorus cycling to nitrogen addition: A meta-analysis. *Global Ecol. Biogeogr.* 26. doi: 10.1111/geb.12576

Dijkstra, F., Carrillo, Y., Aspinwall, M., Maier, C., Canarini, A., Tahaei, H., et al. (2016). Water, nitrogen and phosphorus use efficiencies of four tree species in response to variable water and nutrient supply. *Plant Soil* 406, 187–199. doi: 10.1007/s11104-016-2873-6

Dong, D., Sun, Z., Zeng, X., and Vries, W. (2017a). Non-linear direct effects of acid rain on leaf photosynthetic rate of terrestrial plants. *Environ. Pollut.* 231, 1442–1445. doi: 10.1016/j.envpol.2017.09.005

Funding

This research was supported by the National Key Research and Development Plan "Research on protection and restoration of typical small populations of wild plants" (Grant No. 2016YFC0503106).

Conflict of interest

The authors declare that the research was conducted in the absence of any commercial or financial relationships that could be construed as a potential conflict of interest.

Publisher's note

All claims expressed in this article are solely those of the authors and do not necessarily represent those of their affiliated organizations, or those of the publisher, the editors and the reviewers. Any product that may be evaluated in this article, or claim that may be made by its manufacturer, is not guaranteed or endorsed by the publisher.

Dong, D., Zeng, X., Sun, Z., Jiang, X., and Vries, W. (2017b). Direct effect of acid rain on leaf chlorophyll content of terrestrial plants in China. *Sci. Total Environ.* 605-606, 764–769. doi: 10.1016/j.scitotenv.2017.06.044

Du, E., Terrer, C., Pellegrini, A. F. A., Ahlström, A., Van Lissa, C. J., Zhao, X., et al. (2020). Global patterns of terrestrial nitrogen and phosphorus limitation. *Nat. Geosci.* 13, 221–226. doi: 10.1038/s41561-019-0530-4

Elser, J., and Hamilton, A. (2007). Stoichiometry and the new biology: The future is now. *PloS Biol.* 5, e181. doi: 10.1371/journal.pbio.0050181

Fujita, Y., Robroek, B. J. M., De Ruiter, P. C., Heil, G. W., and Wassen, M. J. (2010). Increased n affects p uptake of eight grassland species: the role of root surface phosphatase activity. *Oikos* 119, 1665–1673. doi: 10.1111/j.1600-0706.2010.18427.x

Gargallo-Garriga, A., Sardans, J., PeéRez-Trujillo, M. R., Oravec, M., Urban, O., Jentsch, A., et al. (2015). Warming differentially influences the effects of drought on stoichiometry and metabolomics in shoots and roots. *New Phytol.* 207, 591–603. doi: 10.1111/nph.13377

Gargallo-Garriga, A., Sardans, J., PeéRez-Trujillo, M. R., Rivas-Ubach, A., Oravec, M., Večeřová, K., et al. (2014). Opposite metabolic responses of shoots and roots to drought. *Sci. Rep.* 4, 6829. doi: 10.1038/srep06829

Graf, D. L. (1980). Chemical equilibria in soils. Clays Clay Miner. 28, 319-319. doi: 10.1346/CCMN.1980.0280411

Güsewell, S. (2004). N : P ratios in terrestrial plants: variation and functional significance. *New Phytol.* 164, 243–266. doi: 10.1111/j.1469-8137.2004.01192.x

Han, W., Fang, J., Guo, D., and Zhang, Y. (2005). Leaf nitrogen and phosphorus stoichiometry across 753 terrestrial plant species in China. *New Phytol.* 168, 377–385. doi: 10.1111/j.1469-8137.2005.01530.x

He, M., and Dijkstra, F. (2014). Drought effect on plant nitrogen and phosphorus: A meta-analysis. New Phytol. 204, 924-931. doi: 10.1111/nph.12952

Huang, W., Zhou, G., Liu, J., Zhang, D., Xu, Z., and Liu, S. (2012). Effects of elevated carbon dioxide and nitrogen addition on foliar stoichiometry of nitrogen and phosphorus of five tree species in subtropical model forest. *Environ. pollut.* 168, 113–120. doi: 10.1016/j.envpol.2012.04.027

Hu, X., Wu, A. Q., Wang, F., and Chen, F. S. (2019). The effects of simulated acid rain on internal nutrient cycling and the ratios of mg, Al, Ca, n, and p in tea plants of a subtropical plantation. *Environ. Monit. Assess.* 191, 99. doi: 10.1007/s10661-019-7248-z

IBM Corp (2013). IBM SPSS Statistics for windows, version 22.0 (Armonk, NY: IBM Corp).

Kopáček, J., Hejzlar, J., Kaňa, J., Norton, S., and Stuchlik, E. (2015). Effects of acidic leposition on in-lake phosphorus availability: A lesson from lakes recovering from acidification. *Environ. Sci. Technol.* 49 (5), 2895–2903. doi: 10.1021/es5058743

Li, F., Dudley, T. L., Chen, B., Chang, X., Liang, L., and Peng, S. (2016a). Responses of tree and insect herbivores to elevated nitrogen inputs: A metaanalysis. *Acta Oecol.* 77, 160–167. doi: 10.1016/j.actao.2016.10.008

Li, Y., Niu, S., and Yu, G. (2016b). Aggravated phosphorus limitation on biomass production under increasing nitrogen loading: a meta-analysis. *Global Change Biol.* 22, 934–943. doi: 10.1111/gcb.13125

Liu, X., Fu, Z., Zhang, B., Zhai, L., Meng, M., Lin, J., et al. (2018). Effects of sulfuric, nitric, and mixed acid rain on Chinese fir sapling growth in southern China. *Ecotoxicol. Environ. Saf.* 160, 154–161. doi: 10.1016/j.ecoenv.2018.04.071

Liu, M., Song, Y., Xu, T., Xu, Z., Wang, T., Yin, L., et al. (2020). Trends of precipitation acidification and determining factors in China during 2006–2015. *J. Geophys. Res.: Atmos.* 125, e2019JD031301. doi: 10.1029/2019JD031301

Li, W., Zhang, H., Huang, G., Liu, R., Wu, H., Zhao, C., et al. (2019). Effects of nitrogen enrichment on tree carbon allocation: A global synthesis. *Global Ecol. Biogeogr.* 29, 573-589. doi: 10.1111/geb.13042

McGroddy, M., Daufresne, T., and Hedin, L. (2004). Scaling of C:N:P stoichiometry in forests worldwide: Implications of terrestrial redfield-type ratios. *Ecology* 85 (9), 2390–2401. doi: 10.1890/03-0351

Ohno, T., and Amirbahman, A. (2010). Phosphorus availability in boreal forest soils: A geochemical and nutrient uptake modeling approach. *Geoderma* 155, 46–54. doi: 10.1016/j.geoderma.2009.11.022

Peng, Y., Niklas, K., and Sun, S. (2011). The relationship between relative growth rate and whole-plant c: N: P stoichiometry in plant seedlings grown under nutrient-enriched conditions. *J. Plant Ecol.* 4, 147–156. doi: 10.1093/jpe/rtq026

R Core Team (2021). *R: A language and environment for statistical computing* (Vienna, Austria: R Foundation for Statistical Computing). doi: 10.1890/0012-9658 (2002)083[3097:CFHIWS]2.0.CO;2

Reich, P., and Oleksyn, J. (2004). Global patterns of plant leaf n and p in relation to temperature and latitude. *Proc. Natl. Acad. Sci. U. S. A.* 101, 11001–11006. doi: 10.1073/PNAS.0403588101

Sardans, J., Grau, O., Chen, H. Y. H., Janssens, I. A., Ciais, P., Piao, S., et al. (2017). Changes in nutrient concentrations of leaves and roots in response to global change factors. *Global Change Biol.* 23, 3849–3856. doi: 10.1111/gcb.13721

Sardans, J., Rivas-Ubach, A., and Penuelas, J. (2012a). The C:N:P stoichiometry of organisms and ecosystems in a changing world: A review and perspectives. *Perspect. Plant Ecol. Evol. Syst.* 14, 33–47. doi: 10.1016/j.ppees.2011.08.002

Sardans, J., Rivas-Ubach, A., and Peñuelas, J. (2012b). The elemental stoichiometry of aquatic and terrestrial ecosystems and its relationships with organismic lifestyle and ecosystem structure and function: a review and perspectives. *Biogeochemistry* 111, 1–39. doi: 10.1007/s10533-011-9640-9

Sha, Z. P., Lv, T. T., Staal, M., Ma, X., Wen, Z., Li, Q. Q., et al. (2020). Effect of combining urea fertilizer with p and K fertilizers on the efficacy of urease inhibitors under different storage conditions. *J. Soils Sediments* 20, 2130–2140. doi: 10.1007/s11368-019-02534-w

Song, Z., Liu, Y., Su, H., and Hou, J. (2019). N-p utilization of acer mono leaves at different life history stages across altitudinal gradients. *Ecol. Evol.* 10, 851-862. doi: 10.1002/ece3.5945

Tian, D., Yan, Z., Niklas, K., Han, W., Kattge, J., Reich, P., et al. (2017). Global leaf nitrogen and phosphorus stoichiometry and their scaling exponent. *Natl. Sci. Rev.* 5, 728-739. doi: 10.1093/nsr/nwx142

Vitousek, P. M., Porder, S., Houlton, B. Z., and Chadwick, O. A. (2010). Terrestrial phosphorus limitation: mechanisms, implications, and nitrogenphosphorus interactions. *Ecol. Appl.* 20, 5–15. doi: 10.1890/08-0127.1

von Liebig, J. (1855). "Principles of agricultural chemistry with special reference to the late researches made in England," in *Cycles of essential elements*, vol. vol. 1 . Ed. L. R. Pomeroy (London: Dowden, Hutchinson, and Ross), 11–28.

Wang, J., Hui, D., Ren, H., Liu, Z., and Yang, L. (2013). Effects of understory vegetation and litter on plant pitrogen (N), phosphorus (P), N:P ratio and their relationships with growth rate of indigenous seedlings in subtropical plantations. *PloS One* 8, e84130. doi: 10.1371/journal.pone.0084130

Wang, C., Zhou, J., Liu, J., Wang, L., and Xiao, H. (2017). Reproductive allocation strategy of two herbaceous invasive plants across different cover classes. *Polish J. Environ. Stud.* 26, 355–364. doi: 10.15244/pjoes/64240

Wassen, M. J., Venterink, H. O., Lapshina, E. D., and Tanneberger, F. (2005). Endangered plants persist under phosphorus limitation. *Nature* 437, 547–550. doi: 10.1038/nature03950

Yang, J., Lee, W. Y., Ok, Y. S., and Skousen, J. (2008). Soil nutrient bioavailability and nutrient content of pine trees (*Pinus thunbergii*) in areas impacted by acid deposition in Korea. *Environ. Monit. Assess.* 157, 43–50. doi: 10.1007/s10661-008-0513-1

Yu, Q., Chen, Q., Elser, J. J., He, N., Wu, H., Zhang, G., et al. (2010). Linking stoichiometric homoeostasis with ecosystem structure, functioning and stability. *Ecol. Lett.* 13, 1390–1399. doi: 10.1111/j.1461-0248.2010.01532.x

Yu, Q., Elser, J., He, N., Wu, H., Quansheng, C., Zhang, G., et al. (2011). Stoichiometry homeostasis of vascular plants in the inner Mongolia grassland. *Oecologia* 166, 1–10. doi: 10.1007/s00442-010-1902-z

Zeng, G., Zhang, G., Huang, G., Jiang, Y., and Liu, H. (2005). Exchange of Ca²⁺, Mg²⁺ and k⁺ and uptake of h⁺, NH4+ for the subtropical forest canopies influenced by acid rain in shaoshan forest located in central south China. *Plant Sci.* 168, 259–266. doi: 10.1016/j.plantsci.2004.08.004

Zhang, Y. Y., Ma, W. B., Yu, T., Ji, H. J., Gao, J., Li, J. Q., et al. (2018). Population structure and community characteristics of *Acer catalpifolium* rehd. *Chin. J. Appl. Environ. Biol.* 24 (4), 0697–0703. doi: 10.19675/j.cnki.1006-687x.2017.09040

Zhang, Y. Y., Tian, C., Yu, T., Buddhi, D., Fu, B., Senaratne, S., et al. (2021a). Differential effects of acid rain on photosynthetic performance and pigment composition of the critically endangered *Acer amplum* subsp. catalpifolium. *Global Ecol. Conserv.* 30, e01773. doi: 10.1016/j.gecco.2021.e01773

Zhang, Y. Y., Yu, T., Ma, W. B., Buddhi, D., Kenji, I., and Li, J. Q. (2021b). Morphological, physiological and photophysiological responses of critically endangered acer catalpifolium to acid stress. *Plants* 10, 1958. doi: 10.3390/ plants10091958

Zhang, Y. Y., Yu, T., Ma, W. B., Tian, C., Sha, Z. P., and Li, J. Q. (2019). Morphological and physiological response of *Acer catalpifolium* rehd. seedlings to water and light stresses. *Global Ecol. Conserv.* 19, e00660. doi: 10.1016/ j.gecco.2019.e00660

Zhang, Y. Y., Yu, T., Ma, W. B., Wang, F., Tian, C., and Li, J. Q. (2020). Physiological and morphological effects of different canopy densities on reintroduced *Acer catalpifolium. Biodivers. Sci.* 28 (3), 323–332. doi: 10.17520/biods.2019190