



pubs.acs.org/JACS Communication

Conformational Flexibility as a Tool for Enabling Site-Selective Functionalization of Unactivated sp³ C-O Bonds in Cyclic Acetals

Ciro Romano, Laura Talavera, Enrique Gómez-Bengoa, and Ruben Martin*



Cite This: J. Am. Chem. Soc. 2022, 144, 11558–11563



ACCESS

Metrics & More

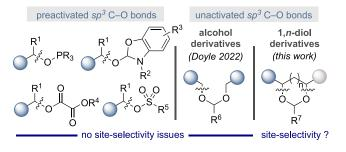
Article Recommendations

Supporting Information

ABSTRACT: A dual catalytic manifold that enables site-selective functionalization of unactivated sp^3 C-O bonds in cyclic acetals with aryl and alkyl halides is reported. The reaction is triggered by an appropriate σ^* -p orbital overlap prior to sp^3 C-O cleavage, thus highlighting the importance of conformational flexibility in both reactivity and site selectivity. The protocol is characterized by its excellent chemoselectivity profile, thus offering new vistas for activating strong σ sp^3 C-O linkages.

arbon–oxygen electrophiles have recently gained momentum as alternatives to organic halides in the cross-coupling arena. Although the use of sp^2 C–O derivatives has become routine, cross-couplings of unactivated sp^3 C–O counterparts possessing β -hydrogens have received much less attention. While significant progress has been made with sp^3 C–O electrophiles bearing electron-withdrawing groups adjacent to the oxygen atom, the sp^3 C–O functionalization of unactivated alkyl ethers— arguably the simplest derivatives in the alcohol series—still remains a challenging endeavor in both two- and one-electron manifolds (Scheme 1). This is

Scheme 1. sp³ C-O Electrophiles in Cross-Coupling Events

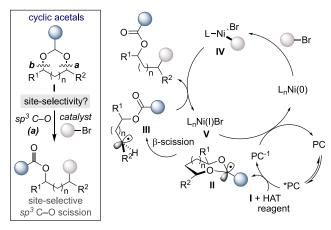


probably attributed to (a) the lower tendency of alkyl ether residues to formally act as leaving groups, (b) the remarkably high activation barrier required for effecting alkyl sp^3 C–O cleavage (~93 kcal·mol⁻¹),⁷ and (c) inevitable site-selectivity issues arising from the functionalization at both alkyl sp^3 C–O sites.

In recent years, metallaphotoredox scenarios have offered new conceivable pathways to challenging transformations under exceptionally mild conditions. Driven by this observation, we wondered whether we could harness cyclic acetals as vehicles to enable site-selective functionalization of strong σ alkyl sp^3 C–O bonds. Unlike the elegant advances realized with symmetrical *acyclic* acetals, the utilization of cyclic congeners not only would improve the atom economy of the overall transformation by preserving the integrity of the

organic skeleton but also offer the possibility to *discriminate* between three similar sp^3C-O sites, thus constituting a worthwhile endeavor for chemical invention. In addition, the ready availability of cyclic acetals from simple exposure of carbonyl compounds to 1,n-diols would offer a unique opportunity for valorization of the latter ubiquitous motifs. We anticipated that a light-driven hydrogen atom transfer (HAT) might occur selectively at the weak acetal sp^3 C-H bond (\sim 86.8 kcal·mol⁻¹). Subsequently, β -fragmentation would occur from II via an appropriate σ^* -p orbital overlap, enabling sp^3 C-O cleavage while delivering an open-shell species III (Scheme 2). The latter can be intercepted by Ni(II) species IV, setting the basis for C-C bond formation via

Scheme 2. Cyclic Acetals as Manifolds for sp^3 C-O Cleavage



Received: April 28, 2022 Published: June 24, 2022

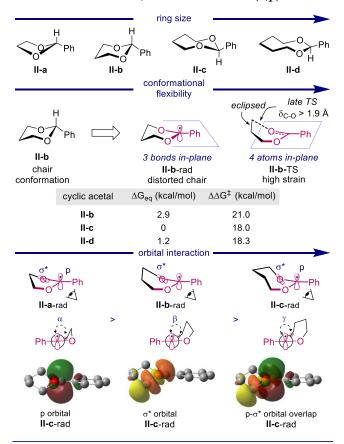




reductive elimination. It is expected that the two catalytic cycles could be interfaced by a SET, thus recovering back the propagating catalytic species.

We anticipated that β -fragmentation would only be accessible if a certain degree of conformational flexibility is granted in II for enabling the key σ^* -p orbital overlap (Scheme 2). This hypothesis was assessed by DFT calculations on the phenyl-substituted 5- to 8-membered cyclic acetal series (Scheme 3, IIa-d). 12 As illustrated for II-b, a significant

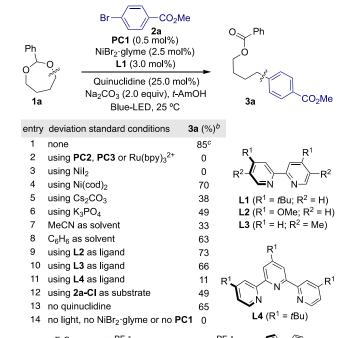
Scheme 3. DFT Studies; M06-2X/6-311++G(d,p)



buildup of ring strain is observed as the reaction proceeds, either at the radical intermediate (II-b-rad) or at the highly strained transition state (II-b-TS). Notably, a non-negligible 2.9 kcal·mol⁻¹ stabilization was observed for II-c-rad when compared to II-b-rad, probably due to the distortion of the chair in the latter to accommodate the planar radical sp² carbon. A close inspection into the fragmentation transition state II-b-TS is particularly illustrative, as it confirms the difficult planarization of four atoms in a six-membered ring and a nonfavorable eclipsed conformation of the CH₂-CH₂ fragment. In addition, the late character of the transition state is associated with a long sp³ C-O bond (ca. 2.0 Å), which introduces an extraordinary distortion in such a small ring. These observations were indirectly corroborated by a significant energy increase of 2.7-3.0 kcal·mol⁻¹ in II-b-TS when compared to II-c-TS or II-d-TS (Scheme 3, middle). Not surprisingly, we were not able to locate II-a-TS due to the exceptional strain that might be built up in smaller ring sizes. Taken together, DFT calculations confirmed conformational flexibility as a key contributory factor for success in our targeted sp³ C-O cleavage event. As part of our ongoing interest in light-induced processes and C-O bond functionalization, ¹³ we describe the realization of this goal. Our method is characterized by its simplicity and generality across a wide number of acetals and organic halides, thus constituting an opportunity to improve our ever-growing knowledge for the activation of particularly strong σsp^3 linkages.

As anticipated from the DFT studies in Scheme 3, all our efforts to promote the sp³ C–O arylation of either II-a or II-b (Scheme 3) were met with failure, corroborating the inability of five- and six-membered rings to enable the key σ^* -p orbital overlap. 14 Therefore, our study continued by investigating the reaction of more flexible seven-membered analogue 1areadily accessible on a large scale by reaction of 1,4-butanediol with benzaldehyde dimethyl acetal—with 2a (Table 1). After

Table 1. Optimization of Reaction Conditions^a



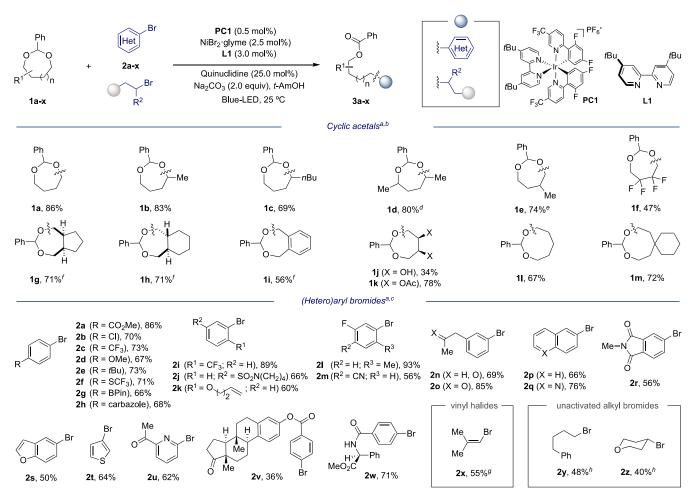
PC2 PC3 ^aConditions: 1a (0.40 mmol), 2a (0.20 mmol), PC1 (0.5 mol %), NiBr₂·glyme (2.5 mol %), L1 (3.0 mol %), Quinuclidine (25.0 mol %), Na₂CO₃ (0.40 mmol), t-AmOH (0.20 M) under Blue-LED irradiation, 25 °C for 16 h. bGC yields using decane as internal

some experimentation, 15 a protocol consisting of NiBr₂·glyme, L1, quinuclidine, and $Ir[(dF, CF_3ppy)_2(dtbbpy)]PF_6$ in t-AmOH under blue-LED irradiation afforded 3a in 85% isolated yield (entry 1). Notably, no byproducts arising from sp³ C-H arylation adjacent to the oxygen atoms in 1a were detected in the crude mixtures. 11 As expected, subtle changes in both photocatalyst and Ni sources had a deleterious effect (entries 2-4). Similarly, solvents and bases other than Na₂CO₃ and t-AmOH resulted in lower yields of 3a (entries 5-8). Importantly, 3a was observed in the absence of quinuclidine

tBu

standard. ^cIsolated yield.

Table 2. Site-Selective sp^3 C-O Arylation and Alkylation of Cyclic Acetals



"As for Table 1, entry 1. b Using 2a (0.2 mmol). "Using 1a (0.4 mmol); d dr 1:1. e rr 2:1. f 35 °C, 48 h. g [Ni] (5.0 mol %), dtbbpy (6.0 mol %). h PC1 (1 mol %), [Ni] (10 mol %), dtbbpy (12 mol %), benzene (0.2 M), 5 Å MS (30 mg), 48 h. Isolated yields, average of two different independent runs.

(entry 13), thus suggesting the involvement of bromine radicals (BDE $_{\rm HBr}$ = 86.7 kcal·mol $^{-1}$) as HAT reagents. While in lower yields, non-negligible reactivity was found with **2a-Cl** instead. As anticipated, no product formation was observed in the absence of light, photocatalyst, or Ni catalyst (entry 14).

Next, we focused our attention to exploring the generality of our sp^3 C-O functionalization of cyclic acetals (Table 2). As shown, nonsymmetrical 1,3-dioxepanes 1b and 1c posed no problems, with arylation taking place exclusively at the more substituted sp^3 C-O site (3b-c). Although a lower regioselectivity pattern (2:1) was observed for 5-substituted 1,3-dioxepane 1d, it is worth noting that the major isomer resulted from the activation at C4, suggesting a certain stabilization of the corresponding open-shell intermediate by hyperconjugation (3d).¹⁷ Equally interesting was the ability to couple disubstituted 1,3-dioxepanes or their corresponding ring-fused analogues, obtaining the targeted products 3f-k in good yields. Despite the presence of five different sp^3 C-H bonds in 1i amenable for HAT, 3i was prepared in good yields. While 3j was obtained in a low 34% yield, a simple esterification of the pending hydroxyl moieties led to 3k in good yields. These results should be visualized against the challenge that is addressed due to the presence of seven

nucleophilic carbinolic sp³ C-H bonds adjacent to oxygen atoms. Notably, our method could be extended to larger 8membered dioxocanes with similar efficency under otherwise identical reaction conditions (31, 3m). As illustrated in Table 2 (bottom), the sp^3 arylation could be applied independently on whether electron-rich or electron-poor aryl bromides were utilized as counterparts. The method showed an excellent chemoselectivity pattern, and esters (2a), nitriles (2m), ketones (20, 2u, 2v), alkenes (2k), sulfonamides (2j), or amides (2w) could be all well-accommodated. Even heteroaryl bromides containing benzofuran, thiophen, pyridine, or quinoline cores do not interfere with productive sp³ arylation (2q and 2s-u). Interestingly, no racemization was found for compounds bearing stereocenters (2w). More interestingly, our protocol could be extended to either vinyl bromides or unactivated alkyl halides, albeit in comparable lower yields. The latter is particularly noteworthy given the paucity of sp^3 sp³ bond-forming cross-coupling reactions driven by the functionalization of unactivated alkyl sp³ C-O bonds.³

Encouraged by these results, we next conducted a series of control experiments to gain more insights into the intricacies of our sp^3 C-O functionalization technique. Specifically, we studied the kinetic isotope effect by comparing the initial rates of 1a and 1a-d (Scheme 4, top). We observed a $k_{\rm H}/k_{\rm D}=1.0$,

Scheme 4. Preliminary Mechanistic Experiments

intermolecular kinetic isotope effect

■ arguing against competitive HAT at different sp³ C-H sites

■ reactivity of oxidative addition complex Ni-I

1a + 2a
$$\xrightarrow{\text{Ni-I} (2.5 \text{ mol}\%)}$$
 3a $\xrightarrow{\text{Ni}}$ $\xrightarrow{\text{Ni}}$ Ar Br $\xrightarrow{\text{Ni-I}}$ $\xrightarrow{\text{Ni-I}}$ $\xrightarrow{\text{Ni-I}}$ $\xrightarrow{\text{Ni-I}}$ $\xrightarrow{\text{Ni-I}}$ $\xrightarrow{\text{Ni-I}}$ $\xrightarrow{\text{Ni-I}}$

suggesting that sp³ C-H bond cleavage might not be involved in the rate-determining step. In addition, $1d-d^2$ was prepared to investigate whether an erosion in deuterium content was observed in $3d-d^2$ due to initial HAT at the sp^3 C-D site followed by 1,3-HAT en route to II. 18 As shown, careful spectroscopic analysis revealed $3d-d^2$ as the only observable product, advocating the notion that HAT takes place exclusively at the acetal sp³ C-H site (Scheme 4, middle).¹⁹ As displayed in Scheme 4 (bottom), we found that Ni-I—easily prepared by reacting 2a with Ni(cod)₂ and L1 in THF—was catalytically competent en route to 3a.

In summary, we have reported a dual catalytic strategy that harnesses the potential of cyclic acetals as manifolds for enabling an atom-economical site-selective sp³alkyl C-O functionalization. Key for success is the conformational flexibility of cyclic acetals, thus leading to an appropriate σ^* –p orbital overlap prior to β-fragmentation. The method is characterized by a broad scope across a wide number of cyclic acetals and aryl/alkyl halides, hence offering an opportunity to improve upon existing sp^3 C–O functionalization scenarios.

■ ASSOCIATED CONTENT

Supporting Information

The Supporting Information is available free of charge at https://pubs.acs.org/doi/10.1021/jacs.2c04513.

> Experimental procedures, ¹H and ¹³C NMR spectra for all compounds, mechanistic studies, and detailed computational data (PDF)

AUTHOR INFORMATION

Corresponding Author

Ruben Martin - Institute of Chemical Research of Catalonia (ICIQ), The Barcelona Institute of Science and Technology, 43007 Tarragona, Spain; ICREA, 08010 Barcelona, Spain; orcid.org/0000-0002-2543-0221; Email: rmartinromo@ iciq.es

Authors

Ciro Romano - Institute of Chemical Research of Catalonia (ICIQ), The Barcelona Institute of Science and Technology, 43007 Tarragona, Spain; o orcid.org/0000-0001-7957-

Laura Talavera - Institute of Chemical Research of Catalonia (ICIQ), The Barcelona Institute of Science and Technology, 43007 Tarragona, Spain; Departament de Química Analítica i Química Orgànica, Universitat Rovira i Virgili, 43007 Tarragona, Spain; orcid.org/0000-0002-7621-5433

Enrique Gómez-Bengoa – Department of Organic Chemistry I, Universidad País Vasco, UPV/EHU, 20080 San Sebastian, Spain; orcid.org/0000-0002-8753-3760

Complete contact information is available at: https://pubs.acs.org/10.1021/jacs.2c04513

Author Contributions

¹C.R. and L.T. contributed equally to this work

tBu

The authors declare no competing financial interest.

ACKNOWLEDGMENTS

We thank ICIQ, FEDER/MCI-AEI/PGC2018-096839-B-I00, MCIN-PID2019-110008GB-I00, European Research Council (ERC) under European Union's Horizon 2020 research and innovation program (Grant Agreement No. 883756) for financial support. E.G.-B. thanks SGIker (UPV/EHU) for providing human and computational resources. C.R. thanks the European Union's Horizon 2020 and innovation program under the Marie Sklodowska-Curie grant agreement (839980).

REFERENCES

- (1) For selected reviews: (a) Cornella, J.; Zarate, C.; Martin, R. Metal-catalyzed Activation of Ethers via C-O Bond Cleavage: a New Strategy for Molecular Diversity. Chem. Soc. Rev. 2014, 43, 8081-8097. (b) Tobisu, M.; Chatani, N. Cross-couplings Using Aryl Ethers via C-O Bond Activation Enabled by Nickel Catalysts. Acc. Chem. Res. 2015, 48, 1717-1726. (c) Su, B.; Cao, Z.-C.; Shi, Z.-J. Exploration of Earth- Abundant Transition Metals (Fe, Co, And Ni) as Catalysts in Unreactive Chemical Bond Activations. Acc. Chem. Res. 2015, 48, 886-896. (d) Zeng, H.; Qiu, Z.; Domínguez-Huerta, A.; Hearne, Z.; Chen, Z.; Li, C.-J. An Adventure in Sustainable Cross-Coupling of Phenols and Derivatives via Carbon-Oxygen Bond Cleavage. ACS Catal. 2017, 7, 510-519. (e) Tobisu, M. C-O Bond Transformations. In Nickel Catalysis in Organic Synthesis; Ogoshi, S., Ed.; Wiley-VCH: 2020; pp 123-149. (f) Boit, T. B.; Bulger, A. S.; Dander, J. E.; Garg, N. K. Activation of C-O and C-N Bonds Using Non-PreciousMetal Catalysis. ACS Catal. 2020, 10, 12109-12126.
- (2) Selected examples of alkyl sp³ C-O cleavage as oxalates derivatives: (a) Zhang, X.; MacMillan, D. W. C. Alcohols as Latent Coupling Fragments for Metallaphotoredox Catalysis: sp3 - sp2 Cross-Coupling of Oxalates with Aryl Halides. J. Am. Chem. Soc. 2016, 138, 13862-13865. (b) Ye, Y.; Chen, H.; Sessler, J. L.; Gong, H. Zn-Mediated Fragmentation of Tertiary Alkyl Oxalates Enabling Formation of Alkylated and Arylated Quaternary Carbon Centers. J. Am. Chem. Soc. 2019, 141, 820-824. (c) Gonzalez-Esguevillas, M.; Miró, J.; Jeffrey, J. L.; MacMillan, D. W. C. Photoredox-catalyzed Deoxyfluorination of Activated Alcohols with Selectfluor. Tetrahedron 2019, 75, 4222-4227. (d) Li, H.; Guo, L.; Feng, X.; Huo, L.; Zhu, S.; Chu, L. Sequential C–O Decarboxylative Vinylation/C–H Arylation of Cyclic Oxalates via a Nickel-catalyzed Multicomponent Radical Cascade. Chem. Sci. 2020, 11, 4904-4910.
- (3) Example of alkyl sp^3 C-O cleavage as benzoxazole derivatives: (a) Amos, S. G. E.; Cavalli, D.; Le Vaillant, F.; Waser, J. Direct Photoexcitation of Ethynylbenziodoxolones: An Alternative to Photocatalysis for Alkynylation Reactions. Angew. Chem., Int. Ed. 2021, 60, 23827-23834. (b) Sakai, H. A.; MacMillan, D. W. C. Nontraditional Fragment Couplings of Alcohols and Carboxylic

- Acids: $C(sp^3)-C(sp^3)$ Cross-Coupling via Radical Sorting. *J. Am. Chem. Soc.* **2022**, 144, 6185–6192.
- (4) Selected examples of alkyl sp³ C–O cleavage as organophosphorous derivatives: (a) Zhang, L.; Koreeda, M. Radical Deoxygenation of Hydroxyl Groups via Phosphites. J. Am. Chem. Soc. 2004, 126, 13190–13191. (b) Li, Z.; Sun, W.; Wang, X.; Li, L.; Zhang, Y.; Li, C. Electrochemically Enabled, Nickel-Catalyzed Dehydroxylative Cross Coupling of Alcohols with Aryl Halides. J. Am. Chem. Soc. 2021, 143, 3536–3543.
- (5) Selected examples of alkyl sp^3 C-O cleavage as sulfates derivatives: (a) Yang, C.-T.; Zhang, Z.-Q.; Liang, J.; Liu, J.-H.; Lu, X.-Y.; Chen, H.-H.; Liu, L. Copper-Catalyzed Cross-Coupling of Nonactivated Secondary Alkyl Halides and Tosylates with Secondary Alkyl Grignard Reagents. J. Am. Chem. Soc. 2012, 134, 11124-11127. (b) Eno, M. S.; Lu, A.; Morken, J. P. Nickel-Catalyzed Asymmetric Kumada Cross-Coupling of Symmetric Cyclic Sulfates. J. Am. Chem. Soc. 2016, 138, 7824-7827. (c) Duan, J.; Du, Y.-F.; Pang, X.; Shu, X.-Z. Ni-catalyzed Cross-electrophile Coupling between Vinyl/aryl and Alkyl Sulfonates: Synthesis of Cycloalkenes and Vodification of Peptides. Chem. Sci. 2019, 10, 8706-8712. (d) Komeyama, K.; Michiyuki, T.; Osaka, I. Nickel/Cobalt-Catalyzed C(sp³)-C(sp³) Cross-Coupling of Alkyl Halides with Alkyl Tosylates. ACS Catal. 2019, 9, 9285-9291. (e) Sanford, A. B.; Thane, T. A.; McGinnis, T. M.; Chen, P.-P.; Hong, X.; Jarvo, E. R. Nickel-Catalyzed Alkyl-Alkyl Cross-Electrophile Coupling Reaction of 1,3-Dimesylates for the Synthesis of Alkylcyclopropanes. J. Am. Chem. Soc. 2020, 142, 5017-5023. (f) Zhang, F.; Wang, Y.; Wang, Y.; Pan, Y. Electrochemical Deoxygenative Thiolation of Preactivated Alcohols and Ketones. Org. Lett. 2021, 23, 7524-7528. (g) Gu, Y.; Yin, H.; Wakeling, M.; An, J.; Martin, R. Defunctionalization of sp³ C-Heteroatom and sp³ C-C Bonds Enabled by Photoexcited Triplet Ketone Catalysts. ACS Catal. **2022**, 12, 1031-1036.
- (6) For additional examples on the functionalization of other alkyl sp³ C-O bonds, see: (a) Barton, D. H. R.; McCombie, S. W. A New Method for the Deoxygenation of Secondary Alcohols. J. Chem. Soc., Perkin Trans. 1 1975, 16, 1574-1585. (b) Herrmann, J. M.; König, B. Reductive Deoxygenation of Alcohols: Catalytic Methods Beyond Barton-McCombie Deoxygenation. Eur. J. Org. Chem. 2013, 2013, 7017-7027. (c) Friese, F. W.; Studer, A. Deoxygenative Borylation of Secondary and Tertiary alcohols. Angew. Chem., Int. Ed. 2019, 58, 9561-9564. (d) Zhang, K.; Chang, L.; An, Q.; Wang, X.; Zuo, Z. Dehydroxymethylation of Alcohols Enabled by Cerium Photocatalysis. J. Am. Chem. Soc. 2019, 141, 10556-10564. (e) Kariofillis, S. K.; Shields, B. J.; Tekle-Smith, M. A.; Zacuto, M. J.; Doyle, A. G. Nickel/Photoredox-Catalyzed Methylation of (Hetero)aryl Chlorides Using Trimethyl Orthoformate as a Methyl Radical Source. J. Am. Chem. Soc. 2020, 142, 7683-7689. (f) Cao, D.; Chen, Z.; Lv, L.; Zeng, H.; Peng, Y.; Li, C.-J. Light-Driven MetalFree Direct Deoxygenation of Alcohols under Mild Conditions. iScience 2020, 23, 101419. (g) Xie, H.; Guo, J.; Wang, Y.-G.; Wang, K.; Guo, P.; Su, P.-F.; Wang, X.; Shu, X.-Z. Radical Dehydroxylative Alkylation of Tertiary Alcohols by Ti Catalysis. J. Am. Chem. Soc. 2020, 142, 16787-16794. (h) Cook, A.; MacLean, H.; St. Onge, P.; Newman, S. G. Nickel-Catalyzed Reductive Deoxygenation of Diverse C-O Bond-Bearing Functional Groups. ACS Catal. 2021, 11, 13337-13347. (i) Xie, H.; Wang, S.; Wang, Y.; Guo, P.; Shu, X.-Z. Ti-Catalyzed Reductive Dehydroxylative Vinylation of Tertiary Alcohols. ACS Catal. 2022, 12, 1018-1023.
- (7) Luo, Y.-R. Tabulated BDEs of C-H bonds. *Handbook of Bond Dissociation Energies in Organic Compounds*; CRC Press: 2002; pp 11-93.
- (8) (a) For excellent reviews on the topic: Twilton, J.; Le, C. C.; Zhang, P.; Shaw, M. H.; Evans, R. W.; MacMillan, D. W. C. The Merger of Transition Metal and Photocatalysis. *Nat. Rev. Chem.* 2017, 1, 0052. (b) Chan, A. Y.; Perry, I. B.; Bissonnette, N. B.; Buksh, B. F.; Edwards, G. A.; Frye, L. I.; Garry, O. L.; Lavagnino, M. N.; Li, B. X.; Liang, Y.; Mao, E.; Millet, A.; Oakley, J. V.; Reed, N. L.; Sakai, H. A.; Seath, C. P.; MacMillan, D. W. C. Metallaphotoredox: The Merger of

- Photoredox and Transition Metal Catalysis. Chem. Rev. 2022, 122, 1485–1542.
- (9) While this manuscript was under preparation, Doyle reported the utilization of *acyclic*, symmetrical acetals for sp^3 C–O cleavage. Kariofillis, S. K.; Jiang, S.; Żurański, A. M.; Gandhi, S. S.; Martinez Alvarado, J. I.; Doyle, A. G. Using Data Science To Guide Aryl Bromide Substrate Scope Analysis in a Ni/Photoredox-Catalyzed Cross-Coupling with Acetals as Alcohol-Derived Radical Sources. *J. Am. Chem. Soc.* 2022, 144, 1045–1055.
- (10) (a) Nakamura, C. E.; Whited, G. M. Metabolic engineering for the Microbial Production of 1,3-propanediol. Curr. Opin. Biotechnol. 2003, 14, 454-459. (b) Yim, H.; Haselbeck, R.; Niu, W.; Pujol-Baxley, C.; Burgard, A.; Boldt, J.; Khandurina, J.; Trawick, J. D.; Osterhout, R. E.; Stephen, R.; Estadilla, J.; Teisan, S.; Schreyer, H. B.; Andrae, S.; Yang, T. H.; Lee, S. Y.; Burk, M. J.; Van Dien, S. Metabolic Engineering of Escherichia Coli for Direct Production of 1,4-butanediol. Nat. Chem. Biol. 2011, 7, 445-452. (c) Zeng, A. P.; Sabra, W. Microbial Production of Diols as Platform Chemicals: Recent Progresses. Curr. Opin. Biotechnol. 2011, 22, 749-757. (d) Jang, Y.-S.; Kim, B.; Shin, J. H.; Choi, Y. J.; Choi, S.; Song, C. W.; Lee, J.; Park, H. G.; Lee, S. Y. Bio-based Production of C2-C6 Platform Chemicals. Biotechnol. Bioeng. 2012, 109, 2437-2459. (e) Sabra, W.; Groeger, C.; Zeng, A. P. Microbial Cell factories for Diol Production. Adv. Biochem. Eng. Biotechnol. 2016, 155, 165-197. (f) Zhang, Y.; Liu, D.; Chen, Z. Production of C2-C4 Diols from Renewable Bioresources: new Metabolic Pathways and Metabolic Engineering Strategies. Biotechnol. Biofuels 2017, 10, 299. (g) Palkovits, R.; Delidovich, I. Efficient Utilization of Renewable Feedstocks: the Role of Catalysis and Process Design. Philos. Trans. R. Soc. 2018, 376, 20170064. (h) Wang, J.; Li, C.; Zou, Y.; Yan, Y. Bacterial Synthesis of C3-C5 Diols via Extending Amino Acid Catabolism. Proc. Natl. Acad. Sci. 2020, 117, 19159-19167.
- (11) Nielsen, M. K.; Shields, B. J.; Liu, J.; Williams, M. J.; Zacuto, M. J.; Doyle, A. G. Mild, Redox-Neutral Formylation of Aryl Chlorides via Photocatalytic Generation of Chlorine Radicals. *Angew. Chem., Int. Ed.* **2017**, *56*, 7191–7194.
- (12) All structures were optimized using Gaussian 16 at the M06-2X/6-311++G(d,p) level, introducing solvation factors with the IEF-PCM method (2-methyl-2-propanol as solvent). For more details, see Supporting Information.
- (13) For selected publications: (a) Zarate, C.; Nakajima, M.; Martin, R. A Mild and Ligand-Free Ni-Catalyzed Silylation via C-OMe Cleavage. J. Am. Chem. Soc. 2017, 139, 1191-1197. (b) Somerville, R.; Hale, L.; Gomez-Bengoa, E.; Burés, J.; Martin, R. Intermediacy of Ni-Ni Species in sp² C-O Bond Cleavage of Aryl Esters: Relevance in Catalytic C-Si Bond Formation. J. Am. Chem. Soc. 2018, 140, 8771-8780. (c) Day, C. S.; Somerville, R. J.; Martin, R. Deciphering the Dichotomy Exerted by Zn(II) in the Catalytic sp² C-O Bond Functionalization of Aryl Esters at the Molecular Level. Nat. Catal. **2021**, 4, 124–133. (d) Shen, Y.; Gu, Y.; Martin, R. sp³ C–H Arylation and Alkylation Enabled by the Synergy of Triplet Excited Ketones and Nickel Catalysts. J. Am. Chem. Soc. 2018, 140, 12200-12209. (e) Rand, A. W.; Yin, H.; Xu, L.; Giacoboni, J.; Martin-Montero, R.; Romano, C.; Montgomery, J.; Martin, R. Dual Catalytic Platform for Enabling sp³ a C-H Arylation & Alkylation of Benzamides. ACS Catal. 2020, 10, 4671-4676. (f) Cong, F.; Lv, X.-Y.; Day, C. S.; Martin, R. Dual Catalytic Strategy for Forging sp²sp³ and sp³-sp³ Architectures via β -scission of Aliphatic Alcohol Derivatives. J. Am. Chem. Soc. 2020, 142, 20594-20599.
- (14) Despite extensive investigations by varying all experimental parameters, we were not able to detect even traces of products arising from sp^3 C–O cleavage by using either six-membered 2-phenyl-1,3-dioxane or five-membered 2-phenyl-1,3-dioxolane as substrates. While this empirical observation is in full agreement with our DFT studies, thus confirming the need for conformational flexibility in the targeted sp^3 C–O cleavage, it is worth noting that a single example has been described by using the latter in ref 9, albeit in low yields.
- (15) See Supporting Information for details.

(16) For selected photoinduced processes proposed to operate via bromine radicals: (a) Tanko, J.; Sadeghipour, M. Functionalization of Hydrocarbons by a New Free Radical Based Condensation Reaction. Angew. Chem., Int. Ed. 1999, 38, 159–161. (b) Kippo, T.; Kimura, Y.; Maeda, A.; Matsubara, H.; Fukuyama, T.; Ryu, I. Radical Vinylation of Dioxolanes and N-acylpyrrolidines Using Vinyl Bromides. Org. Chem. Front. 2014, 1, 755-758. (c) Kippo, T.; Kimura, Y.; Ueda, M.; Fukuyama, T.; Ryu, I. Bromine-Radical-Mediated Synthesis of β functionalized $\beta_1 \gamma$ - and $\delta_1 \varepsilon$ -Unsaturated Ketones via C-H Functionalization of Aldehydes. Synlett 2017, 28, 1733-1737. (d) Ueda, M.; Maeda, A.; Hamaoka, K.; Sasano, M.; Fukuyama, T.; Ryu, I. Bromine-Radical Mediated Site-selective Allylation of $C(sp^3)$ -H Bonds. Synthesis 2019, 51, 1171-1177. (e) Jia, P.; Li, Q.; Poh, W. C.; Jiang, H.; Liu, H.; Deng, H.; Wu, J. Light-Promoted Bromine Radical-Mediated Selective Alkylation and Amination of Unactivated C(sp³)-H Bonds. Chem. 2020, 6, 1766-1776. (f) Talukdar, R. Tracking Down the Brominated Single Electron Oxidants in Recent Organic Red-ox Transformations: Photolysis and Photocatalysis. Org. Biomol. Chem. 2020, 18, 8294-8345. (g) Chen, D.-F.; Chrisman, C. H.; Miyake, G. M. Bromine Radical Catalysis by Energy Transfer Photosensitization. ACS Catal. 2020, 10, 2609-2614. (h) Santos, M. S.; Correa, A. G.; Paixão, M. W.; König, B. C(sp³)-C(sp³) Cross Coupling of Alkyl Bromides and Ethers Mediated by Metal and Visible Light Photoredox Catalysis. Adv. Synth. Catal. 2020, 362, 2367-2372. (i) Wang, H.; Liu, H.; Wang, M.; Huang, M.; Shi, X.; Wang, T.; Cong, X.; Yan, J.; Wu, J. Bromine Radical as a Visible-Light-Mediated Polarity-Reversal Catalyst. iScience 2021, 24, 102693. (17) Ingold, K. U.; DiLabio, G. A. Bond Strenghts: the Importance of Hyperconjugation. Org. Lett. 2006, 8, 5923-5925.

(18) Yang, B.; Li, S.-J.; Wang, Y.; Lan, Y.; Zhu, S. Hydrogen Radical-shuttle (HRS)-enabled Photoredox Synthesis of Indanones via Decarboxylative Annulation. *Nat. Commun.* **2021**, *12*, 5257.

(19) As expected, reaction of 1a with 2a in the presence of TEMPO ((2,2,6,6-tetramethylpiperidin-1-yl)oxyl) resulted in ~20% of 3a-TEMPO (as judged by GC-MS of the crude mixtures). No traces of 3a were detected in the crude mixtures, thus indirectly confirming the radical nature of the process. Attempts at isolating 3a-TEMPO in pure form were met with failure. See ref 15.

☐ Recommended by ACS

γ C–H Functionalization of Amines via Triple H-Atom Transfer of a Vinyl Sulfonyl Radical Chaperone

James H. Herbort, David A. Nagib, et al.

JULY 12, 2022

JOURNAL OF THE AMERICAN CHEMICAL SOCIETY

READ 🗹

Efficient Synthesis of Orphaned Cyclopropanes Using Sulfones as Carbene Equivalents

John Douglas Johnson, Sidney M. Wilkerson-Hill, et al.

AUGUST 08, 2022

JOURNAL OF THE AMERICAN CHEMICAL SOCIETY

READ 🗹

Dicarbofunctionalization of [1.1.1]Propellane Enabled by Nickel/Photoredox Dual Catalysis: One-Step Multicomponent Strategy for the Synthesis of BCP-Aryl D...

Weichen Huang, Gary A. Molander, et al.

JULY 06, 2022

JOURNAL OF THE AMERICAN CHEMICAL SOCIETY

RFAD **「**へ

Preparation of N-Aryl Amides by Epimerization-Free Umpolung Amide Synthesis

Michael S. Crocker, Jeffrey N. Johnston, et al.

SEPTEMBER 06, 2022

JOURNAL OF THE AMERICAN CHEMICAL SOCIETY

READ 🗹

Get More Suggestions >