Rhodolith beds (Corallinaceae, Rhodophyta): An important marine ecosystem of the Saya de Malha and Nazareth Banks

Sundy Ramah^{1,2*}, Ranjeet Bhagooli^{2,3}, Deepeeka Kaullysing², Odd A. Bergstad⁴

¹ Albion Fisheries Research Centre, Ministry of Blue Economy, Marine Resources, Fisheries & Shipping, Albion, Petite-Rivière, 91001, Republic of Mauritius ² Department of Biosciences and Ocean Studies, Faculty of Science & Pole of Research Excellence in Sustainable Marine Biodiversity, University of Mauritius, Réduit 80837, Republic of Mauritius

* Corresponding author: sundy.ramah@gmail.com ³ Institute of Oceanography and Environment (INOS), University Malaysia Terengganu, 21030 Kuala Terengganu, Terengganu, Malaysia

⁴ Institute of Marine Research (IMR), PO Box 1870 Nordnes, N-5817 Bergen, Norway

Rhodoliths are unattached marine benthic crustose coralline red algae (Corallinaceae, Rhodophyta) nodules which are the foundation species of the rhodolith beds (Bruno and Bertness, 2001). These coralline red algae are formed by precipitating calcium carbonate (CaCO₂) within their cell walls (Foster, 2001). Rhodoliths depend strongly on water motion (currents) to enable their periodic rotation which allows them to be exposed to light on both sides (to photosynthesize) and to remain unburied by sediment (Hinojosa-Arango et al., 2009). These rhodolith beds (RBs) represent a key habitat worldwide and form an important ecosystem themselves (Schubert et al., 2019), and are associated with other tropical or polar benthic organisms such as sponges, corals, molluscs, seagrass, bryozoans and macroalgae, among others (Grall and Glemarec, 1997; Steller et al., 2003; Amado-Filho et al., 2012; Foster et al., 2013; Vilas-Boas et al., 2014; Ordines et al., 2015; Riosmena-Rodríguez et al., 2017). RBs also form part of the largest recognized macrophyte-dominated benthic communities, consisting of coralline algal reef, seagrass and kelp beds (Amado-Filho et al., 2012; Pena et al., 2014). They have been mainly reported around islands, capes, on submarine plateaus, seamounts, marine terraces, channels and banks (Basso et al., 2017).

While in-depth research on rhodoliths has mainly been concentrated in the Mediterranean, North Atlantic, and Pacific regions (Foster, 2001; Amado-Filho *et al.*, 2012; Harvey *et al.*, 2017), the only mention of these coralline algae from Saya de Malha (reported as red-pink *Lithothamnium*) was in Vortsepneva's review on previous expeditions carried out at this particular bank (Vortsepneva, 2008). Despite the fact that RB habitats are considered as a hotspot of biodiversity providing an array of ecosystem goods and services, such as fishery resources, soil conditioning, carbon trapping and climate regulation, among others (Jacquotte, 1962; Hall-Spencer *et al.*, 2003; Cavalcanti *et al.*, 2014; Basso *et al.*, 2016; Krayesky-Self *et al.*, 2017; Coletti *et al.*, 2017; Schubert *et al.*, 2020), not many studies have been conducted to properly understand their overall contribution to ocean ecology.

The Indian Ocean EAF-Nansen research expedition survey cruise in May 2018 helped to gather new information on RBs from the Saya de Malha and Nazareth Banks. With the help of a Remotely Operated Vehicle (ROV), RBs were mainly observed at eight locations within the Saya de Malha Bank namely SS4, SS34, SS36, SS37, SS38, SS39, SS40 and SS42 at depths ranging from 20-80 m and at three locations within the Nazareth Bank namely SS49, SS50 and SS52 at depths ranging from 53-126 m (Fig. 1). Rhodolith ball sizes ranged from approximately 0.5 to 4 cm. RBs have been reported to mostly occur at depths ranging between 30-75 m (Foster et al., 2013), but have also been recorded from as deep as 150 m (Aguilar et al., 2009) and forming beds of up to 10 m in thickness (Harvey et al., 2017). Although rhodoliths are most likely to occur in photic to mesophotic areas, they

are acclimated to survive in restricted light ranges in deeper waters as well (Figueiredo *et al.*, 2012). RBs are considered as a rich and important habitat harbouring high diversity and density of echinoderms and many other associated species (Steller *et al.*, 2003; Gondim *et al.*, 2014; Moura *et al.*, 2021).

The study showed that RBs found on both banks provided a benthic substrate to sustain other organisms such as echinoderms, asteroids, sea cucumbers, as a niche for echinoderm assemblages, while the other locations show the importance of RBs for the sustainability of many other organisms at the banks.

In addition to their structural complexity and their importance to continental shelf biodiversity, RBs are considered as important carbonate factories (Amado-Filho *et al.*, 2012). This is similar to coral reefs which have been reported to be a major coastal CaCO₃ manufacturers (Spalding and Grenfell, 1997;

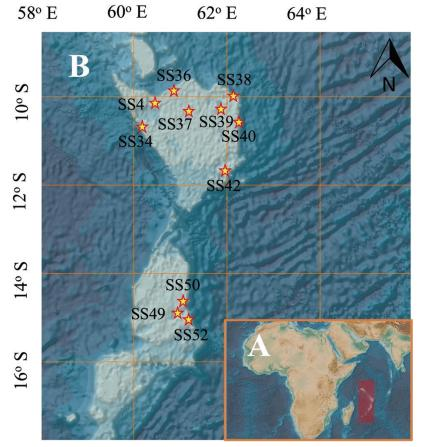


Figure 1. Map showing the locations of the rhodolith beds. A: Western Indian Ocean map showing the location of Saya de Malha and Nazareth Banks in the red-shaded box. B: Map showing the 11 locations (indicated by yellow and red border stars) where rhodolith beds were observed using the ROV. Map prepared using the GEBCO Bathymetry Grid layer data 2020.

sponges, corals, seagrass, fish, and seaweed (Fig. 2B-D, F-H and Fig. 3C-H). Studies in the Gulf of California demonstrated that sea urchins help rhodoliths by turning them, in a process called bioturbation, during feeding and movement, which contributes to bed integrity (James, 2000). RBs provide a safe and important ground for juvenile echinoderms (Riosmena-Rodriguez and Medina-Lopez, 2010). The RBs at location SS42 (Fig. 2B) on the Saya de Malha Bank and location SS50 (Fig. 3D) at the Nazareth Bank may be considered Vecsei, 2000, 2004a, b) through evidence built on their global distribution (Spalding and Grenfell, 1997; Vecsei, 2000, 2004a, b) estimations of their mineralization rates (Kinsey and Hopley, 1991; Milliman, 1993; Milliman and Droxler, 1996; Kleypas, 1997). Similarly, RBs contribute considerably to continental shelf ecosystem $CaCO_3$ cycles owing to their high community $CaCO_3$ production and dissolution rates (Foster, 2001; Martin *et al.*, 2007; Martin and Gattuso, 2009). Ample evidence indicates that the capture and




Figure 2. Rhodolith beds (RBs) at Saya de Malha Bank. A. Location 42 at a depth of 48.41 m - Sponge and echinoderms on RB; B. Location 42 at a depth of 46.86 m – Group of echinoderms on RB.; C. Location 42 at a depth of 49.21 m – Demospongia growing on RB; D. Location 42 at depth of 49.79 m – Octocoralia, soft corals and sponge growing on RB; E. Location 40 at a depth of 74.66 m – Rhodoliths clustered forming a mount; F. Location 39 at a depth of 35.89 m - *Acropora* sp. and *Porites* sp. growing on rhodoliths; G. Location 38 at a depth of 26.16 m – Seagrass *Thalasso-dendron ciliatum* growing on RB; H. Location 36 at a depth of 38.44 m - Moray eel (*Gymnothorax* sp.) using rhodoliths as habitat. Photos were taken using the Argus Remotely Operated Vehicle (ROV) during the expedition.




Figure 3. Rhodolith beds (RBs) at Nazareth Bank. A. Location 49 at a depth of 107.05 m - RB overview; B. Location 50 at a depth of 51.45 m - RB overview; C. Location 50 at a depth of 53.30 m - Coral (Tabular *Acropora* sp.) growing on RB; D. Location 50 at a depth of 53.27 m - Group of echinoderms on RB; E. Location 52 at a depth of 80.58 m - cushion seastar on RB; F. Location 52 at a depth of 69.77 m - Sea cucumber (*Thelenota ananas*) on RB; G. Location $52 \text{ at a depth of } 101.52 \text{ m} - \text{Rhodoliths clustered forming a mount with coralline algae ($ *Halimeda*sp.) colonising the mount; H. Location <math>52 at a depth of 126.33 m - Gorgonian sea fan growing on RB. Photos were taken using the Argus Remotely Operated Vehicle (ROV) during the expedition.

storage of atmospheric carbon dioxide by RBs over time are comparable, both in efficiency and area, to those of coral reefs (Amado-Filho et al., 2012). Studies have shown that the RB on the Abrolhos Shelf (approximate area of 200,000 km²) was able to produce a total of 0.025 Gt yr⁻¹ (1.060.7 kg m⁻² yr⁻¹) of CaCO₃ (Amado-Filho et al., 2012), almost equivalent to the yearly total CaCO₃ produced by Caribbean coral reefs (0.04-0.08 Gt yr-1 or 1.3-2.7 kg m-2 yr-1) (Vecsei, 2004a, b) and the estimated mean calcification rate of 1.5 kg m⁻² yr⁻¹ produced by global coral reefs (Andersson et al., 2005). RBs are however at risk from disturbances such as climate change, global warming, and associated ocean acidification, as well as from other disturbances with anthropogenic sources such as sedimentation, and fishery trawling (Foster et al., 2013; Harvey et al., 2017; Schubert et al., 2019). Rhodoliths grow only a few millimeters per year (Foster et al., 2013) and these disturbances affect their recruitment, development, health, and survival rate which may lead increased competition from space competitors such as fleshy algae (Martin and Hall-Spencer, 2017; Carvalho et al., 2020) in shallower areas.

This first documentation of RBs from the Saya de Malha and Nazareth Banks provides the basis for future research and conservation work on RBs in this part of the world. RBs at the two banks may be considered as marine biodiversity hotspots that function as seedbanks, habitat, nursery grounds, refugia and areas of high carbonate production. The vast number of organisms that RBs host, including sponges and other macroalgae, may also provide new opportunities for bioprospecting in the future. However, there is a need for directed research to fully understand the physical integrity, ecological balance and community structure of RBs over time in order to better conserve and protect these important, yet poorly studied and understood ecosystems on the Saya de Malha and Nazareth Banks.

Acknowledgements

The underlying work was made possible with the support of the EAF-Nansen Programme "Supporting the Application of the Ecosystem Approach to Fisheries Management considering Climate Change and Pollution Impacts" executed by Food and Agriculture Organization of the United Nations (FAO) and funded by the Norwegian Agency for Development Cooperation (Norad). The authors are thankful to FAO for funding and supporting the Indian Ocean research expedition 2018 on the Saya de Malha Bank and Nazareth Bank with the R/V *Dr Fridtjof Nansen*, the Department

of Continental Shelf, Maritime Zones Administration & Exploration of Mauritius for co-leading and coordinating the scientific expedition, the Mauritius-Seychelles Joint Commission of the Extended Continental Shelf for their support and assistance and granting the necessary authorisations, the Ministry of Blue Economy, Marine Resources, Fisheries & Shipping for hosting and spearheading the Habitat Mapping Workshop in Mauritius and for granting necessary authorization to carry out research in the Nazareth Bank; the Institute of Marine Research, Norway for leading the expedition and providing the technical and logistic support. The authors also thank the participating scientists, the crew members and the VAMS / Argus ROV technicians for their work and contribution during the expedition and to the anonymous reviewers for their insightful comments which have significantly improved the manuscript.

References

- Aguilar R, Pastor X, Torriente A, Garcia S (2009) Deep-sea coralligenous beds observed with ROV on four seamounts in the western Mediterranean. In: Proceedings of the 1st Mediterranean Symposium on the Conservation of the Coralligenous and Other Calcareous Bio-Concretions, Tabarka, Tunis, 15-16 January 2009. pp 147-149
- Amado-Filho GM, Moura RL, Basto AC, Salgado LT, Sumida P, Guth AZ, Francini-Fihlo R. B, Pereira-Filho GH, Abrantes DP, Brasileiro PS, Bahia RG, Leal RN, Kaufman L, Kleypas FA, Farina M, Thompson FL (2012) Rhodolith beds are major CaCO₃ biofactories in the tropical South West Atlantic. PLoS One 7: e35171
- Andersson AJ, Mackenzie FT, Lerman A (2005) Coastal ocean and carbonate systems in the high CO₂ world of the anthropocene. American Journal of Science 305: 875-918
- Basso D, Babbini L, Kaleb S, Bracchi V, Falace A (2016) Monitoring deep Mediterranean rhodolith beds. Aquatic Conservation 26: 549-561
- Basso D, Babbini L, Ramos-Esplá AA, Salomidi M (2017) Mediterranean Rhodolith Beds. In: Riosmena-Rodríguez R, Nelson W, Aguirre J (eds) Rhodolith/Maërl beds: A global perspective. Coastal Research Library. Springer: Cham, Switzerland. pp 230-237
- Bruno JF, Bertness MD (2001) Habitat modification and facilitation in benthic marine communities. In: Bertness MD, Gaines SD, Hay ME (eds) Marine community ecology. pp 201-218
- Carvalho VF, Silva J, Kerr R, Anderson AB, Bastos EO, Cabral D, Gouvêa LP, Peres L, Martins CDL,

Silveira-Andrade VM, Sissini MN, Horta PH (2020) When descriptive ecology meets physiology: a study in a South Atlantic rhodolith bed. Journal of the Marine Biological Association of the United Kingdom: 1-14

- Cavalcanti GS, Gregoraci GB, Santos EO, Silveira CB, Meirelles PM, Longo L, Gotoh K, Nakamura S, Iida T, Sawabe T (2014) Physiologic and metagenomic attributes of the rhodoliths forming the largest CaCO₃ bed in the South Atlantic Ocean. International Society for Microbial Ecology Journal 8: 52-62
- Coletti G, Basso D, Frixa A (2017) Economic importance of coralline carbonates. In: Riosmena-Rodríguez R, Nelson W, Aguirre J (eds) Rhodolith/Maërl beds: A global perspective. Coastal Research Library. Springer: Cham, Switzerland. pp. 87-101
- Figueiredo MAO, Coutinho R, Villas-Boas AB, Tâmega FTS, Mariath R (2012) Deep-water rhodolith productivity and growth in the southwestern Atlantic. Journal of Applied Phycology 24: 487-493
- Foster MS (2001) Rhodoliths: between rocks and soft places. Mini-review. Journal of Phycology 37: 659-667
- Foster MS, Filho GMA, Kamenos KA, Riosmena-Rodríguez R, Steller DL (2013) Rhodoliths and rhodolith beds. In: Research and discoveries: The revolution of science through SCUBA. American Academy of Underwater Sciences: Mobile, AL, USA. pp 143-155
- Gondim AI, Dias TLP, Duarte RCS, Riul P, Lacouth P, Christoffersen ML (2014) Filling a knowledge gap on the biodiversity of Rhodolith-associated Echinodermata from northeastern Brazil. Tropical Conservation Science 7: 87-99
- Grall J, Glemarec M (1997) Biodiversite des fonds de maërl en Bretagne: Approache fonctionnelle et impacts anthropogeniques. Vie Milieu 47: 339-349
- Hall-Spencer JM, Grall J, Moore PG, Atkinson RJA (2003) Bivalve fishing and maerl-bed conservation in France and the UK-retrospect and prospect. Aquatic Conservation 13: S33-S41
- Harvey AS, Harvey RM, Merton E (2017) The distribution, significance and vulnerability of Australian rhodolith beds: A review. Marine and Freshwater Resources 68: 411-428
- Hinojosa-Arango G, Maggs CA, Johnson MP (2009) Like a rolling stone: the mobility of maerl (Corallinaceae) and the neutrality of the associated assemblages. Ecology 90: 517-528
- Jacquotte R (1962) Etude des fonds de maerl de Méditerranée. Recueil Travaux Station Marine d'Endoume 26: 141-216

- James DW (2000) Diet, movement, and covering behavior of the sea urchin *Toxopneustes roseus* in rhodolith beds in the Gulf of California, Mexico. Marine Biology 137: 913-923
- Kinsey DW, Hopley D (1991) The significance of coral reefs as global carbon sink-response to greenhouse. Palaeogeographical Palaeoclimatology and Palaeoecology 89: 363-377
- Kleypas J (1997) Modeled estimates of global reef habitat and carbonate production since the last glacial maximum. Paleoceanography, 12: 533-545
- Krayesky-Self S, Schmidt W, Phung D, Henry C, Sauvage T, Camacho O, Felgenhauer BE, Fredericq S (2017) Eukaryotic life inhabits rhodolith-forming coralline algae (Hapalidiales, Rhodophyta), remarkable marine benthic microhabitats. Scientific Reports 7: 45850
- Martin S, Clavier J, Chauvaud L, Thouzeau G (2007) Community metabolism in temperate maërl beds. I. Carbon and carbonate fluxes. Marine Ecology Programme Series 335: 19-29
- Martin S, Gattuso J (2009) Response of Mediterranean coralline algae to ocean acidification and elevated temperature. Global Change Biology 15: 2089-2100
- Martin S, Hall-Spencer JM (2017) Effects of ocean warming and acidification on rhodolith/maërl beds. In: Riosmena-Rodríguez R, Nelson W, Aguirre J (eds) Rhodolith/Maërl beds: A global perspective. Coastal Research Library, vol 15. Springer: Cham, Switzerland [doi: https://doi.org/10.1007/978-3-319-29315-8_3]
- Milliman JD (1993) Production and accumulation of calcium carbonate in the ocean: budget of a nonsteady state. Global Biogeochemical Cycles 7: 927-957
- Milliman JD, Droxler AW (1996) Neritic and pelagic carbonate sedimentation in the marine environment: ignorance is no bliss. Geologische Rundschau 85: 495-504
- Moura RL, Abieri ML, Castro GM, Carlos-Júnior LA, Chiroque-Solano PM, Fernandes NC, Teixeira CD, Ribeiro FV, Salomon PS, Freitas MO, Gonçalves JT, Neves LM, Hackradt CW, Felix-Hackradt F, Rolim FA, Motta FS, Gadig OBF, Pereira-Filho GH, Bastos AC (2021) Tropical rhodolith beds are a major and belittled reef fish habitat. Scientific Reports 11: 794
- Ordines F, Bauzá M, Sbert M, Roca P, Gianotti M, Massutí E (2015) Red algal beds increase the condition of nekto-benthic fish. Journal of Sea Resources 95: 115-123
- Pena V, Barbara I, Grall J, Maggs C, Hall-Spencer J (2014) The diversity of seaweeds on maerl in the NE Atlantic. Marine Biodiversity 44: 533-551
- Riosmena-Rodríguez R, Medina-Lopez M (2010) The role rhodolith beds in the recruitment of invertebrate

species from the Southwestern Gulf of California, México. In: Seckbach J, Einav R, Israel A (eds) Seaweeds and their role in globally changing environments. Springer, Netherlands. pp 127-138

- Riosmena-Rodríguez R, Nelson W, Aguirre J (eds) (2017) Rhodolith/Maërl beds: A global perspective. Coastal Research Library 15. Springer: Cham, Switzerland. 362 pp
- Schubert N, Salazar VW, Rich WA, Vivanco-Bercovich M, Almeida-Saa AC, Fadigas SD, Silva J, Horta PA (2019) Rhodolith primary and carbonate production in a changing ocean: The interplay of warming and nutrients. Science of the Total Environment 676: 455-468
- Schubert N, Schoenrock KM, Aguirre J, Kamenos NA, Silva J, Horta PA, Hofmann LC (2020) Editorial: Coralline algae: Globally distributed ecosystem engineers. Frontiers in Marine Science 7: 1-3
- Spalding MD, Grenfell AM (1997) New estimates of global and regional coral reef areas. Coral Reefs 16: 225-230
- Steller DL, Riosmena-Rodriguez R, Foster MS, Roberts CA (2003) Rhodolith bed diversity in the Gulf of

California: The importance of rhodolith structure and consequences of disturbance. Aquatic Conservation 13: S5-S20

- Vecsei A (2000) Database on isolated low-latitude carbonate banks. Facies 43: 205-221
- Vecsei A (2004a) A new estimate of global reefal carbonate production including the forereefs. Global Planet Change 43: 1-18
- Vecsei A (2004b) Carbonate production on isolated banks since 20 k.a.BP: climatic implications. Palaeogeographical Palaeoclimatology and Palaeoecology 214: 3-10
- Villas-Boas AB, Riosmena-Rodriguez R, de Oliveira Figueiredo MA (2014) Community structure of rhodolith-forming beds on the central Brazilian continental shelf. Helgol Marine Resources 68: 27-35
- Vortsepneva E (2008) Review: Saya de Malha Bank an invisible island in the Indian Ocean. Geomorphology, Oceanology, Biology. Lighthouse Foundation. 44 pp