COMPARISON OF KINESIO TAPING AND SPORTS TAPING IN FUNCTIONAL ACTIVITIES FOR COLLEGIATE BASKETBALL PLAYERS: A PILOT STUDY

Chia-Hsin Tsai¹,Hsiao-Yun Chang¹,Tzu-Yin Chen¹, Huei-Chin Chen¹

School of Physical Therapy, College of Medical Technology, Chung Shan Medical University, Taichung, Taiwan¹

The purpose of this study was to identify the effects of kinesio taping and sports taping for collegiate basketball players in functional activities. Seventeen collegiate basketball players were recruited in particapitate this study and divided into three groups(Kinesio taping group, sports taping group and control group) in random. The ankle range of motion, plantarflexor muscle strength and endurance, vertical jump, and dynamic balance were measured before and after taping applied. The results was showed significantly increasing in ankle plantar-flexion range for Kinesio taping group(p=.03). There were no remarkable difference in the other measurements. In conclusion, the Kinesio Taping would not restriction the ankle plantar-flexion range. In future, we may recruited more subjects to identify the effect of Kinesio taping in functional activities for collegiate bsketball players.

KEY WORDS: Kinesio taping, functional performance, basketball.

INTRODUCTION: Taping are common used in athletes during practice or competitive (Verhagen, van der Beek, & van Mechelen, 2001; Hughes & Rochester, 2008; Williams, Whatman, Hume, & Sheerin, 2012). The sports taping played the important role in protection and prevention injuries (Verhagen, van der Beek, & van Mechelen, 2001; Hughes & Rochester, 2008; Williams, Whatman, Hume, & Sheerin, 2012). However, in order to protection the body parts of athletes, the sports taping may restricted the joint motion, that result in affect the functional movements for athletes. In recently, the Kinesio taping is a new-invented taping methods and its tape had elastic material (Kase, Wallis, & Kase, 2003). It was allowed joint free of movement and facilitate muscle function(Kase, Wallis, & Kase, 2003). However, few researches had understood the effect of Kinesio taping in functional activities for athletes as the tapes applied. Therefore, the purpose of this study was to exam the effects of Kinesio taping and campare with sports taping in functional activities for collegiate basketball players.

METHODS: Seventeen collegiate basketball players were valuntarily particapated in this study (11 females and 6 male). All subjects divided into three groups in random by a ballot: Kinesio taping group(N=6; average age: 19.7 y/o), sports taping group (N=6; average age: 20.2 y/o)and control group(N=5; average age:19.5 y/o). They were not injuries or recieved surgery at lower extremities before study. The dominant leg was be used to test all measured variables. Ankle active plantar- and dorsiflexion of range of motion (ROM), muscle strength and endurance of plantar-flexor, vertical jump, and multiple single leg hop test as dynamic balance variable were be measured for three groups(Figure 1). The Kinesio taping (KT) was applied over gastronemius, fibularis longus, and anterior tibialis of dominant leg for Kinesio taping group (Figure 2a), while the sports taping (ST) was applied with closed basketweave and heel lock techniques of dominant ankle for Sports taping group(Figure 2b). One-way ANCOVA was used to exam the difference among three groups while the pre-test results were be the covariance in this study.

RESULTS: There was statistically significant in plantar-flexion of ankle ROM among three groups (P=0.024; Figure 3). ST group had decreased the plantar flexion ROM with comparing control group and Kinesio taping group. Others variables had no statistically significant for three groups. But, the obvsiously trend was appeared in ankle muscle strength and dynamic balance (Table 1).

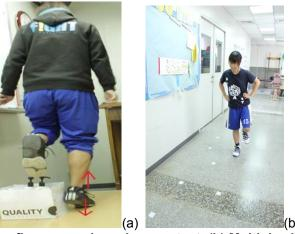


Figure 1: (a) Ankle plantar-flexor muscle endurance test; (b) Multiple single leg hop test.




Figure 2: Taping technique.(a) Kinesio taping applied; (b) Sports taping applies.

Table 1: The results of percentage change among Kinesio taping (KT) group, Sports taping (ST) group, and control group.

	KT group(N=6)		ST group(N=6)		Control group(N=5)		Р
	Pre	Post	Pre	Post	Pre	Post	
Ankle ROM							
Dorsi-flexion,deg	18.0±3.2	19.2±3.6	21.9±7.5	20.2±6.6	18.8±4.7	18.8±5.2	.547
Plantar-flexion,deg	56.9±5.3	54.1±7.1§	58.3±10.9	46.6±9.1#,§	57.7±3.8	58.4±3.2#	.024*
Ankle Plantar Flexor Funct	tion						
Muscle Endurance,reps	35.3±8.7	41.0±9.2	43.3±21.9	49.0±26.8	44.6±13.1	51.6±16.1	.889
Muscle Strength,lbs	55.5±12.5	78.8±18.4	52.7±15.6	58.9±17.3	60.2±8.1	67.9±8.0	.147
Dynamic Balance, frequence	СУ						
Landing error	2.4±1.1	1.5±0.9	2.1±1.3	1.6±1.0	2.2±0.5	2.1±0.6	.131
Balance error	2.0±1.0	2.0±0.7	2.2±1.1	1.9±1.1	2.9±1.8	2.8±1.6	.701
Total error	4.3±1.4	3.3±0.8	4.2±1.4	3.5±1.4	5.1±1.5	4.9±1.9	.206
Vertical Jump,cm	39.8±12.7	40.6±9.0	36.4±6.8	39.0±5.9	37.9±8.0	36.6±8.4	.434

^{*}P<.05; # represented ST group and Control group had significantly difference; § represented KT group and ST group had significantly difference

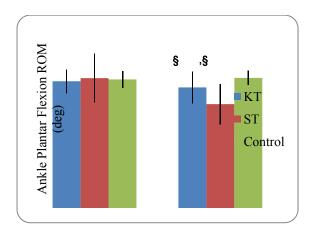


Figure 3: The plantar flexion ROM of the ankle before and after taping applied (#: represented ST group and Control group had significantly difference; §: represented KT group and ST group had significantly difference).

DISCUSSION: In this study, the results found KT group may be not restricted ankle ROM than ST group, and also saw the trend of improving in muscle strength and decreasing dynamic balance. Base on previous studies, Both of Kinesio taping and sports taping were also facilitated the motor unit firing and muscle recruitment after tapes applied (Slupik, Dwornik, Bialoszewski, & Zych, 2007; Chen, Hong, Lin, & Chen, 2008; Hsu, Chen, Lin, Wang, & Shih, 2009; Lin, Hung, & Yang, 2011; Paoloni et al, 2011; Briem, Eythörsdöttir, Magnúsdóttir, Pálmarsson, Rúnarsdöttir, & Sveinsson, 2011). Our study had similar phenomenon when comparing with previous studies. Some scholars considerate the Kinesio taping could enhance the flexibility or range of motion (Yoshida & Kahanov, 2007; Merino, Mayorga, Fernández, & Torres-Luque, 2010; Liou, Tsai, Chang, & Chin, 2011). Our study also supported previous findings. In KT group, the ankle plantar flexion ROM had simile range with comparing control group while taped applied. It meant that no-restriction at the plantar flexion range of ankle would be not limitate the functional movement of ankle. However, Delahunt, McGrath, Doran, & Coughlan (2010) found the dynamic balance was not change after Kinesio taping applied. Hence, the effect of Kinesio taping for balance may needed further study to determinate. The results of vertical jump in KT and ST group has similar effect. That we could say both taping might also improve the vertical jump. However, the smaller sample size which reduced the probability of obtaining significant differences. It was a limitation of this study. Data from the present study could be used to calculate effect size and power for future studies.

CONCLUSION: The KT group may be not restricted ankle ROM when comparing with ST group, and also saw the improving trend in ankle plantar flexor muscles strength and decreasing dynamic balance errors. The further study might focus on the effect of Kinesio taping for balance assessment.

REFERENCES:

Briem, K., Eythörsdöttir, H., Magnúsdóttir, R.G., Pálmarsson, R., Rúnarsdöttir, T., & Sveinsson, T.(2011). Effects of kinesio tape compared with nonelastic sports tape and the untaped ankle during a sudden inversion perturbation in male athletes. *The Journal of Orthopaedics and Sports Physical Therapy*, 41(5):328-335.

Chen, P.L., Hong, W.H., Lin, C.H., & Chen, W.C.(2008). Biomechanics effects of Kinesio Taping for persons with patellofemoral pain syndrome during stair climbing. 4th Kuala Lumpur International Conference on Biomedical Engineering 2008 IFMBE Proceedings, Volume 21, Part 3, 395-397.

Delahunt, E., McGrath, A., Doran, N., & Coughlan, G.F. (2010). Effect of taping on actual and perceived dynamic postural stability in persons with chronic ankle instability. *Archives of Physical Medicine and Rehabilitation*, 91(9):1383-1389.

Hughes, T., & Rochester, P.(2008). The effects of proprioceptive exercise and taping on proprioception in subjects with functional ankle instability: a review of the literature. *Physical Therapy in Sport*. 9(3):136-147.

Hsu, Y.H., Chen, W.Y., Lin, H.C., Wang, W.T.J., & Shih, Y.F.(2009). The effects of taping on scapular kinematics and muscle performance in baseball players with shoulder impingement syndrome. *Journal of Electromyographic and Kinesiology*, 19:1092–1099.

Kase, K., Wallis, J., & Kase, T.(2003). *Clinical Therapeutic Applications of the KINESIO Taping Method*. Tokyo, Japan: Kinesio Taping Association. Ken Ikai Co. Ltd.

Lin, J.J., Hung, C.J., & Yang, P.L.(2011). The effects of scapular taping on electromyographic muscle activity and proprioception feedback in healthy shoulders. *Journal of Orthopedics Research*, 29: 53-57.

Liou, G.C., Tsai, C.T., Chang, H.Y., & Chin, M.Y.(2011). The Effect of Kinesio Taping on Functional and Physical Ability for Collegiate Badminton Players. 2011 ICHPER·SD Asia Congress. January 20-23, 2011; Taipei, Taiwan: 97.

Merino, R., Mayorga, D., Fernández, E., & Torres-Luque, G.(2010). Effect of Kinesio taping on hip and lower trunk range of motion in triathletes: a pilot study. *Journal of Sport and Healthy Research*, 2: 109-118.

Paoloni, M., Bernetti, A., Fratocchi, G., Mangone, M., Parrinello, L., & Cooper, M.D.D.,et al. (2011). Kinesio taping applied to lumbar muscles influences clinical and electromyographic characteristics in chronic low back pain patients. *European Journal of Physical and Rehabilitation Medicine*, 47: 1-8. Slupik, A., Dwornik, M., Bialoszewski, D., & Zych, E. (2007). Effect of Kinesio Taping on bioelectrical activity of vastus medialis muscle. Preliminary report. [Abstract] *Ortopedia, traumatologia, rehabilitacja*, 9: 644-651.

Verhagen, E.A., van der Beek, A.J., & van Mechelen, W.(2001). The effect of tape, braces and shoes on ankle range of motion. *Sports Medicine*, 31(9):667-677

Williams, S., Whatman, C., Hume, P.A., & Sheerin, K.(2012). Kinesio taping in treatment and prevention of sports injuries: a meta-analysis of the evidence for its effectiveness. *Sports Medicine*, 42(2):153-164.

Yoshida, A., & Kahanov, L.(2007). The effect of kinesio taping on lower trunk range of motions. *Research in Sports Medicine*, 15: 103-112.