Lifestyle interventions for type 2 diabetes management among migrants and ethnic minorities living in industrialized countries: a systematic

Lal Rawal ,^{1,2,3,4} Berhe W Sahle ,^{5,6,7} Ben J Smith,⁸ Kie Kanda,⁹ Ebenezer Owusu-Addo,¹⁰ Andre M N Renzaho^{3,11}

review and meta-analyses

To cite: Rawal L, Sahle BW, Smith BJ, et al. Lifestyle interventions for type 2 diabetes management among migrants and ethnic minorities living in industrialized countries: a systematic review and meta-analyses. BMJ Open Diab Res Care 2021;9:e001924. doi:10.1136/ bmjdrc-2020-001924

 Supplemental material is published online only. To view, please visit the journal online (http://dx.doi.org/10.1136/ bmjdrc-2020-001924).

Received 28 September 2020 Revised 6 February 2021 Accepted 8 March 2021



C Author(s) (or their employer(s)) 2021. Re-use permitted under CC BY-NC. No commercial re-use. See rights and permissions. Published by BMJ.

For numbered affiliations see end of article.

Correspondence to Dr Lal Rawal:

dr.lalrawal@gmail.com

ABSTRACT

The objective of this systematic review was to determine the effectiveness of lifestyle interventions to improve the management of type 2 diabetes mellitus (T2DM) among migrants and ethnic minorities. Major searched databases included MEDLINE (via PubMed), EMBASE (via Ovid) and CINAHL. The selection of studies and data extraction followed the Preferred Reporting Items for Systematic Reviews and Meta-Analyses guidelines. In the meta-analysis, significant heterogeneity was detected among the studies ($l^2 > 50\%$), and hence a random effects model was used. Subgroup analyses were performed to compare the effect of lifestyle interventions according to intervention approaches (peerled vs community health workers (CHWs)-led). A total of 17 studies were included in this review which used interventions delivered by CHWs or peer supporters or combination of both. The majority of the studies assessed effectiveness of key primary (hemoglobin (HbA1c), lipids, fasting plasma glucose) and secondary outcomes (weight, body mass index, blood pressure, physical activity, alcohol consumption, tobacco smoking, food habits and healthcare utilization). Metaanalyses showed lifestyle interventions were associated with a small but statistically significant reduction in HbA1c level (-0.18%; 95% CI -0.32% to -0.04%, p=0.031). In subgroup analyses, the peer-led interventions showed relatively better HbA1c improvement than CHW-led interventions, but the difference was not statistically significant (p=0.379). Seven studies presented intervention costs, which ranged from US\$131 to US\$461 per participant per year. We conclude that lifestyle interventions using either CHWs or peer supporters or a combination of both have shown modest effectiveness for T2DM management among migrants of different background and origin and ethnic minorities. The evidence base is promising in terms of developing culturally appropriate, clinically sound and cost-effective intervention approaches to respond to the growing and diverse migrants and ethnic minorities affected by diabetes worldwide.

INTRODUCTION

The number of international migrants reached 272 million in 2019, up from 221 million in 2010.¹ The proportion international migrants worldwide increased from

2.8% in 2000 to 3.5% in 2019, 2 with >50% of them living in just 10 countries.² The reasons for the rising numbers of people migrating from low-income and middle-income countries (LMICs) to high-income or industrialized countries (according to the World Bank classification)³ are multidimensional but can be classified into push (eg, poverty, crimes, wars, etc) and pull (eg, better employment and educational opportunities, access to services, political stability, etc) factors.^{2 4–7} On arriving in their host countries, international migrants experience lifestyle changes, which over time predispose them to an increased risk of non-communicable diseases (NCDs) such as type 2 diabetes mellitus (T2DM).⁴

Review

While T2DM has emerged to become one of the leading causes of mortality worldwide,⁵⁶ it remains unequally distributed between and within nations. Migrants from LMICs residing in high-income countries are disproportionately affected by T2DM, but the risk varies among ethnic groups.^{4 7-9} A meta-analyses by Meeks *et al*⁸ found that the risk of developing T2DM among migrants living in Europe (first-generation migrants) was higher than Europeans. Migrants from South Asia had the highest odds of T2DM, followed by those from the Middle East and North Africa, sub-Saharan Africa, the Western Pacific and South and Central America.⁸ Similarly, past studies have reported that the prevalence of diabetes was higher among migrants compared with the host population.^{9–11}

It has been reported that migrants and ethnic minorities suffer disproportionately from diabetes-related complications¹² including higher rates of avoidable hospital admissions.¹³ In the Southall and Brent Revisited study, undertaken in the UK, those originating from South Asia were found to have increased prevalence of both diabetes¹³ and cardiovascular diseases compared with white Europeans.¹⁴ Evidence shows that T2DM does not impact all population groups equally as there exists important differences relating to age, sex, ethnicity and family background.¹⁵ Socially disadvantaged groups, including migrants and ethnic minorities, are more likely to be exposed to obesogenic environments and experience more vulnerable lifestyle such as unhealthy eating, physical inactivity, tobacco smoking and excessive alcohol consumption.^{16–18}

Despite migration-related and ethnic minorities-related inequalities and inequities in the burden of T2DM,^{8 9} there is limited evidence of what works in these subpopulations in terms of T2DM prevention and management. Furthermore, migrants and ethnic minority populations remain under-represented in these interventions.¹² Most of T2DM interventions in high-income countries focus on highly accessible subpopulations and tend to include migrants and ethnic minorities with high levels of English proficiency or the host country's official language.⁴ These studies show that lifestyle interventions which focuses on improving healthy eating habits, physical activity, smoking cessation, reducing harmful use of alcohol, social and cultural support and tailored in local language can be effective in preventing the development of T2DM and associated complications.^{19 20} Given the global call in the Sustainable Development Goals $(SDGs)^{21}$ to curb the problem of NCDs and enhance healthy quality of life, there is a critical need for interventions that engage migrants and ethnic minorities to bridge migration-related inequalities in T2DM, and to address their elevated risk of the complications associated with this chronic disease.²² This systematic review addresses this gap by addressing following questions: (1) What types of interventions have been used to improve diabetes health outcomes among migrants and ethnic minorities living in industrialized countries? (2) What is the effectiveness of such interventions in improving clinically important primary outcomes such as hemoglobin (HbA1c), blood glucose levels, lipids and secondary outcomes such as weight, body mass index (BMI), diet, physical activity, tobacco smoking, alcohol consumption? and (3) What is the cost of such diabetes interventions?

METHODS

The selection of studies and data extraction followed the Preferred Reporting Items for Systematic Reviews and Meta-Analyses guidelines.²³ The protocol of this review was registered in the Prospective Register of Systematic Reviews (PROSPERO, registration #CRD42020114770).

Search strategy and study selection

Articles were identified through a systematic literature search from the MEDLINE (via PubMed), EMBASE (via Ovid), CINAHL and PsychINFO databases between January 2000 and August 2019. The search terms were developed by a study team member (LR) in close consultation with an experienced medical librarian based on Medical Subject Headings (MeSH) terms with input from the author/s (AMNR). Subsequently, the PubMed search terms were adapted to EMBASE and CINAHL criteria. Further manual searching for additional articles was done using relevant databases including the Cochrane Central Register of Controlled Trials Register, Proquest dissertation, Agency for Health Care Research and Quality and Google Scholar. The search terms were mapped to MeSH terms/subject headings and used with keyword searches. The key terms for searching migrants and those with low socioeconomic status included: ("migrant population" OR "migrants") ("low socio-economic status" OR "ethnic minorities" OR "poor" OR "poverty" OR "disadvantaged" OR "underprivileged" OR "vulnerable") with filters to "Clinical Trial", "Randomized controlled trials"; Publication date from January 1, 2000 to August 31, 2019 and the studies conducted among humans). For diabetes, the MeSH term included: "Diabetes Mellitus Type 2" OR "Glucose Intolerance" OR "Diabetes prevention" OR "Diabetes Complications". The search strategy employed for Medline is attached as online supplemental appendix 1.

The titles and abstracts of the articles retrieved were screened by LR to exclude articles that did not meet our inclusion criteria. LR further reviewed the full text of the remaining articles and selected eligible full-text articles, which was checked by BWS. Discrepancies were resolved by consensus with BJS and AMNR. References for each of the studies were screened for potential studies missed out in the search.

Inclusion and exclusion criteria

Studies were included if: (1) they were lifestyle or behavioural intervention studies undertaken to improve management of T2DM among migrants and ethnic minorities residing in host industrialized countries; (2) management of T2DM was undertaken using nonpharmacological interventions and (3) they reported diabetes primary outcome HbA1c. The international migrants were defined according to the United Nations^{2 24 25} and WHO²⁶ classifications as those individuals who have crossed their state boundaries and have been staying in the host countries for various reasons.² ²⁴ ²⁵ This includes temporary labour migrants; irregular, illegal or undocumented migrants; highly skilled and business migrants; refugees; asylum seekers; those experiencing forced migration; migrants uniting with their families; return migrants and long-term, lowskilled migrants.

All forms of intervention studies were included regardless of the setting (community or health facility based). Studies were excluded if: (1) published in languages other than English or (2) were reported in reviews, qualitative studies, editorials, abstracts, theses, books, case reports and letters to the editor. If publications presented data from the same study, only the publication with the largest sample size, which measured the T2DM or its components, was included.

Quality assessment of the studies

The quality of the studies included in the review was assessed using the 'quality assessment tools for intervention studies' as recommended by the National Collaborating Centre for Methods and Tools.^{27 28} The assessment covered selection bias, study design, confounders, blinding, data collection methods, intervention integrity, method of analysis, withdrawals and dropouts. For each section, a methodological rating of strong, moderate or weak was given, which led to an overall study rating. The results of the quality assessment were used as part of the criteria in rating the quality of evidence. LR reviewed the full-text articles for quality assessment, which was checked by BWS. Discrepancies in terms of quality assessment were resolved by consensus with BWS and AMNR.

Data extraction and synthesis

Relevant data from each of the selected studies were extracted using an Excel spreadsheet for this review. These data included: first author; study title; country of study; sample size; sociodemographic characteristics of participants; study design; random allocation; follow-up; intervention methodology and persons involved in implementing the intervention; an assessment of the quality of evidence and intervention outcomes (primary and secondary outcomes). Where more than one paper was published reporting outcomes from the same study, these were cross-checked to determine the presence of additional relevant information.

Data analyses and heterogeneity of studies

We undertook meta-analyses of those studies providing the data on mean changes of HbA1c levels among both intervention and control groups and both at baseline and at follow-up. Seven studies provided these data and were included in the meta-regression analyses. Data were analyzed to measure the pooled mean difference of HbA1c levels among the migrants and ethnic minorities who received lifestyle interventions compared with the usual care groups. Subgroup analyses were performed to compare the effect of lifestyle interventions according to intervention approaches (peer-led vs CHW-led). We assessed heterogeneity using the I² statistic and a random effects model was used due to the heterogeneity of the studies $(I^2 > 50\%)^{29}$ that may have resulted because of the differences in sample size, study design, intervention design and outcome measures. Publication bias was assessed using Begg's adjusted rank correlation test, Egger's regression asymmetry test, and visual inspection of funnel plots.³⁰

RESULTS

Identification of studies

The search of different databases yielded 4367 studies. A total of 1892 non-duplicated publications were screened.

The titles and abstracts were screened for 188 studies and after removing reviews, duplicate studies, noninterventional lifestyle studies and studies in native rather than migrant and ethnic minority populations, 47 studies met full-text review criteria. The full-text manuscripts were reviewed and further assessed for eligibility and finally, 17 studies met inclusion criteria and were included in this review. Seven studies which provided required data were included in the meta-analyses (figure 1).

Participants characteristics and study designs

The characteristics of the studies included in this review are summarised in online supplemental table 1. The studies were conducted in the USA (n=13, 76.5%),³¹⁻⁴³ the UK (n=2),^{44 45} Spain (n=1)⁴⁶ and the Netherlands (n=1).⁴⁷ Eight studies were conducted among migrants of European, Caucasian, American, Mexican or Middle East background,^{31-35 40 41 46} five among those of black and African backgrounds^{36-39 42} and four^{43-45 47} among South Asian migrants. Altogether, there were 5018 total participants with T2DM included in these studies. The total participants in each intervention ranged from 77⁴² to 868,⁴⁵ with mean age of the participants ranged from 49.6⁴¹ to 60 years.⁴² The majority of the studies were randomized controlled trials (14/17), while three used prospective randomized, repeated measures⁴⁰ and experimental pre-test-post-test designs.^{35 41}

Intervention characteristics and outcome measures

The majority of the interventions were delivered by either trained community health workers (CHWs)^{34-38 40 41 43-47} or by peer supporters/leaders.^{31–33 39 42} The World Health Organization Study Group in 1989 defined CHWs as members of communities who are supported by the health system but not necessarily a part of its organization, and have shorter training than professional workers.⁴⁸ Dennis defined peer supporters as 'a person who has experiential knowledge of a specific behaviour or stressor and similar characteristics as the target population'.⁴⁹ The intervention duration ranged from 3 weeks (one study) to 6 months (five studies) and 10-12 months (nine studies). All studies assessed primary outcomes, such as HbA1c or fasting plasma glucose, as well as the secondary outcomes such as weight, BMI, physical activity level, tobacco smoking, alcohol consumption, food habit and healthcare utilization. Altogether, 11 studies reported use of insulin medication for T2DM treatment at baseline, which ranged from 5.8% in study by Brown et al^{41} to 71.5% by Long *et al.*⁴²

Peer support interventions

Most interventions were based on the chronic disease self-management approach. Lorig *et al* implemented a 6-week diabetes self-management program delivered by peer leaders, where participants received a 2.5-hour weekly program, followed by an automated telephone call.³¹ Participants were given the option of listening to 90 min vignettes about various aspects of diabetes, and

Epidemiology/Health services research

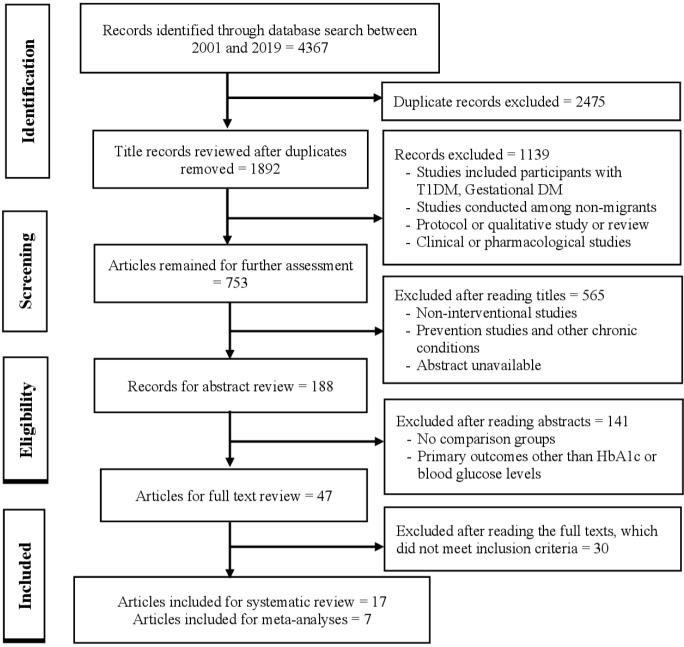


Figure 1 Systematic review flow diagram. DM, diabetes mellitus; HbA1c, hemoglobin A1c; T1DM, type 1 diabetes mellitus.

each of 15 vignettes was offered twice over 15 months.³¹ Safford *et al* paired the participants with peer coaches and were provided with diabetes self-management education, followed by telephone calls by coaches on a weekly basis for the first 8 weeks, then monthly for a total of 10 months. Thom *et al*³³ tested a 6-month intervention in which peer coaches helped patients to design action plans and provided regular support (via phone calls and face-to-face meeting). Similarly, Lujan *et al*³⁴ and Long *et al*⁴² also used peer coaches using both face-to-face and telephone calls.

CHWs-led interventions

Philis-Tsimikas *et al*^{β 2} tested an intervention delivered by a combination of CHWs and peer educators over 6 months.

The intervention participants attended 8-weekly 2-hour diabetes self-management classes run by the CHWs along with subsequent monthly support groups led by a trained peer educator. In a study by Islam *et al*,⁴³ trained CHWs provided five 2-hour monthly group educational sessions and two one-on-one visits lasting ~90 min each. The intervention contents were culturally and linguistically adapted for Bangladeshi community members. Middelkoop *et al* implemented CHW-led (nursing staff and a dietician) education sessions over a period of 3 months (three visits at least), followed by subsequent monthly support.⁴⁷ In an intervention by Culica *et al*,³⁵ patients were provided with three 60 min individual education sessions, followed by 60 min quarterly assessment and case management visits

by bilingual CHWs, over a 12-month period. Frosch *et al*^{p7} implemented 6-month intervention package consisting of a short video on lifestyle change, a workbook and five sessions of telephone coaching by a trained diabetes nurse. Lima *et al*⁴⁶ engaged general practitioners (GPs) to undertake diabetes management assessment, and to provide advice, counseling and clinical care to participants over 12 months.⁴⁶ Studies by Kangovi *et al*⁴⁰ and Brown *et al*⁴⁰ also used CHWs to facilitate discussion and lifestyle interventions over 6 and 12 months, respectively.

Combination of CHWs and peer support

Keyserling *et al*⁸⁸ used both the CHWs and peer leaders and the intervention lasted for 12 months. In a study by Brown *et al*,⁴¹ the participants in the 'compressed' group received 8 weekly 2-hour educational sessions followed by support sessions held at 3, 6 and 12 months, whereas the participants in the extended group received a series of 12 weekly 2-hour sessions on diabetes self-management, followed by 14 2-hour support group sessions.⁴¹ The studies by O'Hare *et al*¹⁴ and Bellary *et al*¹⁵ used trained multilingual workers and diabetes specialist nurse.

Risk of bias of the included studies

The overall quality of the studies was determined as moderate for 14 studies and weak for 3 (online supplemental table 2). The quality of the recruitment of participants in ensuring representative samples of the target populations was determined as moderate in seven studies and weak in the remaining studies. Two studies specified a sampling frame for recruitment of participants, ^{33 37} with another 15 studies relying on referrals from GPs, engagement with community health clinics or by advertisement. The study design was assessed strong for one RCT,³⁹ moderate for 14 RCTs^{31-34 36-38 40 41 43-47} and weak for two studies. ^{35 42} Because of the nature of the studies, which require lifestyle interventions for patients with T2DM, the intervention was not blinded in any of the studies, but three studies mentioned that the persons involved in assessing outcomes were blinded. ^{31 32 39}

The quality of data collection methods was determined as strong in one study,³¹ weak in three studies^{32 42 46} and moderate in the remainder. All studies described the procedures for collecting both the primary and secondary outcomes and mentioned that they used validated measurement tools. All studies used accredited laboratories for measuring HbA1c and lipids. Four studies were classified as strong which provided details for withdrawal and dropout of participants,^{31 32 37 38} 10 as moderate^{33 35 39-45 47} and 2 as weak.^{34 36}

In terms of intervention integrity, two studies were considered as strong^{31 38} and the remainder as moderate. The studies rated as strong provided details including intervention development, the theoretical basis, intervention frequency, compliance and the methods of providing follow-up contacts for participants.^{31 38} Those studies rated as moderate described what was delivered for both the interventions and the control arms and the

duration of the intervention and follow-up.^{32–37 39–41 43–47} No studies provided information about the fidelity and consistency of the lifestyle interventions delivered to participants or reported on possible contamination by lifestyle interventions which were not related to the study.

Assessment of quality in terms of analysis and adjustment of confounders was determined as strong in four studies, ³³ ³⁷ ³⁹ ⁴¹ ⁴⁴ ⁴⁵ weak in four studies ³² ³⁴ ³⁸ ⁴² and as moderate in the remainder.^{31 35 36 40 43 46 47} Three studies used intention-to-treat (ITT) analyses and adhered to the Consolidated Standards of Reporting Trials guidelines.^{33 37 41} Two studies used complete cases only with no imputed data for those lost to follow-up.^{33 37} The studies rated as moderate on this criteria provided basic information about assessment of relative effect sizes, but no further details such as adjustment for confounding, use of ITT and other steps in analyses.^{32 34 38 40 43 47} The quality of data analyses was determined as strong in 6 studies^{31 33 36 38 39 41} moderate in 10 studies^{32 34 35 37 40 43-47} and weak in 1 study.⁴² Studies used one-way analysis of covariance (ANCOVA) and two-way ANCOVA to examine differences between the groups at follow-up.^{31 36 38 40 41} Studies used generalized additive mixed models,³⁹ and a linear mixed model and logistic regression.³³ Other studies used paired t-tests, whereas one study provided no details about the statistical tests used.³⁴ See online supplemental table 2 file for details.

Meta-analyses findings

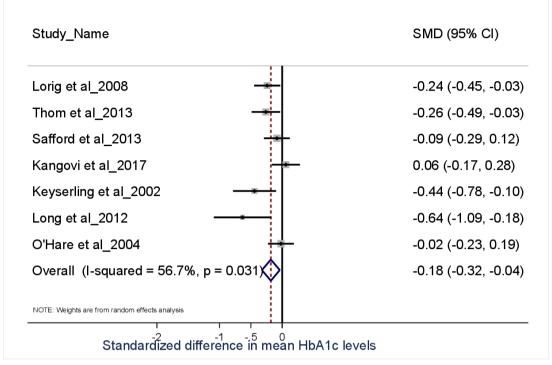
Seven studies that provided data on mean change in HbA1c levels were included in the meta-regression analyses. Findings show lifestyle interventions delivered among the migrant and ethnic minorities adults with diabetes are associated with a small but statistically significant reduction in HbA1c level of -0.18% (95% CI -0.32% to -0.04%, p=0.031) (figure 2). In subgroup analyses (figure 3), the peer-led interventions showed relatively better outcomes in terms of HbA1c reduction compared with CHW-led interventions (-0.24%, 95% CI -0.40% to -0.08%, p=0.177 vs -0.18%, 95% CI -0.32% to -0.04%, p=0.031), but the difference was not statistically significant (p=0.379). Because of a small number of studies included in meta-analyses (seven studies), we were unable to perform analyses for secondary outcome measures such as BMI. In the efforts of obtaining necessary data (mean and SD of HbA1c changes at follow-up) required for meta-analyses, we communicated personally with the corresponding authors of the studies, however we were unable to obtain such data.

Intervention effectiveness

The findings concerning the effectiveness of different intervention approaches are described below.

Peer support interventions

Most of the peer support interventions showed modest levels of effectiveness on clinical and behavioural outcomes including HbA1c, lipids level, BMI, health





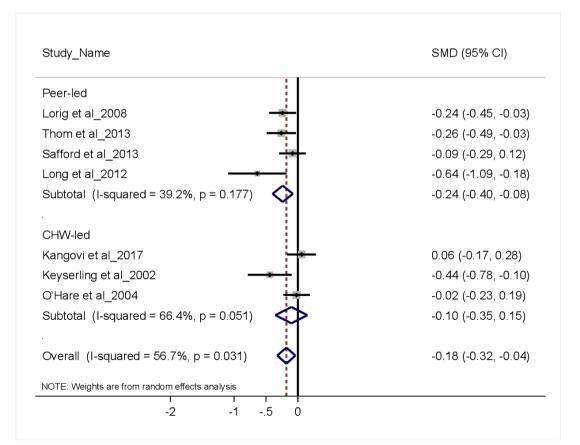


Figure 3 Subgroup analyses accessing the effect of lifestyle interventions by peer support and community health workers (CHW)-led interventions.

6

distress level, self-reported health outcomes, etc. Lorig et $al^{\beta 1}$ reported intervention participants improved HbA1c levels by 0.41% vs 0.05% in control participants, after 6 months. Furthermore, the intervention participants improved HbA1c levels of 0.32% at 18 months and the changes were statistically significant (p=0.030).³¹ The intervention also improved secondary health outcomes including health distress levels, selfreported health status and symptoms of hypoglycemia and hyperglycemia.³¹ Thom *et al* reported that participants who received peer coaching reduced mean levels of HbA1c from 10.14% at baseline to 8.98% at 6 months follow-up, compared with the usual care participants (baseline 9.84%, follow-up 9.55%).³³ Safford *et al*³⁹ reported that there was almost no reduction of HbA1c levels from baseline (HbA1c levels 8.0% vs 7.9%) to the 10 months follow-up in both the intervention (changes HbA1 -0.004) and control participants (HbA1c 0.070), however, the intervention was promising in improving secondary outcomes such as diabetes distress scores.³⁹ A study in the USA which used bilingual peer leaders (known as 'Promotoras') found significant improvement in HbA1c levels from 8.21% at baseline to 7.76% at 6-month follow-up in the intervention arm compared with increment in HbA1c levels from 7.71% to 8.01% among the usual care participants.³⁴

CHWs and primary care interventions

The interventions that used either CHWs or nurse practitioners also showed overall improvement in both primary and secondary outcomes. For example, Culica et $al^{\beta 5}$ reported that patients who made all recommended health clinic visits in their study had HbA1c levels reduced from 8.14% at baseline to 7.00% at 12 months follow-up, compared with those patients who had partial health clinic visits. Two studies conducted among mostly African-American samples using CHWs found improvements in HbA1c levels.^{36 37} Intervention participants improved HbA1c level from 8.7% at baseline to 8.3% at 6-month follow-up compared with almost no changes in the usual care arm.³⁶ Frosch *et al*^{δ^7} reported that the intervention participants reduced HbA1c levels from 9.4% at baseline to 8.9% at 6-month follow-up and the usual care participants from 9.8% to 9.2%. Two studies which used multilingual link workers and diabetes nurse in the UK among South Asian migrants achieved moderate improvement in clinical and behavioral outcomes among the intervention patients compared with the controls.^{44 45} Islam *et al*⁴³ using trained CHWs found intervention effectiveness in improving patientcentered outcomes (knowledge, physical activity and diet, etc) among Bangladeshi migrants with T2DM living in the USA. Lima et al,⁴⁶ using general practices to provide diabetes self-management education found improvement of HbA1c levels from 8.89% at baseline to 8.19% at follow-up in intervention participants and usual care participants from 8.93% to 8.28%.

Combined peer support, CHW and telephone support interventions

Overall, the lifestyle interventions that used a combination of CHWs and peer supporters showed effectiveness in terms of improving both clinical and behavioural outcomes. Tsimikas et al³² reported significant improvement in HbA1c levels in the intervention arm at both 4-month and 10-month follow-ups compared with the usual care participants. At 4 months, the intervention participants reduced HbA1c levels from 10.5% at baseline to 9.0% and the reductions remained almost unchanged at the 10 months follow-up. The usual care participants also improved HbA1c levels from 10.3%, at baseline to 9.1%, at 4 months, however this increased to 9.7%, at 10 months. This intervention also improved other secondary outcomes including BP, BMI and body weight. Brown *et al*⁴¹ reported that HbA1c levels among the intervention participants reduced by 1.4% below the mean of the usual care participants; however, the mean level of HbA1c was still >10.0%.⁴⁰ Another study by Brown *et al*⁴¹ found that extended interventions were equally effective in improving both primary and secondary outcomes among Mexican American adults with T2DM. These include HbA1c, fasting plasma glucose and knowledge about diabetes. However, Keyserling *et al*^{88} found almost no changes in HbA1c levels in both the intervention and control participants. See online supplemental table 3 file for details.

Cost-effectiveness of the interventions

Most of the studies included in this review did not assess cost-effectiveness of the interventions or undertake costbenefit analyses. Only five studies reported cost-related information. Lorig *et al*^{δ 1} reported that the direct costs of the Spanish diabetes self-management program implemented over a 18-month period were approximately US\$250 per participant over 18 months. The community-based diabetes education program by Culica et $al^{\beta 5 50}$ reported that the cost per patient was US\$461, which included the CHW salary, glucose monitors and testing strips, but excluded medication expenses. The glucose monitors and testing strips were the largest items of expenditure. A study by Brown *et al*⁴¹ estimated the general cost of an intervention that included health personnel and foods necessary for meal preparation.⁴⁰ The cost of per person was estimated at US\$384 for 12 months. In another study, Brown *et al*⁴¹ estimated the cost for compressed and extended versions of lifestyle interventions, reporting that the total cost per person for the former was US\$131, whereas for the latter it was US\$384 per person. These figures include cost of educational sessions, support group sessions and foods provided during the sessions. A study O'Hare *et al*⁴⁴ conducted among South Asian migrants reported the cost of intervention per patient as GB£264 per year and staff cost GB£365 per patient with diabetes per year. Another study by Bellary *et al*⁴⁵ implemented for a long term reported a cost of intervention per patient of GB£434 (GB£406 net service and GB£28 net prescribing costs) for the duration of 2 years. This study also reported the incremental costeffectiveness ratio to GB£28 933 per quality-adjusted life year gained.

DISCUSSION

In this review, we have presented a synthesis of evidence concerning interventions to support the management of diabetes using non-pharmacological, lifestyle change approaches among migrants and ethnic minorities residing in industrialized countries. The migrants and ethnic minorities were part of the interventions in this review included Hispanic population, African-Americans, Latinos-Americans, South Asians and Caucasians and Romanies. This systematic review found that lifestyle interventions delivered by CHWs or peer supporters (or a combination of these) can improve diabetes selfmanagement among these priority subgroups, shown by modest effects on clinical and behavioural outcomes. We did not observe comparable difference in terms of intervention effectiveness among and between the subgroups who received either peer support or CHW-led or combination of these interventions. The evidence examined in this review suggests that lifestyle intervention programs delivered by CHWs or local volunteer or peer supporters or those with a bilingual background were effective.

The meta-analyses findings showed lifestyle interventions were moderately effective in reducing HbA1c levels among the migrants and ethnic minorities. These findings are comparable with recent systematic reviews and meta-analyses, which have found that lifestyle interventions using peer support have positive impacts on clinical outcomes such HbA1c levels, as well as diabetes self-management knowledge and practices. Patil et al included 17 studies published between 2000 and 2015 and reported that peer support interventions using lifestyle management approaches were effective in reducing HbA1c levels by 0.24% (95% CI 0.05% to 0.43%).^{51 52} Gatlin *et al*⁵² included seven studies in their review conducted between 2006 and 2016, and found that peer support intervention were effective in reducing HbA1c levels among peer education support groups compared with controls.⁵¹ Heterogeneity in terms of sample sizes, study design, intervention design and outcome measures were reported in both reviews. A systematic review by Rawal et al also reported that the lifestyle interventions implemented in low-resource settings were effective in improving glycemic control and behavioral outcomes.²⁰ Conversely, a recent systematic review by Navodia et al, which included four studies conducted among South Asian migrants residing in industrialized countries reported that the culturally appropriate diabetes self-management programs did not show statistically significant outcomes in reducing HbA1c levels.⁵³

Our review also showed that lifestyle interventions using CHWs were effective in improving both primary and secondary outcomes.^{34 35 37 46} Previous reviews have shown

similar findings.^{19 54–57} Palmas *et al*^{δ^7} in their systematic review showed that the CHW interventions were effective in bringing modest reduction in HbA1c (of 0.21%, 95%) CI 0.11 to 0.32) compared with the usual care patients. The reduction in HbA1c was found to be larger in studies in which participants had higher mean baseline HbA1c levels. Evidence suggests that because CHWs have in-depth knowledge of their community they are able to provide culturally appropriate services to communities that are medically underserved.⁵⁶ However, the roles of CHWs and outcomes achieved can vary greatly, making it difficult to draw conclusions about their overall effectiveness in T2DM interventions. Studies that involved CHWs providing regular telephone support to patients with T2DM have shown positive changes in clinical and behavioral outcomes.^{58 59} These programs have included CHW coaching, peer support as well as the regular telephone calls, implemented in different low-resource settings and reported positive impacts on T2DM selfmanagement. Furthermore, a systematic review by Vas *et al*^{b^4} found that lifestyle interventions were effective in improving diabetes self-management, resulting in reductions in HbA1c, improved diabetes knowledge and selfcare practices. A systematic review by Henderson et al,⁵⁵ which included 16 studies suggested that use of bilingual CHWs in culturally and linguistically diverse communities may promote greater uptake of NCD prevention and management programs.

In our review, we endeavoured to systematically assess the cost-effectiveness of the lifestyle interventions implemented among migrants and ethnic minorities. No study reported cost-effectiveness data. While only a few studies reported cost-related information in their interventions,^{31 35 40 41 50} the evidence suggests that lowering blood sugar levels among those people with diabetes has significant benefits in reducing the healthcare cost.^{60 61}

Limitation

This review focused on assessing the effectiveness of lifestyle interventions for management of T2DM with HbA1c and other biochemical measures as key outcomes but did not include primary prevention interventions. Some primary as well as secondary outcomes to T2DM management such as duration of diabetes, number of patients on oral antidiabetic agents, history of smoking or alcohol, etc are not reported in this review. Another limitation may be bias related to inclusion of studies that were only published in English. While the language, cultural values, background of the participants and access to services/ resources, etc may have significant influence on intervention utilisation and impact, where available, we have therefore reported this information narratively. However, the level of detail provided varies across the included studies and we were unable to quantitatively stratify the findings according to these factors. The generalizability of the findings is also limited as the significant heterogeneity of the study population included in these studies was observed in addition to implementation occurring in a limited number of industrialised countries.

CONCLUSIONS

The global estimates show that the rate of migration, particularly from the LMICs to high-income countries, is increasing substantially. The majority of those from migrant and ethnic minorities backgrounds are likely to develop NCDs in their lifetime. Furthermore, there is substantial evidence that migrants and ethnic minorities suffer additional barriers to optimal care, putting them at even greater risk for costly diseases and associated complications. The evidence presented in this review is encouraging as most of the studies using either CHW, peer supporters or a combination of the both have shown improvements in the management of T2DM. There is great potential for developing culturally and linguistically appropriate, clinically sound and cost-effective interventions to respond to the growing and diverse migrant and ethnic minority populations affected by diabetes worldwide.

Author affiliations

¹School of Health Medical and Applied Sciences, Collage of Science and Sustainability, Central Queensland University—Sydney Campus, Sydney, New South Wales, Australia

- ²Physical Activity Research Group, Appleton Institute, Central Queensland University, Adelaide, South Australia, Australia
- ³Translational Health Research Institute (THRI), Western Sydney University, Sydney, New South Wales, Australia

⁴School of Social Sciences, Western Sydney University, Sydney, New South Wales, Australia

⁵Centre for Mental Health, Melbourne School of Population and Global Health, University of Melbourne, Melbourne, Victoria, Australia

⁶School of Nursing and Midwifery, Deakin University, Geelong, Victoria, Australia
⁷Centre for Quality and Patient Safety Research (QPS), Alfred Health Partnership, Melbourne, Victoria, Australia

⁸Prevention and Health Promotion, The University of Sydney School of Public Health, Sydney, New South Wales, Australia

⁹School of Nursing and Midwifery, Western Sydney University, Liverpool, New South Wales, Australia

¹⁰Bureau of Integrated Rural Development, Kwame Nkrumah University of Science and Technology, Kumasi, Ghana

¹¹School of Medicine, Western Sydney University, Sydney, New South Wales, Australia

Contributors LR, BWS, BJS, KK and AMNR contributed conceptualizing the study, drafting the manuscript and finalization. LR, BWS and AMNR contributed in data search, assessment, analyses and results write up. BJS, KK, EO-A and AMNR thoroughly reviewed the manuscript and contributed substantially for necessary revision. LR, BWS, BJS, KK, EO-A and AMNR finally reviewed the manuscript and prepared for submission.

Funding The authors have not declared a specific grant for this research from any funding agency in the public, commercial or not-for-profit sectors.

Competing interests None declared.

Patient consent for publication Not required.

Provenance and peer review Not commissioned; externally peer reviewed.

Data availability statement Data are available on reasonable request. All data relevant to the study are included in the article or uploaded as supplemental information. Data are available in a public, open access repository.

Supplemental material This content has been supplied by the author(s). It has not been vetted by BMJ Publishing Group Limited (BMJ) and may not have been

peer-reviewed. Any opinions or recommendations discussed are solely those of the author(s) and are not endorsed by BMJ. BMJ disclaims all liability and responsibility arising from any reliance placed on the content. Where the content includes any translated material, BMJ does not warrant the accuracy and reliability of the translations (including but not limited to local regulations, clinical guidelines, terminology, drug names and drug dosages), and is not responsible for any error and/or omissions arising from translation and adaptation or otherwise.

Open access This is an open access article distributed in accordance with the Creative Commons Attribution Non Commercial (CC BY-NC 4.0) license, which permits others to distribute, remix, adapt, build upon this work non-commercially, and license their derivative works on different terms, provided the original work is properly cited, appropriate credit is given, any changes made indicated, and the use is non-commercial. See: http://creativecommons.org/licenses/by-nc/4.0/.

ORCID iDs

Lal Rawal http://orcid.org/0000-0003-1106-0108 Berhe W Sahle http://orcid.org/0000-0003-3243-9176

REFERENCES

- 1 United Nations Department of Economic and Social Affairs Population Division. *Monitoring global population trends*. New York: United Nations, 2020. https://www.un.org/en/development/desa/ population/migration/data/estimates2/estimates19.asp
- 2 United Nations Department of Economic and Social Affairs Population Division. International migration report 2019: highlights (ST/ESA/SER.A/439). New York: United Nations, 2019.
- 3 The World Bank. The world bank classification on countries Washington DC: the world bank, 2020. Available: https:// datahelpdesk.worldbank.org/knowledgebase/articles/378834-howdoes-the-world-bank-classify-countries
- 4 Renzaho AMN. *Globalisation, migration, and health: challenges and opportunities*. London: Imperial College Press, 2016.
- 5 Khan MAB, Hashim MJ, King JK, et al. Epidemiology of type 2 diabetes Global Burden of disease and forecasted trends. J Epidemiol Glob Health 2020;10:107–11.
- 6 International Diabetes Federation. *IDF diabetes atlas, Ninth edition. In: Karuranga S, Malanda B, Saeedi P, et al., eds. 9th ed.* Brussels: IDF, 2019.
- 7 Montesi L, Caletti MT, Marchesini G. Diabetes in migrants and ethnic minorities in a changing world. *World J Diabetes* 2016;7:34–44.
- 8 Meeks KAC, Freitas-Da-Silva D, Adeyemo A, *et al.* Disparities in type 2 diabetes prevalence among ethnic minority groups resident in Europe: a systematic review and meta-analysis. *Intern Emerg Med* 2016;11:327–40.
- 9 Sulaiman N, Albadawi S, Abusnana S, et al. High prevalence of diabetes among migrants in the United Arab Emirates using a crosssectional survey. Sci Rep 2018;8:6862.
- 10 Rana A, de Souza RJ, Kandasamy S, et al. Cardiovascular risk among South Asians living in Canada: a systematic review and meta-analysis. CMAJ Open 2014;2:E183–91.
- 11 Abouzeid M, Philpot B, Janus ED, et al. Type 2 diabetes prevalence varies by socio-economic status within and between migrant groups: analysis and implications for Australia. BMC Public Health 2013;13:252.
- 12 Renzaho A, Polonsky M, Mellor D, *et al.* Addressing migrationrelated social and health inequalities in Australia: call for research funding priorities to recognise the needs of migrant populations. *Aust Health Rev* 2016;40:3–10.
- 13 Eriksen A, Tillin T, O'Connor L, et al. The impact of health behaviours on incident cardiovascular disease in Europeans and South Asians--a prospective analysis in the UK SABRE study. PLoS One 2015;10:e0117364.
- 14 Tillin^T, Hughes AD, Mayet J, *et al*. The relationship between metabolic risk factors and incident cardiovascular disease in Europeans, South Asians, and African Caribbeans: sabre (Southall and Brent revisited) Prospective a prospective population-based study. *J Am Coll Cardiol* 2013;61:1777–86.
- 15 Espelt A, Borrell C, Roskam AJ, et al. Socioeconomic inequalities in diabetes mellitus across Europe at the beginning of the 21st century. *Diabetologia* 2008;51:1971–9.
- 16 Ricci-Cabello I, Ruiz-Pérez I, Olry de Labry-Lima A, et al. Do social inequalities exist in terms of the prevention, diagnosis, treatment, control and monitoring of diabetes? A systematic review. *Health Soc Care Community* 2010;18:572–87.
- 17 Agardh E, Allebeck P, Hallqvist J, et al. Type 2 diabetes incidence and socio-economic position: a systematic review and metaanalysis. Int J Epidemiol 2011;40:804–18.

Epidemiology/Health services research

- 18 Biswas T, Islam MS, Linton N, et al. Socio-Economic inequality of chronic non-communicable diseases in Bangladesh. PLoS One 2016;11:e0167140.
- 19 Martin CA, Gowda U, Smith BJ, Renzaho AMN, *et al.* Systematic review of the effect of lifestyle interventions on the components of the metabolic syndrome in South Asian migrants. *J Immigr Minor Health* 2018;20:231–44.
- 20 Rawal LB, Tapp RJ, Williams ED, et al. Prevention of type 2 diabetes and its complications in developing countries: a review. Int J Behav Med 2012;19:121–33.
- 21 United Nations. *The sustainable development goals report 2017*. New York: Statistics Division, United Nations, 2017.
- 22 Renzaho AMN, Halliday JA, Mellor D, et al. The healthy migrant families initiative: development of a culturally competent obesity prevention intervention for African migrants. BMC Public Health 2015;15:272.
- 23 Moher D, Liberati A, Tetzlaff J, et al. Preferred reporting items for systematic reviews and meta-analyses: the PRISMA statement. PLoS Med 2009;6:e1000097.
- 24 United Nations Department of Economic and Social Affairs Population Division. International migration report 2017: highlights (ST/ESA/SER.A/404). New York: United Nations, 2017.
- 25 United Nations High Commission for Refugees (UNHCR). UNHCR global report 2019. Turin, Italy: UNHCR, 2019. https://www.unhcr. org/globalreport2019/
- 26 World Health Organization. Refugees and migrants health. Geneva: WHO, 2017.
- 27 Thomas BH, Ciliska D, Dobbins M, et al. A process for systematically reviewing the literature: providing the research evidence for public health nursing interventions. *Worldviews Evid Based Nurs* 2004;1:176–84.
- 28 Downs SH, Black N. The feasibility of creating a checklist for the assessment of the methodological quality both of randomised and non-randomised studies of health care interventions. *J Epidemiol Community Health* 1998;52:377–84.
- 29 Egger M, Davey Smith G, Schneider M, et al. Bias in meta-analysis detected by a simple, graphical test. *BMJ* 1997;315:629–34.
- 30 Harbord RM, Higgins JPT. Meta-Regression in Stata. Stata J 2008;8:493–519.
- 31 Lorig K, Ritter PL, Villa F, et al. Spanish diabetes self-management with and without automated telephone reinforcement: two randomized trials. *Diabetes Care* 2008;31:408–14.
- 32 Philis-Tsimikas A, Fortmann A, Lleva-Ocana L, et al. Peer-led diabetes education programs in high-risk Mexican Americans improve glycemic control compared with standard approaches: a project Dulce promotora randomized trial. *Diabetes Care* 2011;34:1926–31.
- 33 Thom DH, Ghorob A, Hessler D, et al. Impact of peer health coaching on glycemic control in low-income patients with diabetes: a randomized controlled trial. Ann Fam Med 2013;11:137–44.
- 34 Lujan J, Ostwald SK, Ortiz M. Promotora diabetes intervention for Mexican Americans. *Diabetes Educ* 2007;33:660–70.
- 35 Culica D, Walton JW, Harker K, et al. Effectiveness of a community health worker as sole diabetes educator: comparison of code with similar culturally appropriate interventions. J Health Care Poor Underserved 2008;19:1076–95.
- 36 Kangovi S, Mitra N, Grande D, et al. Community health worker support for disadvantaged patients with multiple chronic diseases: a randomized clinical trial. Am J Public Health 2017;107:1660–7.
- 37 Frosch DL, Uy V, Ochoa S, et al. Evaluation of a behavior support intervention for patients with poorly controlled diabetes. Arch Intern Med 2011;171:2011–7.
- 38 Keyserling TC, Samuel-Hodge CD, Ammerman AS, et al. A randomized trial of an intervention to improve self-care behaviors of African-American women with type 2 diabetes: impact on physical activity. *Diabetes Care* 2002;25:1576–83.
- 39 Safford MM, Andreae S, Cherrington AL, et al. Peer coaches to improve diabetes outcomes in rural Alabama: a cluster randomized trial. Ann Fam Med 2015;13 Suppl 1:S18–26.
- 40 Brown SA, Garcia AA, Kouzekanani K. Culturally competent diabetes self-management education for Mexican Americans. *The Starr County Border Health Initiative* 2002;25:259–68.

- 41 Brown SA, Blozis SA, Kouzekanani K. Dosage effects of diabetes self-management education for Mexican Americans. *The Starr County Border Health Initiative* 2005;28:527–32.
- 42 Long JA, Jahnle EC, Richardson DM, et al. Peer mentoring and financial incentives to improve glucose control in African American veterans: a randomized trial. *Ann Intern Med* 2012;156:416–24.
- 43 Islam NS, Wyatt LC, Taher MD, et al. A culturally tailored community health worker intervention leads to improvement in patient-centered outcomes for immigrant patients with type 2 diabetes. *Clin Diabetes* 2018;36:100–11.
- 44 O'Hare JP, Raymond NT, Mughal S, et al. Evaluation of delivery of enhanced diabetes care to patients of South Asian ethnicity: the United Kingdom Asian diabetes study (UKADS). *Diabet Med* 2004;21:1357–65.
- 45 Bellary S, O'Hare JP, Raymond NT, et al. Enhanced diabetes care to patients of South Asian ethnic origin (the United Kingdom Asian diabetes study): a cluster randomised controlled trial. *Lancet* 2008;371:1769–76.
- 46 Olry de Labry Lima A, Bermúdez Tamayo C, Pastor Moreno G, et al. Effectiveness of an intervention to improve diabetes selfmanagement on clinical outcomes in patients with low educational level. Gac Sanit 2017;31:40–7.
- 47 Middelkoop BJC, Geelhoed-Duijvestijn P, van der Wal G. Effectiveness of Culture-Specific diabetes care for Surinam South Asian patients in the Hague. *Diabetes Care* 2001;24:1997.
- 48 WHO Study Group on Community Health Workers & World Health Organization. Strengthening the performance of community health workers in primary health care : report of a WHO Study Group [meeting held in Geneva from 2 to 9 December 1987. Geneva: World Health Organization, 1989.
- 49 Dennis C-L. Peer support within a health care context: a concept analysis. Int J Nurs Stud 2003;40:321–32.
- 50 Culica D, Walton JW, Prezio EA. Code: community diabetes education for uninsured Mexican Americans. *Proc* 2007;20:111–7.
- 51 Patil SJ, Ruppar T, Koopman RJ, *et al.* Peer support interventions for adults with diabetes: a meta-analysis of Hemoglobin A_{1c} outcomes. *Ann Fam Med* 2016;14:540–51.
- 52 Gatlin TK, Serafica R, Johnson M. Systematic review of peer education intervention programmes among individuals with type 2 diabetes. J Clin Nurs 2017;26:4212–22.
- 53 Navodia N, Wahoush O, Tang T, et al. Culturally tailored selfmanagement interventions for South Asians with type 2 diabetes: a systematic review. Can J Diabetes 2019;43:445–52.
- 54 Vas A, Devi ES, Vidyasagar S, et al. Effectiveness of selfmanagement programmes in diabetes management: a systematic review. Int J Nurs Pract 2017;23:e12571.
- 55 Henderson S, Kendall E, See L. The effectiveness of culturally appropriate interventions to manage or prevent chronic disease in culturally and linguistically diverse communities: a systematic literature review. *Health Soc Care Community* 2011;19:225–49.
- 56 Shah M, Kaselitz E, Heisler M. The role of community health workers in diabetes: update on current literature. *Curr Diab Rep* 2013;13:163–71.
- 57 Palmas W, March D, Darakjy S, et al. Community health worker interventions to improve glycemic control in people with diabetes: a systematic review and meta-analysis. J Gen Intern Med 2015;30:1004–12.
- 58 Wild SH, Hanley J, Lewis SC. Supported Telemonitoring and glycemic control in people with type 2 diabetes: the Telescot diabetes pragmatic multicenter randomized controlled trial. *PLoS Medicine* 2016;13:1–16.
- 59 Piette JD, Marinec N, Gallegos-Cabriales EC, et al. Spanish-Speaking patients' engagement in interactive voice response (IVR) support calls for chronic disease self-management: data from three countries. J Telemed Telecare 2013;19:89–94.
- 60 Gilmer TP, O'Connor PJ, Rush WA, et al. Predictors of health care costs in adults with diabetes. *Diabetes Care* 2005;28:59–64.
- 61 Wagner EH, Sandhu N, Newton KM, *et al*. Effect of improved glycemic control on health care costs and utilization. *JAMA* 2001;285:182–9.