

Repositório ISCTE-IUL

Deposited in *Repositório ISCTE-IUL*: 2021-09-29

Deposited version: Accepted Version

Peer-review status of attached file:

Peer-reviewed

Citation for published item:

Farinha, J. (2016). A demonstration of compilability for UML template instances. In Hammoudi, S., Pires, L. F., Selic, B., and Desfray, P. (Ed.), Proceedings of the 4th International Conference on Model-Driven Engineering and Software Development - MODELSWARD. (pp. 397-404). Roma: SciTePress.

Further information on publisher's website:

10.5220/0005808503970404

Publisher's copyright statement:

This is the peer reviewed version of the following article: Farinha, J. (2016). A demonstration of compilability for UML template instances. In Hammoudi, S., Pires, L. F., Selic, B., and Desfray, P. (Ed.), Proceedings of the 4th International Conference on Model-Driven Engineering and Software Development - MODELSWARD. (pp. 397-404). Roma: SciTePress., which has been published in final form at https://dx.doi.org/10.5220/0005808503970404. This article may be used for non-commercial purposes in accordance with the Publisher's Terms and Conditions for self-archiving.

Use policy

Creative Commons CC BY 4.0 The full-text may be used and/or reproduced, and given to third parties in any format or medium, without prior permission or charge, for personal research or study, educational, or not-for-profit purposes provided that:

- a full bibliographic reference is made to the original source
- a link is made to the metadata record in the Repository
- the full-text is not changed in any way

The full-text must not be sold in any format or medium without the formal permission of the copyright holders.

A Demonstration of Compilability for UML Template Instances

José Farinha

ISTAR, ISCTE-IUL, Av. Forças Armadas, Lisbon, Portugal jose.farinha@iscte.pt

Keywords: UML, Templates, Verification, Compilability, Activities.

Abstract: Because of the thin set of well-formedness rules associated to Templates in UML, ill-formed elements may result from bindings to templates. Although such ill-formedness is generally detected by some UML validation rule, the problem is poorly reported because it is not normally imputed to the binding. Typically, such problems are detected as non-compilable code in the template instances. A set of well-formedness rules, additional to those of the standard UML, was proposed as a way to ensure the compilability of instances and prevent this problem from occurring. Such set of constraints was proposed in a previous paper and named *Functional Conformance*, but a demonstration of its effectiveness was not yet provided. Such a demonstration is outlined in the current paper. Carrying out the demonstration revealed the need for two more rules than those previously envisioned for *Functional Conformance*.

1 INTRODUCTION

An UML template is a model element embodying a patterned solution that can be instantiated to solve a recurring problem. A template is instantiated in a model by binding an element of that model to the template. In order to have a template instance contextualized to the target model, templates are defined as parameterised elements. A template parameter marks an element participating in the template's definition to tell that it must be substituted by an element of the target model. Only when all of the template's parameters are substituted, it becomes an actual, fully integrated solution in the target model.

Aiming at ensuring that elements bound to templates are well-formed, UML enforces a set of constraints to parameter substitutions. One such constraint imposes that a substitute element must be of the same kind (Class, Attribute, Operation, etc.) as the parametered element. Another constraint enforces that if a parameter marks a typed element, this element and its substitute have conforming types.

Yet, the set of validations falls short in guaranteeing the well-formedness of template instances. For instance, UML allows an operation Op1 be substituted by an operation Op2 whose signature is not compatible with the former's. If so, every call to Op1 in the template's code will be reproduced in the bound element as a call to Op2 with an unaligned set of arguments, an ill-formed call.

Even though the problem was caused by a bad substitution, it is reported on the operation call, without any back tracking to the source of the problem being recommended by UML (as of version 2.5 (OMG 2015)). There are far more other such scenarios of inadequate substitutions going unnoticed by UML templates and causing incidental errors inside template instances, mainly in the body of the operations. This causes bad error reporting and is a consequence of the scarce set of the validation rules for UML templates.

In (Farinha & Ramos 2015) a set of additional rules was proposed for UML template as a way to overcome the aforementioned problem. Such rules implemented a concept named *Functional Conformance (FC)*. With FC enforcement, improper substitutions of template parameters would be immediately signalled and reported, providing accurate error reporting. Since (Farinha & Ramos 2015) provides only an intuitive perspective on the solution, a formal proof of the effectiveness of it is required.

This paper outlines how such a proof is achieved. One that demonstrates that the enforcement of FC ensures that operations' code resulting from a template binding will compile successfully, if the corresponding code in the template also compiles. E.g., the ill-formed operation call mentioned above would not be allowed by FC. Due to space restrictions, the actual demonstration could not be provided in this paper. The interested reader may refer to (Farinha 2015). In such demonstration, the well-formedness of methods is verified assuming that these are represented as UML Activity Diagrams. It is also assumed that methods are purely built with UML constructs that also exist in the most common OOP languages, i.e., Java, C# and C++.

The process of building the proof was useful to uncover the need for two more well-formedness constraints than those suggested by the empirical experimentation that lead to (Farinha & Ramos 2015). This reinforced the importance of developing formal demonstrations. The two additional constraints are related to the preservation of subtyping relationships and of the abstract/nonabstract nature of classifiers (i.e., classes, associations, use cases, etc.) when mapping from a template to its instances.

The structure of the paper is as follows: §2 presents some core concepts of UML templates and introduces the terminology and symbology used in this paper; §3 briefly presents FC; §4 outlines the demonstration strategy; §5 presents related work; and §6 draws some conclusions and foresees further steps towards FC as a sound concept.

2 CONCEPTS, TERMINOLOGY AND SYMBOLOGY

This paper uses the term "*space* of an element" to refer to the model fragment that is composed of that element and all the elements directly used by it. The set of model elements composed of a template and all of the elements directly used (referenced) by it is called that *template's space*. The term "*template space*" is used for a general, non-specific template. Similarly, the term "target space" is used to denote the model fragment composed of an instance of a template and all the elements used by that instance.

Some of the elements in a template's space will be marked as parameters of the template. Others will be used ordinarily by the template, without been specified as parameters.

When binding to the template – i.e., instantiating the template – the elements marked as parameters will be replaced by elements in the target space. This means that the instance of the template – termed the *bound* element – will use those elements of the target space instead of the ones of the template space. The concept in UML representing this replacements in the context of a binding is termed *Substitution*. It is said that an element in the target space *substitutes* an element in the template space. In a binding, the *Projection* of an element E of the template space is the element of the target space that corresponds to E in the context of that binding. I.e., the projection of E is one of the following:

- the actual substitute of E if E is substituted;
- a replica (or reproduction) of *E*, if *E* is a member of the template that is not substituted;
- *E* itself, if *E* is not substituted nor a template's member (*E* is simply used by the template and, therefore, will be used by the bound element as well).

In this paper, an identifier with a "", e.g. E^{T} , represents an element in a template space. An identifier with a "", e.g. E^{\odot} , represents an element in a target space. E° is the projection of E^{T} .

3 FUNCTIONAL CONFORMANCE

Functional Conformance (FC) is a term that was introduced in (Farinha & Ramos 2015) aiming to denote the equivalence between two model elements, from a third-party, client perspective. It is a directed relationship between two elements e_1 and e_2 , herein represented in formulas as 'FC (e_1, e_2)', meaning that the first element may be replaced by the second in a model without compromising the consistency of that model. In (Farinha & Ramos 2015) and in the current paper, the concept is applied to the instantiation of UML templates, being proposed as a set of well-formedness constraints that should rule every template parameter substitution. *FC* is defined as a set of criteria, presented next.

Type conformance

Type Conformance states that if an element e^{T} in the template space has type T^{T} , then the projection of e^{T} must have the projection of T^{T} as type. This criterion should hold for all the types of e^{T} , i.e., for e^{T} 's direct and indirect types (ascendants of the direct type). It can be announced two-fold:

- (1) If a type T of an element $e^{\mathcal{T}}$ is not substituted, then e^{\emptyset} must have T as type;
- (2) If the type T of an element e^{T} is substituted, then e^{\emptyset} must have T's substitute as type.

UML only enforces (1) (OMG 2015, sec.7.8.18.5).

Subtyping conformance

Subtyping Conformance is intended to preserve every *is-a* relationship from the template to the target spaces, in case any classifier substitution occurs on a generalisation hierarchy. The definition is: if $T^{\mathcal{T}}$ is a subtype of $T_{super}^{\mathcal{T}}$, then $T^{\mathcal{O}}$ must be a subtype of $T_{super}^{\mathcal{O}}$ itself.

Multiplicity conformance

Two elements conform regarding multiplicity if they are both single-valued (multiplicities' upper bound = 1) or both multivalued (multiplicities' upper bound > 1) and, in the latter case, if they are both ordered or both not-ordered.

Contents conformance

Contents Conformance applies only to model elements that are namespaces. In the context of a certain bind, the namespace ns° conforms in contents with ns^{τ} if every member of the ns^{τ} being used by the template is substituted by a member of ns° . If the namespace is a type, its members are properties, operations, or inner types. If it is package, members are packages or classifiers.

Contents Conformance has a corollary, named *Membership Conformance*, which enforces that, if A is substituted by B, members of A must be substituted by members of B.

Signature conformance

Signature Conformance is *Contents Conformance* as applied to operations. It is the criteria that ensures that a substituting operation has a set of parameters compatible with that of the substituted.

Staticity conformance

A static feature may only be substituted by another that is also static, and a non-static by a non-static.

Abstraction conformance

This criterion applies only to parametered elements that are classifiers and is already supported by UML 2.5. It states that a classifier that is not abstract must substituted by another that is also not abstract

Visibility requirement

This requirement states that an element may substitute a template parameter only if that element is visible from the bound element.

4 DEMONSTRATION STRATEGY

4.1 Representing Code by UML Activities

The goal of this demonstration is to show that the code of operations in a class template remains compilable once reproduced in instances of that template. For instance, a class template that keeps a list of items ordered by name would have an operation *insert (Item)* with the following Java definition:

```
AlphabeticList::insert (Item itm) {
    int k = 1;
    while (itm.name < self.items[k].name)
        k++;
    self.items.insertAt (itm, k);
}</pre>
```

If a class *CustomerList* is bound to such template and substitutes class *Item* by *Customer* and *itm* by *cust*, the following method is generated:

It must be proved that if method AlphabeticList::insert (Item) compiles successfully and FC is enforced on substitutions, then CustomerList::insert (Customer) compiles as well. In a Java setting, such a proof would use the syntax rules that language to check compilability. of Alternatively, our demonstration assumes that all code is represented by UML Activities and, therefore, compilability will be checked using the UML's wellformedness rules for Activities. E.g., the previous method is represented by the activity in Figure 1.

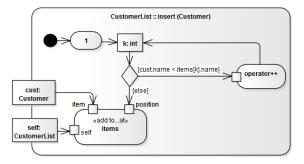


Figure 1: A method represented as an activity with an expression.

It could be noted however that the compilability of the method in Figure 1 cannot yet be fully assessed by UML Activity well-formedness rules. That is because of the guard of one of the flows branching out of the decision node, which is represented by an expression. The assessment of that guard would require UML's well-formedness rules for expressions as robust as those of programing languages, which is not the case: the UML metamodel stores expressions as simple tree structures, without establishing validation rules for the compatibility between those trees' nodes. E.g., UML considers 3 * "potato" a valid expression. Hence, to achieve our goals, expressions must be represented by activities. E.g., the guard expression in Figure 1 must be replaced by the composite activity "cust.name < items[k].name" shown in Figure 2, which internally should be as in Figure 3. Since this expression-activity feeds the «decisionInputFlow» of the decision node, its result will steer execution as desired. Once every expression is formally represented by an activity, the compilability of a method may be fully verified through UML well-formedness rules.

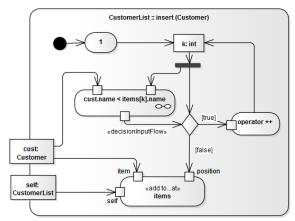


Figure 2: A method fully represented as an activity.

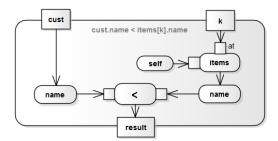


Figure 3: The internals of an expression-activity.

Although activity's well-formedness rules do not verify the compilability of constructs of the target language that have no equivalent in UML, it provides a compilability check strategy that is valid for multiple languages in what is common between the UML Activity model and those languages. For the sake of a clear scope definition, it is considered that what is common to the most usual structured programing languages with object orientation – such as Java, C# and C++ – may be translated to UML activity diagrams exclusively built with the following concepts of the UML Activity formalism: *Object Action, Structural Feature Action, Call Action, Object Node, Control Flow, Object Flow,* and *Decision Node.* Every construct of such languages that is not subsumed by those concepts is, therefore, out of the scope of this paper. Limited to such a scope, the problem of compilability assessment may be further reduced to the assessment of the well-formedness of a general, archetypal action, as shown in §4.3.

4.2 UML Activities

This section overviews UML Activity concepts with the goal of explaining how PL code is represented in the demonstration.

Paraphrasing (OMG 2015, sec.15.1): "An Activity is a kind of behaviour that is specified as a graph of nodes interconnected by flows. A subset of the nodes are executable nodes that embody lower-level steps in the overall activity." Such executable nodes are called *Actions* and correspond to statements in programing languages. UML defines several kinds of action. "*Object Nodes* hold data that is input to and output from executable nodes", and may represent variables, operation parameters and their arguments. The data in object nodes moves across *Object Flows*. The sequencing of actions is specified through *Control Flows*, and these may be controlled by *if-then-else*, *switch*, *loop*, *fork* and *join* nodes, globally designated *Control Nodes*.

In this paper, it is considered that the operations' code under consideration is purely represented using the UML concepts described below.

The UML kinds of action that are relevant to this demonstration are: *Object Actions, Structural Feature Actions* and *Call Actions. Object Actions* operate on objects as a whole, representing statements that create objects, destroy them, check their classification (myObj instanceof MyClass) or their identities (obj1 == obj2). See Figure 4.

Object actions also include *Value Specification Actions*. These are actions that yield a value after evaluating a textual expression. In this paper, only actions evaluating a single literal are considered (such as the '1' action in Figure 2). Other *value specification actions* are represented as composite activities (see §4.1).



Figure 4: Object actions.

Structural Feature Actions read or write on properties of objects (Figure 5).

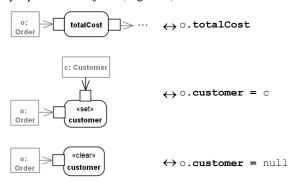


Figure 5: Structural Feature actions.

A *Call Action* invokes a behaviour (Figure 6) or an operation on an object (Figure 7).

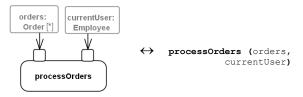


Figure 6: 'Call Behaviour' action.

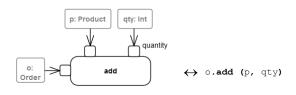
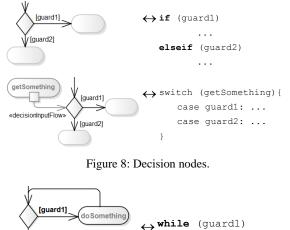


Figure 7: 'Call Operation' action.

Object Nodes are used to store data that is used and/or produced by actions. Those may represent variables (e.g., 'o: Order' in the examples above) or, through the concept of Pin - a specialization of Object Node – may represent behaviour's or operation's parameters (e.g., quantity, in Figure 7).

A *Decision Node* chooses one between multiple outgoing flows: the first one whose guard is true. Figure 8 shows two possible configurations for a decision node. Decision nodes may also be used to implement loops, as shown in Figure 9. Even though UML provides a construct specific for looping (*LoopNode*), representing loops as in Figure 9 narrows down the set of UML constructs required for compilability assessment.





doSomething

4.3 Demonstrating Compilability through an Archetypal Action

/ [else]

This section shows that the verification of the compilability of the bound element may be reduced to the verification of a general, archetypal action.

Taking into account the semantics of UML template binding – recalling: the bound element is a replica of the template with superimposed substitutions - and that the compilability of the template is a premise, it may be deduced that only those elements being impacted by substitutions may spoil the compilability of the bound element. This narrows down the set of elements to consider to those whose validation rules reference parameterable (therefore, substitutable) elements. Since neither the source nor the target of an activity flow are parameterable, flows' connecting points are never changed by template substitutions. This means that the topology of an activity is preserved from the template to the bound element. Consequently, it is possible to consider individually each element kind presented in the previous section.

Control Flow's well-formedness constraints mostly deal with topology. The only exceptions are the flow's weight and guard. Since the concept of *weight* doesn't exist in programing languages, only the guard expression may jeopardize compilability. As seen in §4.2, every expression that is not a plain

literal is represented as a composite activity. Hence, the compilability of control flow may be ultimately determined by the joint compilability of an activity without guards and an action such as the one in Figure 10, which happens to be a *call action*, already elicited in §4.2. The same is also valid for Decision Nodes, if in Figure 10 "true: Boolean" is replaced by "aLiteral: Any" or "aVariable: Any" (Farinha 2015). This filters out guards, control flows and decision nodes from consideration.



Figure 10: Fragment of the semantics of a guard.

Hence, the compilability assessment of a bound activity becomes reduced to the verification of the action kinds designated in §4.2 and of the object nodes and object flows connecting to those actions. This allows further simplifying our demonstration because all those action kinds may be subsumed by the generic, archetypal action in Figure 11. Such action aims at representing a feature call in the broad sense: a call to a feature of an object, of a class (a call to a static feature), or of the run-time system (e.g., a call to the new operator). The demonstration strategy from this point on is somewhat straightforward: assuming that well-formedness rules hold for the archetypal action in a template, it must be shown that they hold as well for the corresponding bound action if FC is enforced in the binding. I.e., representing the archetypal action by *a*, it is shown that:

WellFormed $(a^{T}) \wedge FC(a^{T}, a^{\odot}) \Longrightarrow$ WellFormed (a^{\odot}) ardJ argK: TargN TargJ [MargJ Targ ... ↑ **↑** prm prmJ prmKout Tprmi [Mprmi TprmJ [MormJ] TprmK TprmK [MormK] [MprmK] caller: destination Tcaller self: Tcontext[Mself] f Tf[Mf Malle MDestination

Figure 11: An action in the template.

Since the archetypal action is included in a template it will be reproduced in every element bound to that template. The archetypal action within the template will be referred as *templated action* and represented as in Figure 11. Its reproduction in a bound element will be referred as *bound action* and represented as in Figure 14.

The Templated Action

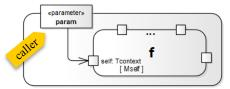
The feature being called by the templated action in Figure 11 is represented by the meta-variable f. For *Create Object* actions f is a class, not a feature. For *Value Specification* actions f is an expression; specifically to this demonstration, it is a literal. For *Destroy Object* actions f doesn't exist.

Self is a pin that represents the usual variable *self/this*: a reference to the object that executes the feature, from the perspective of the code of that feature. *Self* doesn't exist in *Create Object*, *Value Specification*, and *Call Behaviour* actions.

As imposed by UML's constraints (OMG 2015, sec.16.14.54.6 and 16.14.10.6), *self*'s type is the type that owns – i.e., declares and provides context to – the feature being called. The type of *self* is represented by *Tcontext*.

The multiplicity of the *self* pin is represented by *Mself*. *Mself*'s upper bound must be 1 if f is a property. If f is an operation, *self* may be multivalued (*Mself*'s > 1), to represent calls to collection operations (*size()*, *includes(...)*, etc.).

The *caller* object node represents the instance that embodies *self* in an execution of the action. In a statement 'anObject.feature', *anObject* is represented in Figure 11 by *caller*. Depending on the topology of the activity containing the action, *caller* may represent a variable, a parameter of the activity that contains the action (Figure 12) – including that activity's *self* – or the *result* pin of a preceding action (Figure 13). *Caller*'s type and multiplicity are represented by *Tcaller* and *Mcaller*, respectively.



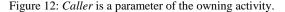




Figure 13: Caller is a previous result.

 Prm_i , for *i* from 1 to *N*, only exists for *call actions* and it is a parameter of *f* with direction other than *return*. *Prm_i*'s type and multiplicity are represented by *Tprm_i* and *Mprm_i*, respectively. *Prm_i* also represents the pin that passes values to or from the

 prm_i parameter, depending on that parameter's direction being *in* or *out*, respectively. If prm_i is a bidirectional parameter (*inout*), values may be passed to and from it. Since UML pins may not be bidirectional, two pins are required to every *inout* parameter: these will be called prm_{i_in} and prm_{i_out} . That's the case of prm_K in Figure 11.

 Arg_i , for *i* from 1 to *N*, is the argument passed to prm_i . Arg_i 's type and multiplicity are represented by $Targ_i$ and $Marg_i$, respectively. Similarly to *caller*, arg_i may represent a variable, a parameter of the activity, or the *result* pin of an upstream action.

Result is the pin that yields the value returned by the action. If f is a property, *result* yields the value of that property in the instance provided by *caller*. If f is an operation, *result* yields the value returned by the operation. *Result's* type and multiplicity are represented by *Tf* and *Mf*, respectively.

Destination represents the element that receives the result of the action. Also depending on the topology of the activity containing the action, it might be a variable, an output (*out*, *inout* or *return*) parameter of the activity, or a pin of a downstream action (a subsequent *self* or *prm_i*).

The Bound Action

The reproduction of the templated action within the bound element will be termed *bound action* and represented as in Figure 14. In that figure, the elements that may differ from their original counterparts are marked with $^{\circ}$ (in some cases reduced to a $^{\circ}$, due to typewriting constraints).

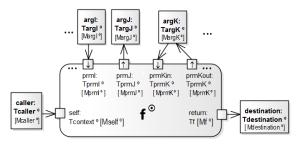


Figure 14: The bound action.

4.4 Compilability criteria

This section states how compilability assessment rules are elicited out of the whole set of UML Activity's well-formedness constraints. It must be noted that such criteria will be applied to the bound action. Only constraints belonging to both the following sets are relevant:

 Those being defined for the constructs that build up the archetypal action; i.e., wellformedness constraints of: *Object Node*, *Pin*, *Object Flow*, *Structural Feature Action*, *Call Action* and *Object Action*;

 Those referencing elements that UML defines as parameterable in a template (therefore, substitutable in a binding).

(Farinha 2015) lists those constraints and formulates them in terms of the archetypal action. The holding of those constraints in the templated action are stated as premises and the holding in the bound action are the hypotheses, which are proved on the basis of the premises and that FC holds. I.e., it is shown that, being a the archetypal action:

 $\forall \text{ rule } \in \{\text{Compilability rules}\}, \\ \text{rule } (a^{\mathcal{I}}), \text{ FC } (a^{\mathcal{I}}, a^{\odot}) \vdash \text{ rule } (a^{\odot}). \end{cases}$

5 RELATED WORK

For classifier template parameters only, UML allows the specification of constraining classifiers, which will act as required contracts that substituting classifiers must fulfil. This provides compatibility assurance between the substituted and the substituting classifiers, but limits the applicability of templates, because these classifiers must inherit some common supertype and/or implement common interfaces. (Cuccuru et al. 2009) presents a way to contour the need for such common supertype/interface, but imposes the need for a common template. Although that solution actually increases the applicability of templates, applicability is even greater using FC, because there is no need of any kind of common ancestor as long as every member of the substituted classifier is substituted by a member of the classifier (Cts_{Cnf}). substituting Furthermore, constraining classifiers only provide compatibility for classifier parameters, while FC works for any kind of parameterable element.

(Caron & Carré 2004) also proposes a set of rules, additional to that of UML, to ensure that template instances are well-formed. However, the proposed rules overlook several aspects, such as multiplicity, staticity, and visibility. FC takes such aspects under consideration.

(Vanwormhoudt et al. 2015) proposes an extension to the UML Template concept called Aspectual Template (AT). Instead of having multiple parameters, ATs have a single parameter, which exposes a model as a whole. Associated to ATs, a set of constraints ensures that the target model fragment is conformant with the AT parameter. However, AT's constraints overlook multiplicities and the static

nature of features. AT's rules also overlook subtyping in some circumstances and that makes templates less flexible. FC doesn't have such limitations.

None of the aforementioned outline a formal proof for their contributions.

In the Generic Programing field, the concept of Concept was introduced to impose requirements on template arguments (Dehnert & Stepanov 1998). Since in C++, template parameters are ... In Java Generics and in C# Templates, Concepts are specified through interfaces, the same approach as that of UML's constraining classifiers, having the same limitations. (Siek et al. 2005) and (Gregor et al. 2006) are proposals for introducing Concepts in C++, and are the approaches to Concepts that most resemble UML Templates with FC. A concept definition in a C++ template plays the same role as an element that is exposed as a parameter of an UML template, if FC is enforced. The advantage of UML+FC lies in the fact that no additional constructs are required: concepts are modelled by ordinary classes, packages, operations, etc.

6 CONCLUSIONS AND FUTURE WORK

Building a proof was useful because it confirmed the theory put forth and because it uncovered issues that otherwise might become unnoticed. These were mostly related with the substitution of classifiers and revealed the need for the Subtyping and Abstraction Conformance criteria. The former was not initially apparent because Type conformance seemed to suffice for the purpose under consideration. Abstraction Conformance was not detected previously because none of the empirically tested templates included a new statement that could be substituted by an abstract class. It looks like a formal proof is worth a thousand tests.

The demonstration strategy use only proves that FC is sufficient to ensure compilability. As a next step, a demonstration that shows that FC's rules are the necessary ones must be done.

REFERENCES

Caron, O. & Carré, B., 2004. An OCL formulation of UML2 template binding. UML' 2004 — The Unified Modeling Language. Modeling Languages and Applications, 3273, pp.27–40.

Cuccuru, A. et al., 2009. Constraining Type Parameters of

UML 2 Templates with Substitutable Classifiers. Model Driven Engineering Languages and Systems, 12th Int. Conf., MODELS 2009, Denver, CO, USA, 2009. Proceedings, 5795, pp.644–649.

- Dehnert, J.C. & Stepanov, A.A., 1998. Fundamentals of Generic Programming. Generic Programming, Int. Seminar on Generic Programming, Dagstuhl Castle, Germany, 1998, Selected Papers, 1766, pp.1–11.
- Farinha, J., 2015. A Demonstration of Compilability for UML Template Instances with Activities, Lisbon, Portugal. Available at: https://repositorio.iscteiul.pt/browse?type=author&value=Farinha%2C+Jos %C3%A9.
- Farinha, J. & Ramos, P., 2015. Extending UML Templates towards Computability. In MODELSWARD 2015, 3rd Int. Conf. on Model-Driven Engineering and Software Development. ScitePress.
- Gregor, D. et al., 2006. Concepts: Linguistic Support for Generic Programming in C++. In Procs. 21st ACM SIGPLAN Conference on Object-Oriented Programming, Systems, Languages, and Applications, OOPSLA 2006, October 22-26, 2006, Portland, Oregon, USA. ACM, pp. 291–310.
- OMG, 2015. OMG Unified Modeling Language, version 2.5, Available at: http://www.omg.org/spec/UML/2.5.
- Siek, J.G. et al., 2005. Concepts for C++0x. Technical Report N1758=05-0018, ISO/IEC SC22/JTC1/WG21, Available at: https://www.academia.edu/16888725/Concepts_for _C_0x.
- Vanwormhoudt, G., Caron, O. & Carré, B., 2015. Aspectual templates in UML. *Software & Systems Modeling*.