A Novel Approach to IoT Based Smart Car

Satyam Yadav¹, Kamlesh Kumar Singh^{2*}

1,2Department of ECE, ASET, Amity University Lucknow Campus, India
1satyam030yadav@gmail.com, 1kssingh@lko.amity.edu (Corresponding Author)

How to cite this paper: S. Yadav and K. K. Singh, "A Novel Approach to IoT Based Smart Car", Journal of Informatics Electrical and Electronics Engineering (JIEEE), Vol. 03, Iss. 01, S No. 003, pp. 1–12, 2022.

http://doi.org/10.54060/JIEEE/003.01.003

Received: 05/04/2022 Accepted: 24/04/2022 Published: 25/04/2022

Copyright © 2022 The Author(s).

This work is licensed under the Creative Commons Attribution International License (CC BY 4.0).

http://creativecommons.org/licenses/by/4.0





Abstract

A rising number of novice rash drivers, indiscreet driving, and postponed admittance to emergency treatment to casualties has been a significant reason for passings. Instances of provocation, burglary in taxis are ascending with additional individuals utilizing current taxi administrations. Driver weariness checking, mishap anticipation measures, GPS-based area and closest clinic ready, savvy slowing mechanisms, brilliant airbags, and so forth are a portion of the highlights presently executed in a couple of the very good quality extravagance level vehicles. There hasn't been an expense proficient model produced for the low-end financial plan vehicles. It is vital to give open wellbeing measures in the vehicle to limit the endanger of death toll. This undertaking plans to foster an expense productive brilliant vehicle framework that can assist with helping not many of the causes. This research paper is written to take care for all such things and come up with a novel idea.

Keywords

Internet Of Things, Solar power, Smart car, Biometric

1. Introduction

Likewise, with all phases of innovation, engine vehicles assume up a significant position in our lives and yet additionally in brilliant vehicle web of things as well. Engine vehicles, for instance, and their impacts on our lives. By and large, practically most non-renewable energy sources were utilized, and people were more engaged with advancement as far as reserve funds and terms of the ecoregion, which relying upon the degree of innovation. New level vehicles lessen mishap dangers to nothing and give solace as far as protected driving are among the need focuses for vehicle clients.

The improvement of innovation has begun to make both the vehicle area and the vehicle clients ' interest increasingly more appealing to organized vehicles. Nonetheless, such vehicles are both monetarily costly and more affordable underway. So, there are two choices for individuals who need a savvy type of vehicle experience. The first is to purchase a vehicle from an organization that furnishes in fact prevalent execution with IoT. The other choice is to work on driving encounters by adding brilliant gadgets in the manner that individuals with vehicles in current innovation support their vehicles.



2. Literature Review

In this the paper [1] proposes that decreasing high worth property misfortune because of robbery if the endeavor to discard the property is found all the while. This paper Read the plan of the counter robbery framework in light of RFID innovation. The RFID label that interfaces an article is coordinated Movement Sensor. The hinder work is utilized for the tag naturally recognizes the development of an item. Runtime Notice of robbery is seen utilizing different correspondences the standard among tag and peruse. Against robbery framework Working proposition capacity and RF-Communication execution in a multistore structure its un-wavering quality.

This paper [2] presents a clever radio recurrence Car immobilization framework in view of distinguishing proof (RFID); It has a lower hacking likelihood while safeguarding it Traveler security of a seized vehicle. The immobilizer utilizes dynamic RFID innovation where the tag is found Made with moderately enormous person sets. The getting unit is insightfully coordinated into three controls Circuits in the vehicle, to be specific start circuit, power control Unit and programmed gear moving framework, which works it Slowly bring the vehicle speed to zero at a protected speed The proposed enemy of burglary vehicle security framework here Tried and doable under various weather patterns signal contortion conditions to check its dependability

In this the creator [3] recommends that one of the clearest realities on the planet is developing Number of vehicles and different vehicles during the creation time frame as well as robbery endeavors. Many additionally put forth a major attempt Worldwide and nearby organizations to make vehicle wellbeing Frameworks, however the outcome is lower than anticipated the quantity of vehicle robbery cases keeps on rising. Hoodlums fostering their abilities and finding the best and most grounded Taking strategies that require all the more remarkable insurance Frameworks. This examination project proposes a car Endlessly observing model to tackle this issue. It presents a strong security model that can send SMS and MMS The proprietor should answer rapidly, particularly assuming the vehicle is close by. The paper centers around the utilization of MMS and data set innovation an image of the gate crasher is shipped off the client or the police. The data set gives the vital data about the vehicle and the proprietor, this will empower police or security faculty to follow the vehicle utilizing a GPS framework that can associate with Google Earth and others Planning programming. Enactment and experimental outcomes show the progress of the model in sending the MMS to the proprietor inside 40s Seconds and getting endorsement to the data set (police or Security unit) inside 3-4 minutes. Time and results Reasonable for proprietor and police to make a proper move against Gate crasher.

This paper [4] manages the plan and advancement of the inserted framework, which can be utilized to forestall/control robbery of a vehicle. The created apparatus is an installed framework in view of GSM innovation. The apparatus is introduced on the machine of the vehicle. A point of interaction GSM modem is associated with the microcontroller to make an impression on the proprietor's portable. The fundamental reason for this device is to shield the vehicle from any unapproved access by entering a safeguarded secret key Report the situation with a similar vehicle to the approved individual (proprietor) involving the Worldwide Framework for Versatile. Contact Innovation. This framework manages the idea of organization security. The vital idea in this plan is the presentation of versatile Interchanges in an inserted framework. The whole unit planned is on a solitary board.

In this the creator [5] recommends that the advancement of present-day science and innovation Making it conceivable to involve biotechnology in regular day to day existence. Unique finger impression acknowledgment is another high innovation Empowers the finger impression picture to accept its characters Use it in a wide range of fields concerning physiology Qualities of the human finger impression of singularity and Invariance. Planned a unique finger impression information obtaining framework this paper. Ideal and programmed components of plan the unique finger impression acknowledgment framework is made sense of exhaustively Equipment plan and programming plan, specifically Strategies, for example, finger



impression, picture endlessly composing Sharing, Extending, Copying, and Determining. It such properties are basically stamped Finger impression might be novel, determined, enticing Utilized as a reason for accurately recognizing the singular position. The incorporates the proposed programmed finger impression acknowledgment framework Paper can likewise make a one-of-a-kind validation framework Sensible, exact and simple to do.

In this paper [6], fluffy rationale was utilized to work the gathered simple information from the downpour sensor. The program was modified to utilize fluffy rationale in gathering information. The wiper engine is constrained by the microcontroller which utilizations beat width tweak. The explanation for involving the fluffy rationale in this undertaking is simply because it tends to be effectively rearrangeable. They are utilized to overhaul things. It tends to be used to build various wipers for various vehicles without changing any equipment design. After an effective arrangement, it tends to be put in a vehicle and utilized. This depends on the paper named "Plan and execution of a reconfigurable programmed downpour touchy windshield wiper" by Lubna Alazzawi, Avik Chakravarty.

In this article [7], the Bluetooth vehicle wiper framework is proposed. The wiper begins to wipe when it catches any remote Bluetooth signal from any portable. They acquainted a creative way with wipe the windshield. In spite of the fact that it is a Bluetooth based vehicle wiper, there is a need for human mediation. For the wiper to begin, its requirements to identify Bluetooth signs and those ought to be sent by the driver in request to begin the wiper. The Bluetooth vehicle wiper is built utilizing HC05 Bluetooth, Arduino and servo engine. We have some control over the development of the vehicle wiper by conveying low reach Bluetooth messages. This work is done in the paper named "Arduino based Bluetooth worked vehicle cleaning procedure utilizing android cell phone" by Sourish Mitra, Soham Biswas, Mrinmoy Aus.

This paper [8] gives sunlight based fuelled engine vehicle the proficient charging framework. This sun-based vehicle is utilized as one of the cardinal energy-saving vehicles where the use of environmentally friendly power fulfils maintainable energy need with decrease of fuel cost and filtration of the air. The energy for the vehicle will be provided by Sunlight based charger (10W). For adequate energy the executives, the charging framework is utilized. The charging is free of vehicle developments. Whenever Sun powered charger will get daylight, energy will be provided to Charge regulator. The battery which is associated with the charge regulator will get charged through the energy got from the board. The engine driver IC and the Bluetooth module will get power from the Arduino which gets power straightforwardly from the charge regulator. Thus, the vehicle will move.

The survey work [9] is the investigation of all past works connected with the electric furthermore, sun-based vehicles have been finished. Sun based controlled vehicle is a three-wheel drive and has been utilized for more limited distances. The primary focus was made on working on the plan and making them practical. Energy from Sun is caught by the sun powered chargers and is changed over completely to electrical energy. The electrical energy accordingly got is being taken care of to the batteries that get charged and is utilized to run 24 V DC high forces DC series engine. The shaft of the engine is associated to the back tire of the vehicle through chain sprocket. The batteries are at first completely energized and from there on they are charged by boards.

This paper [10] presents a concentrate nearby amicable sun based controlled electric vehicle. Sunlight based energy is one of the significant wellsprings of environmentally friendly power which can be a plausible option in contrast to non-renewable energy sources

3. Hardware

The hardware used in this idea are as follows:

• Arduino UNO board: The Arduino Uno is an open-source microcontroller board 11 dependent on the Microchip AT-mega328P microcontroller and created by Arduino.cc. The 10 board is outfitted with sets of advanced and simple info/yield



(Input/Output) sticks that might be interfaced to different extension sheets (safeguards) and other circuits. The board has 14 computerized I/O pins (six fit for PWM yield), 6 simple I/O sticks, and is programmable with the Arduino IDE (Integrated Development Environment), through a kind B USB cable. It can be fueled by the USB link or by an outside 9-volt battery, however it acknowledges voltages somewhere in the range of 7 and 20 volts. It is like the Arduino 7 Nano and Leonardo. The equipment reference configuration is appropriated under a 17 Creative Commons Attribution Share-Alike 2.5 permit and is accessible on the Arduino site.



Fig. 1 Arduino Uno

• Mini Solar Panel: A sun-oriented cell board, sun based electric board, photograph voltaic (PV) module or simply "solar panel" is a get together of photograph voltaic cells mounted in a system for establishment. Sun powered chargers use daylight as a wellspring of energy to produce direct flow power. An assortment of PV modules is known as a PV board, and 26 an arrangement of PV boards is called a cluster. Varieties of a photovoltaic framework supply sunlight-based power to electrical gear.



Fig. 2 Mini Solar Panel

• Servo Motor: Dissimilar to dc engines, with servo engines you can situate the engine shaft at a particular position (point) utilizing control signal. The engine shaft will stand firm on at this foothold as far as the control signal not changed. This is extremely valuable for controlling robot arms, automated planes control surface or any article that you need it to move at specific point and stay at its new position. Servo engines might be grouped by size or force that it can withstand into little, standard and goliath servos. Generally scaled down and standard size servo engines can be controlled by Arduino straightforwardly with none persuading cause to outside power supply or driver. The servo motor has 3 wires: Black-colored wire: It refers to the GND (ground). RED wire: It refers to the +5V. Hued wire: It 4 is the control signal. The third pin acknowledge the control signal which acts as the Pulse width Modulated (PWM) signal. It greatly may be effortlessly transported by each and every single miniature regulator and an Arduino board.



Fig. 3 Servo Motor

• R307 Fingerprint Sensor: A unique finger impression scanner is a kind of innovation that recognizes and confirms the fingerprints of a person to allow or deny admittance to a PC framework or an actual office. It is a sort of biometric security innovation that uses the blend of equipment and programming methods to distinguish the unique finger impression sweeps of a person




Fig. 4 R307 Fingerprint Sensor

• Esp8266 Wifi-Module (Node MCU): The ESP8266 is a minimal expense Wi-Fi central processor, with worked in TCP/IP organizing programming, and microcontroller ability, created by Espressif Framework in Shanghai, China. The chip was advocated in the English-talking producer local area in August 2014 by means of the ESP-01 module, made by an outsider maker computer-based intelligence Scholar. This little module permits microcontrollers to interface with a Wi-Fi organization and simplify TCP/IP associations utilizing Hayes-style orders. Notwithstanding, from the start, there was basically no English-language documentation on the chip and the orders it acknowledged. The exceptionally low cost and the way that there were not very many outer parts on the module, which recommended that it could ultimately be extremely reasonable in volume, pulled in numerous programmers to investigate the module, the chip, and the product on it, as well as to interpret the Chinese documentation. The ESP8285 is a comparative chip with an inherent 1 MiB streak memory, per-mitting the plan of single-chip gadgets equipped for interfacing by means of Wi-Fi.



Fig. 5 ESP8266 Wifi Module



• TT Motors: It's a DC engine that runs just by interfacing it to a DC source like batteries, a DC coupler (cell charging ones) or whatever that gives DC current. Assuming you switch extremity (change the links) it will run the other heading (clockwise, counterclockwise). Essentially, the higher the voltage the quicker it runs; however, speed isn't by and large direct (if at 3 Volts the engine runs at, say, 100 r.p.m., at 6 Volt it won't run at 200 r.p.m, - in spite of the fact that for not huge reaches you can accept specific linearity).



Fig. 6 TT Motor

- L298N Motor Driver: L298 is a high voltage and high current engine drive chip which gets TTL rationale signals.
 - O They are for the most part utilized when
 - o It is expected to work various burdens like engines and solenoid and so on where a H-Scaffold is required.
 - High power engine driver is required.
 - Control unit can give TTL yields.
 - o Current control and PWM operable single-chip gadget are required.
 - o It has two empower contributions to empower or handicap the specific gadget joined at its result autonomously.

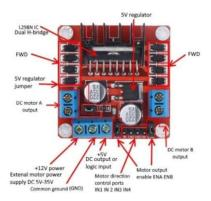


Fig. 7 L298N Motor Driver

• Battery: An electric battery is a wellspring of electric power comprising of at least one electrochemical cell with outside associations for controlling electrical gadgets. At the point when a battery is providing power, its positive terminal is the cathode, and its adverse terminal is the anode. The terminal checked negative is the wellspring of electrons that will course through an outer electric circuit to the positive terminal. Whenever a battery is associated with an outside electric burden, a redox response switches high-energy reactant over completely to bring down energy items, and the free-energy contrast is conveyed to the outer circuit as electrical energy. Generally, the expression "battery" explicitly alluded to a gadget made out of various cells; notwithstanding, the use has developed to incorporate gadgets made out of a solitary cell.



Fig.8 Batteries

• Rain Detection Sensor Module: The rainwater- drop sensor module is a shrewd and minimal expense downpour detecting gadget. It has two sections for example a downpour detecting cushion and a control board. The delicate detecting cushion distinguishes any water present on it while the control board peruses these signs and can likewise binarize them. The downpour drop module has a significant application in the car business. It very well may be utilized to screen the downpour and send conclusion solicitations to shades or windows at whatever point the downpour is recognized. The post is a manual for assist with making your own shrewd venture.




Fig. 9 Rain Drop Sensor Module

• Jumper Wires: A leap wire (otherwise called jumper, jumper wire, DuPont wire) is an electrical wire, or gathering of them in a link, with a connector or pin at each end (or some of the time without them - essentially "tinned"), which is ordinarily used to interconnect the parts of a breadboard or other model or test circuit, inside or with other hardware or parts, without soldering. Individual leap wires are fitted by embedding their "end connectors" into the spaces gave in a breadboard, the header connector of a circuit board, or a piece of test gear. Jumpers' wires can be any type of male or female.



Fig. 10 Jumper Wires



:

4. Software

ARDUINO IDE

The Arduino Integrated Development Environment or the Arduino-IDE is a cross-platform application written in C and C++ functions for macOS, Windows and Linux. It's used to write and upload programs to Arduino-compatible boards, as well as other vendor development boards with the support of third-party cores. The Arduino IDE has specific code structuring guide-lines to support the languages C and C++. The Wiring project is a software library that is included with the Arduino IDE and provides numerous common input and output processes. The Arduino IDE uses the avrdude program to convert executable code into a text file in hexadecimal encoding, which is then loaded into the Arduino board's firmware via a loader programmed. Avrdude is the uploading tool by default for flashing user code onto official Arduino boards. The Arduino IDE is a fork of the Processing IDE, however as of version 2.0, the Processing IDE will be replaced with the Eclipse Theia IDE framework, which is based on Visual Studio Code.



Fig. 11 Arduino IDE Software

The Arduino Uno will be used to link both of the project's primary components. The servo is connected to the Arduino Uno through Pulse Width Modulation using the digital output port, whereas the LiDAR Lite v2 is connected via Inter Integrated Circuit using the Serial Data Line (SDA) and Serial Clock Line (SCL) ports. Both components require a 3.3V and 5V line, which is provided by this main board. The open-source Arduino Software integrated development environment (IDE) makes writing and uploading code to the smart board a breeze. It is compatible with Windows, Mac OS X, and Linux. The Arduino environment is written in Java and is based on free source projects like as Processing, AVR-GCC, and other.

5. Working of IoT-Based smart car

As the name infers, this vehicle is coordinated with three brilliant offices. Here, the Arduino stage is utilized since it is the most advantageous way and furthermore a monetary one. The entire task can be partitioned into three significant regions or modules. In particular,

1. Security - This piece of the framework which manages the security of the vehicle. We needed to execute this by utilizing a biometric sensor, GSM module, Arduino. The thought being that the section into the vehicle is conceivable if and provided that the individual's finger impression is a checked print in the framework.

- 2. Cost effective The enormous game changer at a vehicle is the cost of fuel and running expense. Since this vehicle utilizes battery, the running expense is a small amount of cost for petroleum or diesel. The battery can additionally be subsequently charged utilizing sun-oriented energy.
- **3. Convenience** Vehicle wipers in existing models are controlled physically by the driver. A portion of the top-of-the-line vehicles have this element, yet because of cost factors, they have not yet advanced into typical vehicles. A savvy form of it is proposed in this task which incorporates a downpour drop sensor. The downpour sensor recognizes downpour and conveys the comparing message to the Arduino. This sign is then handled by the Arduino to make the ideal move. The downpour sensor distinguishes downpour and conveys the relating message to the Arduino. This sign is then handled by the Arduino to make the ideal move. The raindrop sensor module is minimal expense and exact for raindrop discovery. Its responsiveness can be changed by turning the screw on the board. It has an advanced result pin to demonstrate regardless of whether water is available and a simple result pin to give a proportion of the power of water.
 - SECURITY: We, most importantly, need to select fingerprints of substantial clients with the unique finger impression sensor. In the wake of making circuit associations, transfer the Arduino sketch for client enlistment and run Chronic Screen. The sketch is customized to give a head interface empowering selecting a finger impression, erasing a unique mark, and discharging the finger impression data set. In the event that the administrator chooses to enlist a finger impression, it prompts for entering an ID number. Subsequent to giving an ID number, the program prompts to filter a finger. Once more next, it prompts to examine finger for affirmation, and on the off chance that the two sweeps match, a unique mark layout is put away in the sensor with the given ID number. If the administrator chooses to erase a finger impression ID, she should enter a legitimate unique mark ID number, and the comparing finger impression model is erased. If the administrator decides to purge the finger impression data set, the program prompts for affirmation, and whenever affirmed, the whole unique mark in-formation base is erased. The Arduino sketch for sensor organization starts with bringing in Adafruit Unique mark Library. The product sequential is started up for correspondence with the sensor. In the wake of enlisting substantial clients, the unique finger impression sensor has put away their finger impression models. Presently, it can contrast new sweeps and existing models and check assuming that they match any put away models. Transfer the sketch for finger impression matching to the Arduino and open the chronic screen. Assuming the sensor is associated accurately to Arduino, the chronic screen will streak a message demonstrating the unique finger impression sensor is found. Then, until a finger is put on the sensor, it shows the message "no finger identified". In the event that a finger is put on the sensor and coordinates with a put away model, the chronic screen shows a message demonstrating the unique finger impression ID found and the entryway lock is opened. In the event that the finger doesn't compare with any of the put away models, a message "Access Denied" is shown on the chronic screen and the entryway lock will stay shut.
 - COST EFFECTIVE: The functioning model of wi-fi controlled NodeMCU starts with associating engines with wheels, a touch of patching work which incorporates engines to be associated with the attachments of driver. Prior to associating the engine with the gave L298 N engine driver, we have a most critical standard to keep, for example we ought to run the code prior to getting through the UNO. Then, at that point, we ought to check the versatility of the wi-fi controlled vehicle's forward, in reverse, leftward (or) rightward conditions. Subsequent to interfacing it with the L298 N engine driver and checking the code on Arduino UNO, the whole fix up is associated with Hub MCU. Through specific application in a pc (or on the other hand) cell phone, we can associate the IP address through which the vehicle is being controlled. After this the whole framework is associated with a battery-powered battery which goes about as a

wellspring of force for running the vehicle. This battery-powered battery would be additionally charged by the energy produced by the sunlight-based chargers which will be connected on the top of the shrewd vehicle. In the event that, of any errors, we ought to check whether the power supply is in an appropriate manner. There might be any free contacts with the binding which is finished. We shouldn't exaggerate the power supply more than 12v. That is the manner by which this model of financially savvy element of IoT-Based Smart Vehicle works.

CONVENIENCE: Here a downpour sensor module is utilized which represents showing the idea of comfort in brilliant vehicle. Right away, the detecting cushion needs to interface with the sensor module utilizing a jumper wire. Presently, both the pins of downpour sensor modules like GND and VCC are associated with a 5V power supply pin. From that point onward, fix the limit voltage at the non-Upsetting terminal of the LM393 IC in the dry condition of the cushion by turning the handle of the potentiometer to fix the awareness of the downpour sensor. The volume of raindrops on the outer layer of the cushion increments then, at that point, its conductivity increments and opposition diminish. After that from the cushion, a less measure of voltage can be given to the Upsetting info terminal of the LM393 IC. Then this IC assesses this voltage through the edge voltage. In this express, the information voltage is low when contrasted with the edge voltage, accordingly, the result of the downpour sensor goes LOW. Whenever no downpour falls on the outer layer of the cushion then it has high obstruction and less conductivity. From that point forward, the high voltage will be allocated across the cushion. Subsequently, the high voltage from the cushion can be given to the Modifying contribution of the IC. Again, the coordinated circuit assesses this voltage by utilizing the limit voltage. Thus, in this express, this info voltage is higher when contrasted with the limit voltage. Subsequently, the result of the sensor module goes high. Subsequently, when no water falls on the vehicle that is no downpour falls on the vehicle a high voltage is appointed across the cushion which flags the Arduino not to turn the servo engine which goes about as a wiper for this situation. Whenever water falls on the Arduino that is downpour happens and downpour drop are fallen on the vehicle a low voltage is allotted across the cushion which flags the Arduino to turn the servo to pivot the servo engine through 90 degrees, subsequently going about as a minimal expense comfort source factor in vehicles. This is the model of how accommodation variable of IoT-Based Brilliant Vehicle works.

6. Application and Future Scope

* Biometrics alludes to the programmed distinguishing proof of a living individual in light of physiological or social qualities for validation reason. Among the current biometric advancements are the face acknowledgment, unique mark acknowledgment, finger-math, hand calculation, iris acknowledgment, vein acknowledgment, voice acknowledgment and signature acknowledgment, Biometric technique requires the actual presence of the individual to be recognized. This underlines its inclination over the customary strategy for recognizing what you have, for example, the utilization of secret word, a smartcard and so on. Additionally, it possibly forestalls unapproved induction to get to control frameworks or false utilization of ATMs, Time Participation Frameworks, phones, savvy cards, work area laptops, Workstations, vehicles and computer networks. Biometric acknowledgment frameworks offer more prominent security and comfort than conventional techniques for individual acknowledgment. Unique finger impression acknowledgment addresses the most established strategy for biometric ID which is traced all the way back to 2200 BC. The utilization of fingerprints as an individual code has a long custom and was at that point utilized. This framework centers around the utilization of fingerprints for entryway opening and shutting. The finger impression acknowledgment programming enables fingerprints of legitimate clients of the vehicle to be signed up for an information base. Before any client can utilize the vehicle, his/her unique finger impression picture is coordinated against the fingerprints in the

data set while clients with no match in the data set are kept from utilizing the vehicle. A microcontroller stores the information equivalent of finger impression of the expert user. Comparison between this selected unique mark and the finger impression of the individual who is going to utilize the vehicle is done by the miniature controller. If both the fingerprints are indistinguishable control hardware of the microcontroller sends proper signs to the engine transfers working the entryway of the vehicle. If the fingerprints are not indistinguishable microcontroller sends signals to alarm circuitry to caution about an unapproved use. The World-first unique finger impression innovation to be applied first on 2019 St Nick Fe SUV. The innovation permit drivers open and begin their vehicles without utilizing vehicle keys. The unique finger im-pression innovation offers greatest security accessible and is refreshed continually with 'Dynamic Update' highlight. Hyundai Engine Organization declared the world's most memorable brilliant unique finger impression innovation that permits drivers to open entryways as well as start the vehicle. Hyundai plans to execute the innovation at first in St Nick Fe SUV model that will be delivered in select business sectors on the main quarter of 2019.

- The expanding interest for energy, the constant decrease in existing wellsprings of petroleum derivatives and the developing concern in regards to climate contamination, have pushed humankind to investigate new advancements for the creation of electrical energy utilizing perfect, sustainable sources, like sunlight based energy, wind energy, and so forth Among the non-traditional, environmentally friendly power sources, sun based energy manages the cost of incredible potential for change into electric power, ready to guarantee a significant piece of the electrical energy needs of the planet. Solar energy is quickly acquiring reputation as a significant method for growing environmentally friendly power assets. More energy is delivered by following the sunlight-based charger to stay adjusted to the sun at a right point to the beams of light. First sun powered family vehicle was worked in 2013. Most certainly it was an exceptionally new methodology that has been utilized in vehicles.
- The utilization of better speed control systems will guide wiper all the more successfully and lessen the utilization of battery power. The world will one day move in self-driving vehicles is now obvious in a progression of capacities that the present vehicles have started to perform without human intercession. Indeed, even in the models sold in India, a few vehicles let you know the course and excursion time, park all alone, begin the wipers on the off chance that it is pouring, switch on the lights on the off chance that it gets dim, caution you of moving items around evening time, educate you regarding a school nearby, recognize hazardous path take-offs and raise alert on the off chance that the driver is sluggish. You have some control over music volume by moving fingers in the air and advising your vehicle what tune to play. One of the essential targets in this errand was to make a plan which is reduced and simple to coordinate with a complex framework like a vehicle. Additionally, we needed to illustrate how these moderately clever sensors can be coordinated with a microcontroller to foster an application. Changes in the circuit can be made with the target of making a framework on-chip, which can be effectively connected to existing vehicles. The sensor proposed in this model is minimal expense furthermore, proficient generally, but with the advancement of additional great and precise sensors, significantly more attractive and dependable results can be gotten. One more fascinating region to investigate into is controlling the speed of the wiper to a more exact sense. Presently, the wiper moves at two unique rates. By adjusting the code, we can have various velocities for an alternate measure of downpour. Likewise, we can utilize this robotized vehicle wiper alongside other computerized highlights to make a Brilliant Vehicle.

7. Conclusion

IoT in the car business immensely affects the entire vehicle idea which is effectively re-examining in our days. Individuals anticipate that their vehicles should be an entire programming stage with simpler control and cooperation, and with capacities



like self-driving. Vehicle fabricates can utilize IoT advances both to improve the assembling system and for the production of better vehicle frameworks. Probably the most blazing subject is vehicle support that adds to economy, vehicle security as well as in-vehicle infotainment since driving today is diverting for drivers from the upsetting control of the way to an intriguing excursion.

References

- [1]. S. B. A. Hamid, A. Diyana Rosli, W. Ismail, and A. Z. Rosli, "Design and implementation of RFID-based anti-theft system," in 2012 IEEE International Conference on Control System, Computing and Engineering, 2012, pp. 452–457.
- [2]. G. Jayendra, S. Kumarawadu, and L. Meegahapola, "RFID-based anti-theft auto security system with an immobilizer," in 2007 International Conference on Industrial and Information Systems, 2007, pp. 441–446.
- [3]. S. A. Hameed, S. Abdulla, M. Ershad, F. Zahudi, and A. Hassan, "New automobile monitoring and tracking model: Facilitate model with handhelds," in 2011 4th International Conference on Mechatronics (ICOM), 2011, pp. 1–5.
- [4]. J. Kumar and &. R. N. Das Choudhury, "Embedded automobile engine locking system, using GSM technology," International Journal of Instrumentation Control and Automation, vol. 1, no. 3, pp. 154-158, 2011.
- [5]. K. Zhang, J. She, M. Gao, and W. Ma, "Study on the embedded fingerprint image recognition system," in 2010 International Conference of Information Science and Management Engineering, 2010, vol. 2, pp. 169–172.
- [6]. Y. Vishwanath, A. D. Kuchalli, and D. Rakshit, "Smart Parking System based on Internet of Things", International Journal of Recent Trends in Engineering & Research (IJRTER), vol. 2, No. 3, pp. 156-160, 2016.
- [7]. S. Kumar et al., "Novel method for safeguarding personal health record in cloud connection using deep learning models," Comput. Intell. Neurosci., vol. 2022, no. 3564436, pp. 1-14, 2022. https://doi.org/10.1155/2022/3564436
- [8]. S. Kumar, P. K. Srivastava, G. K. Srivastava, P. Singhal, D. Singh, and D. Goyal, "Chaos based image encryption security in cloud computing," J. Discrete Math. Sci. Cryptogr., vol. 25, no. 4, pp. 1041-1051, 2022.
- [9]. S. Kumar et al., "Protecting location privacy in cloud services," J. Discrete Math. Sci. Cryptogr., vol. 25, no. 4, pp. 1053-1062, 2022.
- [10]. S. Misbahuddin, J. A. Zubairi, A. Saggaf, J. Basuni, S. A-Wadany, and A. Al-Sofi, "IoT based dynamic road traffic management for smart cities," in 2015 12th International Conference on High-capacity Optical Networks and Enabling/Emerging Technologies (HONET), pp. 142-146, 2015.

