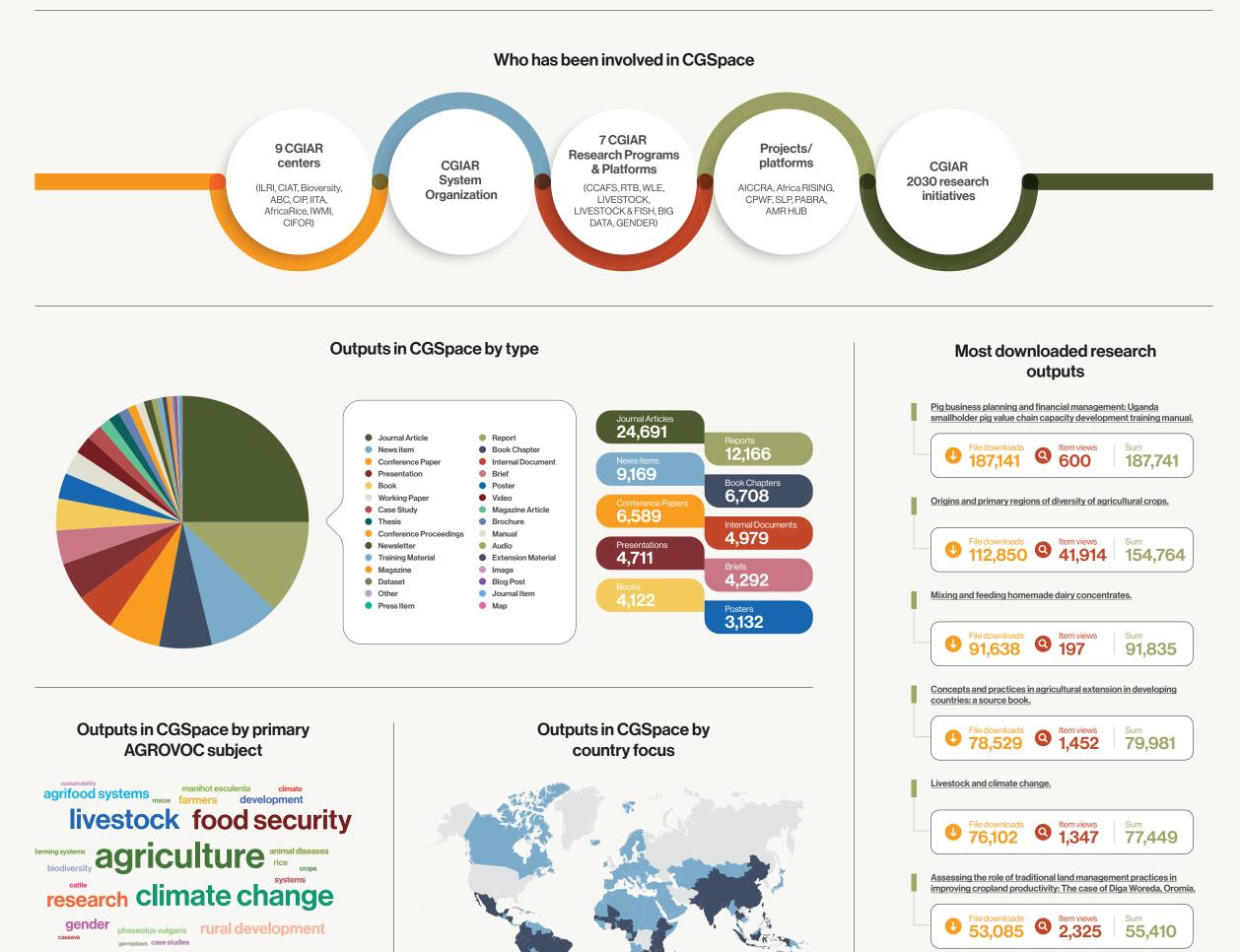
# CGSpace—an open access knowledge and information repository for CGIAR research



2010-2022: 16,000,000 downloads and 100,000 outputs

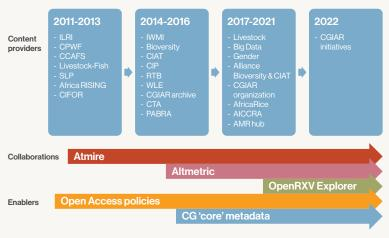


agriculture	8,431
climate change	7,331
livestock	6,917
food security	6,783
research	5,143
rural development	3,888
gender	3,643
agrifood systems	3,584
farmers	2,804
development	2,791

Accessibility of CGSpace content

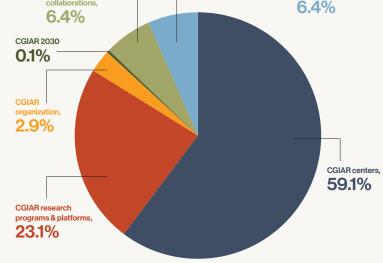
		1 10	100 11	k 10k	and the second sec			
Ethiopia	6,022				- 6.02%			
Nigeria	4,874				<b>- 4.87%</b>			
Kenya	4,773				<b>- 4.77%</b>			
Colombia	3,936				- 3.93%			
India	2,965				<b>— 2.96%</b>			
Uganda	2,858				<b>— 2.86%</b>			
Tanzania	2,439				2.44%			
Viet Nam	1,966				<b>— 1.97%</b>			
Indonesia	1,899				1.90%			
Ghana	1,879				<b>— 1.88%</b>			

# The CGSpace model









### Outputs in CGSpace with the highest Altmetric attention scores

2.940



the Lancet

Anthropocene: the

The 2020 report of Origins of SARS-CoV-2: The Lancet

The State of the World's Forests

3,059

Options for Planetary keeping the food boundaries

2.707

Natural climate Asynchrono solutions: Article in carbon sink The 2018 report of

the Lancet

Ethiopia livestock sector analysis: A 15 year livestock sector strategy. Item views Q 50,923 915 51,838 Sheep and goat production and marketing systems in Ethiopia: characteristics and strategies for improvement. **Q** 3,121 50,503 53,624 Polyploid breeding of cassava. Item views 0 45,852 45,811 41 Roads and deforestation in the Central Peruvian Amazon. Q 45,768 78 45,846 Linking women's empowerment and their resilience. Q 45,066 282 45,348 Actions to transform food systems under climate change.

# Most popular authors in CGSpace by total file downloads

Q

1,368

46,349

File downloads

44,981

Author	Items in CGSpace	Total downloads and views		
• Thornton, Philip K.	445	459,013		
Grace, Delia	961	418,621		
Läderach, Peter	268	367,558		
Jarvis, Andy	234	355,256		
• Herrero, Mario T.	393	340,455		
Hoekstra, Dirk	159	313,561		
Ramírez Villegas, Julián	137	307,144		
• Tegegne, Azage	335	300,943		
Gebremedhin, Berhanu	189	263,110		
• Ouma, Emily A.	221	246,523		
Puskur, Ranjitha	117	232,630		
• Khoury, Colin K.	109	225,322		
• Smith, J.	84	218,324		
Lundy, Mark	167	193,232		
Guarino, Luigi	59	192,809		
• Struik, Paul C.	39	191,185		
• Navarro-Racines, Carlos E.	24	188,783		

EAT-Lancet	Countdown on	Countdown on	window is closing	2020: Book,	system within	Guiding human	Proceedings of the	saturation in	Countdown on			
Commission on	health and climate	health and climate	for key scientific	January 2020	environmental	development on a	National Academy of	African and	health and climate	Achicanoy, Harold A.E.	31 >	188,629
healthy diets	change: code red:	change:: Article in	studies: News story		limits: Article in	changing planet:	Sciences of the	Amazonian tropical	change: shaping:			100,020
from: Article in	Article in The	The Lancet, January	in Nature, August		Nature, October	Article in Science,	United States of	forests: Article in	Article in The		$\frown$	
The Lancet,	Lancet, October	2021	2021		2018	February 2015	America, October	Nature, March 2020	Lancet, December	<ul> <li>Dempewolf, Hannes</li> </ul>		187.210
February 2019	2021						2017		2018			,

2.69

**VIEW CGIAR RESEARCH** 

Set up in 2010, CGSpace hosts, indexes and publishes the research outputs of several CGIAR centers and programs, the CGIAR system organization and its research initiatives and platforms. This infographic highlights some attributes of the repository - its content and focus, and some indicators of its use.

> You are free to use and share this infographic under a Creative Commons Attribution 4.0 International Licence @ D. October 2022. Infographic content by ILRI CGSpace team; design by George Shouha