

# GLOBAL JOURNAL OF COMPUTER SCIENCE AND TECHNOLOGY: G Interdisciplinary

Volume 14 Issue 4 Version 1.0 Year 2014

Type: Double Blind Peer Reviewed International Research Journal

Publisher: Global Journals Inc. (USA)

Online ISSN: 0975-4172 & Print ISSN: 0975-4350

# Virtual Grader for Apple Quality Assessment using Fruit Size and Illumiation Features

# By Ajay Pal Singh Chauhan & Amar Partap Singh

Sant Longowal Institute of Engineering & Technology, India

Abstract- The present paper reports on the development of an intelligent virtual grader for assessing apple quality using machine vision. The heart of the proposed virtual grader was executed in the form of K-Nearest Neighbor (K-NN) classifier designed on the architecture of Euclidean distance metric. K-NN classifier is executed for this particular application due to its robustness to the noisy environment. The present study revealed that fruit surface illumination is one of the major deterministic parameters affecting accuracy substantially while assessing apple quality based on fruit size. The performance of the proposed virtual grader was examined experimentally under different conditions of fruit surface illumination. An industrial grade camera connected to an image grabber was used to implement the proposed industrial-grade virtual grader using machine vision. Results of this study are quite promising with an achievement of 99% efficiency at 100% repeatability when fruit surface is exposed to an optimal value of 310 lux. However, such an attempt has not been made earlier.

Keywords: classifier, machine vision, intensity, perimeter, hydraulic radius.

GJCST-G Classification: D.3.3



Strictly as per the compliance and regulations of:



© 2014. Ajay Pal Singh Chauhan & Amar Partap Singh. This is a research/review paper, distributed under the terms of the Creative Commons Attribution-Noncommercial 3.0 Unported License http://creativecommons.org/licenses/by-nc/3.0/), permitting all noncommercial use, distribution, and reproduction inany medium, provided the original work is properly cited.

# Virtual Grader for Apple Quality Assessment using Fruit Size and Illumiation Features

Ajay Pal Singh Chauhan <sup>a</sup> & Amar Partap Singh <sup>a</sup>

Abstract- The present paper reports on the development of an intelligent virtual grader for assessing apple quality using machine vision. The heart of the proposed virtual grader was executed in the form of K-Nearest Neighbor (K-NN) classifier designed on the architecture of Euclidean distance metric. K-NN classifier is executed for this particular application due to its robustness to the noisy environment. The present study revealed that fruit surface illumination is one of the major deterministic parameters affecting accuracy substantially while assessing apple quality based on fruit size. The performance of the proposed virtual grader was examined experimentally under different conditions of fruit surface illumination. An industrial grade camera connected to an image grabber was used to implement the proposed industrial-grade virtual grader using machine vision. Results of this study are quite promising with an achievement of 99% efficiency at 100% repeatability when fruit surface is exposed to an optimal value of 310 lux. However, such an attempt has not been made earlier.

Keywords: classifier, machine vision, intensity, perimeter, hydraulic radius

#### Introduction I.

ood Industry is one of the industries in which packaging of agriculture produce is an important task that largely depends upon grading methods. Therefore, grading of agriculture produce is required to be very fast & accurate as far as the quality of produce is concerned. In order to accomplish this task, highly efficient algorithms are needed invariably in machine vision based inspection systems. The basis of fruit gradation is external factors including size, shape, color, defect and external damage, etc. However, consumer choice is always to have fruits with equal size. In fact, this is the basis of sorting of fruits based on their size. Proper sorting of fruit ensures uniformity in fruit size, reduce packaging and transportation costs and also provides an optimum packaging configuration. Thus in packaging industry, grading of fruits based on size is one of the important tasks that are performed. Though human graders can do this task but machine vision has proved to be a great tool that can replace human sorters for consistent and reliable judgment in estimating and comparing size of the fruits. Human graders may make different judgments on the same product at different instances and also if done by human graders it will be time consuming also. Therefore, in order to replace

Author α σ: ECE Department, Sant Longowal Institute of Engg.& Tech., Longowal Distt. Sangrur, Punjab (INDIA).

e-mails: ajaypal@sliet.ac.in, aps.aps67@gmail.com.

human graders, machine vision is the most effective and non-destructive evaluation technique. Assessment of apple quality based on its size is highly subjective due to a number of factors that may influence the crop maturity during cultivation such as geographical location, weather conditions, rainfall density, nurturing ingredients, disease and industrial effluence, etc. Due to highly subjective nature of the apple quality, it is indeed extremely difficult to make any benchmark or standards for size-based quality assessment. Most of the fruit packaging industries, in fact, largely depend upon the decision of the human experts in assessing or assigning the grade to a particular size of the apple. However, manual grading is obviously a very cumbersome process as far as efficiency and accuracy are concerned. In order to circumvent these difficulties, machine vision based intelligent systems are required urgently to replace human graders for assessing fruit quality. An attempt is made in the present work to replace human grader with a virtual grader for assessing the apple quality based on its size using machine vision. The knowledge or intelligence acquired by the human grader with experience in grading apple based on its size is, in fact, imbibed artificially in the proposed virtual grader. Different algorithms had been developed for size determination of fruits, cereals, vegetables and food products under the realm of image processing in the past, which are detailed below.

Emphasis on important aspects of image processing technique along with review of the most recent developments throughout the food industry was already reported [1]. Another review of recent work reported on food and agricultural products along with in depth introduction to machine vision system and its components was also available [2]. Different techniques for apple processing were studied and features such as hue angle, shape defect, circumference, firmness, weight, blush percentage, russet, bruise content and number of natural defects were defined [3]. Reviews in the progress of computer vision in the agricultural and food industry was done and areas for further research and wider application of the technique were identified [4]. Correlation and regression analysis was performed in order to determine the relationships among fruit quality parameters [5]. Image analysis was done to distinguish Arthur from Arkan based upon different parameters namely perimeter, area, length, feret diameter but proper positioning of kernels was mandatory [6]. Pattern recognition was employed to discriminate between wheat and nonwheat and between weed seeds and stones in nonwheat part of grain samples but manual orientation of kernel was required [7]. Fast Fourier transform analysis was derived from Fourier harmonics in conjunction with machine vision system for potatoes size inspection based on elongation ratio [8]. To classify several cereal grains, size and shape features including kernel length, width, projected area and aspect ratio were used [9]. Fourier descriptor technique [10], a method of using boundary radius and its Fourier transform to spectrum domain, was studied for size description.

A color vision sorter capable of performing full color spectral sorting of different varieties of fruits and vegetables including apples, peaches, tomatoes and citrus was developed for color, size and shape, with a capacity of up to 44 tons per hour [11]. However, much of the above work had not been used in commercial apple sorting systems because of the constraints in speed, accuracy and flexibility. Correct classification rates (CCR) were calculated from the confusion matrix. The overall accuracy was 94 %. Three methods were discussed for apple size determination by applying known geometrical models [12]. A simplified Machine vision system was developed for estimating size of pomegranates [13]. It allows the estimation of volume, surface area and weight of fruit using prediction equations developed from the relationship between projected area, shape and size. An automatic detection system for finding out surface quality parameters and defects of fruits like apples was designed [14]. But this paper mainly deals with mechanical aspects. Image processing method with the disk approximation technique was employed to estimate the volume of cantaloupes of varying sizes from sets of two surface images captured with a digital camera [15]. Algorithm to grade papaya samples according to their size using estimated weight information with 90% classification accuracy was reported [16]. A technique was developed using fuzzy sets to correlate the attributes of size, color, shape and abnormalities, obtained from tomato images, with the inner quality of the tomato samples [17].

Another automatic strawberry sorting system was developed [18] with average shape and size accuracies of 98 and 100%, respectively, regardless of the fruit orientation angle with judgment time within 1.18 s. Physical features of chocolate chip biscuits, including size, shape baked dough color, and fraction of top surface area using image analysis were measured and four fuzzy models were developed to predict consumer ratings based on these features [19]. Kohanz apple fruit area, perimeter and eccentricity were extracted by image processing to suggest an appropriate package design [20]. High Correlation between the maximum size and weight of fruit prove that the weight could become a proper quality index for apples [21].An

algorithm for sorting lemon based on color and size was developed and implemented in visual basic environment [22]. The correct classification rates were 95.45 %, 100%, and 86.67% for grade 1, 2 and 3 respectively. A fuzzy image analysis method based upon size and color had been reported for mango fruit quality grading [23]. The recent techniques and features of external grading systems for non-destructive operation and performance of automated quality verification systems for agriculture products were discussed [24].

After having rigorous literature review, it is concluded that above methods work well only for a particular quality of a fruit or vegetable or cereal with efficiency less than 100 % and also they fail to address the effect of an important parameter that is intensity of fruit surface illumination. However based on the successful results of these studies, the authors of present paper decided to estimate fruit quality based on size using K-nearest neighbor (K-NN) classifier while considering intensity as one of the important deterministic parameters. The performance of different variants of K-NN classifier is also examined at different values of fruit surface exposures by the authors of the present paper in their earlier work on quality assessment of red delicious apples using color features [25]. An intelligent virtual grader was also developed based on the architecture of Euclidean metric oriented K-NN classifier for estimation of quality of red delicious apples using color features [26]. Similarly, another type of virtual grader was also developed for assessing apple quality using shape features [27]. In line with this strategy, the use of K-NN classifier is extended in the present work to develop an intelligent virtual grader for estimation of apple fruit quality using size features. In fact, the work reported in the present paper is a part of the complete machine vision based apple gradation system for assessing apple quality using information related to fruit size, shape, color and surface defect.

# II. K-Nearest Neighbor (K-NN) Classifier

The main goal of a classifier is to assign an object to a predefined class using the given features. Machine vision systems usually use specially designed digital image processing software to accomplish the task of classification. Size is considered to be one of the important factor on the basis of which grading of apple is done. K-NN algorithm is a widely used technique that found many applications in classification. In the present work, the concept of classification is extended to determine accurately the apple fruit quality based on its size. However, in some applications, it may fail to produce adequate results owe to lack of in depth knowledge in its implementation, yet the fact is that it is easy to fine-tune to a variety of situations because it has only one parameter, that is, the number of neighbors (k).

In fact, K-NN algorithm is a typical instance based learning method. Its basic idea is that an object is classified according to the majority vote of its neighbors. with the object being assigned to the class most of its k nearest neighbors belongs to. Though it has a number of invariants yet, in the present work, the Euclidean distance metric is employed for similarity computation. K-NN algorithm is described as illustrated here. Given a training set consisting of n pair (xi-yi), the algorithm firstly calculates the distance between the sample x and the training set, and then finds the closest k training samples. Thus x can be assigned to the class to which most of the k training samples are classified. The Mathematical formula to calculate Euclidean distance between samples is described by equation:

Euclidean distance = 
$$\sqrt{\sum_{i=1}^{k} (x_i - y_i)^2}$$

In k-nearest neighbor classification, size of the apple under consideration is classified into a class based on a voting mechanism.

# DEVELOPMENT OF THE PROPOSED VIRTUAL GRADER

NI Vision Builder for Automated Inspection was used in combination with LabVIEW to acquire images using experimental set up as shown in Fig 1. In the proposed experimental setup, image acquisition card, industrial grade BASLER sca-1390 17fc camera and ambient light source were used to execute a computer based machine vision system. The acquired images Fig. 2 displays the block diagram of system overview including fruit under inspection, experimental setup and interface. However, interactive systematic development of the proposed virtual grader involves following steps:

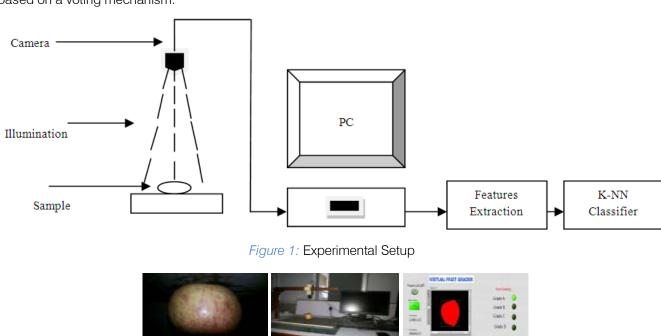


Figure 2: System Overview Block Diagram (a) Fruit Under Inspection (b) Experimental setup (c) Virtual Fruit Grader

(b)

## a) Front-Panel Synthesis

Front Panel was designed to serve the purpose of user interactive interface where actual inspection of apple takes place. The Front Panel was used to acquire the apple images automatically under the supervision of a specially designed algorithm of control and computations. After acquisition of the apple image, the Front Panel displays corresponding grade and other related parameters. The user-interactive Front Panel was designed in a fourth generation, object-oriented, graphical programming technology using Lab VIEW and was highly customized for this particular application. The

(a)

different LabVIEW objects were carefully selected, researched, configured and interlinked to develop an elegant user-interactive Front-panel, as shown in Fig 3. The K-NN Classifier was executed using NI Vision Builder for Automated Inspection. The executed K-NN Classifier was then coded in the LabVIEW to get it integrated with the Front Panel. The source code for the complete action of the Front Panel was written as an Algorithm of Control and Computations in the form of Block diagram. The part of the Algorithm of Control and computation is shown in Fig.4.

(c)

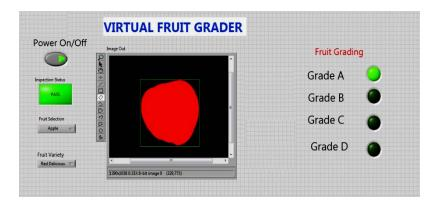


Figure 3: User Interactive Front Panel

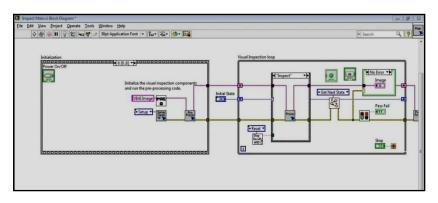


Figure 4: A Part of the Control and Computation Algorithm (Block Diagram)

#### b) Implementation of the Size-Classifier

The image processing software, the heart of the proposed virtual grader, was executed in the form of a size-classifier using NI Vision Builder for Automated Inspection in combination with Lab VIEW. NI Vision Builder for Automated Inspection was chosen for the development of image processing software in Lab VIEW environment, as it provides an effective graphical user interface with interactive features. K-NN algorithm using Euclidian distance metric was used to execute the sizeclassifier. The size-classifier calculates the size features by carefully extracting the features from the acquired image and computes the statistical information associated with the size including perimeter and hydraulic radius. Fig 4 displays a part of the Algorithm of Control and Computations executed in the form of Block Diagram as back-end programming for the complete system. In fact, it decimates the main blocks into subblocks including pre-processing, processing, postprocessing and classification. The algorithm of control and computations was designed and interlinked with the Front Panel after having careful choice of various objects available in the Vision Builder for Automated Inspection and LabVIEW. The algorithm of control and computations, in fact, controls and coordinates the functioning of various modules and objects used for the design of front Panel and Subpanels of the proposed

virtual grader. For proper classification of the fruits under inspection, training and test interfaces were synthesized. The training interface was used to train the size classifier manually thus categorizing size samples into different size-classes. Similarly, test interface was used in the classifying as well as validation phases to examine the performance of the proposed virtual grader in an automated manner.

#### IV. EXPERIMENTAL VALIDATION

The proposed virtual grader was designed to operate in a real time environment, however, in a highly user-interactive manner. Its operation was controlled under the supervision of specially designed Algorithm of Control & Computations executed in the form of block diagram as back-end programming.

#### a) Samples Preparation

Covering a wide range of size, two hundred apples of red delicious variety were taken. Three human experts trained in the field of size-based manual grading of this particular variety of apples were given the samples. So four grades A, B, C and D having 25 samples each was selected. Fifteen samples in each grade were taken as reference samples that were commonly agreed upon by all the experts. These samples were used for training the K-NN based size-classifier as per the following details.

#### b) Size Classifier Training

The inspection image contains multiple samples. These were fed to the executed size classifier for training. The proposed size classifier was executed on the architecture of K-NN algorithm powered with Euclidean metrics. The executed size classifier was operated in three phases including training phase, classifying phase and validation phase. A known sample consists of a region in the image containing the apple size that the classifier needs to learn. The size-classifier calculates a size features and assigns the associated class label to the computed features, for each and every sample added during the training phase. Eventually, all the trained samples added to the size-classifier were saved into a file which represents a trained sizeclassifier. After training the classifier, regions were classified into their corresponding classes for size identification in apple quality. The Region of Interest (ROI) toolbar was used to define a region which was useful for training. The Annulus ROI tool was chosen for apple, because it adjusts the inner and outer radii, and also adjusts the start and end angles. Experimentation was conducted using database of 60 training samples selected by three human experts, with 15 samples in each category and at five different intensities of apple surface illumination including 170 lux, 253 lux, 310 lux, 405 lux and 486 lux. However, the optimal number of training samples (k) and illumination intensity were determined after rigorous experimental trials using executed size-classifier. In the training phase, the sizeclassifier was provided with samples of each grade, that is, A, B, C and D varying from 1 to 15 respectively. In order to do so, in training phase, the size classifier was trained first with one sample of each grade and its performance was examined at five different illumination intensities of ambient light source (natural day light) taken at different instance of time. Then the experiment was repeated again fourteen times by varying sample of each grade from two to fifteen. From repeated experimental trials, it was established that the proposed size-classifier works effectively at an illumination intensity of 310 Lux when k-NN was trained with eight (k = 9) number of training samples, each with four different grades. It was also established that when the fruit under examination was not properly exposed with proper illumination intensity, the results obtained with the proposed classifier were less accurate. Reason behind this was that when light intensity varies ambient occlusion plays its affect. Ambient occlusion adds visual realism to the image without being physically correct. The effect of ambient occlusion can well be seen in the results presented in tables 1 and 2. The range of perimeter and hydraulic radius for a grade varies with intensity.

#### c) Size Classifier Testing

In the testing phase, all the 60 numbers of test samples selected by human experts for the training

phase were again given to the proposed virtual grader one by one (choosing k=9 and illumination intensity 310 lux), however, operated in an automatic mode, which classifies and grade them according to their size content. In the classifying phase, the size classifier calculates the size features of the sample that need to be identified and classifies it among trained samples using K-NN Algorithm. The classification process was responsible to classify the input or user selected fruit by using K-NN algorithm. This measure the distance between features values of the stored fruit under test. Afterward the K-NN finds out among the stored fruit the one having shortest distance with the input and identifies and assigns the class to the input fruit.

#### d) Size classifier validation

Again covering a wide range of size, one thousand apples of red delicious variety were taken. Three human experts trained in the field of size-based manual grading of this particular variety were provided each with the same number of samples to have an individual trial of each. After having individual judgment from them, they were each asked to choose 200 apples of each of the four grades out of a set of one thousand apples. Then out of these four sets, 100 samples in each grade were taken as reference samples that were commonly agreed upon by all the experts. In this way, four sets of fruits containing 100 fruits in each set were selected with corresponding A, B, C and D grades. In the validation phase, the selected 100 validation samples selected by human experts were given to the proposed virtual grader operated at illumination intensity of 310 lux and keeping k=9, which classifies and grade them according to their size content. Accordingly, the performance of the virtual grader was found to be guite satisfactorily as confirmed from the results presented in the following section.

#### V. Results and Discussion

The proposed virtual grader was used practically to estimate the quality of red delicious apple fruits based on their size. In order to examine the performance of the proposed virtual grader, it was brought in the operational mode by switching it on. In operational mode, the size-classifier operates in the classifying phase while acquiring images automatically. As soon as the image of the apple under inspection was acquired, it automatically displays its grade along with other related parameters on the Front Panel. After having repeated experimental trials, it was found that the proposed virtual grader works effectively at an illumination intensity of 310 lux when K-NN classifier was trained with nine numbers of training samples. It had been found experimentally that the proposed virtual grader grades apples based upon their size accurately when tested with complete set of apples used for training and classifying phases. The results obtained in the real time operation in the validation phase further confirm the results obtained in the training and classifying phases. In fact, efficiency achieved using proposed virtual grader is 99%, if manual grading is assumed to be 100% efficient as reference level. However this 1% variation was due to subjective judgment of human graders in perceiving the apple fruit during manual grading, which of course, is inevitable. Moreover, the repeatability of the proposed system was found to be 100% as confirmed after rigorous experimental validation. Achievement of 99% accuracy at repeatability of 100%, established that Euclidean distance metric based K-NN classifier was an efficient method to translate human visual perception of grading the apple based on fruit size into machine vision. However, the manual grading was always manifested with subjective tolerance. This fact was also confirmed by three human experts chosen for manual grading. According to them, it was not possible for them also to decide the border cases.

Now, in order to establish empirically the reason for successful gradation of the apple fruit under inspection by the proposed virtual grader, using

acquired fruit images, size features including perimeter and hydraulic radius were estimated using image processing algorithms implemented in the LabVIEW at different fruit surface exposures. Table-1 indicates the range for perimeter of the training samples computed at different intensities of apple surface illumination for grade A, B, C and D, respectively. Similarly, Table-2 indicates the range for hydraulic radius of the training samples computed at different intensities of apple surface illumination for grades A, B, C and D, respectively. From the results indicated in the tables, it is confirmed without any doubt that at illumination intensity of 310 lux, there is a clear cut distinction between different grades, when categorization is done based on perimeter and hydraulic radius. For other values of the ranges for hydraulic radius and perimeter, there is overlapping in the values thus making the confusion for the classifier to predict accurately. Due to this reason, it is established empirically that the proposed virtual grader predicts accurately the right quality of apple fruit using size features. Table-3 indicates range of perimeter and hydraulic radius at an illumination intensity of 310 lux for different grades of red delicious apple.

Table 1: Perimeter Range at Different Surface illuminations for Different Apple Grades

Intensity (Lux)	Grade-A		Grade-B		Grade-C		Grade-D	
(Lux)	Pixels	mm	Pixels	Mm	Pixels	mm	Pixels	mm
486	2485-2290	391-360	2321-1991	365-313	2067-1972	325-310	2023-1977	318-311
405	2413-2239	379-352	2277-1946	358-306	2010-1844	316-290	1857-1741	292-274
310	2347-2131	369-335	2141-1908	337-300	1902-1730	299-272	1736-1682	273-264
253	2329-2143	366-337	2103-1895	331-298	1965-1685	309-265	1743-1696	274-267
170	2361-1978	371-311	2025-1717	318-270	1883-1749	296-275	1679-1647	264-259

Table 2: Hydraulic Radius Range at Different Surface Illuminations for Different Apple Grades

Intensity (Lux)	Grade-A		Grade-B		Grade-C		Grade-D	
(Lux)	Pixels	mm	Pixels	Mm	Pixels	mm	Pixels	mm
486	184-176	29-28	171-152	27-24	143-136	22-21	149-140	23-22
405	186-168	29-26	168-155	26-24	166-148	26-23	145-127	23-20
310	165-158	26-25	156-149	25-23	138-128	22-20	130-121	20-19
253	164-151	26-24	154-146	24-23	153-131	24-21	135-129	21-20
170	160-144	25-23	148-136	23-21	140-120	22-19	126-113	20-18

Table 3: Perimeter and Hydraulic Radius of Apple Fruit at 310 Lux Fruit Surface Illumination (Training Samples)

Grade	Perimeter Range		Hydraulic Radius Range		
	Pixels	Mm	Pixels	Mm	
Α	2347-2131	369-335	165-158	26-25	
В	2141-1908	337-300	156-149	25-23	
С	1902-1730	299-272	138-128	22-20	
D	1736-1682	273-264	130-121	20-19	

#### VI. Conclusion

A new type of virtual grader is developed to estimate apple quality from its size. The implemented system is used effectively in real time environment to grade red delicious apple using fruit size features. It has been established experimentally that Euclidean distance metric based K-NN Classifier achieves promising results for this particular application. It is also found that the efficiency is the highest at a particular value of illumination intensity as well as optimal number of training samples. The lighting condition is one of the major factors that affect the results produced by the system. Different light exposures generate different results. The theoretical principles and practical design of the proposed virtual grader are described. The technique would be quite useful for other types of fruits possessing similar surface characteristics. In fact, the proposed technique has a potential future in the field of machine vision based inspection of agriculture produce.

## VII. ACKNOWLEDGEMENT

The authors would like to acknowledge Department of Electronics and Communication Engineering, Sant Longowal Institute of Engineering and Technology, Longowal for providing excellent experimental facilities in the Machine Vision & Motion Control Lab as without which it could not have been possible to achieve the required goal.

## References Références Referencias

- T. Brosnan, D. W. Sun, "Improving quality Inspection of food products by computer vision systems\*/a review", *Journal of food Engineering*, 61,2004,pp3-16.
- 2. K. K. Patel, A.kar, S.N.Jha, M.A.Khan, "Machine vision system: a tool for quality inspection of food and agricultural products" *J Food SciTechnol*, 49 (2), 2012, pp 123-141.
- 3. Kavdır, I., Guyer, D.E., "Evaluation of different pattern recognition techniques for apple sorting", *Biosystems Engineering*, 99, 2008, pp 211–219.
- 4. T. Brosnan, D. W. Sun, "Inspection and grading of agricultural and food products by computer vision systems\*/a review", *Computers and Electronics in Agriculture*, 36, 2002, pp 193-/213
- F. R. D. Salvador , M. Fisichella and M. Fontanar I, "Correlations between Fruit Size and Fruit quality in apple trees with high and standard crop load levels" , *Journal of Fruit and Ornamental Plant Research*, 14 (2),2006, pp 113-122.
- 6. I. Zayas, Y.Pomeranz, F. S. Lai, "Discrimination between Arthur and Arkan wheat by image analysis, "Cereal Chem, vol. 63, no. 2, 1985, pp.478-480.
- 7. I. Zayas, Y.Pomeranz, F. S. Lai, "Discrimination of wheat and Nonwheat components in Grain Samples by image analysis, "*Cereal Chem*, vol. 66, no. 3, 1989, pp.233-237.
- 8. Y. Tao, C.T. Marrow, P.H. Heinemann, "Automated machine vision inspection of potatoes" *ASAE*, 1990, pp 3528-3531.
- 9. H.D. Sapirstein, M. Neuman, E.H. Wright, "An Instrument system for cereal grain classification using digital image analysis," *Cereal Sci*, vol 6, 1987, pp 3-4.
- 10. T Jiang, M. B. Merickel, "Boundary estimation in complex images using fourier descriptors," *Proc.*

- Intl. Conf. Pattern Recognition, vol. 1, 1988, pp187-190.
- 11. Y. Tao, , "Methods and apparatus for sorting objects including stable color transformation", *United States Patent* 5 , 1996, pp 533-628.
- P.Sudhakara Rao, S. Renganathan, (2002) "New approaches for size Determination of Apple Fruits for automatic Sorting and Grading," *Iranian journal of Electrical and Computer Engineering*, Vol.1, No.2, 2002 Summer Fall, pp 90-97.
- 13. Ali I. Hobani and A. Al-janobi, "Estimation of pomegranate shape and size by Machine vision," *J. King Saud Univ*, Vol. 9, Agric.Sci (1), 1997, pp-5-19.
- FilibertoPla, Jose S. Sanchez, Jose m. Sanchiz, "On-Line machine vision system for Fast fruit colour sorting using low cost architecture," SPIE Conference on Machine Vision Systems for Inspection and Metrology VIII, Boston, Massachusetts, Vol. 3836, 1999.
- 15. M. Rashidi, M. Gholami, S. Abbasi, "Cantaloupe Volume Determination through Image Processing,", *Journal of Agri. Sci. Tch.*, Vol. 11, 2009, pp 623-631.
- S. Riyadi, Mohd. Marzuki Mustafa, A. Hussian ,A. Hamzah, "Papaya Fruit Grading based on Size using Image Analysis," *International conference on Electrical Engineering and Informatics, Institute Technology, Institute of Bandung, Indonesia*, June 2007, pp 17-19.
- H.M. Nielsen, W. Paul, A. Munack, H.J. Tantau, , "Modeling image processing parameters and consumer aspects for tomato quality grading. Mathematical and Control Application in Agriculture and Horticulture" Proceedings of the Third IFAC Workshop, Pergamon/Elsevier, Oxford, UK, 1998, pp 141-146.
- P.M. Bato, M. Nagata, , Q.X. Cao, K. Hiyoshi, , T. Kitahara, , "Study on sorting system for strawberry using machine vision (part 2): development of sorting system with direction and judgement functions for strawberry (Akihime variety)", Journal of the Japanese Society of Agricultural Machinery,62 (2), 2000, pp 101-110.
- 19. V.J. Davidson, J.Ryks, , T. Chu, ,"Fuzzy models to predict consumer ratings for biscuits based on digital features", *IEEE Transactions on Fuzzy Systems*, 9(1),2001, pp 62-/67.
- 20. Mohammad Bagher Lak, "Geometric properties of Kohanz apple fruits", *Agricultural Engineering International: CIGR Journal.* Vol.13, No.4, 2011, Manuscript No.1825.
- 21. B. Dobrzański, jr, R. Rybczyńsk, A. Dobrzańska, and W. Wójcik, "Some physical and nutritional quality parameters of storage apple", *Int. Agrophysics*, 15, 2001, pp 13-18.
- 22. M. Khojastehnazhand, M. Omid and A. Tabatabaeefar, "Development of a lemon sorting

- system based on color and size", *African Journal of Plant Science*, Vol. 4(4), 2010, pp.122-127.
- 23. T. Rosli, B. Razak, Mahmod B. Othman, Mohd Nazari bin Abu Bakar, Khairul Adilahbt Ahmad, Ab Razak Mansor, "Mango Grading By Using Fuzzy Image Analysis," *International Conference on Agricultural, Environment and Biological Sciences (ICAEBS'2012) Phuket,* May 26-27, 2012, pp 18-22.
- 24. Meftab Salem, Alfatni, "Recent Methods and Techniques of External Grading Systems for Agricultural Crops Quality Inspection", *International Journal of Food Engineering*, Vol. 7, Issue3, 2011pp 1-40.
- 25. A.J. P. Singh, A. P. Singh, "Intelligent estimator for assessing apple fruit Quality," *International Journal of Computer Applications*, Vol. 60 No.5, 2012, pp 35-41.
- A.J. P. Singh, A. P. Singh, "Development of an intelligent virtual grader for estimation of fruit quality," *International Journal of Computer Applications* Vol. 62 No.17, 2013 pp 25-29.
- 27. A.J. P. Singh, A. P. Singh, "Virtual Grader for Assessing Apple Quality using Shape features," *Wulfenia Journal*, Vol 21,No.7, 2014, pp 232-241.