

GLOBAL JOURNAL OF COMPUTER SCIENCE AND TECHNOLOGY HARDWARE & COMPUTATION Volume 12 Issue 10 Version 1.0 Year 2012 Type: Double Blind Peer Reviewed International Research Journal Publisher: Global Journals Inc. (USA) Online ISSN: 0975-4172 & Print ISSN: 0975-4350

# Analytical Performance Comparison of BNP Scheduling Algorithms

By Er. Navneet Singh, Er. Gagandeep Kaur, Er. Parneet Kaur & Dr. Gurdev Singh

Adesh Institute of Engg. & Tech. Faridkot, Punjab, India

*Abstract* - Parallel computing is related to the application of many computers running in parallel to solve computationally intensive problems. One of the biggest issues in parallel computing is efficient task scheduling. In this paper, we survey the algorithms that allocate a parallel program represented by an edge-directed acyclic graph (DAG) to a set of homogenous processors with the objective of minimizing the completion time. We examine several such classes of algorithms and then compare the performance of a class of scheduling algorithms known as the bounded number of processors (BNP) scheduling algorithms. Comparison is based on various scheduling parameters such as makespan, speed up, processor utilization and scheduled length ratio. The main focus is given on measuring the impact of increasing the number of tasks and processors on the performance of these four BNP scheduling algorithms.

Keywords : Parallel computing, Scheduling, DAG, Homogeneous processors.

GJCST-A Classification: D.4.1



Strictly as per the compliance and regulations of:



© 2012. Er. Navneet Singh, Er. Gagandeep Kaur, Er. Parneet Kaur & Dr. Gurdev Singh. This is a research/review paper, distributed under the terms of the Creative Commons Attribution-Noncommercial 3.0 Unported License http://creativecommons.org/licenses/by-nc/3.0/), permitting all non-commercial use, distribution, and reproduction inany medium, provided the original work is properly cited.

# Analytical Performance Comparison of BNP Scheduling Algorithms

Er. Navneet Singh<sup>*α*</sup>, Er. Gagandeep Kaur<sup>*σ*</sup>, Er. Parneet Kaur<sup>*ρ*</sup> & Dr. Gurdev Singh<sup>*ω*</sup>

Abstract - Parallel computing is related to the application of many computers running in parallel to solve computationally intensive problems. One of the biggest issues in parallel computing is efficient task scheduling. In this paper, we survey the algorithms that allocate a parallel program represented by an edge-directed acyclic graph (DAG) to a set of homogenous processors with the objective of minimizing the completion time. We examine several such classes of algorithms and then compare the performance of a class of scheduling algorithms known as the bounded number of processors (BNP) scheduling algorithms. Comparison is based on various scheduling parameters such as makespan, speed up, processor utilization and scheduled length ratio. The main focus is given on measuring the impact of increasing the number of tasks and processors on the performance of these four BNP scheduling algorithms.

*Keywords : Parallel computing, Scheduling, DAG, Homogeneous processors.* 

#### I. INTRODUCTION

arallel computing is a technique of executing multiple tasks simultaneously on multiple processors. The main goal of parallel computing is to increase the speed of computation. Efficient task scheduling & mapping is one of the biggest issue in homogeneous parallel computing environment [1]. The objective of Scheduling is to manage the execution of tasks in such a way that certain optimality criterion is met. Most scheduling algorithms are based on listscheduling technique [4][6][2][11]. There are two phases in List-scheduling technique: task prioritizing phase, where the priority is computed and assigned to each node in DAG, and a processor selection phase, where each task in is assigned to a processor in order of the priority of nodes that minimizes a suitable cost function. List scheduling algorithms are classified as static list scheduling if the processor selection phase starts after completion of the task prioritizing phase and dynamic list scheduling algorithm if the two phases are

E-mail : navneetrandhawa@yahoo.co.in

E-mail : gagan.deep86@hotmail.com

interleaved. A parallel program can be represented by a node-and edge-weighted directed acyclic graph (DAG) [2][3]. The Directed Acyclic Graph is a generic model of a parallel program consisting of a set of processes. The nodes represent the application process and the edges represent the data dependencies among these processes.

This paper surveys various scheduling algorithms that schedule an edge-weighted directed acyclic graph (DAG), which is also called a task graph, to a set of homogeneous processors. We examine four classes of algorithms: Bounded Number of Processors (BNP) scheduling algorithms, Unlimited Number of Clusters (UNC) scheduling algorithms, and Arbitrary Processor Network (APN) & Task Duplication Based (TDB) scheduling algorithms. Performance comparisons are made for the BNP algorithms. We provide qualitative analyses by measuring the performance of these four BNP scheduling algorithms under useful scheduling parameters: makespan, speed up, processor utilization, and scheduled length ratio.

The rest of this paper is organized as follows. In the next section, we describe the generic DAG model and discuss its variations & techniques. A classification of scheduling algorithms is presented in Section 3.The four BNP scheduling algorithms are discussed in Section 4.The performance results and comparisons are presented in Section 5, Section 6 concludes the paper. Section 7 suggest about future scope of research.

#### II. TASK SCHEDULING PROBLEM & MODEL USED

This section presents the application model used for task scheduling. The number of processors could be limited or unlimited. The homogeneous computing environment model is used for the surveyed algorithms. We first introduce the directed acyclic graph (DAG) model of a parallel program. This is followed by a discussion about some basic techniques used in most scheduling algorithms & homogeneous computing environment.

#### a) The DAG Model

The Directed Acyclic Graph [2][3] is a generic model of a parallel program consisting of a set of processes among which there are dependencies. The DAG model that we use within this analysis is presented below in Fig.1:

Author a : Department of Information Technology Adesh Institute of Engg. & Tech. Faridkot, Punjab, India.

Author o : Department Computer Science Engineering Adesh Institute of Engg. & Tech. Faridkot, Punjab, India.

Author ρ : Department Computer Science Engineering Adesh Institute of Engg. & Tech. Faridkot, Punjab, India.

E-mail : virgo\_parneet@yahoo.co.in

Author O : Professor, Department of Information Technology, PTU, Jalandhar. E-mail : singh.gndu@gmail.com

#### A DAG - G = (V, E, w, c) - that represents the application to be scheduled

- V  $\{v_i: i = 1, ..., N\}$  represents the set of tasks.
  - E  $\{e_{ij}: data dependencies between node ni and node n_j\}$
- w(n<sub>i</sub>) represents the node n<sub>i</sub>'s computation cost
- $(e_{ij})$  represents the communication cost between node  $n_i$  and node  $n_j$ .

#### Fig. 1: Representation DAG

A task without any parent is called an entry task and a task without any child is called an exit task. A node cannot start execution before it gathers all of the messages from its parent nodes. The communication cost between two tasks assigned to the same processor is assumed to be zero. If node ni is scheduled to some processor, then ST(ni) and FT(ni)denote the start-time and finish-time of ni, respectively.After all the nodes have been scheduled, the schedule length is defined as maxi{FT(ni)}across all processors. The node- and edge-weights are usually obtained by estimation. Some variations in the generic DAG model are:-

Accurate model [2][3]— In an accurate model, the weight of a node includes the computation time, the time to receive messages before the computation, and the time to send messages after the computation. The weight of an edge is a function of the distance between the source and the destination nodes. It also depends on network topology and contention which can be difficult to model. When two nodes are assigned to a single processor, the edge weight becomes zero.

Approximate model 1 [2][3] — Here the edge weight is approximated by a constant. A completely connected network without contention fits this model.

Approximate model 2 [2][3]— In this model, the message receiving time and sending time are ignored in addition to approximating the edge weight by a constant.

An accurate model is useless when the weights of nodes and edges are not accurate. As the node and edge weights are obtained by estimation, which is hardly accurate, the approximate models are used. The approximate models can be used for medium to large granularity, since the larger the process grain-size, the less the communication, and consequently the network is not heavily loaded.

Preemptive scheduling: The preemptive scheduling is prioritized. The highest priority process should always be the process that is currently utilized.

Non-Preemptive scheduling: When a process enters the state of running, the state of that process is not deleted from the scheduler until it finishes its service time.

The homogeneous computing environment model is a set P of p identical processors connected in a fully connected graph [4]. It is also assumed that:

- Any processor can execute the task and communicate with other processors at the same time.
- Once a processor has started task execution, it continues without interruption, and on completing the execution it sends immediately the output data to all children tasks in parallel.

#### b) Basic Techniques in DAG Scheduling

Most scheduling algorithms are based on list scheduling. The basic idea of list scheduling is to assign priorities to the nodes of DAG, then place the nodes in a list called ready list according to the priority levels and then lastly map the nodes onto the processors in the order of priority. A higher priority node will be examined first for scheduling before a node with a lower priority. In case any two or more nodes have the same priority, then the ties are needed to be break using some useful method. There are various ways to determine the priorities of nodes such as HLF (Highest level First), LP (Longest Path), LPT (Longest Processing Time) and CP (Critical Path).Frequently used attributes for assigning priority are [2][4][5]:-

t-level: t-level(Top Level) of the node ni in DAG is the length of the longest path from entry node to ni (excluding ni) i.e. the sum of all the nodes computational costs and edges weights along the path.

b-level: The b-level (Bottom Level)of a node ni is the length of the longest path from node ni to an exit node . The b-level is computed recursively by traversing the DAG upward starting from the exit node.

Static level: Some scheduling algorithms do not consider the edge weights in computing the b-level known as static b-level. or static level.

ALAP time: The ALAP (As-Late-As-Possible) start time of a node is measure of how far the node's start time can be delayed without increasing the schedule length. It is also known as latest start time (LST).

CP (Critical Path): It is the length of the longest path from entry node to the exit node A DAG can have more than one CP. b-level of a node is bounded by the length of a critical path.

EST (Earliest Starting Time): Procedure for computing the t-levels can also be used to compute the EST of nodes. The other name for EST is ASAP (As-Soon-As-Possible) start-time. DL (Dynamic Level): Dynamic level of a node is calculated by subtracting the EST from the ST.

#### III. A CLASSIFICATION OF DAG SCHEDULING ALGORITHMS

The DAG scheduling algorithms are basically classified into the following four groups:-

- Bounded Number of Processors (BNP) scheduling a) [2][5][11]: BNP scheduling algorithms are non-task duplication based scheduling algorithms. These algorithms schedule the DAG to a bounded number of processors directly [2][5]. The processors are assumed to be fully-connected. No attention is paid to link contention or routing strategies used for communication. Most BNP scheduling algorithms are based on the list scheduling technique. Examples of BNP algorithms are: HLFET (Highest Level First with Estimated Times) algorithm, MCP (Modified Critical Path) algorithm, ISH (Insertion Scheduling Heuristic) algorithm, ETF (Earliest Time First) algorithm, DLS (Dynamic Level Scheduling) algorithm and LAST (Localized Allocation of Static Tasks).
- b) Unbounded Number of Clusters (UNC) scheduling [5][11]: UNC scheduling algorithms are non-task duplication based scheduling algorithms. The processors are assumed to be fully-connected and no attention is paid to link contention or routing strategies used for communication. The basic technique employed by the UNC algorithms is called Clustering. These algorithms schedule the DAG to an unbounded number of clusters. At the beginning of the scheduling process, each node is considered as a cluster. In the subsequent steps, two clusters are merged if the merging reduces the completion time. This merging procedure continues until no cluster is left to be merged. UNC algorithms take advantage of using more processors to further reduce the schedule length. Examples of UNC algorithms are: The EZ (Edge-zeroing) algorithm, DSC (Dominant Sequence Clustering) algorithm, The MD (Mobility Directed) algorithm, The DCP (Dynamic Critical Path) algorithm.
- Task Duplication Based (TDB) scheduling [5][11]: C) Scheduling with communication may be done using duplication. The rationale behind the taskduplication based (TDB) scheduling algorithms is to reduce the communication overhead by redundantly allocating some nodes to multiple processors. These algorithms schedule the DAG to an unbounded number of clusters. Different strategies can be employed to select ancestor nodes for duplication. Some of the algorithms duplicate only the direct predecessors whereas some other algorithms try to duplicate all possible ancestors. Examples TDB algorithms are: PY algorithm (named after Papadimitriou and Yannakakis[1990]), LWB Bound) algorithm, DSH (Duplication (Lower Scheduling Heuristic) algorithm, BTDH (Bottom-Up Top-Down Duplication Heuristic) algorithm, LCTD (Linear Clustering with Task Duplication) algorithm, CPFD (Critical Path Fast Duplication) algorithm.
- Arbitrary Processor Network (APN) scheduling d) [5][11]: The APN scheduling algorithms perform scheduling and mapping on the target architectures in which the processors are connected via an APN network topology. scheduling arbitrary algorithms are non-task duplication based scheduling algorithms. The number of processors is assumed to be limited. A processor network is not necessarily fully-connected. Contention for communication channels need to be addressed. For communication channels message routing and scheduling must also be considered. Examples APN algorithms are: MH (Mapping Heuristic) (Dynamic Level Scheduling) algorithm, DLS algorithm, The BU (Bottom-Up) algorithm, BSA (Bubble Scheduling and Allocation) algorithm

#### IV. BNP SCHEDULING ALGORITHMS

In this section, we discuss four basic BNP scheduling algorithms: HLFET, ISH, MCP, and ETF. All these algorithms are for a limited number of homogeneous processors. The major characteristics of these algorithms are summarized in Table 1[6]. In table, p denotes the number of processors given.

Algorithm	Proposed by[year]	Priority	List Type	Greedy
HLFET	Adam <i>et al</i> . [1974]	SL	Static	Yes
ISH	Kruatrachue & Lewis [1987]	SL	Static	Yes
MCP	Wu & Gajski [1990]	ALAP	Static	Yes
ETF	Hwang <i>et al.</i> [1989]	SL	Static	Yes

Table 1: Some of the BNP scheduling algorithms and their characteristics

a) The HLFET (Highest Level First with Estimated Times) Algorithm [12]: It is one of the simplest scheduling algorithms. The algorithm is briefly described below in Fig.2.

- 1) Calculate the static b-level of each node.
- Make a ready list in a descending order of static b-level. Initially, the ready list contains only the entry nodes. Ties are broken randomly.

#### Repeat

- 3) Schedule the first node in the ready list to a processor that allows the earliest execution, using the non-insertion approach.
- 4) Update the ready list by inserting the nodes that are now ready.

# Until all nodes are scheduled.

#### Fig. 2 : HLFET algorithm

- b) The ISH (Insertion Scheduling Heuristic) Algorithm [12]: This algorithm uses the "scheduling holes "the idle time slots—in the partial schedules. The algorithm tries to fill the holes by scheduling other nodes into them. The algorithm is briefly described below in Fig.3.
  - 1) Calculate the *static b-level of each node*.
  - 2) Make a ready list in a descending order of *static b-level. Initially, the ready list* contains only the entry nodes. Ties are broken randomly.

# Repeat

- 3) Schedule the first node in the ready list to the processor that allows the earliest execution, using the non-insertion algorithm.
- 4) If scheduling of this node causes an idle time slot, then find as many nodes as possible from the ready list that can be scheduled to the idle time slot but cannot be scheduled earlier on other processors.
- 5) Update the ready list by inserting the nodes that are now ready.

# Until all nodes are scheduled

# Fig. 3 : ISH algorithm

c) MCP (Modified Critical Path) Algorithm [12]: This algorithm uses the insertion approach but, this insertion approach is different from ISH algorithm. MCP looks for an idle time slot for a given node, while ISH looks for a hole for a node to fit in a given idle time slot. The algorithm is briefly described below in Fig.4

- 1) Compute the ALAP time of each node.
- 2) For each node, create a list which consists of the ALAP times of the node itself and all its children in a descending order.
- 3) Sort these lists in an ascending lexicographical order. Create a node list according to this order.

#### Repeat

- 4) Schedule the first node in the node list to a processor that allows the earliest execution, using the insertion approach.
- 5) Remove the node from the node list.

# Until the node list is empty.

# Fig. 4 : MCP algorithm

- d) The ETF (Earliest Time First) Algorithm [12]: This algorithm schedules nodes based on b-level only. The ETF algorithm is briefly described below in Fig.5.
  - 1) Compute the *static b-level of each node*.
  - 2) Initially, the pool of ready nodes includes only the entry nodes.

# Repeat

- Calculate the earliest start-time on each processor for each node in the ready pool. Pick the node-processor pair that gives the earliest time using the non-insertion approach. Ties are broken by selecting the node with a higher *static b-level. Schedule* the node to the corresponding processor.
- 4) Add the newly ready nodes to the ready node pool.

# Until all nodes are scheduled.

#### Fig. 5 : ETF algorithm

# V. Performance Results and Comparison

In this section, we present the performance results and comparisons of the 4 BNP scheduling algorithms discussed above. The comparisons are based upon the following four comparison metrics [2][4]:

- 1. Makespan: Makespan is defined as the completion time of the algorithm. It is calculated by measuring the finishing time of the exit task by the algorithm.
- 2. Speed Up: The Speed Up value is computed by dividing the sequential execution time by the parallel execution time.

- 3. Scheduled length ratio (SLR): It is defined as the ratio of the Makespan of the algorithm to Critical path values of the DAG.
- 4. Processor Utilization: (total time taken of Scheduled tasks/Makespan)\*100

The following parameters are used during simulation of BNP scheduling algorithms:

*Table 2 :* The simulation parameters used

Computing	Homogeneous	
Environment		
Scheduling Algorithm	Bounded No. of Processors(BNP):	
	ISH, HELFET, MCP, ETF	
No. of Processors	Five (P1,P2,P3,P4,P5)	
	with equal computational speeds	
No. of Tasks	35 task nodes, 50 task nodes,	
	65 task nodes	

The performance comparison of the four BNP scheduling algorithms (mentioned in Section IV.) are based upon the four comparison metrics and the simulation parameters discussed above and the results are shown graphically.

Case 1: 35 Task Nodes: From the graphs shown below it is observed that using 35 task nodes the MCP algorithm shows the least Makespan and SLR values with highest SpeedUp and Processor Utilization.

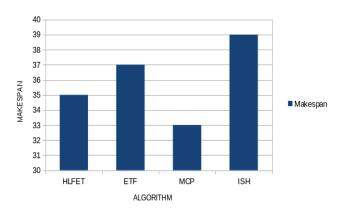
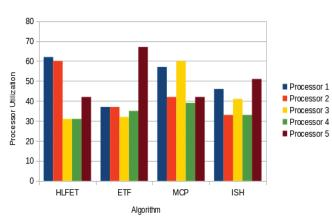


Fig. 6 : Makespan for 35 Nodes





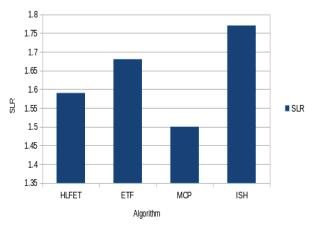
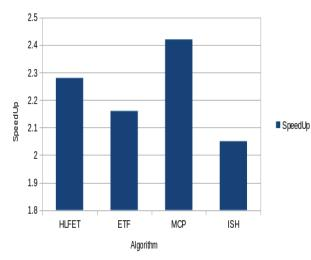
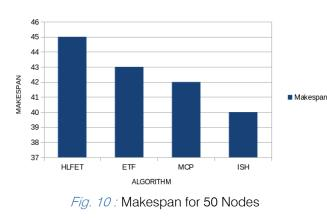


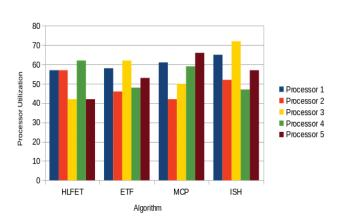
Fig. 8 : Scheduled Length Ratio for 35 Nodes

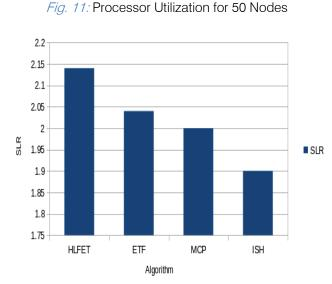


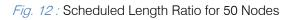


Case2: 50 Task Nodes: From the graphs shown below we observed that using 50 task nodes ISH algorithm shows the least Makespan and SLR values with highest SpeedUp and Processor Utilization.









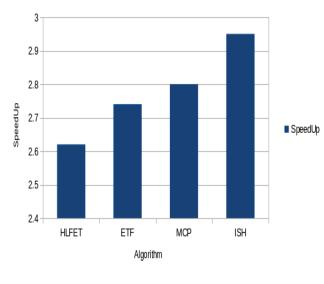


Fig. 13: Speedup for 50 Nodes

Case3: 65 Task Nodes: Results obtained from all the algorithms using 65 task nodes are entirely different as observed with 35 and 50 task nodes.

- The ISH algorithm shows the least Makespan and SLR values with highest SpeedUp and processor utilization.
- The MCP and HLFET algorithms show throughout the same values for Makespan, SLR, SpeedUp and Processor Utilization.
- The ETF algorithm shows the highest Makespan and SLR values with lowest SpeedUp and processor utilization.

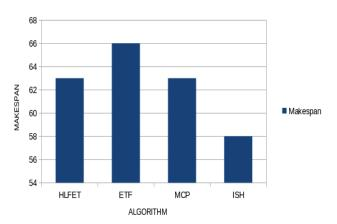


Fig. 14: Makespan for 65 Nodes

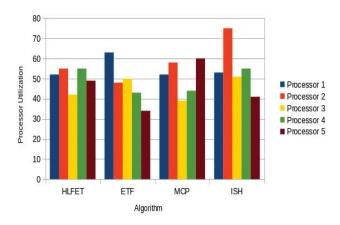


Fig. 15 : Processor Utilization for 65 Nodes

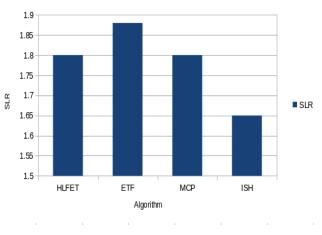
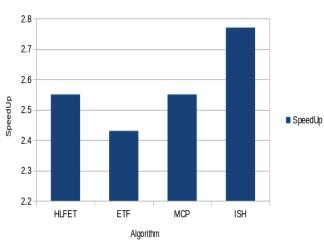


Fig. 16 : Scheduled Length Ratio for 65 Nodes





#### > Comparative Analysis:

 Average Makespan: Lesser the makespan, more efficient is the algorithm. Fig.18 shows the average Makespan of the all 4 algorithms with various nodes cases.

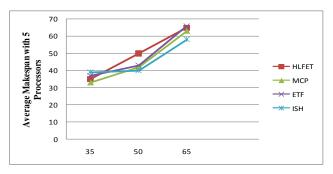
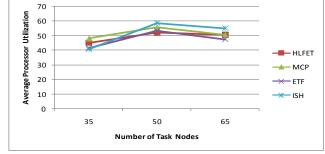


Fig. 18 : Graph Representation of Average Makespan

It can be clearly observed that:

- With 35 task nodes, the MCP algorithm yields the best (lowest) average value for Makespan and ISH algorithm is the worst in this case with highest makespan value.
- With 50 task nodes, the ISH gives lowest makespan value and HLFET algorithm gives highest makespan value.
- With 65 task nodes, again the ISH appears to be more efficient with lowest makespan and ETF algorithm gives highest value in this case.
- b) Average Processor Utilization: Greater the processor utilization the more efficient is the algorithms. Fig.19 shows the Average Processor Utilization of the all 4 algorithms with various nodes cases.





- With 35 tasks the processor utilization is efficient with MCP algorithm as it gives highest value and the ISH algorithm is the worst case with lowest processor utilization rate.
- With 50 tasks, the ISH algorithm tends to be more efficient than the other algorithms by giving highest usage value. The HLFET gives lowest value.
- With 65 tasks, the processor utilization is same for HLFET & MCP algorithm and again ISH is more efficient with giving highest processor utilization value. ETF gives lowest value here.
- c) Average Scheduled Length Ratio: The lesser the value of SLR, the lesser is the time taken by the algorithm to execute the entire task and more efficient is the algorithm. Fig. 20 provides the details of SLR values for all the 3 tasks.

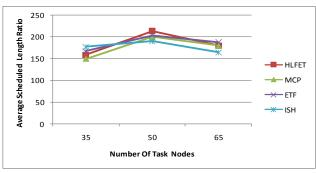


Fig. 20 : Graph representing SLR of algorithms

- With 35 task nodes, the MCP algorithm gives lowest SLR value with ISH algorithm giving highest SLR value.
- With 50 tasks, the ISH shows the lowest SLR value and HLFET gives highest SLR value.
- With 65 tasks, the ISH has the lesser SLR values and ETF gives highest value.
- d) Average Speedup: Higher the value of Speedup, more efficient is the algorithm. Fig. 21 shows the Speedup of the all 4 algorithms with various nodes cases.

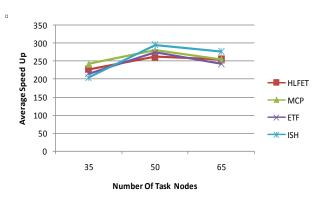


Fig. 21 : Graph representing Speedup of Algorithms

- When the tasks are 35, The MCP algorithm yields highest Speedup value and ISH gives lowest speedup.
- With 50 tasks the ISH yields highest Speedup value and HLFET gives lowest Speedup.
- With 65 tasks, the ISH again yields highest Speedup value and ETF gives lowest speedup. The Speedup of ISH leads others.

# VI. CONCLUSION AND FUTURE SCOPE

After Comparative analysis following results were derived:

- Makespan of MCP algorithm is lowest for 35 task nodes as compare to others. With 50 and 65 tasks, ISH gives lowest makespan. HLFET and MCP remained same for 65 tasks, but ETF showed large increase.
- ✓ The average processor utilization of MCP is highest for 35 tasks. With 50 and 65 tasks, ISH algorithm proved to be better than other algorithms. MCP and HLFET gives similar values for 65 tasks and ETF showed large drop in utilization rate with 65 tasks.
- ✓ SLR for 35 tasks is lowest for MCP algorithm. With 50 and 65 tasks, the ISH was the one with lesser SLR. The SLR remained almost the same for MCP and HLFET with 50 and 65 tasks
- ✓ Same is the case with Speedup. With 35 tasks MCP algorithm gives highest value. With 50 and 65 tasks speedup of MCP and HLFET algorithms was same. With 50 and 65 tasks again ISH was the algorithm with higher SpeedUp.

So it can be concluded that for small number of tasks (35) MCP is the best algorithm but, with increasing number of tasks (50 & 65) ISH is one of the efficient algorithm, considering the data gathered using the scenarios and the performance calculated from them.

Future Scope: A lot of work can be done considering more case scenarios:

- The number of tasks can be changed to create test case scenarios.
- Heterogeneous environment can be considered.

- Both Homogenous and Heterogeneous can be considered.
- More algorithms can be considered and Their performance with other can be estimated.
- Further elaboration of various techniques like network topology and communication traffic can also be considered

#### **References Références Referencias**

- 1. Droro G. Feitelson, Larry Rudolph, Uwe Schwiegelshohn, Kenneth C. Sevcik, Parkson Wong "Theory and Practice in Parallel Job Scheduling"
- 2. Parneet Kaur, Dheerandra Singh, Gurvinder Singh, "Analysis Comparison and Performance Evaluation of BNP Scheduling Algorithm in parallel Processing", International journal of Knowledge engineering.
- Ishfaq Ahmad, Yu-Kwong Kwok, Min-You Wu, "Performance Comparison of Algorithms for Static scheduling of DAG to Multi-processors", http://citeseerx.ist.psu.edu/viewdoc/download?doi= 10.1.1.42.8979&rep=rep1&type=pdf
- T. Hagras, J. Janecek, "Static versus Dynamic List-Scheduling Performance Comparison", Acta Polytechnica Vol. 43 No. 6/2003.
- Ishfaq Ahmad, Yu-Kwong Kwok, Min-You Wu, "Analysis, Evaluation, and Comparison of Algorithms for Scheduling Task Graphs on Parallel Processors", pp 1087-4087, IEEE 1996.
- 6. Kwok Y., Ahmed I., "Benchmarking the Task Graph Scheduling Algorithms", Proc. IPPS/SPDP, 1998
- 7. Barney, Blaise. "Introduction to Parallel Computing". Lawrence Livermore National Laboratory.
- 8. K.Hwang, "Advanced Computer Architecture; Parallelism, Scalability, Programmability", Mc Graw Hill, NY, 1993
- 9. Manik Sharma, Dr. Gurdev Singh and Harsimran Kaur "A STUDY OF BNP PARALLEL TASK SCHEDULING ALGORITHMS METRIC'S FOR DISTRIBUTED DATABASE SYSTEM" International Journal of Distributed and Parallel Systems (IJDPS) Vol.3, No.1, January 2012
- J.K. Lenstra, A.H.G.Rinnoy Kan "An Introduction to multiprocessor Scheduling Algorithm" Questi Vol 5, March 1981.
- 11. T.L. Adam, K. Chandy and J. Dickson, "A Comparison of List Scheduling for Parallel Processing Systems," Communications of the ACM, 17, No. 12, pp. 685-690, Dec.1974.
- 12. Yu-Kwong Kwok, Ishfaq Ahmad "Static Scheduling Algorithm for Allocating Directed Task Graph to multiprocessors", ACM Computing Surveys, Vol. 31, no. 4, December 1999.